CLASS "C"

OFFICIAL COPY Public Service Commission On Not Remove from this Office

WATER AND/OR WASTEWATER UTILITIES

(Gross Revenue of Less Than \$200,000 Each)

ANNUAL REPORT

OF

WS754-12-AR Jack E. Mason II Sunny Shores Water Co., Inc. 3827 116th Street, W. Bradenton, FL 34210-1139

Submitted To The STATE OF FLORIDA



PUBLIC SERVICE COMMISSION

FOR THE

YEAR ENDED DECEMBER 31, 2012

Form PSC/ECR 006-W (Rev. 12/99)

5 3

GENERAL INSTRUCTIONS

- 1. Prepare this report in conformity with the 1996 National Association of Regulatory Utility Commissioners (NARUC) Uniform System of Accounts for Water and Wastewater Utilities as adopted by Rule 25-30.115 (1), Florida Administrative Code.
- 2. Interpret all accounting words and phrases in accordance with the Uniform System of Accounts (USOA). Commission Rules and the definitions on next page.
- 3. Complete each question fully and accurately, even if it has been answered in a previous annual report. Enter the word "None" where it truly and completely states the fact.
- 4. For any question, section, or page which is not applicable to the respondent enter the words "Not Applicable." Do not omit any pages.
- 5. Where dates are called for, the month and day should be stated as well as the year.
- 6. All schedules requiring dollar entries should be rounded to the nearest dollar.
- 7. Complete this report by means which result in a permanent record. You may use permanent ink or a typewriter. Do not use a pencil.
- 8. If there is not enough room on any schedule, an additional page or pages may be added provided the format of the added schedule matches the format of the schedule in the report. Additional pages should reference the appropriate schedules, state the name of the utility, and state the year of the report.
- 9. If it is necessary or desirable to insert additional statements for the purpose of further explanation of schedules, such statements should be made at the bottom of the page or on an additional page. Any additional pages should state the name of the utility and the year of the report, and reference the appropriate schedule.
- 10. The utility shall file the original and two copies of the report with the Commission at the address below, and keep a copy for itself. Pursuant to Rule 25-30.110 (3), Florida Administrative Code, the utility must submit the report by March 31 for the preceeding year ending December 31.

Florida Public Service Commission Division of Economic Regulation 2540 Shumard Oak Boulevard Tallahassee, Florida 32399-0850

11. Pursuant to Rule 25-30.110 (7) (a), Florida Administrative Code, any utility that fails to file its annual report or extension on or before March 31, or within the time specified by any extension approved in writing by the Division of Economic Regulation, shall be subject to a penalty. The penalty shall be based on the number of calendar days elapsed from March 31, or from an approved extended filing date, until the date of filing. The date of filing shall be included in the days elapsed.

ADVANCES FOR CONSTRUCTION - This account shall include advances by or in behalf of customers for construction which are to be refunded either wholly or in part. (USOA)

ALLOWANCE FOR FUNDS USED DURING CONSTRUCTION (AFUDC) - This account shall include concurrent credits for allowance for funds used during construction based upon the net cost of funds used for construction purposes and a reasonable rate upon other funds when so used. Appropriate regulatory approval shall be obtained for "a reasonable rate". (USOA)

AMORTIZATION - The gradual extinguishment of an amount in an account by distributing such amount over a fixed period, over the life of the asset or liability to which it applies, or over the period during which it is anticipated the benefit will be realized. (USOA)

CONTRIBUTIONS IN AID OF CONSTRUCTION (CIAC) - Any amount or item of money, services, or property received by a utility, from any person or governmental agency, any portion of which is provided at no cost to the utility, which represents an addition or transfer to the capital of the utility, and which is utilized to offset the acquisition, improvement, or construction costs of the utility's property, facilities, or equipment used to provide utility services to the public. (Section 367.021 (3), Florida Statutes)

CONSTRUCTION WORK IN PROGRESS (CWIP) - This account shall include the cost of water or wastewater plant in process of construction, but not yet ready for services. (USOA)

DEPRECIATION - The loss in service value not restored by current maintenance, incurred in connection with the consumption or prospective retirement of utility plant in the course of service from causes which are known to be in the current operation and against which the utility is not protected by insurance. (Rule 25-30.140 (i), Florida Administrative Code)

EFFLUENT REUSE - The use of wastewater after the treatment process, generally for reuse as irrigation water or for in plant use. (Section 367.021 (6), Florida Statutes)

EQUIVALENT RESIDENTIAL CONNECTION (ERC) - (WATER) - (Rule 25-30.515 (8), Florida Administrative Code.)

- (a) 350 gallons per day;
- (b) The number of gallons a utility demonstrates in the average daily flow for a single family unit; or
- (c) The number of gallons which has been approved by the DEP for a single family residential unit.

EQUIVALENT RESIDENTIAL CONNECTION (ERC) - (WASTEWATER) - Industry standard of 80% of Water ERC or 280 gallons per day for residential use.

GUARANTEED REVENUE CHARGE - A charge designed to cover the utility's costs including, but not limited to the cost of the operation, maintenance, depreciation, and any taxes, and to provide a reasonable return to the utility for facilities, a portion of which may not be used and useful to the utility or its existing customers. (Rule 25-30.515 (9), Florida Administrative Code)

LONG TERM DEBT - All Notes, Conditional Sales Contracts, or other evidences of indebtedness payable more than one year from date of issue. (USOA)

PROPRIETARY CAPITAL (For proprietorships and partnerships only) - The investment of a sole proprietor, or partners, in an unincorporated utility. (USOA)

RETAINED EARNINGS - This account reflects corporate earnings retained in the business. Credits would include net income or accounting adjustments associated with correction of errors attributable to a prior period. Charges to this account would include net losses, accounting adjustments associated with correction of errors attributable to a prior period or dividends. (USOA)

ij.

TABLE OF CONTENTS

FINANCIAL SECTION	PAGE
Identification	F-2
Income Statement	F-3
Balance Sheet	F-4
Net Utility Plant	F-5
Accumulated Depreciation and Amortization of Utility Plant	F-5
Capital Stock Retained Earnings	F-6
Proprietary Capital	F-6
Long Term Debt	F-6 F-6
Taxes Accrued	F-6 F-7
Payment for Services Rendered by Other Than Employees	F-7
Contributions in Aid of Construction	F-8
Cost of Capital Used for AFUDC Calculation	F-9
AFUDC Capital Structure Adjustments	F-10
WATER OPERATING SECTION	PAGE
Water Utility Plant Accounts	W-1
Analysis of Accumulated Depreciation by Primary Account - Water	W-2
Water Operation and Maintenance Expense	W-3
Water Customers	W-3
Pumping and Purchased Water Statistics and Mains	W-4
Wells and Well Pumps, Reservoirs, and High Service Pumping	W-5
Sources of Supply and Water Treatment Facilities	W-6
General Water System Information	W-7
WASTEWATER OPERATING SECTION	PAGE
Wastewater Utility Plant Accounts	S-1
Analysis of Accumulated Depreciation by Primary Account - Wastewater	S-2
Wastewater Operation and Maintenance Expense	S-3
Wastewater Customers	S-3
Pumping Equipment, Collecting and Force Mains and Manholes	S-4
Treatment Plant, Pumps and Pumping Wastewater Statistics	S-5
General Wastewater System Information	S-6
VERIFICATION SECTION	PAGE
Verification	V-1

FINANCIAL SECTION

REPORT OF

Sunny Shores Water Co., Inc.			
	T NAME OF UTILITY)		
3827 116th Street West	same		
Bradenton, FL 34210	Manatee		
Mailing Address	Street Address County		
Telephone Number (941) 794-2283	Date Utility First Organized 11/01/67		
Fax Number (941) 792-0037	E-mail Address		
Sunshine State One-Call of Florida, Inc. Member No.			
Check the business entity of the utility as filed with the Inte	rnal Revenue Service:		
Individual X Sub Chapter S Corporation	1120 Corporation Partnership		
Name, Address and phone where records are located:	3827 116th Street West Bradenton, FL 34210 (941)794-2283		
Name of subdivisions where services are provided:	Sagamore Estates & Sunny Shores Mobile Home Park		

CONTACTS:

			Salary
			Charged
Name	Title	Principal Business Address	Utility
Person to send correspondence:			
Jack E. Mason II	President	same as above	
		6404 Manatee Ave W.	
Person who prepared this report:		Suite L	
Deena L Peterson, CPA	CPA	Bradenton, FL 34209	
Officers and Managers:			
Jack E. Mason II	President	same as above	\$ 11640
Debbie A Mason	Secretary	same as above	\$ 1267
			\$
			\$
			\$

Report every corporation or person owning or holding directly or indirectly 5 percent or more of the voting securities of the reporting utility:

Name	Percent Ownership in Utility	Principal Business Address	Salary Charged Utility
Jack E. Mason II	<u> 100% </u>	same as above	\$ <u>see above</u> \$ \$ \$ \$ \$ \$ \$ \$

F-2

Г

YEAR OF REPORT DECEMBER 31, 2012

INCOME STATEMENT

Account Name	Ref. Page	Water			Total
Account Name	гауе	Water	Wastewater	Other	Company
Gross Revenue: Residential Commercial Industrial		\$	\$	\$	\$75,327
Multiple Family Guaranteed Revenues Other (Specify)					
Total Gross Revenue		\$	\$	\$	\$
Operation Expense (Must tie to pages W-3 and S-3)	W-3 S-3	\$68,023	\$	\$	\$68,023
Depreciation Expense	F-5	652			652
CIAC Amortization Expense_	F-8	(40)			(40)
Taxes Other Than Income	F-7	4,596			4,596
Income Taxes	F-7				
Total Operating Expense		\$73,231	<u> </u>		\$
Net Operating Income (Loss)		\$2,096	\$	\$	\$2,096
Other Income: Nonutility Income		\$	\$	\$	\$ <u>124,550</u>
Other Deductions: Miscellaneous Nonutility Expenses Interest Expense		\$	\$	\$ <u>122,560</u> 	\$ <u>122,560</u>
Net Income (Loss)		\$2,096	\$	\$1,990	\$4,086

YEAR OF REPORT DECEMBER 31, 2012

COMPARATIVE BALANCE SHEET

ACCOUNT NAME	Reference Page	Current Year	Previous Year
Assets:			
Utility Plant in Service (101-105)	F-5,W-1,S-1	\$28,547	\$28,547_
Amortization (108)	F-5,W-2,S-2	(21,417)	(20,765)
Net Utility Plant		\$7,130	\$7,782
Cash Customer Accounts Receivable (141)		1,956	760
Other Assets (Specify):		54,245	53,319
Other Equipment (net)		2553	3153
Total Assets		\$ <u>65,884</u>	\$65,014
Liabilities and Capital:			
Common Stock Issued (201)	F-6 F-6	500	500
Other Paid in Capital (211)		8,393	8,393
Retained Earnings (215)	F-6	37,178	38,863
partnership only) (218)	F-6		
Total Capital		\$46,071	\$47,756
Long Term Debt (224)	F-6	\$	\$
Accounts Payable (231) Notes Payable (232)		16,228	13,972
Customer Deposits (235) Accrued Taxes (236)		3,390	3,051
Other Liabilities (Specify)			
Advances for Construction Contributions in Aid of			
Construction - Net (271-272)	F-8	195_	235
Total Liabilities and Capital		\$65,884	\$65,014

F-4

YEAR OF REPORT DECEMBER 31, 2012

GROSS UTILITY PLANT				
Plant Accounts: (101 - 107) inclusive	Water	Wastewater	Plant other Than Reporting Systems	Total
Utility Plant in Service (101) Construction Work in Progress	\$28,547_	\$	\$	\$28,547
(105) Other (Specify)				
Total Utility Plant	\$28,547	\$ <u>N/A</u>	\$ <u>N/A</u>	\$28,547

ACCUMULATED DEPRECIATION (A/D) AND AMORTIZATION OF UTILITY PLANT

Account 108	Water	Wastewater	Other Than Reporting Systems	Total
Balance First of Year	\$20,765	\$	\$	\$20,765
Add Credits During Year: Accruals charged to	¢ 650	¢	¢	\$ 652
depreciation account Salvage	\$652	\$	\$	¢ <u> </u>
Other Credits (specify)				
Total Credits	\$	\$	\$	\$
Deduct Debits During Year: Book cost of plant retired	\$	\$	\$	\$
Cost of removal	·			
Other debits (specify)				
Total Debits	\$	\$	\$	\$
Balance End of Year	\$	\$ <u>N/A</u>	\$ <u>N/A</u>	\$

F-5

YEAR OF REPORT DECEMBER 31, 2012

CAPITAL STOCK (201 - 204)

	Common Stock	Preferred Stock
Par or stated value per share Shares authorized Shares issued and outstanding Total par value of stock issued Dividends declared per share for year	1 500 500 500 0	

RETAINED EARNINGS (215)

	Appropriated	Un- Appropriated
Balance first of year	\$	\$ 38,863
Changes during the year (Specify):		
Net Income (Loss)		4,086
Shareholder distributions		(5,771)
Balance end of year	\$	\$ <u>37,178</u>

PROPRIETARY CAPITAL (218)

	Proprietor Or Partner	Partner
Balance first of year Changes during the year (Specify):	\$	\$
Balance end of year	\$ <u>N/A</u>	\$ <u>N/A</u>

LONG TERM DEBT (224)

Description of Obligation (Including Date of Issue	Interest Rate # of	Principal per Balance
and Date of Maturity):	Pymts	Sheet Date
<u>N/A</u>		\$
Total		\$

YEAR OF REPORT DECEMBER 31, 2012

TAX EXPENSE

(a)	Water	Wastewater	Other	Total
	(b)	(c)	(d)	(e)
Income Taxes: Federal income tax State income Tax Taxes Other Than Income: State ad valorem tax Local property tax Regulatory assessment fee Other (Specify) Payroll Taxes Total Tax Expense	\$ 3,390 1,206 \$	\$ \$ \$	\$ \$ \$	\$

PAYMENTS FOR SERVICES RENDERED BY OTHER THAN EMPLOYEES

Report all information concerning outside rate, management, construction, advertising, labor relations, public relations, or other similiar professional services rendered the respondent for which aggregate payments during the year to any corporation, partnership, individual, or organization of any kind whatever amounting to \$500 or more.

Name of Recipient	Water Amount	Wastewater Amount	Description of Service
Brooks & Peterson CPA's Nelson Hesse LLP Attny	\$ 2,798 \$ 2025 \$	\$ \$ \$ \$ \$ \$ \$ \$ \$ \$ \$ \$ \$ \$	Accounting Services Legal Services

YEAR OF REPORT DECEMBER 31, 2012

CONTRIBUTIONS IN AID OF CONSTRUCTION (271)

	(a)	Water (b)	Wastewater (c)	Total (d)
1) 2) 3) 4) 5) 6)	Balance first of year Add credits during year Total Deduct charges during the year Balance end of year Less Accumulated Amortization	\$ <u>685</u> \$ 685 (490)	\$ \$	\$685 \$ 685 685 (490)
7)	Net CIAC	\$ <u>195</u>	\$	\$ <u>195</u>

ADDITIONS TO CONTRIBUTIONS IN AID OF CONSTRUCTION DURING YEAR (CREDITS)

Report below all developers or c agreements from which cash or received during the year.		Indicate "Cash" or "Property"	Water	Wastewater
Sub-total			\$ <u>N/A</u>	\$ <u>N/A</u>
Report below all cap extension charges a charges received du	nd customer connect	ion		
Description of Charge	Number of Connections	Charge per Connection		
		\$	\$	\$
Total Credits During Year (Must agre	e with line # 2 above	.)	\$ <u>N/A</u>	\$ <u>N/A</u>

ACCUMULATED AMORTIZATION OF CIAC (272)

Balance First of YearAdd Debits During Year:	\$ <u>Water</u> \$ <u>450</u> 40	<u>Wastewater</u> \$	\$ <u></u>
Deduct Credits During Year:			
Balance End of Year (Must agree with line #6 above.)	\$490	\$	\$490

** COMPLETION OF SCHEDULE REQUIRED ONLY IF AFUDC WAS CHARGED DURING YEAR **

UTILITY NAME Sunny Shores Water Co. Inc.

YEAR OF R	EPOR	Т
DECEMBER 3	1, 20	12

SCHEDULE "A"

SCHEDULE OF COST OF CAPITAL USED FOR AFUDC CALCULATION (1)

Class of Capital (a)	Dollar Amount (b)	Percentage of Capital (c)	Actual Cost Rates (d)	Weighted Cost [cxd] (e)
Common Equity	\$	%	%	%
Preferred Stock		%	%	%
Long Term Debt		%	%	%
Customer Deposits		%	%	%
Tax Credits - Zero Cost		%	0.00 %	%
Tax Credits - Weighted Cost		%	%	%
Deferred Income Taxes		%	%	%
Other (Explain)		%	%	%
Total	\$ <u>N/A</u>	<u> 100.00 </u> %		%

(1) Must be calculated using the same methodology used to calculate AFUDC rate approved by the Commission.

APPROVED AFUDC RATE

Current Commission approved AFUDC rate:	··	_ %
Commission Order Number approving AFUDC rate:		_

** COMPLETION OF SCHEDULE REQUIRED ONLY IF AFUDC WAS CHARGED DURING YEAR **

UTILITY NAME Sunny Shores Water Co. Inc.

YEAR OF REPORT	
DECEMBER 31, 2	2012

SCHEDULE "B"

SCHEDULE OF CAPITAL STRUCTURE ADJUSTMENTS

N/A Class of Capital (a)	Per Book Balance (b)	Non-utility Adjustments (c)	Non-juris. Adjustments (d)	Other (1) Adjustments (e)	Capital Structure Used for AFUDC Calculation (f)
Common Equity Preferred Stock Long Term Debt Customer Deposits Tax Credits-Zero Cost Tax Credits-Weighted Cost of Capital Deferred Income Taxes Other (Explain) Total	\$ \$	\$ \$	\$ \$ \$	\$ \$ \$	\$ \$

(1) Explain below all adjustments made in Column (e):

WATER

OPERATING

SECTION

UTILITY NAME: Su

Sunny Shores Water Co. Inc.

YEAR OF REPORT DECEMBER 31, 2012

WATER UTILITY PLANT ACCOUNTS

Acct. No. (a)	Account Name (b)	Previous Year (c)	Additions (d)	Retirements (e)	Current Year (f)
301	Organization	\$	\$	\$	\$1,049
302	Franchises				
303	Land and Land Rights				
304	Structures and Improvements_				
305	Collecting and Impounding Reservoirs				
306	Lake, River and Other			· · · · · · · · · · · · · · · · · · ·	
307	Wells and Springs				
308	Infiltration Galleries and				
309	Tunnels Supply Mains				
310	Power Generation Equipment_	1,489			1,489
311	Pumping Equipment				1,409
320	Water Treatment Equipment_				
330	Distribution Reservoirs and		·		
	Standpipes				
331	Transmission and Distribution	3,274			3,274
333	Services				
334	Meters and Meter	9,889			9,889
335	Hydrants				
336	Backflow Prevention Devices_	1,049			1,049
339	Other Plant and Miscellaneous Equipment				
340	Office Furniture and Equipment	10,933			10,933
341	Transportation Equipment	864	····		864
342	Stores Equipment				
343	Tools, Shop and Garage				
344	Laboratory Equipment				
345	Power Operated Equipment				
346	Communication Equipment				
347	Miscellaneous Equipment				
348	Other Tangible Plant				
	Total Water Plant	\$	\$0	\$0	\$28,547

W-1

YEAR OF REPORT DECEMBER 31, 2012

ANALYSIS OF ACCUMULATED DEPRECIATION BY PRIMARY ACCOUNT - WATER

Acct.	Account	Average Service Life in Years	Average Salvage in Percent	Depr. Rate Applied	Accumulated Depreciation Balance Previous Year	Debits	Credits	Accum. Depr. Balance End of Year
No.	Account	(C)	(d)	(e)	(f)	(g)	(h)	(f-g+h=i) (i)
(a)	(b)	(0)	(0)	(e)		(9/		
304	Structures and Improvements		%	%	\$	\$	\$	\$
305	Collecting and Impounding		//	//	•	·	·	*
505	Reservoirs		%	%				
306	Lake, River and Other Intakes		%	%				
307	Wells and Springs		~~~~~~~~~~~~~~~~~~~~~~~~~~~~~~~~~~~~~~~	%				
308	Infiltration Galleries &		/0	//				
500	Tunnels		%	%				
309	Supply Mains		%	%				
310	Power Generating Equipment	15	0 %	2 %	1,148	45		1,193
310	Pumping Equipment		<u> </u>	%				
320	Water Treatment Equipment		%	%				
330	Distribution Reservoirs &	<u> </u>	· /*	×				· · · · · · · · · · · · · · · · · · ·
550	Otra data a		%	%				
331	Trans. & Dist. Mains	20	0 %	5 %	511	164		675
333	Services		<u> </u>	%				
334	Meter & Meter Installations	17	0 %		9,397	52		9,449
335	Libert and a		%					
336	Backflow Prevention Devices	20	0 %	3 %	176	53		229
339	Other Plant and Miscellaneous		^					
555	Equipment		%	%				
340	Office Furniture and		/0	/*				
340	Equipment	15	0 %	1 %	9,511	165		9,676
341	Transportation Equipment	5	0 %			173		195
341	Stores Equipment		%	%				135
342	Tools, Shop and Garage		/0	/0				
343	Equipment		%	%				
344	Laboratory Equipment		%					
344 345	Power Operated Equipment		⁷⁰					
	Communication Equipment		⁷⁸					
346 347	Missellaneous Equipment		⁷⁰					
347	Miscellaneous Equipment		[%]					
348	Other Tangible Plant		⁷⁰	70				
	Totals				\$21,417	\$652	\$	\$1,417_*

* This amount should tie to Sheet F-5.

YEAR OF REPORT DECEMBER 31, 2012

WATER OPERATION AND MAINTENANCE EXPENSE

Acct.		
No.	Account Name	Amount
601	Salaries and Wages - Employees	\$ 2,982
603	Salaries and Wages - Officers, Directors, and Majority Stockholders	12,907
604	Employee Pensions and Benefits	12,007
610	Purchased Water	31,600
615	Purchased Power	01,000
616	Fuel for Power Production	
618	Chemicals	
620	Materials and Supplies	2,119
630	Contractual Services:	
	Billing	
	Professional	4,822
	Testing	924
	Other	756
640	Rents	
650	Transportation Expense	902
655	Insurance Expense	1,230
665	Regulatory Commission Expenses (Amortized Rate Case Expense)	
670	Bad Debt Expense	2,363
675	Miscellaneous Expenses	7,418
	Total Water Operation And Maintenance Expense	\$68,023 *
	* This amount should tie to Sheet F-3.	

WATER CUSTOMERS

Description (a)	Type of Meter ** (b)	Equivalent Factor (c)	Number of Ac Start of Year (d)	tive Customers End of Year (e)	Total Number of Meter Equivalents (c x e) (f)
Residential Service 5/8" 3/4" 1" 1 1/2" General Service 5/8" 3/4" 1" 1 1/2" 2" 3" 3" Unmetered Customers Other (Specify)	D D D,T D D,T D,C,T D,C,T T	1.0 1.5 2.5 5.0 1.0 1.5 2.5 5.0 8.0 15.0 16.0 17.5 1.0			
** D = Displacement C = Compound T = Turbine		Total	263_	261	261_

YEAR OF REPORT DECEMBER 31, 2012

SYSTEM NAME: _____ same as above

PUMPING AND PURCHASED WATER STATISTICS

(a)	Water Purchased For Resale (Omit 000's) (b)	Finished Water From Wells (Omit 000's) (c)	Recorded Accounted For Loss Through Line Flushing Etc. (Omit 000's) (d)	Total Water Pumped And Purchased (Omit 000's) [(b)+(c)-(d)] (e)	Water Sold To Customers (Omit 000's) (f)
January February March April June July August September October November December	951 1,028 1,064 954 929 944 841 941 818 749 894 894 824		$ \begin{array}{r} 1 \\ $	950 1,027 1,063 953 928 943 840 940 840 940 817 748 893 893	950 1,027 1,063 953 928 943 840 940 840 940 817 748 893 823
Total for Year	10,937		12	10,925	10,925

If water is purchased for resale, indicate the following:

Vendor_____ Manatee County Utilities

Point of delivery____ Master meter located at 115th St W & 40th Ave W

If water is sold to other water utilities for redistribution, list names of such utilities below:

MAINS (FEET)

Kind of Pipe	Diameter			Removed	End
(PVC, Cast Iron,	of	First of	Added	or	of
Coated Steel, etc.)	Pipe	Year		Abandoned	Year
SCH 40 PVC SCH 40 PVC	<u>3"</u>	<u> </u>	<u>0</u>	<u>0</u>	<u> </u>
				<u> </u>	
				······	
·····					

W-4

YEAR OF REPORT DECEMBER 31, 2012

SYSTEM NAME: _____ same

WELLS AND WELL PUMPS N/A

(a)	(b)	(c)	(d)	(e)
Year Constructed Types of Well Construction and Casing				
Depth of Wells Diameters of Wells Pump - GPM				
Motor - HP Motor Type * Yields of Wells in GPD				
Auxiliary Power * Submersible, centrifugal, etc.				

RESERVOIRS N/A

(a)	(b)	(c)	(d)	(e)
Description (steel, concrete) Capacity of Tank Ground or Elevated				

HIGH SERVICE PUMPING N/A

(a)	(b)	(c)	(d)	(e)
Motors Manufacturer Type Rated Horsepower				
Pumps Manufacturer Type Capacity in GPM Average Number of Hours Operated Per Day Auxiliary Power				

YEAR OF REPORT DECEMBER 31, 2012

SOURCE OF SUPPLY

List for each source of supply	(Ground, Surface, Purchas	sed Water etc.)	
Permitted Gals. per day Type of Source	27,000 avg purchased		

WATER TREATMENT FACILITIES

List for each Water Treatment Fac	cility: N/A	N	
Type Make			
Permitted Capacity (GPD)			
High service pumping Gallons per minute		····	
Reverse Osmosis			
Lime Treatment			
Unit Rating Filtration			
Pressure Sq. Ft			
Gravity GPD/Sq.Ft Disinfection			
Chlorinator			
Ozone Other			
Auxiliary Power			

SYSTEM NAME: ____ same

YEAR OF REPORT DECEMBER 31, 2012

GENERAL WATER SYSTEM INFORMATION

	Furnish information below for each system. A separate page should be supplied where necessary.
1.	Present ERC's * the system can efficiently serve 266
2.	Maximum number of ERCs * which can be served. water purchased in bulk from Manatee County
3.	Present system connection capacity (in ERCs *) using existing lines 273
4.	Future connection capacity (in ERCs *) upon service area buildout none
5.	Estimated annual increase in ERCs * 1
6.	Is the utility required to have fire flow capacity? no If so, how much capacity is required? no
7.	Attach a description of the fire fighting facilities.
8.	Describe any plans and estimated completion dates for any enlargements or improvements of this system. none
	When did the company last file a capacity analysis report with the DEP?N/A
10.	If the present system does not meet the requirements of DEP rules, submit the following:
	a. Attach a description of the plant upgrade necessary to meet the DEP rules.
	b. Have these plans been approved by DEP?
	c. When will construction begin?
	d. Attach plans for funding the required upgrading.
	e. Is this system under any Consent Order with DEP?
11.	Department of Environmental Protection ID # 6412418
12	Water Management District Consumptive Use Permit # N/A
	a. Is the system in compliance with the requirements of the CUP?
	b. If not, what are the utility's plans to gain compliance?
	 An ERC is determined based on one of the following methods: (a) If actual flow data are available from the proceeding 12 months: Divide the total annual single family residence (SFR) gallons sold by the average number of single family residents (SFR) gallons sold by the average number of single family residence customers for the same period and divide the result by 365 days. (b) If no historical flow data are available use: ERC = (Total SER gallons sold (omit 000/365 days/350 gallons per day).

WASTEWATER


OPERATING

SECTION

Note: This utility is a water only service; therefore, Pages S-1 through S-6 have been omitted from this report.

CERTIFICATION OF ANNUAL REPORT

I HEREBY CERTIFY, to the best of my knowledge and belief:



The utility is in substantial compliance with the Uniform System of Accounts prescribed by the Florida Public Service Commission in Rule 25-30.115 (1), Florida Administrative Code.

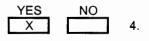


3.


YES

The utility is in substantial compliance with all applicable rules and orders of the Florida Public Service Commission.

There have been no communications from regulatory agencies concerning noncompliance with, or deficiencies in, financial reporting practices that could have a material effect on the financial statement of the utility.



The annual report fairly represents the financial condition and results of operations of the respondent for the period presented and other information and statements presented in the report as to the business affairs of the respondent are true, correct, and complete for the period for which it represents.



Each of the four items must be certified YES or NO. Each item need not be certified by both officers. The items being certified by the officer should be indicated in the appropriate area to the left of the signature.

Notice: Section 837.06, Florida Statutes, provides that any person who knowingly makes a false statement in writing with the intent to mislead a public servant in the performance of his duty shall be guilty of a misdemeanor of the second degree.

Reconciliation of Revenue to Regulatory Assessment Fee Revenue Water Operations Class C

Company:

For the Year Ended December 31, 2012

(a)	(b)	(c)	(d)
Accounts	Gross Water Revenues Per Sch. F-3	Gross Water Revenues Per RAF Return	Difference (b) - (c)
Gross Revenue: Residential	\$ _75,327	\$ <u>75,327</u>	\$
Commercial			
Industrial			
Multiple Family			· · · · · · · · · · · · · · · · · · ·
Guaranteed Revenues		· · · · · · · · · · · · · · · · · · ·	
Other			
Total Water Operating Revenue	\$ 75,327	\$ 75,327	\$ \$
LESS: Expense for Purchased Water from FPSC-Regulated Utility		· ·	
Net Water Operating Revenues	\$ 75.327	\$ 75,327	\$ \$

Explanations:

Instructions:

For the current year, reconcile the gross water revenues reported on Schedule F-3 with the gross water revenues reported on the company's regulatory assessment fee return. Explain any differences reported in column (d).