CLASS "C"

-

OFFICIAL COPY Public Service Commission Do Not Remove From This Office

WATER AND/OR WASTEWATER UTILITIES

(Gross Revenue of Less Than \$200,000 Each)

ANNUAL REPORT

WU950-16-AR

HASH UTILITIES, LLC.

Exact Legal Name of Respondent

428 W

Certificate Number(s)

Submitted To The

STATE OF FLORIDA

PUBLIC SERVICE COMMISSION

FOR THE

YEAR ENDED DECEMBER 31, 2016

Form PSC/ECR 006-W (Rev. 12/99)



GENERAL INSTRUCTIONS

- Prepare this report in conformity with the 1996 National Association of Regulatory Utility Commissioners (NARUC) Uniform System of Accounts for Water and Wastewater Utilities as adopted by Rule 25-30.115 (1), Florida Administrative Code.
- 2. Interpret all accounting words and phrases in accordance with the Uniform System of Accounts (USOA). Commission Rules and the definitions on next page.
- Complete each question fully and accurately, even if it has been answered in a previous annual report. Enter the word "None" where it truly and completely states the fact.
- 4. For any question, section, or page which is not applicable to the respondent enter the words "Not Applicable." Do not omit any pages.
- 5. Where dates are called for, the month and day should be stated as well as the year.
- 6. All schedules requiring dollar entries should be rounded to the nearest dollar.
- 7. Complete this report by means which result in a permanent record. You may use permanent ink or a typewriter. Do not use a pencil.
- 8. If there is not enough room on any schedule, an additional page or pages may be added provided the format of the added schedule matches the format of the schedule in the report. Additional pages should reference the appropriate schedules, state the name of the utility, and state the year of the report.
- 9. If it is necessary or desirable to insert additional statements for the purpose of further explanation of schedules, such statements should be made at the bottom of the page or on an additional page. Any additional pages should state the name of the utility and the year of the report, and reference the appropriate schedule.
- 10. The utility shall file the original and two copies of the report with the Commission at the address below, and keep a copy for itself. Pursuant to Rule 25-30.110 (3), Florida Administrative Code, the utility must submit the report by March 31 for the preceeding year ending December 31.

Florida Public Service Commission Division of Accounting and Finance 2540 Shumard Oak Boulevard Tallahassee, Florida 32399-0850

11. Pursuant to Rule 25-30.110 (7) (a), Florida Administrative Code, any utility that fails to file its annual report or extension on or before March 31, or within the time specified by any extension approved in writing by the Division of Accounting and Finance, shall be subject to a penalty. The penalty shall be based on the number of calendar days elapsed from March 31, or from an approved extended filing date, until the date of filing. The date of filing shall be included in the days elapsed.

i.

ADVANCES FOR CONSTRUCTION - This account shall include advances by or in behalf of customers for construction which are to be refunded either wholly or in part. (USOA)

ALLOWANCE FOR FUNDS USED DURING CONSTRUCTION (AFUDC) - This account shall include concurrent credits for allowance for funds used during construction based upon the net cost of funds used for construction purposes and a reasonable rate upon other funds when so used. Appropriate regulatory approval shall be obtained for "a reasonable rate". (USOA)

AMORTIZATION - The gradual extinguishment of an amount in an account by distributing such amount over a fixed period, over the life of the asset or liability to which it applies, or over the period during which it is anticipated the benefit will be realized. (USOA)

CONTRIBUTIONS IN AID OF CONSTRUCTION (CIAC) - Any amount or item of money, services, or property received by a utility, from any person or governmental agency, any portion of which is provided at no cost to the utility, which represents an addition or transfer to the capital of the utility, and which is utilized to offset the acquisition, improvement, or construction costs of the utility's property, facilities, or equipment used to provide utility services to the public. (Section 367.021 (3), Florida Statutes)

CONSTRUCTION WORK IN PROGRESS (CWIP) - This account shall include the cost of water or wastewater plant in process of construction, but not yet ready for services. (USOA)

DEPRECIATION - The loss in service value not restored by current maintenance, incurred in connection with the consumption or prospective retirement of utility plant in the course of service from causes which are known to be in the current operation and against which the utility is not protected by insurance. (Rule 25-30.140 (i), Florida Administrative Code)

EFFLUENT REUSE - The use of wastewater after the treatment process, generally for reuse as irrigation water or for in plant use. (Section 367.021 (6), Florida Statutes)

EQUIVALENT RESIDENTIAL CONNECTION (ERC) - (WATER) - (Rule 25-30.515 (8), Florida Administrative Code.)

- (a) 350 gallons per day;
- (b) The number of gallons a utility demonstrates in the average daily flow for a single family unit; or
- (c) The number of gallons which has been approved by the DEP for a single family residential unit.

EQUIVALENT RESIDENTIAL CONNECTION (ERC) - (WASTEWATER) - Industry standard of 80% of Water ERC or 280 gallons per day for residential use.

GUARANTEED REVENUE CHARGE - A charge designed to cover the utility's costs including, but not limited to the cost of the operation, maintenance, depreciation, and any taxes, and to provide a reasonable return to the utility for facilities, a portion of which may not be used and useful to the utility or its existing customers. (Rule 25-30.515 (9), Florida Administrative Code)

LONG TERM DEBT - All Notes, Conditional Sales Contracts, or other evidences of indebtedness payable more than one year from date of issue. (USOA)

PROPRIETARY CAPITAL (For proprietorships and partnerships only) - The investment of a sole proprietor, or partners, in an unincorporated utility. (USOA)

RETAINED EARNINGS - This account reflects corporate earnings retained in the business. Credits would include net income or accounting adjustments associated with correction of errors attributable to a prior period. Charges to this account would include net losses, accounting adjustments associated with correction of errors attributable to a prior period or dividends. (USOA) ۲

١

. . . .

FINANCIAL SECTION	PAGE
Identification	F-2
Income Statement	F-3
Balance Sheet	F-4
Net Utility Plant	F-5
Accumulated Depreciation and Amortization of Utility Plant	F-5
Capital Stock	F-6
Retained Earnings	F-6
Proprietary Capital	F-6
Long Term Debt	F-6
Taxes Accrued	F-7
Payment for Services Rendered by Other Than Employees	F-7
Contributions in Aid of Construction	F-8
Cost of Capital Used for AFUDC Calculation	F-9
AFUDC Capital Structure Adjustments	F-10
WATER OPERATING SECTION	PAGE
Water Utility Plant Accounts	W-1
Analysis of Accumulated Depreciation by Primary Account - Water	W-2
Water Operation and Maintenance Expense	W-3
Water Customers	W-3
Pumping and Purchased Water Statistics and Mains	W-4
Wells and Well Pumps, Reservoirs, and High Service Pumping	W-5
Sources of Supply and Water Treatment Facilities	W-6
General Water System Information	W-7
WASTEWATER OPERATING SECTION	PAGE
Mastewater Litility Plant Assounts	0.4
Wastewater Utility Plant Accounts	S-1 S-2
Analysis of Accumulated Depreciation by Primary Account - Wastewater	S-2 S-3
Wastewater Operation and Maintenance Expense	S-3 S-3
Wastewater Customers	
Pumping Equipment, Collecting and Force Mains and Manholes	S-4
Treatment Plant, Pumps and Pumping Wastewater Statistics	S-5 S-6
General Wastewater System Information	5-0
(PAGE
VERIFICATION SECTION	

FINANCIAL

SECTION

REPORT OF

Hash Utili	ities, LLC.	
	1	I
PO Box 4, Inglis, FL 34449		Levy
Mailing Address	Street Address	County
Telephone Number (352) 613-0103	Date Utility First Organized	
Fax Number	E-mail Address <u>marshall@hash</u>	n.com
Sunshine State One-Call of Florida, Inc. Member No.	HU2028	
Check the business entity of the utility as filed with the I	Internal Revenue Service:	
X Individual Sub Chapter S Corporation	1120 Corporation	Partnership
Name, Address and Phone where records are located:		
	Inglis, FL 34449 (352) 613-0103	
Name of subdivisions where services are provided:	Inglewood Estates, Inglis, Florida	

CONTACTS

			Salary Charged
Name	Title	Principal Business Address	Utility
Person to send correspondence:			
Marshall Hash	Owner	PO Box 4	
		Inglis FL 34449	
Person who prepared this report:			
Marshall Hash	Owner		
Officers and Managers:			
J. J			\$
			\$
			\$
			\$
			\$

Report every corporation or person owning or holding directly or indirectly 5 percent or more of the voting securities of the reporting utility:

	Percent Ownership in		Salary Charged
Name	Utility	Principal Business Address	Utility
Marshall Hash			\$ \$ \$ \$ \$ \$ \$ \$ \$ \$ \$ \$ \$ \$ \$ \$ \$ \$ \$

YEAR OF REPORT DECEMBER 31, 2010 2016

INCOME STATEMENT

A	Ref.			0.1	Total
Account Name	Page	Water	Wastewater	Other	Company
Gross Revenue: Residential Commercial Industrial Multiple Family		\$ <u>21,068</u>	\$	\$	\$ <u>21,068</u>
Guaranteed Revenues Other (Specify)					
Total Gross Revenue		\$	\$	\$	\$
Operation Expense (Must tie to pages W-3 and S-3)	W-3 S-3	\$14,441_	\$	\$	\$
Depreciation Expense	F-5	3,803			
CIAC Amortization Expense	F-8	18_			- <u></u>
Taxes Other Than Income	F-7	-1,286			
Income Taxes	F-7				. <u> </u>
Total Operating Expense		\$ <u>-19,512</u>			\$
Net Operating Income (Loss)		\$ <u>1,556</u>	\$	\$	\$1,556
Other Income: Nonutility Income		\$	\$	\$	\$
Other Deductions: Miscellaneous Nonutility Expenses Interest Expense		\$	\$	\$	\$
Net Income (Loss)		\$	\$	\$	\$ <u>1,556</u>

-

YEAR OF REPORT DECEMBER 31, 2016

	Reference	Current	Previous
ACCOUNT NAME	Page	Year	Year
Assets:			
Utility Plant in Service (101-105)	F-5,W-1,S-1	\$124,782	\$120,645
Accumulated Depreciation and Amortization (108)	F-5,W-2,S-2	-57,556	-53,753
	1 0,00 2,0 2		
Net Utility Plant		\$ 67,226	\$66,892
Cash		0	
Customer Accounts Receivable (141)		0	
Other Assets (Specify):		0	<u> </u>
		0	
Total Assets		\$ 67,226	\$66,892_
Liabilities and Capital:			
Common Stock Issued (201)	F-6		
Preferred Stock Issued (204)	F-6		
Other Paid in Capital (211) Retained Earnings (215)	F-6	25,000	25,000
Propietary Capital (Proprietary and	1-0		
Partnership only) (218)	F-6		
Total Capital		\$	\$25,000
Long Term Debt (224)	F-6	\$ 40,469	\$ 39,654
Accounts Payable (231)	-		
Notes Payable (232)			
Customer Deposits (235)			
Accrued Taxes (236) Other Liabilities (Specify)			
PSC Base adj with CIAC		1,445_	1,895
Advances for Construction			
Contributions in Aid of Construction - Net (271-272)	F-8	324	342
	1-0		
Total Liabilities and Capital		\$67,238	\$66,891

COMPARATIVE BALANCE SHEET

F-4

YEAR OF REPORT DECEMBER 31, 2016

GROSS UTILITY PLANT

Plant Accounts: (101 - 107) inclusive	Water	Wastewater	Plant other than Reporting Systems	Total
Utility Plant in Service (101) Construction Work in Progress	\$124,782	\$	\$	\$
(105) Other (Specify)				
Total Utility Plant	\$124,782	\$	\$	\$ <u>124,782</u>

ACCUMULATED DEPRECIATION (A/D) AND AMORTIZATION OF UTILITY PLANT

Account 108	Water	Wastewater	Other than Reporting Systems	Total
Balance First of Year	\$53,753_	\$	\$	\$
Add Credits During Year: Accruals charged to depreciation account Salvage Other Credits (specify)		\$	\$	\$
Total Credits	\$3,803	\$	\$	\$
<u>Deduct Debits During Year:</u> Book cost of plant retired Cost of removal Other debits (specify)	\$	\$	\$	\$
Total Debits	\$	\$	\$	\$
Balance End of Year	\$ <u> </u>	\$	\$	\$ <u> </u>

YEAR OF REPORT DECEMBER 31, 2016

CAPITAL STOCK (201 - 204)

	Common	Preferred
	Stock	Stock
Par or stated value per share		
Shares authorized		
Shares issued and outstanding		
Total par value of stock issued		
Dividends declared per share for year		

RETAINED EARNINGS (215)

	Appropriated	Un- Appropriated
Balance first of year Changes during the year (Specify): NOI	\$ <u>15388</u> <u>-1,556</u>	\$
Balance end of year	\$ <u>13832</u>	\$0

PROPRIETARY CAPITAL (218)

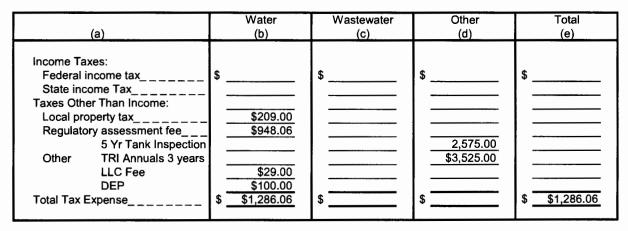
	Proprietor Or Partner	Partner
Balance first of year Changes during the year (Specify):	\$	\$
Balance end of year	\$0	\$0

LONG TERM DEBT (224)

Description of Obligation (Including Date of Issue and Date of Maturity):	Interest Rate # of Pymts	Principal per Balance Sheet Date
Marshall Hash Deprecation of Investment	6	\$ <u>50,273</u> 9,804
Total		\$40,469_

YEAR OF REPORT DECEMBER 31, 2016

TAX EXPENSE



PAYMENTS FOR SERVICES RENDERED BY OTHER THAN EMPLOYEES

Report all information concerning outside rate, management, construction, advertising, labor relations, public relations, or other similiar professional services rendered the respondent for which aggregate payments during the year to any corporation, partnership, individual, or organization of any kind whatever amounting to \$500 or more.

Name of Recipient	Water Amount	Wastewater Amount	Description of Service
M&K Enterprises Hash Utilities Hash Utilities M&K Enterprises Central Elect Coop Dave Symonds M&K Enterprises	\$ 660 \$ 2,856 \$ 3,900 \$ 1,080 \$ 899 \$ 336 \$ 750 \$ \$ \$	\$ \$ \$ \$ \$ \$ \$ \$ \$ \$ \$ \$ \$ \$ \$ \$ \$ \$ \$	Repairs Billing Operator System Improvements Purchased Power Treatment Chems Grounds

YEAR OF REPORT DECEMBER 31, 2016

CONTRIBUTIONS IN AID OF CONSTRUCTION (271)

	(a)	Water (b)	Wastewater (c)	Total (d)
1) 2)	Balance first of yearAdd credits during year	\$ <u>15034</u> \$	\$ \$	\$ \$
3) 4) 5) 6)	Total Deduct charges during the year Balance end of year Less Accumulated Amortization	-14710		
7)	Net CIAC	\$ <u>324 </u>	\$	\$

ADDITIONS TO CONTRIBUTIONS IN AID OF CONSTRUCTION DURING YEAR (CREDITS)

Report below all developers or contractors agreements from which cash or property was received during the year.	Indicate "Cash" or "Property"	Water	Wastewater
Sub-total		\$0	\$
Report below all capacity charges, main extensio customer connection charges received during the			
Number of Description of Charge Connections	Charge per Connection		
	\$	\$	\$
Total Credits During Year (Must agree with line # 2 al	bove.)	\$0	\$

ACCUMULATED AMORTIZATION OF CIAC (272)

	Water	Wastewater	Total
Balance First of YearAdd Debits During Year:	\$ <u>14,692</u> <u>18</u>	\$	\$
Deduct Credits During Year:			
Balance End of Year (Must agree with line #6 above.)	\$14,710	\$	\$0

** COMPLETION OF SCHEDULE REQUIRED ONLY IF AFUDC WAS CHARGED DURING YEAR **

UTILITY NAME Hash Utilities, LLC.

YEAR OF R	EPORT
DECEMBER 31,	2016

SCHEDULE "A"

SCHEDULE OF COST OF CAPITAL USED FOR AFUDC CALCULATION (1)

Class of Capital (a)	Dollar Amount (b)	Percentage of Capital (c)	Actual Cost Rates (d)	Weighted Cost [c x d] (e)
Common Equity	\$	%	%	%
Preferred Stock		%	%	%
Long Term Debt		%	%	%
Customer Deposits		%	%	%
Tax Credits - Zero Cost		%	0.00 %	%
Tax Credits - Weighted Cost		%	%	%
Deferred Income Taxes		%	%	%
Other (Explain)		%	%	%
Total	\$	<u> </u>		%

(1) Must be calculated using the same methodology used to calculate AFUDC rate approved by the Commission.

APPROVED AFUDC RATE

Current Commission approved AFUDC rate:	%
Commission Order Number approving AFUDC rate:	

** COMPLETION OF SCHEDULE REQUIRED ONLY IF AFUDC WAS CHARGED DURING YEAR **

UTILITY NAME:

Hash Utilities, LLC.

YEAR OF REPORT DECEMBER 31, 2016

SCHEDULE "B"

SCHEDULE OF CAPITAL STRUCTURE ADJUSTMENTS

Class of Capital (a)	Per Book Balance (b)	Non-utility Adjustments (c)	Non-juris. Adjustments (d)	Other (1) Adjustments (e)	Capital Structure Used for AFUDC Calculation (f)
Common Equity Preferred Stock Long Term Debt Customer Deposits Tax Credits-Zero Cost Tax Credits-Weighted Cost of Capital Deferred Income Taxes Other (Explain) Total	\$ 0 0 \$	\$ \$	\$ \$	\$ \$	\$ \$

(1) Explain below all adjustments made in Column (e):

WATER

OPERATING

SECTION

YEAR OF REPORT DECEMBER 31, 2016

WATER UTILITY PLANT ACCOUNTS

Acct. No. (a)	Account Name (b)	Previous Year (c)	Additions (d)	Retirements (e)	Current Year (f)
301	Organization	\$	\$	\$	\$
302	Franchises				
303	Land and Land Rights	4,462			4,462
304	Structures and Improvements_	37,314	997		38,311
305	Collecting and Impounding Reservoirs				
306	Lake, River and Other Intakes	I			
307	Wells and Springs	3,945			3,945
308	Infiltration Galleries and Tunnels				
309	Supply Mains	1,504			1,504
310	Power Generation Equipment	722			722
311	Pumping Equipment	8,234			8,234
320	Water Treatment Equipment	12,277			12,277
330	Distribution Reservoirs and				
	Standpipes	17,130	695		17,825
331	Transmission and Distribution	17,741			17,741
333	Services	4,626	765		5,391
334	Meters and Meter				
	Installations	11,541	1,680		13,221
335	Hydrants				
336	Backflow Prevention Devices_				
339	Other Plant and Miscellaneous Equipment				
340	Office Furniture and				
	Equipment	543			543
341	Transportation Equipment				
342	Stores Equipment				
343	Tools, Shop and Garage	1			
	Equipment	606			606
344	Laboratory Equipment				
345	Power Operated Equipment	1			
346	Communication Equipment				
347	Miscellaneous Equipment				
348	Other Tangible Plant				
	Total Water Plant	\$ <u>120,645</u>	\$4,137	\$0	\$ <u>124,782</u>

. . .

YEAR OF REPORT DECEMBER 31, 2016

ANALYSIS OF ACCUMULATED DEPRECIATION BY PRIMARY ACCOUNT - WATER

•

		Average Service	Average Salvage	Depr.	Accumulated Depreciation			Accum. Depr. Balance
Acct.		Life in	in	Rate	Balance			End of Year
No.	Account	Years	Percent	Applied	Previous Year	Debits	Credits	(f-g+h=i)
(a)	(b)	(C)	(d)	(e)	(f)	(g)	(h)	(i)
304	Structures and Improvements_	40	%	0.025 %	\$ 13,458	\$	\$ 958	\$ 14,416
305	Collecting and Impounding							
	Reservoirs	27	%	0.037 %				
306	Lake, River and Other Intakes		%	%				
307	Wells and Springs	27	~~~~~~~~~~~~~~~~~~~~~~~~~~~~~~~~~~~~~~~	0.037 %	2,841		146	2,987
308	Infiltration Galleries &							
1 1	Tunnels		%	%				
309	Supply Mains	32	%	0.0313 %	-335		47	-288
310	Power Generating Equipment		%	0.0588 %			42	485
311	Pumping Equipment	15	%	0.0667 %	4,024		549	4,573
320	Water Treatment Equipment	17	%	0.0588 %	13,346		722	14,068
330	Distribution Reservoirs &							
	Standpipes	33	%	0.0303 %	2,975		540	3,515
331	Trans. & Dist. Mains	38	%	0.0263 %			15	13,783
333	Services	35	%	0.0286 %	3,380		154	3,534
334	Meter & Meter Installations	17	%	0.0588 %	221		553	774
335	Hydrants		%	<u> </u>				
336	Backflow Prevention Devices		%	%				
339	Other Plant and Miscellaneous		~	%				
000	Equipment	25	%	0.04 %				
340	Office Furniture and		/*					
040	Equipment	15	%	0.0667 %	-440			-404
341	Transportation Equipment		%	<u> </u>				
342	Stores Equipment		%	%				
343	Tools, Shop and Garage		/0	/0				
545	Equipment	15	%	0.0667 %	72		40	112
344	Laboratory Equipment	15	%	<u> 0.0007 %</u>	12		40	112
344 345	Bower Operated Equipment		%	%				
	Power Operated Equipment							
346	Communication Equipment		%	%				
347	Miscellaneous Equipment		%	%				
348	Other Tangible Plant		%	%				
	Totals				\$ <u>53,753</u>	\$0	\$ <u>3,803</u>	\$ <u>57,556</u> *

* This amount should tie to Sheet F-5.

·.

,

. . .

YEAR OF REPORT DECEMBER 31, 2016

WATER OPERATION AND MAINTENANCE EXPENSE

	Acct. No.	Account Name	Amount
	601 603 604 610 615 616 618 620 630	Salaries and Wages - Officers, Directors, and Majority Stockholders Employee Pensions and Benefits Purchased Water Purchased Power Fuel for Power Production Chemicals Materials and Supplies Contractual Services:	\$
		Billing Professional Testing (Tri Annuals) Other	2,856 3,900 1,895 515
	640 650 655 665 670	Rents	422
**	675	Miscellaneous Expenses Total Water Operation And Maintenance Expense * This amount should tie to Sheet F-3.	<u>750</u> \$ <u>14,441</u> *

WATER CUSTOMERS

			Number of Acti	ve Customers	Total Number of
	Type of	Equivalent	Start	End	Meter Equivalents
Description	Meter **	Factor	of Year	of Year	(c x e)
(a)	(b)	(c)	(d)	(e)	(f)
Residential Service					
5/8"	D	1.0	56	56	56
3/4"	D	1.5			
1"	D	2.5			
1 1/2"	D,T	5.0			
General Service					
5/8"	D	1.0			
3/4"	D	1.5			
1"	D	2.5			
1 1/2"	D,T	5.0			
2"	D,C,T	8.0			
3"	D	15.0			
3"	с т	16.0			
3"	Т	17.5			
Unmetered Customers					
Other (Specify)					
** D = Displacement					
C = Compound		Total			<u> </u>
T = Turbine					

W-3

UTILITY NAME:

Hash Utilities, LLC.

Inglewood

YEAR OF REPORT DECEMBER 31, 2016

SYSTEM NAME:

PUMPING AND PURCHASED WATER STATISTICS

(a)	Water Purchased For Resale (Omit 000's) (b)	Finished Water From Wells (Omit 000's) (c)	Recorded Accounted For Loss Through Line Flushing Etc. (Omit 000's) (d)	Total Water Pumped And Purchased (Omit 000's) [(b)+(c)-(d)] (e)	Water Sold To Customers (Omit 000's) (f)
January February March April May June July August September October_ November December		373 304 468 370 443 358		373 304 468 370 443 358	350 297 406 322 366 306
Total for Year	0	2316		2316_	2047
If water is purchased for resale, indicate the following: Vendor Point of delivery If water is sold to other water utilities for redistribution, list names of such utilities below:					

MAINS (FEET)

Kind of Pipe (PVC, Cast Iron, Coated Steel, etc.)	Diameter of Pipe	First of Year	Added	Removed or Abandoned	End of Year
PVC Sch 40 PVC Sch 40	2" 3"	<u> </u>			<u> </u>

Г	YEAR	OF	REPORT	
1	DECEMBER	31,	2016	

SYSTEM NAME: Inglewood

WELLS AND WELL PUMPS

N/A

(a)	(b)	(C)	(d)	(e)
Year Constructed	1974	1974		
Types of Well Construction and Casing	Steel	Steel		
Depth of Wells Diameters of Wells	<u> </u>	<u> </u>		
Pump - GPM Motor - HP	40 2.5 hp	40 2.5 hp		
Motor Type *	Submersible 57,600	Submersible 57,600		
Auxiliary Power	no	no		
* Submersible, centrifugal, etc				

RESERVOIRS

N/A

(a)	(b)	(c)	(d)	(e)
Description (steel, concrete) Capacity of Tank Ground or Elevated	Galv 1,400 Ground			

HIGH SERVICE PUMPING

N/A

(a)	(b)	(c)	(d)	(e)
Motors Manufacturer Type Rated Horsepower				
Pumps Manufacturer Type Capacity in GPM Average Number of Hours Operated Per Day Auxiliary Power				

W-5

YEAR OF REPORT DECEMBER 31, 2016

SOURCE OF SUPPLY

List for each source of supply (Ground, Surface, Purchased Water etc.)						
Permitted Gals. per day Type of Source	Floridan Aquifer					

WATER TREATMENT FACILITIES

List for each Water Treatment Facility: N/A					
Type Make Permitted Capacity (GPD) High service pumping Gallons per minute Reverse Osmosis Lime Treatment Unit Rating Filtration Pressure Sq. Ft Gravity GPD/Sq.Ft Disinfection Chlorinator Ozone Other Auxiliary Power	Liquid Chiorinator 57,900 N/A N/A N/A Liquid Injection				

UTILITY NAME:

Hash Utilities, LLC.

Inglewood

YEAR OF REPORT DECEMBER 31, 2016

SYSTEM NAME:

GENERAL WATER SYSTEM INFORMATION

Furni	sh information below for each system. A separate page	e should be supplied where necessary.
1. Present ERC	C's * the system can efficiently serve	62
2. Maximum nu	umber of ERCs * which can be served	62
3. Present syst	em connection capacity (in ERCs *) using existing lines	62
4. Future conne	ection capacity (in ERCs *) upon service area buildout.	62
5. Estimated ar	nnual increase in ERCs *.	None
6. Is the utility r If so, how m	required to have fire flow capacity? nuch capacity is required?	no
7. Attach a des	cription of the fire fighting facilities.	
8. Describe any None	y plans and estimated completion dates for any enlarge	ments or improvements of this system.
a. Attach a b. Have the	nt system does not meet the requirements of DEP rules description of the plant upgrade necessary to meet the ese plans been approved by DEP?	DEP rules.
	ill construction begin?	
	/stem under any Consent Order with DEP?	
	of Environmental Protection ID # 6382108	
-	agement District Consumptive Use Permit # Not require	
	stem in compliance with the requirements of the CUP?	
-	hat are the utility's plans to gain compliance?	
(a) If act Divid	is determined based on one of the following methods: tual flow data are available from the preceding 12 month de the total annual single family residence (SFR) gallon aber of SFR customers for the same period and divide the	is sold by the average
	o historical flow data are available use: C = (Total SFR gallons sold (omit 000)/365 days/350 gal	llons per day).

WASTEWATER

OPERATING

SECTION

Note: This utility is a water only service; therefore, Pages S-1 through S-6 have been omitted from this report.


CERTIFICATION OF ANNUAL REPORT


I HEREBY CERTIFY, to the best of my knowledge and belief:



The utility is in substantial compliance with the Uniform System of Accounts prescribed by the Florida Public Service Commission in Rule 25-30.115 (1), Florida Administrative Code.

The utility is in substantial compliance with all applicable rules and






orders of the Florida Public Service Commission. There have been no communications from regulatory agencies concerning noncompliance with, or deficiencies in, financial reporting practices that could have a material effect on the financial statement

of the utility.

YES NO 4.

The annual report fairly represents the financial condition and results of operations of the respondent for the period presented and other information and statements presented in the report as to the business affairs of the respondent are true, correct, and complete for the period for which it represents.



ach of the four items must be certified YES or NO. Each item need not be certified by both officers The items being certified by the officer should be indicated in the appropriate area to the left of the signature.

Notice: Section 837.06, Florida Statutes, provides that any person who knowingly makes a false statement in writing with the intent to mislead a public servant in the performance of his duty shall be guilty of a misdemeanor of the second degree.

Reconciliation of Revenue to Regulatory Assessment Fee Revenue Water Operations

Class C

Company: Hash Utilities, LLC.

For the Year Ended December 31, 2016

(a)	(b)	(C)	(d)
Accounts	Gross Water Revenues Per Sch. F-3	Gross Water Revenues Per RAF Return	Difference (b) - (c)
Gross Revenue: Residential	\$21,068.00	\$21,068.00	\$0.00
Commercial			
Industrial			
Multiple Family			
Guaranteed Revenues			
Other			
Total Water Operating Revenue	\$21,068.00	\$21,068.00	\$0.0
LESS: Expense for Purchased Water from FPSC-Regulated Utility			
Net Water Operating Revenues	\$21,068.00	\$21,068.00	\$0.0
Explanations:		<u> </u>	
\$21,068.00 4.50%	6 \$948.06		
•			
Instructions: For the current year, reconcile the gross water reve revenues reported on the company's regulatory asses			

in column (d).

Z,