FLORIDA PUBLIC SERVICE COMMISSION DIOLOL-TI

ŧ.

DIVISION OF TELECOMMUNICATIONS BUREAU OF CERTIFICATION AND SERVICE EVALUATION

Application Form for Authority to Provide Interexchange Telecommunications Service Between Points Within the State of Florida

Instructions

This form is used as an application for an original certificate and for approval of assignment or transfer of an existing certificate. In the case of an assignment or transfer, the information provided shall be for the assignee or transferee (See Appendix A).

<u>Print or Type</u> all responses to each item requested in the application and appendices. If an item is not applicable, please explain why.

Use a separate sheet for each answer, which will not fit the allotted space. Once

completed, submit the original and six (6) copies of this form along with a non-

refundable application fee of \$250.00 to:

Florida Public Service Commission Division of Records and Reporting 2540 Shumard Oak Blvd. Tallahassee, Florida 32399-0850 (850) 413-6770

Note: No filing fee is required for an assignment or transfer of an existing certificate to another certificated company.

If you have questions about completing the form, contact:

Florida Public Service Commission Division of Telecommunications Bureau of Certification and Service Evaluation 2540 Shumard Oak Blvd. Tallahassee, Florida 32399-0850 (850) 413-6600

FORM PSC/CMU 31 (12/96) Required by commission Rule Nos. 25.24-470, 25-24.471, and 25-24.473, 25-24.480(2). Page 1 of 16

DOCUMENT NUMBER-DATE

01169 JAN 25 5

"PSC-RECORDS/REPORTING

- 1. This is an application for $\sqrt{(check one)}$
 - $(\sqrt{})$ Original certificate (new company).
 - () Approval of transfer of existing certificate: <u>Example</u>, a certificated company purchases an existing certificated company and desires to retain the authority of both certificates.
 - () Approval of assignment of existing certificate: <u>Example</u>, a non-certificated company purchases an existing company and desires to retain the certificate of authority rather than apply for a new certificate.
 - () Approval of transfer of control: <u>Example</u>, a company purchases 51 % of a certificated company. The Commission must approve the new controlling entity.
- 2. Name of company:

GLOBALTRON COMMUNICATIONS CORPORATION.

3. Name under which applicant will do business (fictitious name, etc.):

GLOBALTRON COMMUNICATIONS CORPORATION.

4. Official mailing address (including street name & number, post office box, city, state, zip code):

100 North BISCAYNE BLVD, Suite 2500, MIAMI, FL 33132

5. Florida address (including street name & number, post office box, city, state, zip code):

100 North BISCAYNE BLVD, Suite 2500, MIAMI, FL 33132

FORM PSC/CMU 31(12/96) Required by Commission Rule Nos. 25.24-470, 25-24.471, and 25-24.473, 25-24.480(2). Page 2 of 16 Select type of business your company will be conducting $\sqrt{(Check all that apply)}$

- $(\sqrt{)}$ Facilities-based carrier company owns and operates or plans to own and operate telecommunications switches and transmission facilities in Florida.
- () **Operator Service Provider** company provides or plans to provide alternative operator services for IXCs; or toll operator services to call aggregator locations; or clearinghouse services to bill such calls.
- ($\sqrt{}$) **Reseller** company has or plans to have one or more switches but primarily leases the transmission facilities of other carriers. Bills its own customer base for services used.
- () Switchless Rebiller company has no switch or transmission facilities but may have a billing computer. Aggregates traffic to obtain bulk discounts from underlying carrier. Rebills end users at a rate above its discount but generally below the rate end users would pay for unaggregated traffic.
- Multi-Location Discount Aggregator company contracts with unaffiliated entities to obtain bulk/volume discounts under multi-location discount plans from certain underlying carriers, then offers resold service by enrolling unaffiliated customers.
- $(\sqrt{)}$ **Prepaid Debit Card Provider** any person or entity that purchases 800 access from an underlying carrier or unaffiliated entity for use with prepaid debit card service and/or encodes the cards with personal identification numbers.
- 7. Structure of organization;
 -) Individual
 -) Foreign Corporation
 -) General Partnership
 -) Other

✓) Corporation
) Foreign Partnership
) Limited Partnership

8. <u>If individual</u>, provide:

 FORM PSC/CMU 31 (12/96)

 Required by Commission Rule Nos. 25.24-470,

 25-24.471, and 25-24.473, 25-24.480(2).

 Page 3 of 16

Title:
Address:
City/State/Zip:
Telephone No.: Fax No.:
Intemet E-Mail Address:
Internet Website Address:
If incorporated in Florida, provide proof of authority to operate in Florida:
(a) The Florida Secretary of State Corporate Registration number:
If foreign corporation. Provide proof of authority to operate in Florida: (a) The Florida Secretary of State Corporate Registration number: F99000002311
If using fictitious name-d/b/a. provide proof of compliance with fictitious name statute (Chapter 865.09, FS) to operate in Florida: (a) The Florida Secretary of State fictitious name registration number:
If a limited liability partnership, provide proof of registration to operate in Florida: (a) The Florida Secretary of State registration number:
If a partnership, provide name, title and address of all partners and a copy of the partnership agreement.
Name:
Title:
Address:

.

.

City/	/State/Zip:	
Tele	phone No.: Fax No.:	
Interi	net E-Mail Address:	
Interi	net Website Address:	
	oreign limited partnership. provide proof of compliance with the foreigned partnership statute (Chapter 620.169, FS), if applicable.	
(a) T	he Florida registration number:	
Prov	ide <u>F.E.I Number</u> (if applicable): <u>65-0900847</u>	
Provide the following (if applicable): (a) Will the name of your company appear on the bill for you (√)Yes ()No		
(b)	If not, who will bill for your services?	
	Fax No.	
Name	e:	
Title:		
Addr	ess:	
City/S	State/Zip:	
	phone No.:	

,

.

- 17. Who will receive the bills for your service?
 (√) Residential Customers
 () PATs providers
 () Hotels & motels
 - () Universities
 -)Other: (specify) __

() Universities dormitory residents

- 18. Who will serve as liaison to the Commission with regard to the following?
 - (a) <u>The application</u>:

Name: Mr. Kenneth Jacobi or Mr. Edward A. Maldonado, Esq.

Title: Regulatory Affairs Globaltron Communications Corporation

Address: 1020 NW 163rd Drive

City/State/Zip: Miami, Florida 33169

Telephone No.: <u>305-914-3364</u> Fax No.: <u>305-625-8167</u>

Internet E-Mail Address: <u>kenjacobi@usa.net</u> Internet Website Address: <u>None</u>

(b) Official point of contact for the ongoing operations of the company:

Name: Kenneth Tobin

Title: **Operations**

Address: 100 North BISCAYNE BLVD Suite 2500

City/State/Zip: Miami, Florida 33132

Telephone No.: 305-371-3300Fax No.: 305-371-4686Internet E-Mail Address:Internet Website Address: None to Date.

(c) <u>Complaints/Inquiries from customers</u>:

 FORM PSC/CMU 31(12/96)

 Required by Commission Rule Nos. 25.24-470,

 25-24.471, and 25-24.473,25-24.480(2).

 Page 6 of 16

Name: <u>Kevin Fitzgerald</u> Title: <u>CEO</u> Address: <u>100 North BISCAYNE BLVD Suite 2500</u>

City/State/Zip: Miami, Florida 33132

Telephone No.: <u>305-371-3300</u> Fax No.: <u>305-371-4686</u>

Internet E-Mail Address:

Internet Website Address: None to Date.

- 19. List the states in which the applicant:
 - (a) Has operated as an interexchange telecommunications company. <u>N/A</u>
 - (b) has applications pending to be certificated as an interexchange telecommunications company. Florida Only
 - (c) is certificated to operate as an interexchange telecommunications company.

<u>None</u>

(d) has been denied authority to operate as an interexchange telecommunications company and the circumstances involved.

<u>None</u>

- (e) has had regulatory penalties imposed for violations of telecommunications statutes and the circumstances involved.
 <u>None</u>
- (f) has been involved in civil court proceedings with an interexchange carrier, local exchange company or other telecommunications entity, and the circumstances involved.

<u>None</u>

FORM PSC/CMU 31(12/96) Required by Commission Rule Nos. 25.24-470, 25-24.471, and 25-24.473, 25-24.480(2). Page 7 of 16 20. Indicate if any of the officers, directors, or any of the ten largest stockholders have previously been:

(a) adjudged bankrupt, mentally incompetent, or found guilty of any felony or of any crime, or whether such actions may result from pending proceedings. If so, please explain.

None

(b) an officer, director, partner or stockholder in any other Florida certificated telephone company. If yes, give name of company and relationship. If no longer associated with company, give reason why not.

<u>None</u>

21. The applicant will provide the following interexchange carrier services $\sqrt{\text{(check all that apply):}}$

a. _____ MTS with distance sensitive per minute rates

FORM PSC/CMU 31(12/96) Required by Commission Rule Nos. 25.24-470, 25-24.471, and 25-24.473, 25-24.480(2). Page 8 of 16

	Method of access is FGA
	Method of access is FGB Method of access is FGD
	Method of access is 800
b	MTS with route specific rates per minute
	Method of access is FGA
	Method of access is FGB
	Method of access is FGD
	Method of access is 800
c	MTS with statewide flat rates per minute (i.e. not distance sensitive)
	Method of access is FGA
	Method of access is FGB
	Method of access is FGD
	Method of access is 800
d	
e.	MTS for pay telephone service provider Block-of-time calling plan (Reach Out Florida,
	Ring America, etc.).
f	800 service (toll free)
g	WATS type service (bulk or volume discount)
	Method of access is via dedicated facilities
	Method of access is via switched facilities
h	Private line services (Channel Services) (For ex. 1.544 mbศู-oPSx31.944)mbs., DS-3, etc.)
i	Travel Services
	Method of access is 850
	Method of access is 800
k	Operator services
	SC/CMU 31 (12/96) I by Commission Rule Nos. 25.24-470,
-	1, and 25-24.473, 25-24.480(2). Page 9 of 16

,

Available to presubscribed customers

_____ Available to non presubscribed customers (for

example, to

patrons of hotels, students in universities, patients in hospitals). Available to inmates

I. Services included are:

Station assistance
Person-to-person assistance
 Directory assistance
Operator verify and interrupt
 Conference calling

- 22. Submit the proposed tariff under which the company plans to begin operation. Use the format required by Commission Rule 25-24.485 (example enclosed).
- 23. Submit the following:

A. Financial capability.

The application <u>should contain</u> the applicant's audited financial statements for the most recent 3 years. If the applicant does not have audited financial statements, it shall so be stated.

The unaudited financial statements should be signed by the applicant's chief executive officer and chief financial officer affirming that the financial statements are true and correct and should include:

- 1. the balance sheet;
- 2. income statement; and
- 3. statement of retained earnings.

NOTE: This documentation may include, but is not limited to, financial statements, a projected profit and loss statement, credit references, credit bureau reports, and descriptions of business relationships with financial institutions.

Further, the following (which includes supporting documentation) should be provided:

1. <u>A written explanation</u> that the applicant has sufficient financial capability to provide the requested service in the geographic area proposed to be served.

2. <u>A written explanation</u> that the applicant has sufficient financial capability to maintain the requested service.

3. <u>A written explanation</u> that the applicant has sufficient financial capability to meet its lease or ownership obligations.

B. Managerial capability; give resumes of employees/officers of the company that would indicate sufficient managerial experiences of each.

C. Technical capability; give resumes of employees/officers of the

company that would indicate sufficient technical experiences or indicate what company has been contracted to conduct technical maintenance.

FORM PSC/CMU 31(12/96) Required by Commission Rule Nos. 25.24-470, 25-24.471, and 25-24.473, 25-24.480(2). Page 11 of 16

<u>APPLICANT ACKNOWLEDGEMENT STATEMENT</u>

- 1. **REGULATORY ASSESSMENT FEE: I understand that all** telephone companies must pay a regulatory assessment fee in the amount of .15 of one <u>percent</u> gross operating revenue derived from intrastate business. Regardless of its gross operating revenue of a company, minimum annual \$50 is required
- 2. GROSS RECEIPTS TAX: I understand that all telephone companies must pay a gross receipts tax of <u>two and one-half percent</u> on all intra and interstate business.
- 3. **SALES** TAX: I understand that a seven percent sales tax must be paid on intra and interstate revenues.
- 4. **APPLICATION FEE**: I understand that a non-refundable application fee of \$250.00 must be submitted with the application.

UTILITY OFFICIAL:			
Signature Thur human Date 1/23/01			
Title Chief Executive Offier			
Address: <u>100 North Biscayne Blvd, Suite 2500, Miami, Florida 33132</u>			
Telephone No. <u>305-371-3300</u> Fax No. <u>305-371-4686</u>			

ATTACHMENTS:

A - CERTIFICATE~ SALE, TRANSFER, OR ASSIGNMENT STATEMENT

B - CUSTOMER DEPOSITS AND ADVANCE PAYMENTS

C - CURRENT FLORIDA INTRASTATE NETWORK

 $D-\ensuremath{\mathsf{AFFIDAVIT}}$ - FLORIDA TELEPHONE EXCHANGES AND EAS ROUTES GLOSSARY

FORM PSC/CMU 31(12/96) Required by Commission Rule Nos. 25.24-470, 25-24.471, and 25-24.473, 25-24.480(2). Page 12 of 16

CERTIFICATE TRANSFER OR ASSESSMENT STATEMENT

1. Name:

Title:

Company:

and current holder of Florida Public Service Commission Certificate Number

#_____, have reviewed this application and join in the petitioner's request for a:

() transfer

- () assignment
- of the above-mentioned certificate.

UTILITY OFFICIAL:

Signature	Date
Title	
Address:	
Telephone No.	Fax No

FORM PSC/CMU 31(12/96) Required by Commission Rule Nos. 25.24-470 25-24.471, and 25-24.473, 25-24.480(2). Page 13 of 16

CUSTOMER DEPOSITS AND ADVANCE PAYMENTS

A statement of how the Commission can be assured of the security of the customer's deposits and advance payments may be provided in one of the following ways (applicant, please i check one):

S) The applicant will not collect deposits nor will it collect payments for service more than one month in advance.

) The applicant intends to collect deposits and/or advance payments for more than one month's service and will file and maintain a surety bond with the Commission in an amount equal to the current balance of deposits and advance payments in excess of one month. (The bond must accompany the application.)

	ר <u>י</u>	TILITY OFFICIA	<u>\L</u> :	
Signature <u>Ke</u>	vin Fitzgerald	Dat	e_1/27/01	
Title <u>Chief</u>	Executive Officer		<i>I /</i>	
Address: <u>100 N. Biscayne Blvd. Suite 2500, Miami, Florida 33132</u>				
Telephone No.	305-371-3300	Fax No.	305-371-4686	

FORM PSC/CMU 31(12/96) Required by Commission Rule Nos. 25.24-470, 25-24.471, and 25-24.473, 25-24.480(2). Page 14 of 16

(

CURRENT FLORIDA INTRASTATE SERVICES ** APPENDIX C **

Applicant has () or has not (XX) previously provided interstate telecommunications in Florida.

If the answer is ~ fully describe the following:

a) What services have been provided and when did these services begin?

If the services are not currently offered, when were they discontinued? b.)

UTILITY OFFICIAL:			
Signature Kevin Fitzgerald	Date 1/23/01		
/ Title <u>Chief Executive Officer</u>	4		
Address: 100 N. Biscayne Blvd. Suite 2500, Miami, Florida 33132			
Telephone No. <u>305-371-3300</u>	Fax No. <u>305-371-4686</u>		

FORM PSC/CMU 31(12/96) Required by Commission Rule Nos. 25.24-470, 25-24.471, and 25-24.473, 25-24.480(2).

Page 15 of 16

AFFIDAVIT

By my signature below, I, the undersigned officer, attest to the accuracy of the information contained in this application and attached documents and that the applicant has the technical expertise, managerial ability, and financial capability to provide alternative local exchange company service in the State of Florida. I have read the foregoing and declare that, to the best of my knowledge and belief, the information is true and correct. I attest that I have the authority to sign on behalf of my company and agree to comply, now and in the future, with all applicable Commission rules and orders.

Further, I am aware that, pursuant to Chapter 837.06, Florida Statutes, "Whoever knowingly makes a false statement in writing with the intent to mislead a public servant In the performance of his official duty shall be guilty of a misdemeanor of the second degree, punishable as provided in s. 775.082 and s. 775.083."

UTILITY OFFICIAL: Date Signature Chief Executive Officer Title Address: 100 North Biscayne Blvd. Suite 2500, Miami, Florida 33132 Telephone No. 305-371-3300 Fax No. 305-371-4686

FORM PSC/CMU 31 (12196) Required by Commission Rule Nos. 25.24-470 25-24.471, and 25-24.473,25-24.480(2).

TITLE SHEET

FLORIDA TELECOMMUNICATIONS TARIFF

This tariff contains the description, regulations, and rates applicable to the furnishing of service and facilities for telecommunications services provided by Globaltron Communication Corporation with principal offices at 100 North Biscayne Blvd Suite 2500, Miami, Florida 33132.. This tariff applies for services furnished within the State of Florida. This tariff is on file with the Florida Public Service Commission, and copies may be inspected during normal business hours at the Company's principal place of business.

ISSUED September 15, 2000

EFFECTIVE:_____

By:

CHECK SHEET

The sheets listed below, which are inclusive of this tariff, are effective as of the date shown at the bottom of the respective sheet(s). Original and revised sheets as named below comprise all changes from the original tariff and are currently in effect as of the date of the bottom of this page.

<u>SHEET</u>	REVISION
1	Original
2	Original
3	Original
4	Original
5	Original
6	Original
7	Original
8	Original
9	Original
10	Original
11	Original
12	Original
13	Original
14	Original
15	Original
16	Original
17	Original
18	Original

ISSUED September 15, 2000

EFFECTIVE:_____

ĩ

By:

TABLE OF CONTENTS

Title Sheet
Check Sheet
Table of Contents
Symbols Sheet
Tariff Format Sheets
Section 1 - Technical Terms and Abbreviations
Section 2 - Rules and Regulations
Section 3 - Description of Service
Section 4 - Rates

Q 1

ISSUED September 15, 2000

EFFECTIVE:_____

By:

SYMBOLS SHEET

The following are the only symbols used for the purposes indicated below:

- D Delete or Discontinue
- I Change Resulting In An Increase to a Customer's Bill
- M Moved From Another Tariff Location
- N New
- R Change Resulting In A Reduction To A Customer's Bill
- T Change in Text Or Regulation But No Change In A Rate Or Charge

ī

ISSUED September 15, 2000

EFFECTIVE:_____

By:

TARIFF FORMAT SHEETS

- A. Sheet Numbering Sheet numbers appear in the upper right corner of the page. Sheets are numbered sequentially. However, new sheets are occasionally added to the tariff. When a new sheet is added between sheets already in effect, a decimal is added. For example, a new sheet added between sheets 14 and 15 would be 14.1.
- B. Sheet Revision Numbers Revision numbers also appear in the upper right corner of each page. These numbers are used to determine the most current sheet version on file with the FPSC For example, the 4th revised Sheet 14. Because of carious suspension periods, deferrals, Etc., the FPSC follows in their tariff approval process, the most current sheet number on file with the Commission is not always the tariff page in effect. Consult the Check Sheet for the sheet currently in effect.
- C. Paragraph Numbering Sequence There are nine levels of paragraph coding. Each level of coding is subservient to its next higher level:

2. 2.1. 2.1.1. 2.1.1.A. 2.1.1.A.1 2.1.1.A.1.(a). 2.1.1.A.1.(a) I. 2.1.1.A.1 (a) I. (i). 2.1.1.A.1 (a) I. (i). (1).

D. Check Sheets - When a tariff filing is made with the FPSC, an updated check sheet accompanies the tariff filing. The check sheet lists the sheets contained in the tariff, with a cross reference to the current revision number. When new pages are added, the check sheet is changed to reflect the revision. All revisions made in a given filing are designated by an asterisk (*). There will be no other symbols used on this page if these are the only changes made to it (i.e., the format, etc. remains the same, just revised revision levels on some pages). The tariff user should refer to the latest check sheet to find out if a particular sheet is the most current on file with the FPSC.

ISSUED September 15, 2000

EFFECTIVE:

By:

SECTION 1 - TECHNICAL TERMS AND ABBREVIATIONS

Access Line - An arrangement, which connects the customer's location to the Company's network switching center.

Authorization Code - A numerical code, one or more of which are available to a customer to enable him/her to access the carrier, and which are used by the carrier both to prevent unauthorized access to its facilities and to identify the customer for billing purposes.

Company or Carrier - Globaltron Communication Corporation

Customer - The person, firm, corporation or other entity, which orders, service and is responsible for payment of charges due and compliance with the Company's tariff regulations.

Day - From 8:00 AM up to, but not including, 5:00 PM local time, Sunday through Friday.

Evening - From 5:00 PM up to, but not including, 11:00 PM local time, Sunday through Friday.

Holidays - The Company's recognized holidays are New Year's Day, Memorial Day, July 4th, Labor Day, Thanksgiving Day, and Christmas Day.

Night/Weekend - From 11:00 PM, up to, but not including, 8:00 AM Sunday through Friday, and 8:00 AM Saturday, up to, but not including, 5:00 PM Sunday.

Prepaid Account - An inventory of Telecom Units purchased in advance by the Customer, and associated with one and only one Authorization Code as contained in a specific Prepaid Calling Card.

Prepaid Calling Card - A card issued by the Company, containing an Authorization Code which identifies a specific Prepaid Account of Telecom Units, which enables calls to be processed, account activity to be logged, and balances to be maintained, on a prepayment basis.

Telecom Unit - A measurement of telecommunications service equivalent to one minute of usage between any two points within the State of Florida.

Telecommunications - The transmission of voice communications or, subject to the transmission capabilities of the services, the transmission of data, facsimile, signaling, metering, or other similar communications.

Underlying Carrier - The telecommunications carrier whose network facilities provide the technical capability and capacity necessary for the transmission and reception of Customer telecommunications traffic.

ISSUED September 15, 2000

EFFECTIVE:_____

By:

Kevin Fitzgerald - CEO 100 N. Biscayne Blvd. Suite 2500 Miami, Florida 33132

· · · ·

SECTION 2 - RULES AND REGULATIONS

2.1 **Undertaking of the Company.**

The Company's services and facilities are furnished for communications originating at specified points within the state of Florida under terms of this tariff.

The Company installs, operates and maintains the communications services provided herein in accordance with the terms and conditions set forth under this tariff. It may act as the customer's agent for ordering access connection facilities provided by other carriers or entities when authorized by the customer, to allow connection of a customer's location to the Company's network. The customer shall be responsible for all charges due for such service arrangements.

The Company's services and facilities are provided on a monthly basis unless ordered on a longer term basis, and are available twenty-four hours per day, seven days per week.

2.2 Limitations.

- 2. 2. 1 Service is offered subject to the availability of facilities and provisions of this tariff.
- 2.2.2 The Company's reserves the right to discontinue furnishing service or limit the use of service necessitated by conditions beyond its control: or when the customer is using service in violation of the law or the provisions of this tariff.
- 2. 2. 3 All facilities provided under this tariff are directly controlled by the Company and the customer may not transfer or assign the use of service or facilities, except with the express written consent of the Company. Such transfer or assignment shall only apply where there is no interruption of the use or location of the service or facilities.
- 2.2.4 Prior written permission from the Company is required before any assignment or transfer. All regulations and conditions contained in this tariff shall apply to all such permitted assignees or transferees, as well as all conditions for service.
- 2. 2. 5 Customers reselling or rebilling services must have a Certificate of Public Convenience and Necessity an interexchange carrier from the Florida Public Service Commission.

2.3 Liabilities of the Company.

2. 3. 1 The Company's liability for damages arising out of mistakes, interruptions, omissions, delays, errors, or defects in the transmission occurring in the course of furnishing service or facilities, and not caused by the negligence of its employees or its agents, in no event shall exceed an amount equivalent to the proportionate charge to the customer for the period during which the aforementioned faults in transmission occur.

ISSUED September 15, 2000

EFFECTIVE:

By:

SECTION 2 - RULES AND REGULATIONS continued

2.3 Limitations (Cont.)

- 2. 3. 2. The Company shall be indemnified and held harmless by the customer against:
 - (A) Claims for libel, slander, or infringement of copyright arising out of the material, data, information or other content transmitted over the Company's facilities.
 - (B) All other claims arising out of any act or omission of the customer in connection with any service or facility provided by the Company.

2.4 Interruption of Service

- 2. 4. 1 Credit allowance for the interruption of service which is not due to the Company's testing or adjusting, negligence or the customer, or to the failure of channels or equipment provided by the customer, are subject to the general liability provisions set forth in 2. 3. 1 herein. It shall be the customer's obligation to notify the Company immediately of any service interruption for which a credit allowance is desired. Before giving such notice, the customer shall ascertain that the trouble is not being caused by any action or omission by the customer within his control, or equipment furnished by the customer and connected to the Company's facilities. No refund or credit will be made for the time that the Company stands ready to repair the service and the subscriber does not provide access to the Company for such restoration work.
- 2. 4. 2 No credit shall be allowed for an interruption of a continuous duration of less than twenty-four hours after the subscriber notifies the Company.
- 2. 4. 3 The customer shall be credited for an interruption of more than twenty-four hours as follows:

Credit Formula:

Credit = $A/B \ge C$

"A" - outage time in hours

- "B" 720 hours in month
- "C" total monthly charge for affected facility

ISSUED September 15, 2000

EFFECTIVE:

By:

Kevin Fitzgerald - CEO 100 N. Biscayne Blvd. Suite 2500 Miami, Florida 33132

. .

Ξ.

SECTION 2 - RULES AND REGULATIONS continued

2.5 **Disconnection of Service by Carrier.**

The company (carrier), upon 5 working days written notice to the customer, may discontinue service or cancel an application for service without incurring any liability for any of the following reasons:

- 2.5.1 Non-payment of any sum due to carrier for regulated service for more than thirty days beyond the date of rendition of the bill for such service.
- 2. 5. 2 A violation of any regulation governing the service under this tariff.
- 2. 5. 3 A violation of any law, rule, or regulation of any government authority having jurisdiction over such service.
- 2. 5. 4 The company has given the customer notice and has allowed a reasonable time to comply with any rule, remedy, or deficiency as stated in Rule 25-4.113, F.A.C., Refusal or Discontinuance of Service by Company.

2.6 **Deposits**

The Company does not require a deposit from the customer.

2.7 Advance Payments

For customers whom the Company feels an advance payment is necessary, the Company reserves the right to collect an amount not to exceed one (1) month's estimated charges as an advance payment for service. This will be applied against the next month's charges and if necessary, a new advance payment will be collected for the next month.

2.8 <u>Taxes</u>

All state and local taxes (i. e., gross receipts tax, sales tax, municipal utilities tax) are listed as a separate line items and are not included in the quoted rates.

2.9 Billing of Calls

All charges due by the subscriber are payable at any agency duly authorized to receive such payments. Any objection to billed charges should be promptly reported to the Company. Adjustments to customers' bills shall be made to the extent that records are available and/or circumstances exist which reasonably indicate that such charges are not in accordance with approved rates or that an adjustment may otherwise be appropriate.

ч х т

ISSUED September 15, 2000

EFFECTIVE:____

By:

SECTION 3 - DESCRIPTION OF SERVICE

3.1 **Timing of Calls**

3. 1. 1 When Billing Charges Begin and End For Phone Calls

The customer's long distance usage charge is based on the actual usage of the Company's network. Usage begins when the called party picks up the received, (i.e. when 2-way communication, often referred to as "conversation time" is possible.) When the called party picks up is determined by hardware answer supervision in which the local telephone company sends a signal to the switch or the software utilizing audio tone detection. When software answer supervision is employed, up to 60 seconds of ringing is allowed before it is billed as usage of the network. A call is terminated when the calling or called party hangs up.

3. 1. 2 Billing Increments

The minimum call duration for billing purposes is 1 minute for a connected call and calls beyond 1 minute are billed in 1-minute increments, unless otherwise stated in this tariff.

.

3. 1. 3 Per Call Billing Charges

Billing will be rounded up to the nearest penny for each call.

3.1.4 Uncompleted Calls

There shall be no charges for uncompleted calls.

and the second second

ISSUED September 15, 2000

EFFECTIVE:

By:

SECTION 3 - DESCRIPTION OF SERVICE continued

3.2 Calculation of Distance

Usage charges for all mileage sensitive products are based on the airline distance between rate centers associated with the originating and terminating points of the call.

The airline mileage between rate centers is determined by applying the formula below to the vertical and horizontal coordinates associated with the rate centers involved. The Company uses the rate centers that are produced by Bell Communications Research in the NPA-NXX V & H Coordinates Tape and Bell's NECA Tariff No. 4.

FORMULA:

	2	2
The square	<u>(V1 -V2) + (H1 - H2</u>)
root of:	10	

3.3 Minimum Call Completion Rate

A customer can expect a call completion rate of not less than 90% during peak use periods for all FG D services ("1+" dialing).

3.4 Service Offerings

3. 4.1 Globaltron Communication Corporation Long Distance Service

Globaltron Communication Corporation Inc. Long Distance Service is offered to residential and business customers. The service permits direct dialed outbound calling at a single per minute rate. Service is provided from presubscribed, dedicated or shared use access lines. Calls are billed in one-minute increments. No monthly recurring charges or minimum monthly billing requirements apply.

3. 4. 2 Globaltron Communication Corporation 800 / 888 (Inbound) Long Distance Service

Globaltron Communication Corporation Inc. 800 / 888 (Inbound) Long Distance Service is offered to residential and business customers. Service is provided from presubscribed, dedicated or shared use access lines. Calls are billed in six-second increments, with six-second minimum call duration. A minimum monthly service charge requirement applies. Customers whose monthly usage is less than the minimum will be billed the minimum amount.

ISSUED September 15, 2000

EFFECTIVE:

By:

SECTION 3 - DESCRIPTION OF SERVICE continued

3.4.3 Globaltron Communication Corporation Calling Card Service

This service permits use of Prepaid Calling Cards for placing long distance calls. Customers may purchase Globaltron Communication Corporation Prepaid Calling Cards at a variety of retail outlets or through other distribution channels. Globaltron Communication Corporation Prepaid Calling Cards are available at a variety of face values ranging from five dollars (\$5.00), in one-dollar (\$1.00) increments. Globaltron Communication Corporation Prepaid Calling Card service is accessed using the Globaltron Communication Corporation toll-free number printed on the card. The caller is prompted by an automated voice response system to enter his/her Authorization Code, and then to enter the terminating telephone number. Global One Communication's processor tracks the call duration on a real time basis to determine the number of Telecom Units consumed. The total consumed Telecom Units for each call is deducted from the remaining Telecom Unit balance on the Customer's Globaltron Communication Corporation Prepaid Calling Card. All calls must be charged against Prepaid Calling Card that has a sufficient telecom Unit balance. A Customer's call will be interrupted with an announcement when the balance 1s about to be depleted. In order to continue the call, the Customer can either call the toll-free number on the back of the Globaltron Communication Corporation Prepaid Calling Card and "recharge" the balance on the card using a nationally recognized credit card, or the Customer can throw the card away and purchase a new one. The Company will terminate calls in progress if the balance on the Globaltron Communication Corporation Prepaid Calling Card is insufficient to continue the call and the Customer fails to enter the number of another valid Globaltron Communication Corporation Prepaid Calling Card prior to termination.

A card will expire on the date indicated on the card, or if no date is specified, 12 months from the date of first usage, or the date of last recharge, whichever is later. The Company will not refund unused balances. A credit allowance for Globaltron Communication Corporation Prepaid Calling Card Service is applicable to calls that are interrupted due to poor transmission, one-way transmission, or involuntary disconnection of a call. To receive the proper credit, the Customer must nourly the Company at the designated toll-free customer service number printed on the Globaltron Communication Corporation Prepaid Calling Card and furnish the called number, the trouble experienced (e.g. cut-off, noisy circut, etc.), and the approximate time that the call was placed. When a call charged to a Globaltron Communication Corporation Prepaid Calling Card is interrupted due to cut-off, one-way transmission, or poor transmission conditions, the Customer will receive a credit equivalent of one Telecom Unit. Credit allowances for calls pursuant to Globaltron Communication Corporation Prepaid Card Service do not apply for interruptions not reported promptly to the Company or interruptions that are due to the failure of power, equipment or systems not

ISSUED September 15, 2000

EFFECTIVE:

Kevin Fitzgerald - CEO 100 N. Biscayne Blvd. Suite 2500 Miami, Florida 33132

. .

By:

provided by the Company. Credit for failure of service shall be allowed only when such failure is caused by or occurs due to causes within the control of the Company. The Company will block all calls beginning with the NPA "900" and NXX "976" calls, therefore such calls cannot be completed.

SECTION 3 - DESCRIPTION OF SERVICE continued

·, ·

Reserved for further Services

ISSUED September 15, 2000

EFFECTIVE:_____

By:

SECTION 4 - RATES

4.1. SERVICE CHARGES

4.1.1. Globaltron Communication Corporation Residential Outbound/Inbound Switched Services

.

Rate	Rate	Monthly	800 Option
<u>Plan</u>	<u>Per Minute</u>	Service Charge	Monthly Service Charge
R1	\$.0855	None	\$3.00
R2	\$.0655	5.00	\$3.00

المراجع والمراجع و

ISSUED September 15, 2000

EFFECTIVE:

By:

SECTION 4 - RATES, Continued

4.1. SERVICES CHARGES, Continued

4.1.2. Globaltron Communication Corporation Business Outbound/Inbound Switched Services

Rate <u>Plan</u>	Monthly Volume	Rate <u>Per Minute</u>	Monthly Service Charge
B1S	\$0-\$250	\$.0835	\$10.00
B2S	\$251-\$1000	\$.0725	\$ 8.00
B3S	Over \$1001	\$.0500	\$ 3.00

4.13. Globaltron Communication Corporation Outbound/Inbound Dedicated Services

Rate <u>Plan</u>	Monthly Volume	Peak Rate Per Minute	Off-Peak Rate Per Minute	Monthly Service Charge
B1D	\$0-\$250	\$.0845	\$.0989	\$100.00
B2D	\$251-\$1000	\$.0740	\$.0789	\$100.00
B3D	\$5001-\$7500	\$.0630	\$.0489	\$ 80.00
B4D	\$7501-\$10000	\$.0550	\$.0339	\$ 50.00
B5D	\$10001-\$125000	\$.0306	\$.0250	\$ 0.00

ISSUED September 15, 2000

EFFECTIVE:_____

.

Kevin Fitzgerald - CEO 100 N. Biscayne Blvd. Suite 2500 Miami, Florida 33132

By:

SECTION 4 - RATES, Continued

4.2. MISC. CHARGES

4.2.1. Payphone Surcharge

A surcharge will be added to any completed. Intrastate toll access code and subscriber 800/888 type calls placed from a public or semi-public Pay Phone.

4.2.2. Per Call Surcharge

A surcharge per call will be added for every call that is connected. If an Answer Machine, Fax Machine, Voice Mail or Pager answers it will be considered connected.

4.2.3. Maintenance Surcharge

..

A weekly surcharge applies to some cards that have been used at least once.

4.2.4.

ISSUED: January 24, 2001

EFFECTIVE:_____

APPLICATION BY FOREIGN CORPORATION FOR AUTHORIZATION TO TRANSACT BUSINESS IN FLORIDA

IN COMPLIANCE WITH SECTION 607.1503, FLORIDA STATUTES, THE FOLLOWING IS SUBMITTED TO REGISTER A FOREIGN CORPORATION TO TRANSACT BUSINESS IN THE STATE OF FLORIDA.

1.	Globalton Communications Corporation			
	. <u>Glabaltron</u> <u>Communications</u> <u>Corporation</u> (Name of corporation; must include the word "INCORPORATED", "COMPANY", "CORPORATION" or			
	words or abbreviations of like import in language as will clearly indicate that it is a corporation instead of a			
	natural person or partnership if not so contained in the name at present.)			
2.	Delaware 3. 65-0900847 (State or country under the law of which it is incorporated) (FEI number, if applicable)			
	(State or country under the law of which it is incorporated) (FEI number, if applicable)			
4.	(Date of incorporation) 5 Pespetus! (Date of incorporation) (Duration: Year corp. will cease to exist or "perpetual")			
6.	(Date first transacted business in Florida.) (SEE SECTIONS 607.1501, 607.1502 and 817.155, F.S.)			
7.	201 Crandon Blud. #827			
	Key Biscayne, FL 33149 (Current mailing address)			
	(Current mailing address)			
	Telecommunications Services			
8.	(Purpose(s) of corporation authorized in home state or country to be carried out in state of Florida)			
9.	Name and street address of Florida registered agent: (P.O. Box or Mail Drop Box NOT acceptable)			
	Name: Business Filings Incorporated			
0	Ifice Address: 1186 Ocean Shore Blvd, Surk 195			
	Ormond Beach, FL 32176, Marida,			
	(Zip code)			

10. Registered agent's acceptance:

٩

Having been named as registered agent and to accept service of process for the above stated corporation at the place designated in this application, I hereby accept the appointment as registered agent and agree to act in this capacity. I further agree to comply with the provisions of all statutes relative to the proper and complete performance of my duties, and I am familiar with and accept the obligations of my position as registered agent.

. .:... (Registered agent's signature)

11. Attached is a certificate of existence duly authenticated, not more than 90 days prior to delivery of this application to the Department of State, by the Secretary of State or other official having custody of corporate records in the jurisdiction under the law o, which it is incorporated.

Chairman: <u>Gary D. Morgan</u>	
Address: 201 Crandon Blud. #827	· · · · · · · · · · · · · · · · · · ·
Key Biscayne, FL 33149	
Address:	
Director: William A. Kohler-	
Address: 201 Cranton Blud. # 827	
Key Biscyne, FL 33149	,
<u>Key Biscyne, FL 33149</u> Director: <u>Trevor P. Prichett</u>	- u· .
Address: 201 Cranton Blud. #827	
. OFFICERS (Street address only - P.O. Box NOT acceptable)	,
resident: <u>Gary D. Morgan</u>	
Iddress: 201 Crandon Blud. # 827	
Key Bischyne, Fl. 33149	
/ice President: <u>N/A</u>	
Address:	
Secretary: William A. Kohler	
Address: SAME NO MONE	
Preasurer: Trenor P. Prichett	· · · · · · · · · · · · · · · · · · ·
Address: SAME NB Above	
NOTE: If necessary, you may attach an addendum to the application listing addition	ional officers and/or directors.
13(Signature of Chairman, Vice Chairman, or any officer listed in n	• •

,

· --- · · · · ----

Certified Copy

2311 To: Qualification/Tax Lien Section **Division of Corporations** SUBJECT: <u>Globaltion</u> Communications <u>Cocporation</u> (Name of corporation - must include suffix)


Dear Sir or Madam:

ч

The enclosed "Application by Foreign Corporation for Authorization to Transact Business in Florida", "Certificate of Existence", and check are submitted to register the above referenced foreign corporation to transact business in Florida.

Please return all correspondence concerning this matte	er to the following:	
Trevor	P. Priche-It- (Person)	-05/03/990113200! ******78.75 *****78.
Globaltron Co (Firm/Co	mmunicadions (ompany)	
201 Crande		· · · · · · · · · · · · · · · · · · ·
<u> </u>	<u>1e_, FL 3314</u> ate/Zip)	
Should you need to call someone concerning this matte	er, please call:	5977 93/1
(Name of Person) at (917 (Name of Person)	<u>327 - 297</u> Code & Daytime Telepl	Name Availability 255
STREET ADDRESS:	MAILING ADDRES	SS: : Unitier Voi
Qualification/Tax Lieu Section Division of Corporations 409 E. Gaines St. Tallahassee, FL 32399	Qualification/Tax Lie Division of Corporatio P.O. Box 6327 Tallahassee, FL 3231	W. P. Veingu
Enclosed is a check for the following amount:		

🗇 \$70.00 Filing Fee 64 \$78.75 Filing Fee & CI \$78.75 Filling Fee & D \$87.50 Hiling Fee, Certificate of Status Certified Copy Certificate of Status &



Department of State

I certify from the records of this office that GLOBAI TRON COMMUNICATIONS CORPORATION, is a corporation organized under the laws of Delaware, authorized to transact business in the State of Florida, qualified on May 3, 1999.

The document number of this corporation is F99000002311.

I further certify that said corporation has paid all fees due this office through December 31, 2000, that its most recent annual report/uniform business report was filed on September 25, 2000, and its status is active.

I further certify that said corporation has not filed a Certificate of Withdrawal.

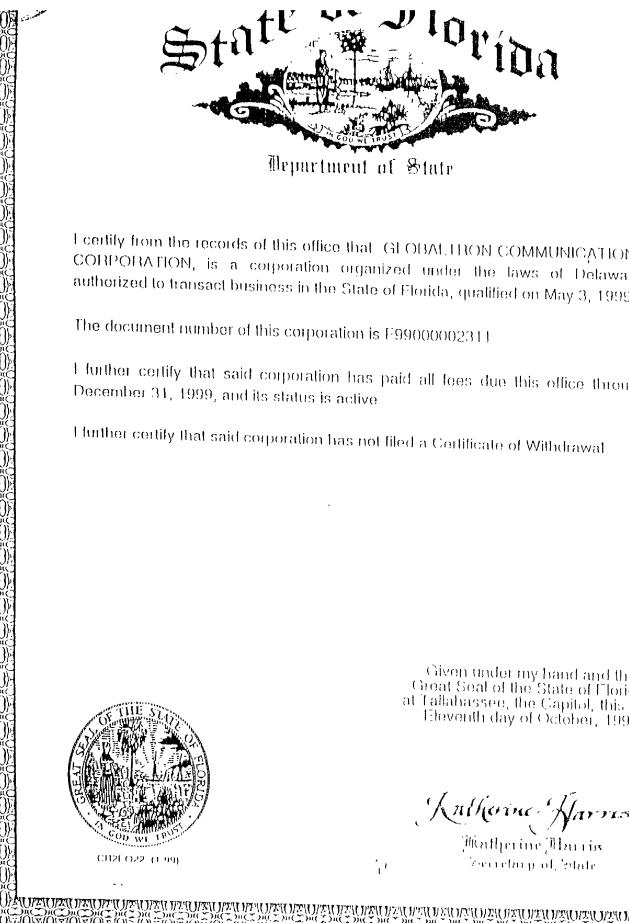


CR2EO22 (1.99)

Given under my hand and the Great Seal of the State of Florida at Tallahassee, the Capitol, this the Thirtieth day of October, 2000

Katherine Harris

Secretary of State





Department of State

Leartify from the records of this office that GLOBALTRON COMMUNICATIONS CORPORATION, is a corporation organized under the laws of Delaware, authorized to transact business in the State of Florida, qualified on May 3, 1999

The document number of this corporation is F99000002311

Efurther certify that said corporation has paid all fees due this office through December 31, 1999, and its status is active

I further certify that said corporation has not filed a Certificate of Withdrawat



Given under my hand and the Great Seal of the State of Florida at Tallahassee, the Capitol, this the Eleventh day of October, 1999

Katherine Harris

Secretary of State

Florida Price List No. 1 Original Sheet 17

SECTION 5 - NON-BASIC SERVICE DESCRIPTION

5.1 Emergency Services Calling Plan

Access (at no additional charge) to the local operator or emergency services bureau by dialing 0- or 9-1 - 1 is offered at no charge to the Customer.

Message toll telephone calls, to governmental emergency service agencies as set forth in (A) following, having primary or principal responsibility with respect to the provision of emergency services to persons and property in the area from which the call is made, meeting the definition and criteria of an emergency call as set forth in (B) following are offered at no charge to Customers:

- A) Governmental fire fighting, State Highway Patrol, police, and emergency squad service (as designated by the appropriate governmental agency) qualify as governmental emergency service agencies provided they answer emergency service calls on a personally attended (live) twenty-four (24) hour basis, three hundred sixty-five (365) days a year, including holidays.
- B) An emergency is an occurrence or set of circumstances in which conditions pose immediate life threat to human, property, or both and necessitate that prompt action be taken. An emergency call is an originated call of short duration to a governmental emergency services agency in order to seek assistance for such an emergency.

5.2 Telecommunications Relay Service

For intrastate toll calls received from the relay service, the Company will when billing relay calls discount relay services calls by 50 percent off of the otherwise applicable rate for a voice nonrelay call except that were either the calling or called party indicates that either party is both hearing and visually impaired, the call shall be discounted 60 percent off of the otherwise applicable rate for a voice nonrelay call. The above discounts apply only to time-sensitive elements of a charge for the call and shall not apply to per call charges such as a credit card surcharge.

ISSUED: January 23, 2001

EFFECTIVE:

Kevin Fitzgerald - CEO 100 N. Biscayne Blvd. Suite 2500 Miami, Florida 33132

By:

SECTION 5 - NON-BASIC SERVICE DESCRIPTION, (Continue)

5.3 Special Rates For The Handicapped

A) Directory Assistance

There shall be no charge for up to fifty (50) calls per billing cycle from lines or trunks serving individuals with disabilities. The Company shall charge the prevailing tariff rates for every call in excess of fifty (50) within a billing cycle.

B) Hearing and Speech Impaired Persons

Intrastate toll message rates for TDD users shall be evening rates for daytime calls and night rates for evening and night calls.

ISSUED: January 23, 2001

EFFECTIVE:_____

Kevin Fitzgerald - CEO 100 N. Biscayne Blvd. Suite 2500 Miami, Florida 33132

By:



State of Delaware Office of the Secretary of State PAGE 1

I, EDWARD J FREEL, SECRETARY OF STATE OF THE STATE OF DELAWARE, DO HEREBY CERTIFY "GLOBALTRON COMMUNICATIONS CORPORATION" IS DULY INCORPORATED UNDER THE LAWS OF THE STATE OF DELAWARE AND IS All GOOD STANDING AND HAS A LEGAL CORPORATE EXISTENCE SO FAR AS THE RECORDS OF THIS OFFICE SHOW, AS OF THE SEVENTEENTH DAY OF APRIL, A.D. 12000. ۲¦۱



Edwill -Edward J. Freel, Secretary of State

Хинтерисаціон 0.385258 рате 04 17 р

2991176 8300

001194710

04-17-00



GLOBALTRON COMMUNICATIONS CORPORATION

January 24, 2001

Elonda Public Service Commission Division of Telecommunications 2540 Shumard Oak Blvd Tallahassee, Florida 32399-0850

Dear Sir or Madam:

I have sufficient financial capability to provide, maintain and to meet Globaltron Communications Corportion's lease and ownership obligations.

My experience in telecommunication is vast and in total I have over 8 years experience in the telecom field. Globaltron Communications Corporation is a full service telecom company; the company is developing a wide range of marketing and distribution channel in order to expand its customer base. We are projecting in our fust year gross sales of over 25 million dollars.

Globaltron Communications Corporation will market its products by using networks of independent agents and distributors. We will also market through our own direct sales force to have the greatest impact on the market.

We are confident that we will succeed in this venture. I have never failed to fulfill my commitments and will assume financial responsibility for Globaltron Communications Corporation.

Sincerely Keym Fitgerald

Chief Executive Officer

100 North Biscayne Blvd, Suite 2500, Miami, Florida 33132 PHONE: 305-371-3300 - FAX: 305-371-4686

INCOME STATEMENT \$ Millions

2000 2001 2002 2003 Revenue Carrier's Carrier 1.2 42.1 58,9 61.6 Colombian CEEC 2.4 217 42.6 Consolidated 12 44.5 80.6 104.2 **Cost of Service** Camer's Camer 16 24.4 35.7 34.2 Colombian CLEC 7.7 9.612.6 Consolidated 1.632.1 45.3 46.8 Gross Margin Camer's Camer (0.4) 23.2 17.7 27.4 Colombian CLEC (5.3) 12.1 29.9Consolidated (0.4) 12.4 35.357.3Selling General & Administrative Camer's Camer 17 12.2 14.2 15.6

.

oching opportunity opportunity	anve.					
Camer's Camer	17	12.2	14.2	15.6	17.5	19.8
Colombian CLEC		79	13.3	16 3	18.2	22.0
Consolidated	1.7	20.1	27.5	319	35 7	418
EBITDA						
Carren's Carrier	(2-1)	55	9.0	14.9	16.8	18.8
Colombian Cl EC		(13-3)	(1.2)	13.6	31.4	47.4
Consolidated	(2.1)	(7-7)	7.8	25.4	48-2	66-2
Depreciation						
Camer's Gamer	1 2	37	4-8	6 0	74	8.8
Colombian CLEC	-	3.2	5.2	85	10 7	14.3
Consolidated	1 2	6.8	10 0	14 5	18 1	23.1
Interests						
Camer's Carrier	0.7	2.5	25	2.0	15	1.0
Colombian CEEC	•	2.0	33	4.9	5.6	6.3
Consolidated	0.7	4 5	58	6.9	7.1	7.3
EBI						
Cattier's Carner	(4-1)	(0.7)	1.6	38	80	9.0
Colombian CLEC	-	(18.4)	(9.7)	0.2	15 0	26.8
Consolidated	(4.1)	(19-1)	(8 0)	4 0	23.0	35 8
Income Tax						
 Camer's Camer 	1.2	19	0.7	0.8	08	0.9
Colombian CLEC	-	-	-	0.1	53	9.4
Consolidated	1 2	19	0.7	0.8	61	10,3
Net Income						
Camer's Carrier	(5-3)	(2.6)	0.9	3 1	72	8.1
Colombian CLEC		(18-4)	(9,7)	0.1	98	17.4
Consolidated	(5.3)	(210)	(8-8)	32	16.9	25.6

2005

82.0

89.8

171.7

43.4

20.3

63.7

38.5

69.5

108.0

.

2004

723

64.6

136.9

38.0

15 1

53.0

34.3

49.6

BALANCE SHEET

		2000	2001	2002	2003	2004	2005
Assets							
Gurrent /							
	Cautor's Camer	5. ()	8.9	12.4	13.0	15 3	17.3
	Colombran CLEC	•	0.6	4.6	9.0	13.6	18,9
	Consolidated	0.3	95	17 0	22 0	28.9	36 3
Fixed As							
	Carrier's Carrier	19.7	25.2	21.1	15 8	9.1	1.0
	Gotombian CLEC		22.2	33 5	51.1	58 0	72.4
	Consolidated	19.7	47-4	54-6	66 9	67,1	73.5
Total							
	Cather's Canter	0.3	8 9	12-4	13.0	15.3	17-3
	Colombian CLEC	-	22.9	38-1	6D 1	717	91,4
	Consolidated	20.0	56 9	71.6	88 9	96.0	109.7
Liabilities							
Gurrent I	iabilities						
	Carrier's Carrier	9.9	5.6	6.0	64	5 5	3 0
	Colombian CLEC	••	0.7	1 0	12	1.4	1.1
	Consolidated	9.9	62	7.0	76	6.9	4.7
Long-Te	rm Liabilities						
	Camer's Carrier	20.7	35.6	32.7	24.6	13.9	2.3
	Colombian CLEC		16.5	27.3	40.9	42 6	44 4
	Consolidated	20,7	52-1	60.0	65.5	56 4	467
Total							
	Carner's Carner	30.6	41.2	38.7	30.9	19.4	5 2
	Colombian CLEC	-	17.2	28.2	42 1	44 0	46.2
	Consolidated	30.6	58-3	67.0	73.1	63.3	51.4
Equity							
Capital S	Stock						
	Carrier's Carrier	5.4	114	12.4	12.4	12 4	12 4
	Colombian CLEC	-	24.1	38 0	45 9	45.9	45 9
	Consolidated	5.4	35.6	50.4	58 3	58 3	58.3
Total Ea	minas						
	Camer's Carrier	(16.0)	(18.5)	(17.6)	(14-6)	(7.4)	0.3
	Colombian CLEC	-	(18-4)	(28-1)	(28.0)	(18.2)	(0.8
	Consolidated	(16.0)	(37.0)	(45,7)	(42 5)	(25.6)	(0.0
Total Eq		(10.0)	(01,0)	(10,1)	(72.0)	(20,0)	(0.1
i viai 40	Camer's Camer	(10.6)	(7-1)	(5.2)	(2 2)	50	13.
	Colombian CLEC	-	57	9.9	18.0	27.7	45.2
	Consolidated	(10.6)	(14)	4.7	15.8	32.7	58.3

•

.

۰.

·

\$ Millions

•

CASH FLOW PRO-FORMA

۰.

,

\$ Millions 2000 2001 2002 2003 2004 2005 Net Income Camer's Carner (5.3) (2.6)0.93.1 7.2 8.1 Colombian CEEC (18.4)(97) 0.1 9.817.4 Consolidated (5.3)(21.0)(8.8) 32 16.9 25.6 Depreciation & Amortization Camer's Camer 12 37 4.8 6.0 74 8.8 Colombian CLEC 3.2 5.210.7 8.5 14.3 Consolidated 1.2 6.8 10.0 14.5 18.1 23.1 Change in Working Capital Camer's Camer (2-1) 12.9 3.1 0.2 31 46 Colombian CLEC (0.0) 3.64.2 4.5 4.9 Consolidated (2.1)12.8 6.7 4.4 76 95 Capital Expenses Carrier's Carrier 92 0.7 07 07 07 Colombian CLEC 25.416.5 26.1 17.6 28.7 Consolidated 34.617.226 B 18.3 29,4 Free Cash Flow Camer's Camer (2.0) (21.0)10.7 1.98.1 11.6 Colombian CUEC (40.6) (24-6) (21.6) $(1 \ 6)$ (1.9) Consolidated (2.0)(61.6) (22.7) (13.5)91 9.7 Debt amortization Carrier's Carrier 17 42 86 73 6.7 Colombian CLEC 55 33 8.8 --Consolidated 1.7 4.2 119 127 15.6 Funding Needed Camer's Camer 2.0 22.6 2.2 0.5 (34) (4.9)40.6 Colombian CLEC 24.624.9 71 10.7 Consolidated 2.026.8 63.3 25.4 3.7 5.9

i

Globation Communications Corporation Conter's Carity

lien in the second s	2000	2001	2002	2003	2004	2005
abound Montes	19,735 000	190,720,000	250.058,810	202,695 069	340,337 357	408,010,778
Puthound Ethnulas	0	9.2 175 000	136 843 301	156,458,761	194,047,698	227,197,389
Total Number of Manules	19 735,000	282 895,000	386 902 141	439 153,830	514 305,055	635,208,166
Revenue		1333%	37%	14%	22%	19%
nbound	1,186,215	20735925	29,945 770	28 590 445	34,541,578	37,622,502
hiborad	0	21,312 500	29,168 158	33 325,113	38,074,505	44,707,614
ess. Bad Debt Allosance	(15 000)	(108 750)	(243 653)	(309 775)	(319,161)	(316,775)
setal	0	0	0	0	0	0
SP & Other	0	119,000	0	0	Ű	0
Lobil Revenue	1,171,215	42,008.675	58 870,275	61,605 783	12 296,972	81,963,311
		3491%	40%	5%	1/%	1.1%
Direct Costs						
hansport Salethe	595-621	4,012,339	4,918.560	5,314,600	5,795,062	6,511,693
Gansport - Carner Network	166 500	7 507 125	13,712,220	11,609,364	12,260,983	13,519,910
oreign Terministion	10.500	2,721,875	4 091 326	3,783,829	5,311,184	7,006,788
oreion fate Operations	90,259	1,049 500	1,259,289	1,350,103	1,497,522	1,702,110
-ibei	223,000	1,419,000	1,488,000	1,488,000	1,488,000	1,581,000
ocal Connect	416-500	4,087-083	6,278 534	6,521,369	7 233,442	8,221,657
albud Services	49,348	303 363	315,833	321,408	351,178	400,616
switch Maintenance	12 000	59,500	110,000	117,368	141,300	169,396
Sub-Yotal COS	1,563,709	21 989 785	32,173,763	30 506,041	34,108,671	39,113,170
oreign Partner	10 (153	2.302.179	3 528 285	3 671 548	3,878,220	4,328,679
Sub-Total Patters	30,768	2, 102, 178	3 528 285	3,671,548	3,878,220	4,328,679
Gross Profit	(12) 262)	17,716,712	23,168,227	27,428,191	34,310,030	38 541,492
Expenses						
Exerc & Adimin Satures	442-750	251,150	2 432,108	2,553,713	2 0/0 527	3,466,775
Lectr balanes	231 000	1 251 700	1,381.851	1,494,762	1,683,036	2,064,267
5 ites Salaries	144,750	1.000,820	1,088,760	1,105,201	1,167,413	1,303,009
Commissions	5 500	391,000	608,029	739,063	898,336	1,076,701
Incentive Expense	0	0	0	Û	υ	C
Benefits & Tax	118 429	431 952	443,721	445,499	447,283	476,427
Tetal Stalfing Costs	916 3./9	5,331,632	5,954,469	6,338,238	7,022,596	8,387,179
		1.0.1.1.60	0 000 001		1.77.1.040	4 000 000
Marketing	0	1,843,500	2,892,094	3 515,358	4 272,940	4,820,078
Invel	60 950	477 800	572,697	619,906	671,006	704,68
Sollware	24 000	24,000	Ú 12 101	0	0	74.02
System Maintenance	0	26,250	43,101	52,390	63,680	71,83
Telephone	59,250	237,000	244,205	264,336	286 125	300,57
Occupancy	179,100	562,400	565 072	611,653	662,072	695,50
Insurance	27,000	108,000	116,373	141,453	171,936	193,95
Industry Consultants Protessional Services	304 000	1 2 16,000	1,273,577	1,378,561	1,492,198	1,567,54
Fruiessiana aervices	304 000	1210,000	1,213,311	(,3/0,30)	1,452,150	1,501,54
Office Miscellaneous	155 100	763,400	787,639	852,566	922,845	969,44
Total S, G, & A	818,400	5,260,350	6,494,760	7,436,222	8,542,804	9,323,82
Total Expenses	1,734,729	10,591,902	12,449,229		15,565,399	17,711,00
				13,774,459		
US Partner	(26,483)	1,619,596	1,768,260	1,798,579	1,934,058	2,044,69
ЕВИДА	(2,131,507)	5 505,134	8,950,729	11,855,156	16,810,573	18,785,79
EBITDA Ratio	-182 0%	13 1%	15 2%	19 2%	23 3%	22 9
Capital Robied						
Equipment Switching	0	6 863 000	0	0	0	
Equipment - Transport	0	1,013,000	0	0	0	
Equipment - Construction	0	826 950	0	0	0	
Letters of Credit	0	0	0	0	0	
Deposits Paid	0	1,600	0	0	0	
Deposits Received	0	0	0	U	0	
Other	0	1,248 670	705 500	705,500	705,500	705 50
Total Capital Related	0	9 183,220	705 500	705,500		705,50

,

٢

Carrier's Carrier Financials

Income Statement

•

.

Tax - Eureigo	1,224,750	1,912,415	707 006	765,286	828,371	870,199
interests	731 781	2 519 504	2,522,843	1,989,010	1,461,444	1,006,773
Depreciation & Abiortization	872,911	3,225,243	4,373,145	5,609,235	6,933,513	8 345,978
Net locome	(4,959 652)	(2 152,027)	1,347,734	3,491,594	7,584,246	8,562,848

,

· -

٠

159115	Sep 00	2000	2001	2002	2003	2004	2005
Circent Assets							
Cash on Fruei		117,122	4,208,868	5 807,028	6,160.578	7,229,092	B,190,334
Receivables		195 203	4 676 5 19	0 541.142	6 845 087	8,032 991	9.109.260
Total Guinent Assets	3 0 18,447	312,324	0,005,387	12,428,169	13,005 665	15,262 083	17,307,594
Non current Assets							
Equipment (CALEX)Plus poort all	19/111,708	19 31 1,786	28,407 006	29 202 508	21,904 006	30 613 506	31 319,008
Commotative Depreciation of CAPLX	1 47 3 235	2 345 245	5.570 408 ;			22,480.382	30 832,360
Total Non-Current Assets	17,030552	16,956 541	22,979,518	19 258 873	14,355,137	B,127,124	466 647
Other local assets	46.739		40.739		46.739	46.739	46.739
TOTAL ASSETS	20 925 7 18	17 327,004	J1,858-641	31,733,201	27,407,542	23,436,517	17,810 980
UABILITIES & STOCIOIOLDERS' EQUITY							
Current Labilites	-						
51 debt		3 592 494	2 920 900	2 1120,900	2 920,900	2,970,000	υ
Advances on OPEA Payable (adarber of days)		0.264.299	2.647.995	3.112.307.	3,443,615	2.594.234	2.951.033
Total Current Liabilities	10,418,14,1	9 856,791	5 568,896	6 033,208	6,364 515	5 515,134	2 951,833
Non-current Llabbilles							
heat		20 7 24 367	35 600 164	37,707,207	24 558,156	11,852,200	2 257,182
Total Non-current Labilities	20,724-367	20,724-367	35 600,364	32,707,207	24,558,156	13,852,290	2,257,182
I OTAL I JABN ITT'S	31 1/2 7 10	30,581,160	41,169,260	38 740 504	30 922,671	19,307,430	5,200 015
Com Paid in Capital	3 197 4117	5,350 555	11 145 522	12,401,080	12,401,680	12,401,680	12 401,600
Considative Retained Earnings	(13.044,458)	(18,604,110)	(20 756,138)	(10,408 403)	(15 910 809)	(8 332 603)	230 284
Comolative Divideod Distribution		0	0	0	ŭ	0	0
Termanal Valoe		U	0	0	0	U	0
SHARFHOLDERS'T GUITY	(10 248 972)	(1.1,253,555)	(0 110 616)	(7,0086,723)	(3 515,120)	4 060, 117	12 031 965
TOTAL CIABIENTES & STAREHOLDERS' LOUILY	20 925,738	17,327,601	31,858,614	31,733,741	27,407,542	23,436,547	17,810,980
Check	0	Q	ō	0	0	0	D
Working Capital	(7:309.856)	(9 514 469)	1,116.491	6.394,952	6 641 150	9,747,550	14 355,761

•

٠

• •

Carrier's Carrier Financials Cash Flows

-

.

Year	0	, 1	2	3	4	5
CASH FLOWS FROM OPERATIONS	2000	2001	2007	2003	2004	2005
NETHCOME	(4,959,652)	(2,152,027)	1,347,734	3,491,594	7,584,246	8,562,848
Add						
Deprecation of CAPEX	872(01)	3,225,243	4,373,145	5,609,235	6,933,513	8,345,978
Gross Cash Flow Subfract	(4.087,644)	1,073,215	5,720,880	9,100,830	14,517,759	16,908,826
Change in Weiking Capital	(2.134,573)	12,860,960	3,078,470	246,189	3,106,400	4,608,211
CAPEX	0	9,183,220	705,500	705,500	705,500	705,500
Terminal Value					Г	131,500,587
Free Cash Flow	(1,953,068)	(20,970,965)	1,936,909	8,149,141	10,705,859	143,095,702
Cummulative Cash Llows	(1,953,068)	(22,924,033)	(20,987,124)	(12,837,983)	(2,132,123)	140,963,578
Internal Rate of Return w/ LV- (5 Yrs)		68 02%				
Calculation Factor - Terminal Value	[7.0				
Debt Amontzation	υ	1,653,798	4,162,968	ð ,639,165	7,292,534	6,731,820
Funding Need/excess cash	1,953,068	22,624,763	2,226,058	490,024	(3,413,326)	(4,860,295)
Yearly Debt Acquisition	υ	16,529,796	1,269,900	1,269,900	0	υ
Comulative Debt Acquisition	0	16,529,796	17,799,696	19,069,596	19,069,596	19,069,596
Necessary Equity Injection	1,953.068	6,094,967	956,158	0	0	0
Cumulative Equity Injection	1,953,068	6,094,967	7,051,125	7,051,125	7,051,125	7,051,125
Debt propayment / Dividend Distribution	0	0	0	779,876	3,413,326	4,860,295
PROJECT HET PRESENT VALUE						
Discount Rate		20%				
Present Value -		(17-475,804)	1,345,076	4,715,938	5,162,934	57,506,953
NPV (5yrs)		51,255,097				
PROJECT IRR	68 02%					
Vendor Financing	180%	180%	180%	180%	180%	180%
Debt/Equity Ratio	39	3-1	2 6	2.0	1 1	0.2
Debt	79%	76%	73%	66%	53%	15%
Equity	21%	24%	27%	34%	47%	85%

,

• •

Ī	51,255,097	3	5	7	9
l	10%	38,164,216	61,493,222	84,822,227	108,151,232
I	15%	28,492,669	47,172,393	65,852,116	84,531,840
l	20%	21,056,733	36,155,915	51,255,097	66,354,279
I	25%	15,287,009	27,598,469	39,909,930	52,221,391

Carrier's Carrier Financials Summary

~

.

;

	2001	2002	2003	2004	2005
Revenues	42,088,675	58,870,275	61,605,783	72,296,922	81,983,341
Cost of Service	24,371,963	35,702,048	34,177,589	37,986,891	43,441,849
SG&A	12,211,578	14,217,497	15,573,038	17,499,457	19,755,694
EBIIDA	5,505,134	8,950,729	11,855,156	16,810,573	18,785,798
Depreciation & Amorbzation	3,225,243	4,373,145	5,609,235	6,933,513	8,345,978
laterests	2,519,504	2,522,843	1,989,040	1,464,444	1,006,773
Taxes	1,912,415	707,006	765,286	828,371	870,199
Net Income	(2,152,027)	1,347,734	3,491,594	7,584,246	8,562,848

.

.

۰.

Rattos	2001	2002	2003	2004	2005
EHIIDA / Rovenues	13 08%	15 20%	19 24%	23 25%	22 91%
COGURevenues	58%	61%	55%	5.3%	53%
SG&A/revenues	29.01%	24 15%	25 28%	24 20%	24 10%
Net Income/Revenues	-5%	2%	6%	10%	10%

Consolidated Financials Income Statement

,

INCOME STATEMENT	2001	2002	2003	2004	2005
Roverness	44,462,830	80,556,657	104,160,825	136,926,807	171,741,543
Cost of Service	32 071,367	45,291,413	46,825,036	53,046,104	63,743,395
SG&A	20,139,201	27,467,613	31,890,906	35,702,886	41,801,142
FBIIDA	(7,747,738)	7,797,631	25,444,883	48,177,817	66,197,006
Depreciation & Amorhzation	6,402,151	9,617,477	14,117,448	17,644,544	22,042,979
Interests 6	4,601,894	5,795,306	6,901,686	7,097,156	7,290,532
faxes	1,912,415	707,006	824,390	6,086,596	10,260,856
NetIncome	(20,564,200)	(8,322,158)	3,601,358	17,349,521	26,002,639

.

4

• •

٠

Ratios	2001	2002	2003	2004	2005
EBHDA/Revenues	-17 43%	9 68%	24 43%	35 19%	38 54%
COGS/Revenues	72%	56%	45%	39%	37%
SG&A/revenues	45 29%	34 10%	30.62%	26 07%	24 34%
NetIncometrevenues	$-46^{9}\omega$	-10%	3%	13%	15%

Consolidated Financials Balance sheet

•

ASSETS	2001	2002	2003	2004	2005
Current Assets					
Cash on Hand	4,446,283	8,055,666	10,416.083	13,692,681	17,174,154
Receivables	5,072,212	8,950,740	11,573,425	15,214,090	19,082,394
Total Current Assets	9,518,495	17,006,405	21,989,508	28,906,770	36,256,548
Non-current Assets.					
Equipment (CAPEX)Plus goodwill	53,912,274	71,157,157	97,973,710	116,301,752	145,695,016
Cummulative Depreciation of CAPEX	- 8,747,397 -	18,364,874 -	32,482,322 -	50,126,865 -	72,769,845
Total Non-Current Assets	45,161,878	52,792,284	65,491,388	66,174,887	72,925,172
Other lived assets	46,739	46,7.39	46,739	46,739	46,739
101AL ASSELS	54,730,112	69,845,428	87,527,635	95,128,396	109,728,459
	54,730,112	54,730,112	54,730,112	54,730,112	54,730,112
LIABILITIES & STOCKHOLDERS' EQUITY					
Current Liabilities					
S1 debt	2,920,900	2,920,900	2,920,900	2,920 900	
Advances on OPEX Payable (number of days)	3,299,122	4,063,952	4,650,503	3,980,177	4,716,292
Total Current Llabilities	6,220,022	6,984,853	7,571,403	6,901,077	4,716,292
Non-current Liabilities					
Debt	52,120,288	59,977,820	65,496,878	56,418,414	46,700,654
Total Non-curent Llabilities	52,120,288	59,977,820	65,496,878	58,418,444	40,700,654
TOTAL LIARU ITIES	58,340,310	06,962,672	73,068,281	63,319,521	51,416,915
Com Pald in Capital	35,558,111	50,373,224	58,348,463	58,348,463	58,348,463
Cumulative Retained Earnings	- 39,108,310 -	47,490,468	43,889,109 -	26,539,588	536,949
Cumulative Dividend Distribution	-		-	-	-
Terminal Value	-	-	-	-	-
SHAREHOLDERS' EQUITY	(3,610,199)	2,882,756	14,459,353	31,808,875	57,811,513
	-		•	-	-
TOTAL LIABILITIES & SHAREHOLDERS' EQUITY	54,730,112	69,845,428	87,527,635	95,128,396	109,228,459
Check	0	0	0	0	0
Working Capital	3,316,491	6,394.962	6,641,150	9,747,550	- 14,355,761

.

.

• -

Consolidated Financials Free Cash Flow

.

Year	()	1	2	3	4	5
CASHTLOWS FROM OPERATIONS	2000	2001	2002	2003	2004	2005
TR F HICOME	(4,959,652)	(20 564,200)	(8,322,158)	3,601,358	17,349,521	26,002,639
Add						
Depreciation of CAPEX	872,011	6,402,151	9,017,477	14,117,448	17,844,544	22,642,979
Gross Cash Flow	(4,087,644)	(14,162,048)	1,295,319	17,718,807	34,994,085	48,645,618
Subtract						
Change in Working Capital	(2,134,573)	12,842,942	6,723,080	4,396,551	7,587,589	9,534,563
CAPEX	0	34,598,488	17,244,883	26,810,553	18,328,042	29,393,264
Terminal Value						605,612,662
Free Cash Flow	(1,953,068)	(61,603,478)	(22,672,644)	(13,494,297)	9,078,434	615,330,453
Cummulative Cash Flows	(1,953,068)	(63,556,546)	(86,229,190)	(99,723,488)	(90,645,054)	524,685,399
Internal Rate of Return w/ 1-V- (5-Yrs)	65 80%					
Calculation Factor - Terminal Value						
Debt Amonization	0	1,653,798	4,162,968	11,943,150	12,746,638	15,583,361
Funding Need/excess cash	1,953,068	63,257,277	26,835,611	25,437,447	3,668,205	5,865,570
Yearly Debt Acquisition	()	33,049,720	12,020,499	18,242,084	11,454,652	18,647,047
Gumulative Debt Acquisition	0	33,049,720	45,070,219	63,312,303	74,766,956	93,414,002
Necessary Equity Injection	1,953.068	30,207,556	14,815,113	7,975,239	υ	0
Cumulative Equity Injection	1,953,068	30,207,556	45,022,669	52,997,908	52,997,908	52,997,908
Debt prepayment / Dividend Distribution	0	0	0	779,876	7,786,448	12,781,477
PROJECT NET ÉRESENT VALUE						
Discount Rate		20%				
Present Values		(51,336,232)	(15,744,891)	(7,809,200)	4,378,103	247,287,508
NPV (5yıs)	176,775,288	176,775,288				
PROJECT IRR	65.80%					
Vendor Financing	65%	65%	65%	65%	65%	65%
Debt/Equity Ratio	1 49	3 87	147	1 19	1 12	0 97
Debt	86%	79%	59%	54%	53%	49%
Equity	14%	21%	41%	46%	47%	51%

,

.

. .

	NPV
10%	303,393,142
15%	231,533,872
20%	176,775,288
25%	134,647,654

Consolidated Financials Summary

\$ Millions

.

	2001	2002	2003	2004	2005
Revenue	an a fa fair agus an	andara Paning ang Panin	/		****
Camer's Carner	42-1	58.9	61.6	72-3	82.0
Colombian CEEC	2.4	24.7	42.6	64.6	89.8
Consolidated	44.5	80.6	104.2	136-9	1717
EBIIDA					
Camer's Camer	5 5	9.0	11 9	16.8	18.8
Colombian CLEC	(13-3)	(1 2)	13 6	31.4	47.4
Consolidated	(77)	78	25-4	48.2	66.2
Net Income					
Carrier's Carrier	(2.2)	1.3	35	7.6	8.6
Colombian CLEC	(18-4)	(97)	0.1	9.8	17.4
Consolidated	(20.6)	(8-3)	3.6	17.3	26.0
Capital Required					
Equity Required					
Camer's Carner	6-1	1.0	-	-	-
Colombian CLEC	24-1	13.9	8.0	-	-
Consolidated	30/2	14-8	8.0	-	-
Debt Required					
Carrier's Carrier	16.5	1.3	13	-	-
Colombian CLEC	16.5	10.8	17.0	11.5	18.6
Consolidated	33.0	12.0	18 2	11.5	18.6

.

,

,

Colombia CLEC Financials Cash Flows

•

CASH FLOWS FROM OPERATIONS	2001	2002	2903	2004	2005
NET INCOME	(18,412,172)	(9.669,892)	109,764	9,765,275	17,439,791
Add					
Depresentation of CAPTX	3 176 909	5,244,331	8,508,213	10,711,031	14,297,001
aross Gasa Plass	(15-235,264)	(4,425 561)	8 617,977	20,476,306	31,736,792
Subtract					
Shange in Working Capital	(18,018)	3,644,609	4,150,363	4,481,189	4,926,35
DAPEX	25,415,268	16,539,383	26,111,053	17,622,542	2B,687,764
Terminal Value					474,112,075
ren Cash Flow	(40 632,514)	(24,609,553)	(21,643,438)	(1,627,426)	472,234,75
Cummulative Cash Flows	(40,632,514)	(65,242,067)	(86,885,505)	(08,512,931)	393,721,82
internal Rate of Return w/ T.V. (5 Yrs)	61 89%				
Calculation Eactor + Terminal Value	10.0				
Debt Amontzation	0	0	3,303,985	5,454,105	8,848,541
Funding Need/excess cash	40,632,514	24,609,553	24,947,423	7,081,530	10,725,865
rearly DebLAcquisition	16,519 924	10,750 599	16,972,184	11,454,652	18,647,047
Cumulative Debt Acquisition	16 519 924	27,270,523	44,242,707	55,697,360	74,344,406
Helessary Equity Intention	24,112,589	13,858,954	7,975,239	0	0
Cumulative Equity Injection	21 112,589	37,971,544	45,946,783	45,946,783	45,946,783
Debt propayment / Dividend Distribution	0	0	0	4,373,122	7,921,181
PROJECTINE EPRESENT VALUE	enary starts to be an original strategy and starts		a ang a bangan ng Rubong palaranan a Abada		
Discount Rate	20%				
Present Values	(13 860,428)	(17,089,967)	(12,525,138)	(784,831)	189,780,55
NPV (5yis)	125,520,191				
PROJECT IRR	64 89%				
Vendor Financing	65%	65%	65%	65%	65
Debt	15%	74%	70%	61%	5
Equity	25%	26%	30%	39%	49

5 yr Valuation

[EBITDA Multiple	
125,520,191	8	10	12
18%	98,849,606	140,297,358	181,745,109
20%	87,413,189	125,520,191	163,627,193
22%	77,148,901	112,233,123	147,317,346
25%	63,666,316	94,737,724	125,809,133

,

• •

Gelombla CLEC Financials Balance Sheet

•

<u>^\$^FI\$</u>	2001	2002	2003	2004	2005
Cimont Assets					
Cash on Hawk	237,418	2 169.638	4 255,504	6 462 989	8 975 820
Becelyables		2 409.508	4 720 330	7.101.098	
Fojal Current Assets	611.109	4 520,230	8 983 842	13 644 087	18 948 954
Non-current Assets					
Equipment (CALEX)	25 415 204	11 954 851	69 085 703	65 688 240	114 370 010
Controlative Descentation of CAPE N	3 1/0 VOU	(0.421.240)	(10.020.463)	(27 B10 403)	(41 937 405)
Jobs from Guizant Assors	22,230,360	J1531411	51 (38 25)	58,047 762	72,448.526
TOTAL ASSETS	22.871.468	38,111,047	60,120,093	71.691.849	91,387,479
LIABILITIES & STOCKHOLDERS' EQUITY					}
Current Liebilicies					
Advinces on OFEX Payable (number of days)	651 120	¥\$1.Q15	1.200 686	1,345 943	1 794.450
Total Current Liabilities	651,120	051,045	1 200 808	1 385 943	1,764,458
Non-current Liabilities					
Delit	10.540.024	27 270 523	40.038.722	42 566 148	44 443 472
Total Non-curent Lisblilles	10.519.924	27 270 523	40 938 722	42 568 148	44 443,472
IOTAL LIADILITIES	17 171 050	28 222 188	42 145 610	43 052 091	40 207 930
Come Paid in Capital	24 112 509	37 071 544	45,948 783	45 946,783	45 846 783
Complatize Retained E-scalogs	(18 412 172)	(28 082,064)	(27,972-300)	(18,207,025)	(767,234)
Consistent Dividend Distribution	U	Ð	0	0	0
Termoal Value	0	Ŭ	U	U	0
SHARFHOLDERS FOURTS	5 700 417	0 000 470	17 974 482	27,730 758	45,170 540
TOTAL TRADILITIES & SHAPPEHOLDERS' EQUITY	22,871,488	38,111,647	60,120,093	71,691,649	D1 387,479
Check	0 0	0	0	0	0
	(18-018)	1 6.46 591	7 776 964	12 258 144	17,184 496

,

Colombia GLEC Financials Income Statement

OPTRATING REVENUES	2001	2002	2003	2001	2005
Income from Usico POTS	212,731	1,729.000	5,710,308	11,270,732	17,900,225
CunnerBun Fee PO1	318,000	1,854 200	3,444,500	3,176 800	3,719,000
Paris Monthly Girler (Annual) POTS	3/5 160	192 245	637,151	1,205,691	1,804 070
Connection For Dird. Access	911200	0.618.400	R 167 986	8 605 301	9 559 045
Balla Hrannis Charpe (Anne 9) Ded. Are	565 500	7,230,735	18 306 491	26,762.079	19 805 653
to one trond ong DCOND g	5724	44 824	140/200	250, 185	303 404
Inceme from Callular (NIPop	5 724	44,024	140 200	259,385	383,494
Income from Long Dict Usuper	128,476	985.616	2,006,446	5 650 231	7,046,275
locome from Cehillar Usige	0.646	69,047	214,326	397,347	572,247
Income from Special Serv	U	0	0	0	(
Monthly INTERNET access (envice (Res + Corp.)	84 587	625,280	1,744,747	2 970,733	4,546,347
Monthly Fee INTERLOOP Internet Users (Annual)	23,700	189 698	601,634	1,130,246	1,724,025
Monibly Fee EXTERDAL (domet Users (Annual)	14,310	113,758	427,406	854,627	1,449,36
Income from Publicity in the Internet Operation	1.067	7,878	23,557	40,228	65,460
GROSS REVENUE	2 374 155	21,688,382	42 555 042	64 629,886	89,750,202

,

. .

•

LXPENSES	5001	2002	2003	2004	2005
Network Operations	2 470 511	5,429,700	7 258 891	9,959,489	14.352.706
Feaply and Studies	226,952	169,061	205 819	15,622	205,810
Controlling Confect As sources	217 250	610,800	752,400	836 100	800 200
Harveting & Sales Crists	1.681.607	3 681,262	3,800 889	3.873611	4 094 014
General & Administrative	877,653	1 480 2 36	2 217,001	2,807 531	3,748 391
Stall & Employee Costs	2 680,650	3,903 870	4,558,710	4,769,910	5,321,610
Mail et and other studies	100,000	300.000	300,000	50 000	50,000
Spare Pental	729,280	1,047 606	1,361,760	1,393,416	1 692,592
Office Examplaient	797,500	448,500	306 000	54,000	256,500
Republicy (Licenso) Tres	4 251,108	1,829,173	1,850 043	1.7 37.348	1,850,043
Government Compensations	312 313	455.008	575 845	660,014	839,678
Installation Costs	191,240	1,095,510	2,004 450	1,850,640	2 164 100
Rejustal ation Costs	0	0	0	0	0
flad Onbit Expense	118 708	1 004,310	2,127,752	3,231,494	4,487,910
Lawns	22712	178,175	316,168	523,871	726,154
Controptency	440 514	846 057	819 587	039,576	1,198 277
Other Expenses	480,000	480,000	480 000	480,000	480 000
Lotal Operating Expenses	15,627,028	22,039,481	28,965,315	33,262,642	42,346 094
ЕВПДА	(13,252,873)	(1,153,098)	13,689,728	31,367,244	47,411,207
Aforph	558 21%	-5 32%	31 93%	48 53%	52 82%
Depreciation of CAPEX	3,176 909	5,244,331	6,508,213	10,711,031	14,297 001
Interest Expense	1 082,394	3,272,403	4,912,647	5.632,712	6,283,758
PRETAXINCOME	(10,412,172)	(9,669,892)	168,868	15,023,501	26,830,448
Tax Expense	0	0	59,104	5,258,225	9,300,657
HETINCOME	(18,412,172)	(9,669,892)	109,764	9,765,275	17,439,791
RVFNUFS	2,374,155	21,686,382	42 555,042	61,629,886	89,758,202
COGS	7,699,405	9,589,365	12 647,447	15,059,213	20,301,546
SGLA	7,927 623	13,250,116	16, 117, 867	18,203,429	22,045,448
PBIIDA	(13,252,873)	(1,153 098)	13 589,728	31,367,244	47,415,207
•					
COOS	321%	44%	30%	23%	235
SG&A	334%	615.	3874	28%	255
	11474 -55874	61 1. -574	3854 3254	28% 49%	255 537

. .

CONSOLIDATED BALANCE SHEETS

9. 30600 11190/00 2000 600

.

September 30, 2000 (Unaudited) and March 31, 2000

ASSETS

	September 30, 2000 (Unaudited)	March 31, 2000
Current assets Cash	\$ 2,453,409	\$ 4,055,992
Accounts receivable, less allowance for doubtful accounts of \$45,300 and \$4,300 Prepaid expenses and other current assets Deferred loan costs, net	215,206 326,419 24,236,767	120,250 118,855 -
Total current assets	27,231,801	4,295,097
Property and equipment, net Goodwill Capitalized license in Columbia, net Deposits and other	20,681,990 12,496,902 4,922,105 1,365,549	10,065,869 2,070,918 - 524,442
Total assets	\$ 66,698,347	\$ 16,956,326
HABILTHES AND STOCKHOLDERS' EQ	рину (ррысн)	
Current liabifities Loans payable Accounts payable Capital lease obligations, current portion Customer deposits Accrued expenses and other current habilities Total current liabilities	\$ 1,576,000 9,316,887 4,025,927 765,922 779,605 16,464,341	\$ 667,000 3,641,057 1,583,814 767,406 614,231 7,273,508
Long-term capital lease obligations, net of current portion	15,471,068	6,072,106
Long-term note payable	7,000,000	
Convertible loans payable to bank	6,000,000	5,000,000
Minority interest	749,743	
Stockholders' equity Common stock, par value of \$ 001, 20,000,000 shares authorized; 19,136,702 and 18,150,702 shares issued and outstanding as of September 30, 2000 and March 31, 2000, respectively	19,137	18,150
Additional pard-in capital	33,906,303	3,457,625
Accumulated deficit Total stockholders' equity (deficit)	(12,912,245) 21,013,195	(4,865,063) (1,389,288)
Total stockholders equity (denert)	21,012,190	(1,207,200)
Total habilities and stockholders' equity (deficit)	\$ 66,698,347	\$ 16,956,326

•

- .

UNAUDITED CONSOLIDATED STATEMENTS OF OPERATIONS

For the Six Months and Three Months Ended September 30, 2000 and 1999

		Six Months September 30, 2000		<u>s</u> Ended September 30, 		Three Mor September 30, _2000 _		-	
Revenue	\$	1,540,822	\$	-	\$	1,003,542	\$	-	
Expenses Cost of sales General and		2,512,661		-		1,411,241			
administrative Depreciation and		4,665,365		25,683		2,731,078		25,683	
amortization Stock related expense Goodwill and intangibles		1,367,055		32,400		878,055 -		-	
amortization		236,132				141,679			
Operating loss		(7,240,391)		(58,083)		(4,158,511)		(25,683)	
Other income (expense) Amortization of deferred Ioan costs Interest expense, net		(410,793) (395,998)		-		(410,793) (242,708)			
Loss before provision for income taxes		(8,047,182)		(58,083)		(4,812,012)		(25,683)	
Income tax benefit				-		-		-	
Net loss	\$	(8,047,182)	\$	(58,083)	\$	(4,812,012)	\$	(23,427)	
Net loss per common share - basic and fully diluted	\$	(.44)	ŝ	(.01)	ŝ	(.26)	ą.	~	
Weighted average of common shares outstanding	\$	18,147,646	\$	11,878,562	Ç. Ş	18,164,591	\$	11,961,878	

,

· · ·

UNAUDITED CONSOLIDATED STATEMENTS OF CASH FLOWS

For the Six Months Ended September 30, 2000 and 1999

	Six Months Ended			led	
	Se	ptember 30, 2000	September 30, 1999		
Cash flows from operating activities				-	
Net loss	\$	(8,047,182)	\$	(58,083)	
Adjustments to reconcile net loss to net cash used					
in operating activities, net of purchase					
Professional services paid for in common stock		-		32,400	
Depreciation and amortization		2,013,980		-	
Provision for bad debts		103,440		-	
Changes in assets and liabilities				,	
Increase in accounts receivable		(198,194)		-	
Increase in deposit and other		(517, 186)		-	
Increase in prepaid expenses and other current assets		(207,564)		-	
Increase in accounts payable		2,694,173		17,876	
Decrease in accrued expenses and other habilities		(549,638)		· · ·	
Net eash used in operating activities		(4,708,171)		(7,807)	
Cash flows from investing activities					
Acquisitions of property and equipment		(89,995)		-	
Acquisition of Interloop, net of cash acquired		1,295,583			
Net eash provided by investing activities		1,205,588			
Cash flows from financing activities					
Proceeds from Joan		2,900,000		-	
Payment on loan		(1,100,000)		-	
Proceeds from private placement		-		880,035	
Net cash provided by financing					
activities		1,900,000		880,035	
Net (decrease) increase in cash		(1,602,583)		872,228	
Cash at beginning of year		4,055,992			
Cash at end of period	\$	2,453,409	\$	872,228	

(continued)

,

,

ب ب ب

-

. .

UNAUDITED CONSOLIDATED STATEMENTS OF CASH FLOWS - CONTINUED

For the Six Months Ended September 30, 2000 and 1999

		- •	onths Ended		
	September 30, 2000				
Supplemental disclosure of cash flow information [.] Cash paid during the period for:		2000	, I	222	
Taxes	\$	-	\$	-	
Interest	.*	396,000	\$	-	
Non-cash activity:					
For the six months ended September 30, 2000, the					
Company entered in the following non-cash				,	
transactions:					
In connection with a finder's fee, loan costs of approximately \$25 million were incurred through the selling of Company stock by the principal stockholder at less than fair value.					
• •					
Purchased 73.4% of Interloop Americas, Inc. and Subsidiaries for 1,000,000 shares of Company stock and a \$7 million note payable.					
Purchased approximately \$12 million of equipment using capital leases					
For the six months ended September 30, 1999, the Company entered into capital leases for approximately \$1 million in equipment					

,



١

1

(

.

- -

EAGLE NATIONAL BANK

Eagle National Bank 701 Brickell Avenue Suite 1250 Miami, Florida 33131

Statement of Account

Custo	omer Number	: 3168817916	
Page	Number:	J. of 3	
Last	Statement:	OCTOBER 31,	2000
This	Statement:	NOVEMBER 30	, 2000

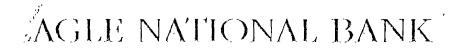
0

	Summary of Account Bal	ance
Type of Account	Account Number	Ending Balance
BUSINESS REPO	3168817916	\$76,897.67

BUSINESS REPO

	ACCOUN 316881	T NUMBER 7916	BEGINNING BALANCE TOTAL ADDITIONS TOTAL SUBTRACTIONS		<pre><\$255,274.09 \$507,591.34 \$-685,967.76</pre>
Į	DATE	DESCRIPTION		ADDITIONS	V SUBTRACTIONS
	<u>√11=0</u>	#AUTOMATIC TRANSFER			V -60,638.31
		TRANSFER TO DEPOSIT	SYSTEM		
	<u>)</u>	ACCOUNT 3168817971			N
	111-02	#AUTOMATIC TRANSFER			V-53,582.73
		TRANSFER TO DEPOSIT	SYSTEM		、 、
	× 11-03	ACCOUNT 3168817971			
	N L1-0.5	#AUTOMATIC TRANSFER	C V CIULIN		Y-36,923.00
		TRANSFER TO DEPOSIT ACCOUNT 3168817971	5151BM		X
	×11-06	#AUTOMATIC TRANSFER			-104,130.05
	11 000	TRANSFER TO DEPOSIT	SYSTEM		1-104,130.03
	``	ACCOUNT 3169222271	X		
	N 71-07	#AUTOMATIC TRANSFER		√ 93,623.31	
		TRANSFER FROM DEPOSI	T SYSTEM		
		ACCOUNT 3169222271			Λ
	N 11−07	#AUTOMATIC TRANSFER			N-88,627.17
		TRANSFER TO DEPOSIT	SYSTEM		
	X	ACCOUNT 3168817971			``
	√11-08	#AUTOMATIC TRANSFER			Y -636.85
		TRANSFER TO DEPOSIT	SYSTEM		
	New way	ACCOUNT 3168817971			Σ.
	V 11-08	#AUTOMATIC TRANSFER			V -648.69
		TRANSFER TO DEPOSIT	SYSTEM		
	¥11-09	ACCOUNT 3169222271			
	1.1-09	#AUTOMATIC TRANSFER TRANSFER FROM DEPOSI	T CVCPEW	N 3,654.60	
		ACCOUNT 3168817971	1 17 177 F FAG		
	11-10	#AUTONATIC TRANSFER			V -7,365.20
		TRANSFER TO DEPOSIT	SYSTER		• 1,505.20
		ACCOUNT 3168817971			
(

•



Fagle National Bank 701 Brickell Avenue Suite 1250 Miami, Florida 33131

•

Statement of Account

Custo	omer Number	: 3168817916	
Page	Number:	2 of 3	
Last	Statement:	OCTOBER 31,	2000
This	Statement:	NOVEMBER 30,	2000

0

			0
		`	
DATE	DESCRIPTION	ADDITIONS 282,678.82	SUBTRACTIONS
`! [[~]∄	#AUTOMATIC TRANSFER	\$ 282,678.82	
	TRANSFER FROM DEPOSIT SYSTEM		
~	ACCOUNT 3168817971		``
111-15	#AUTOHATIC TRANSFER		¥ -76,577.69
	TRANSFER TO DEPOSIT SYSTEM		
、	ACCOUNT 3168817971		\ \
VII-16	#AUTOMATIC TRANSFER		V -14,178.19
	TRANSFER TO DEPOSIT SYSTEM		-
、 、	ACCOUNT 3168817971		\ \
V 11-17	#AUTOMATIC TRANSFER		1-5,876.10
	TRANSFER TO DEPOSIT SYSTEM		
	ACCOUNT 3168817971		<
11-17	HAUTOMATIC TRANSFER		√ -26,993.97
	TRANSFER TO DEPOSIT SYSTEM		•
N	ACCOUNT 3169222271		\ \
111-20	#AUTOMATIC TRANSFER		V-16,883.13
	TRANSFER TO DEPOSIT SYSTEM		±0,000 • 10
	ACCOUNT 3168817971		
11-20	#AUTOMATIC TRANSFER		1 -20,424.67
11 707	TRANSFER TO DEPOSIT SYSTEM		1 201424.07
	ACCOUNT 3169222271		
11-21	#AUTOMATIC TRANSFER		-28,146.15
N 1 1 4.1	TRANSFER TO DEPOSIT SYSTEM		1-201140+15
	ACCOUNT 3168817971		
11-21			1 -2,684.34
() <i>x</i> (,	TRANSFER TO DEPOSIT SYSTEM		2,004.54
	ACCOUNT 3169222271		、
11-22	#AUTOMATIC TRANSFER		V -27,206.89
11 66	TRANSFER TO DEPOSIT SYSTEM		27,200.05
	ACCOUNT 3168817973		
11-22	#AUTOMATIC TRANSFER		V -1,878.55
1) = 7.7.	TRANSFER TO DEPOSIT SYSTEM		v 17070-33
	ACCOUNT 3169222271	ς	
11-24		110,766.46	
A 11-84	#AUTOMATIC TRANSFER	. TTO! 100.40	
	TRANSFER FROM DEPOSIT SYSTEM		
11-24	ACCOUNT 3168817971		-5,444.59
1.1 - 2.4	#AUTOMATIC TRANSFER TRANSFER TO DEPOSIT SYSTEM		• J, 444.09
	ACCOUNT 3169222271		``
11-27	#AUTOMATIC TRANSFER		V-6,026.58
• 11-7.7	TRANSFER TO DEPOSIT SYSTEM		1 -0,020,08
	ACCOUNT 3168817971		、 、
11-27	#AUTOMATIC TRANSFER		V -1,085.59
ι. Δ Ι	TRANSFER TO DEPOSIT SYSTEM		4 1,000.00
	ACCOUNT 3169222271	``	
<u><u>11-28</u></u>		V 16,518.38	
411-20	#AUTOMATIC TRANSFER TRANSFER FROM DEPOSIT SYSTEM	× T010T0+30	
	ACCOUNT 3168817971	·	
N11-29			V -57,883.32
A11-23	#AUTOHATIC TRANSFER TRANSFER TO DEPOSIT SYSTEM		4 -011003+38
	ACCOUNT 3168817971		
	UCCOURT 310001/3/1		

AGLE NATIONAL BANK

ł

ł

•

Eagle National Bank 701 Brickell Avenue Suite 1250 Miami, Florida 33134

GLOBALTION COMMUNICATIONS CORPORATION 100 N BISCAYNE BLVD SUITE 2500 MIAMI FL 33132-2306

_

•

.

.

Custo	omer Humber:	: 3168817916	
Page	Number:	3 of 3	
Last	Statement:	OCTOBER 31, 2000	
This	Statement:	NOVEMBER 30, 2000	

0

DATE 11-30	DESCRIPTION #AUTOMATIC TRANSFER TRANSFER TO DEPOSIT ACCOUNT BI68817971 #AUTOMATIC TRANSFER TRANSFER TO DEPOSUT			ADDITIONS	SUBTRACTIONS V -109.80 V -42,016.20	PAYN-OLL
4-11~30	ACCOUNT 3169222271 #INTEREGT CREDIT			N 349.77		
· · -	BALANCES					
DATE	AMOUNT	DATE	AMOUNT	DATE	AMOUNT	
16-31	255,274.09	11-05	7,365.20	11-21	90,914.58	
11-01	194,635.78	11-10	0.00	11-22	61,829,14	
11-02	141,053.05	11-14	282,678.82	11-24	167,151.01	
11-03	104,130.05	11-15	206,101.13	11-27	160,038.84	
11-06	0.00	11-16	191,922,94	11-28	176,557.22	
11-07	4,996.14	11-17	159,052.87	11-29	118,673.90	
f1~08	3,710.60	11-20	321,745.07	11-30	76,897.67	

.

ANNUAL PERCENTAGE YIELD	EARNED	4.09%
INTEREST-BEARING DAYS		30
AVERAGE BALANCE FOR APY		\$106,386.71
INTEREST EARNED		\$349.77



Eagle National Bank 701 Brickell Avenue Suite 1250 Mrami, Horida 33134

1

t.,,

GLOBALTRON COMMUNICATIONS CORPORATION 100 N BISCAYNE BLVD SUFTE 2500 NIAMI TL 33132 2306

Statement of Account

Customer Number: 3168817971 Page Number: 1 of 4 Last Statement: OCTOBER 31, 2000 This Statement: NOVEMBER 30, 2000

96

.....

	Summary of Account	Balance
Type of Account	<u>Account Number</u>	<u>Ending Balance</u>
BUSINESS CHECKING	3168817971	\$10,000.00

BUSINESS CHECKING

ACCOUNT NUMBER	BEGINNING BALANCE	\$10,000.00
3168817971	TOTAL ADDITIONS	\$ 942,345.60
	TOTAL SUBTRACTIONS	\$-942,345.60
V 96 INCLOSURES		

NUMBER DATE **AMOUNT** NUMBER DATE AMOUNT 5713 11-01N 5914 40,00 11-06 25,000.00 \$5727 * 11 01 N5917 ≁ 11 - 20140.00 500.00 5918 15729 × 11-08 $11 \cdot 02$ 60.00 2,440.00 5919 *****5805 * 11 - 211,300.00 11-09 1,125.40 \$5920 ∀5849 * 11 - 031,317.23 11-13 520.00 N5869 ★ 11 - 01914.51 5921 11-13 448.38 *5874 *** \$5922 11-10 11 - 20818.27 396.03 N5877 <u>\5923</u> 11-10 11-02 ÷ 1,128.68 262.30 `\5879→ 11-09 5925 * 11 - 07180.00 40.00 ∿5881 * 11-06 15926 11-06 102.00 100.00 15881 * A 5927 11-07 562.93 11 - 1582.33 15884 15928 11-07 637.18 11-27 60.05 ¥ 5929 15885 11-14 11 03 982.44 27.87 +5886 1,211.12 `+5930 11 - 2411 - 0225,000.00 +5887 $11 \cdot 03$ 1,266.62 15931 11-02175.00 `**v** 5888 ¥ 5932 11--08 825.00 11 - 07350.00 ⁷5933 2,271.85 * 5889 11-08 11 - 20510.00 `¥ 28au J1-17 1,702.00 ¥5934 5,000.00 11 - 07[∿] 5935 15891 11 - 03955.30 11 - 066,583.33 `<u>1</u>5892 [¥] 5936 11-20 250.00 5,394.77 11-02 ≥ 5900 × 11 20 15977 91.40 11 - 021,000.00 1590.1 4 11-03 7.877.73 ¥ 5938 11 - 0980.00 <u>\</u>15904 + 15939 $11 \cdot 01$ 57,500.00 11-07 997.78 5907 -11-17 5940 323.92 127.05 11-13 × 5908 V 5941 11.061,846.15 11-15 524.84 · 5009 11-10 1,427.88 5942 11 - 226,484.38 > 5910 15944 * 11 20 1,000.00 11 - 243,107.66 5911 11~20 5945 11-22 1,000.00 1,081.98 *5913 * [₩]5946 25,000.00 11-20 11-21 2,201.82

nuiser areatostor

EAGLE NATIONAL BANK

Fagle National Bank 701 Brickell Avenue Suite 1250 Miami, Horida 33131

000118

.

Statement of Account

Cust	omer Number	:	31	688	317	971	
Page	Number:		2	\mathbf{of}	4		
Last	Statement:	: (DC'I	POBI	ER	31,	2000
This	Statement:	: 1	NOV	/EMJ	3EF	30	, 200

96

<u>NUMBER</u>	the second se	ANOUNT	NUMBER	DATE	ΛΝΟυΝΤ
√ 5947	11-20	774.15	\₹5981 * 1	11-28	499.20
× 5949 *	· · · •	11,136.00	्र 5983 \star	11-27	3,150.81
> 5950	11-15	45,950.46	1 5986 *	11-28	400.00
×5951	11-22	9,726.30	<u>\</u> 5987	11-28	436.00
×5954 *		1,000.00	> 5989 +	11-30	109.80
<u>> 5955</u>	11-20	1,000.00	∖ 5991 ★	11-21	1,846.15
े ५०५६	11-17	5,000.00	<u>\\5992</u>	11-24	1,557.69
× 5957	1120	1,063.09	> 5993	11-22	485.57
्रे 5958	11-27	1,644.72	√ 5994	11-24	357.07
₹ 5961 *	11-17	185.05	₹ 5995	11-22	704.66
> 5962	11-16	163.19	\$ 5996	11-22	189.00
> 5963	11-20	121.03	₹ 15998 *	11-29	399.71
\$5964	11-24	3,000.00	× €003 ×	11-29	900.00
5965	11-24	5,000.00	₹ 6004	11-24	1,000.00
	11-24	1,000.00	\ [\] 6005	11-29	50,000.00
\$ 5967	11-16	30,000.00	<u>,</u> 6006	11-28	171.00
∖` 5970 *	11-14	144.00	<u>रे</u> 6007	11-27	171.00
` 5971	11-20	500.00	10008	11-27	1,000.00
` 5977 *	11-29	6,084.41	* SKIP	IN CHECK SEQUEN	
T> 78 (1) (71	DEPARTE FOR LOSS			1. T. T. T. T. T. S. L. M.	
DATE	DESCRIPTION			ADDITIONS	SUBTRACTIONS
V71-01	#AUTOMATIC TRANSFER			60,638.31	
	TRANSFER FROM DEPC				
11 01	ACCOUNT 3168817916)			
11-01	#AUTOMATIC TRANSFER			35.86	
	TRANSFER FROM DEPC				
\	ACCOUNT 3169222271	-		N	
11-01	#DEPOS1T			120,985.10	\ \
11-01	#WIRE TRANSFER-OUT				-2,044.76
Ν.	ALICIA DALEY				
¥ 1101	#WIRE OUT FEE				(-35.00)
Λ	Customer Chg for C)utgoing Wire		\mathbf{i}	
V 11-02	#AUTOMATIC TRANSFER			¥53,582.73	
	TRANSFER FROM DEPC	SIT SYSTEM			
\ \	ACCOUNT 3168817916	5			
√11-02	#DEPOSIT			√6,138.15	`
<u>`</u> \11−02	#WIRE TRANSFER-OUT				V-6,922.80
X	WINSTON DERRICK				
N11-02	#WIRE TRANSFER-OUT				1-20,000.00
\mathbf{N}	MFS TELECOM INC				
V 11-02	#WIRE OUT FEE				(-20.00)
\	Customer Chg for C	Jutgoing Wire			
N 11-02	#WIRE OUT FEE				(-35.00)
· · · ·	Customer Chg for C	Outgoing Wire		\mathbf{X}	
11-03	#AUTOMATIC TRANSFER			V 36,923.00	
"things	TRANSFER FROM DEPC				
\ \	ACCOUNT 3168817916	; ,			Υ.
11-03	WIRE TRANSFER-OUT				V-5,000.00
	DIRECCION EJECUTIV	A FOPRI			
N11-03	#WIRE OUT FEE				(-35.00)
	Customer Chg for O	htgoing Wire			

EAGLE NATIONAL BANK

Eagle National Bank 701 Brickell Avenue Suite 1250 Miami, Florida 33131

Ţ

	nt of Account	ment	itat	SI
--	---------------	------	------	----

Custe	omer Numb <mark>er</mark> :	: 3168817971
Page	Number:	3 of 4
Last.	Statement:	OCTOBER 31, 2000
This	Statement:	NOVEMBER 30, 2000

.

DATE	DESCRIPTION
11-03	#AUTOHATIC TRANSFER
	TRANSFER TO DEPOSIT SYSTEM
	ACCOUNT 3169222271
11-06	DEBLT MEMO
111-07	#AUTOMATIC TRANSFER
	TRANSFER FROM DEPOSIT SYSTEM
\	ACCOUNT 3168817916
×11-08	#AUTOMATIC TRANSFER
	TRANSFER FROM DEPOSIT SYSTEM
\ \ \ \ \ \ \ \ \	ACCOUNT 3168817916
×11~09	#AUTOMATIC TRANSFER
	TRANSFER TO DEPOSIT SYSTEM
2. N.	ACCOUNT 3168817916
(\ \11-10	#AUTOMATIC TRANSFER
Million of P	TRANSFER FROM DEPOSIT SYSTEM
N	ACCOUNT 3168817916
¥11-14	#WIRE TRANSFER-IN
	WINGATE EQUITY GROUP INC.
N	TCT 2000/1758
N11-14	#AUTOMATIC TRANSFER
	TRANSFER TO DEPOSIT SYSTEM
<u> </u>	ACCOUNT 3168817916
¥11-15	#AUTOMATIC TRANSFER
	TRANSFER FROM DEPOSIT SYSTEM
<u>\</u>	ACCOUNT 3168817916
111-15	#WIRE TRANSFER-OUT
\	SATELITES MEXICANOS S A DE C V
√ 11-15	#WIRE OUT FEE
	Customer Chg for Outgoing Wire
√ 11-16	#AUTOMATIC TRANSFER
	TRANSFER FROM DEPOSIT SYSTEM
\	ACCOUNT 3168817916
N11-17	#AUTOMATIC TRANSFER
	TRANSFER FROM DEPOSIT SYSTEM
11-20	ACCOUNT 3168817916
×11-20	#AUTOMATIC TRANSFER TRANSFER FROM DEPOSIT SYSTEM
	ACCOUNT 3168817916
11-21	#AUTOMATIC TRANSFER
· LJ 2.1	TRANSFER FROM DEPOSIT SYSTEM
<	ACCOUNT 3168817916
4 11-22	#AUTONATIC TRANSFER
11 44	TRANSFER FROM DEPOSIT SYSTEM
	ACCOUNT 3168817916
11-22	#WIRE TRANSFER-OUT
*	ALICIA DALEY
11-22	#WIRE OUT FEE
	Customer Chg for Outgoing Wire
11-24	#WIRE TRANSFER-IN
-	GLOBALTRON COMMUNICATIONS CORP.

	96
ADDITIONS	SUBTRACTIONS -19,588.68
N 88,627.17	-47,267.80
636.85	
	∖-3,654.60
7,365.20	
Ń290,000.00	
	V -282,678.82
76,577.69	
	∖ -30,000.00
<pre></pre>	-20.00
14,178.19	
∖ 5,876.10	
16,883.13	
28,146.15	
¥ 27,206.89	
	-8,500.00

₹ 27,000.00

EAGLE NATIONAL BANK

Faple National Bank 701 Brickell Avenue Suite 1250 Miami, Florida 33131

Tullaullaullaulduldulullaundhauhdult

٢

Ć

<u>(</u>,

11-09

GLOBALTRON COMMUNICATIONS CORFORATION 100 N BISCAYNE BLVD SHITE 2500 MEANT EL 33132 2306

Statement of Account

Customer	Number:	31688	317971	
Page Num	ber:	4 of	4	
Last Sta	tement:	OCTOBI	SR 31,	2000
This Sta	tement:	NOVEMI	3ER 30	, 2000

96

	DATE + 11-24	DESCRIPTION WHRE TRANSFER IN WINGATE EQUITY G	SOIIF	ίι j	$\frac{\text{NDDITIONS}}{00,000.00}$	anblevel ions
	11-24	TCT 2000/1795 #AUTONATIC TRANSFE TRANSFER TO DEPOS	•			N -110,766.46
	≫11-27	ACCOUNT 31688179 #AUTOMATIC TRANSFEL TRANSFER FROM DEL	ROSIT SYSTEM		6,026.58	
	11-28	ACCOUNT 31688179. #WIRE TRANSFER-IN	i t)	\sim	17,525.38	
	N 11-28	IDT CORP #AUTOMATIC TRANSFEI TRANSFER TO DEPOS				∼-16,518.38
`	NT1-29	ACCOUNT 31688179 #AUTOMATIC TRANSFER	2	\searrow	57,883.32	
	`×11~30	TRANSFER FROM DEI ACCOUNT 31688179 #AUTOHATIC TRANSFEI TRANSFER FROH DEI ACCOUNT 31688179	6 X Postt system		¥109.80	
	DATLY	BALANCES				
	DATE	ΛΝΟΠΝΙ	DATE	AMOUNT	DATE	TNUUMT
	10-31 11-01	10,000.00	11-10	21,265.99	11-22	10,000.00
	11-02	37,023.00	11-14	19,973.69 27,123.00	11-24 11-27	10,000.00 10,000.00
	11-03	36,923.00	11-15	27,123.00	11-28	9,500.80
	11-06	-43,976.28	11-16	11,138.00	11-29	10,000.00
	11-07 11-08	36,923.00 32,023.00	1J-17 11-20	10,000.00	11-30	10,000.00
	11-08	34,043.00	1.1-20	10,000.00		

10,000.00

.

BANK FRANCE CHARGE ---- 180.00

27,123.00

- -

11 - 21

KEVIN P. FITZGERALD has served as our *Chief Executive Officer* since October 2, 2000. Mr. Fitzgerald was the President, CEO and a Director of NEFF Corporation (NYSE: NFF), one of the largest equipment rental companies in the United States from July 1995 to June 2000. He has been a Director of Sullair from 1998 through 1999, one of the largest equipment rental companies in Argentina and Supercanal, Argentina's third-largest cable TV provider. Mr. Fitzgerald also serves on the Boards of Latin Broadband Group, a fixed wireless provider in Argentina, Geoworks Corporation (Nasdaq: GWRX), a wireless technology company and TeleServices Group, a telecommunications interconnect company. From 1991 to July 1995, he was a Senior Vice President for the investment banking firm of Houlihan Lokey Howard and Zukin. Mr. Fitzgerald holds an M.B.A. in Finance from Fordham University and a B.S. in Electrical Engineering from Carnegie Mellon University.

FEDERICO FUENTES, *CTO and Director of Network Planning,* possess more than 25 years of experience with PTT's, Carriers and Multinational Companies: The development of Virtual Private Networks (VPN for Bank Institutions in Venezuela, Mexico, Central and South America); CANTV; Ameritech; Telscape; Iridium, and personal Venture with prepaid cellular System; and implementing a GSM network in the Eastern of Venezuela. Mr. Fuentes moves into the International arena with Pointecom as V.P of international Operation to become later Pointecom's CTO. Mr. Fuentes represents a fundamental pillar in our Network Development for its invaluable knowledge on the Market, Infrastructure and the Telecommunication Network Systems of the Caribbean, Andean Region, central and South America.

HERBERT MARGOLIS has served as the Vice President of Marketing of Globaltron since August 1999. From January 1999 to August 1999, Mr. Margolis directed the marketing efforts of Pointe Communications Corporation, a telecommunications company, for the retail products division of its local exchange carrier operations. From January 1999 to August 1999, Mr. Margolis was the Vice President of Marketing of Pointe Communications Corporation and was a consultant for Pointe Communications Corporation from November 1998 to December 1998. From August 1996 to January 1997, Mr. Margolis was a merchandising consultant to Don King Productions, Inc., a boxing promotions company. From January 1997 to January 1999, Mr. Margolis was a consultant to Jared M. 24K Clothing, a custom clothing company. Mr. Margolis founded Sportsman's Paradise, a retail sporting goods chain, in March 1971 and was its President and Chief Executive Officer from March 1971 to September 1996. Mr. Margolis has an Associates of Arts degree from Miami Dade Community College and has completed courses in international relations at Florida International University.

L