


NUMBERING BUSINESS RULES






1338 | OCT 22 5


FPSC-COHEHSSION CLERK

JINFILIENHAL

NUMBERING ADMINISTRATION




OUNTIVENTIAL



CONFIDENTIAL

CONFIDENTIAL

NUMBERING ADMINISTRATION



CONFIDENTIAL




2250 Lakeside Boulevard Richardson, TX 75082

STATUS OF 954 AND 561 NPA'S

June 13, 2001

Subject: Florida Audit




Code Administrator

STATUS OF 954 AND 561 NPA'S

June 13, 2001

Subject: Florida Audit



Shunda Humphrey / Code Administrator

Confirmation of Code In Service(Required)

By signing below, I certify that the CO code (NXX) specified below is in service and that the CO code (NXX) is being used for the purpose specified in the original application.

Note: This form must be submitted to the Code Administrator (via facsimile to 925-363-8717 or via email to part4@neustar.com) within 6 months of the requested LERG effective date or rectamation procedures will commence.



Confirmation of Code In Service(Required)

By signing below, I certify that the CO code (NXX) specified below is in service and that the CO code (NXX) is being used for the purpose specified in the original application.


Comp	any Name:	OCN:
Autho	rized Representative of Code Applicant (Print)	Signature
1		
Title		Date
1.	NPA-NXX code:	Rate Center:
2.	Switch Identification (Switching Entity / POI) ¹³	
3.	LERG effective Date:	
	In Service Date:	

Note: This form must be submitted to the Code Administrator (via facsimile to 925-363-8717 or via email to part4@neustar.com) within 6 months of the requested LERG effective date or reclamation procedures will commence.

. WINTINENTIAL...

CONFIDENTIA


LIST OF THOUSAND BLOCK SET ASIDE TO MEET FUTURE DEMAND



CONFIDENTIAL

CONFIDENTIAL


LIST OF THOUSAND BLOCK SET ASIDE TO MEET FUTURE DEMAND



UUNTIVĒNTIĀL

CONFIDENTIAL

LIST OF THOUSAND BLOCK SET ASIDE TO MEET FUTURE DEMAND



CONFIDENTIAL

Numbering Resource Utilization/Forecast Report

CUNFIDENTIAL

COMPANY INFORMATION

Please enter your company information below.

Parent OCN refers to the OCN of the reporting carrier's parent company located within the applicable state. If the reporting carrier has more than one parent company in a particular state (e.g., if the reporting carrier is a subsidiary of company A, which in turn is a subsidiary of company B, so that both companies A and B could be deemed the reporting carrier's "parent"), the reporting carrier should report the OCN of the highest parent company (in this example, the appropriate parent would be Company B).

Parent Company Name	Worldcom	Parent Company OCN(s)
Service Provider Name	Worldcom	Service Provider OCN
Company Address	2250 lakeside Blvd	SP Service Type
Address 2	<address 2=""></address>	
City	Richardson	All Changes to Parent Company Name, Service Provider
State	TX	Name, Address, Contact Information, OCN(s) and Service
Zip	75082	Type must be made on this page.
Contact Name	Godfrey Chisanga	
Contact Tel #	972-656-1391	
Fax #:	972-656-1499	7
E-mail	godfrey.chisanga@wcom.com	

If you are a Rural Telephone Company as defined in the Sommunications Act, 47 U.S.C. § 153(37), click on the "Rural Certification Form" button below.

Rural Certification Form

To proceed, click on the "Main Menu" button below which will take you to detailed instructions, the utilization forms and the forecast forms. Press "Gen Instructions" to return to the previous page.

Gen Instructions	Main Menu



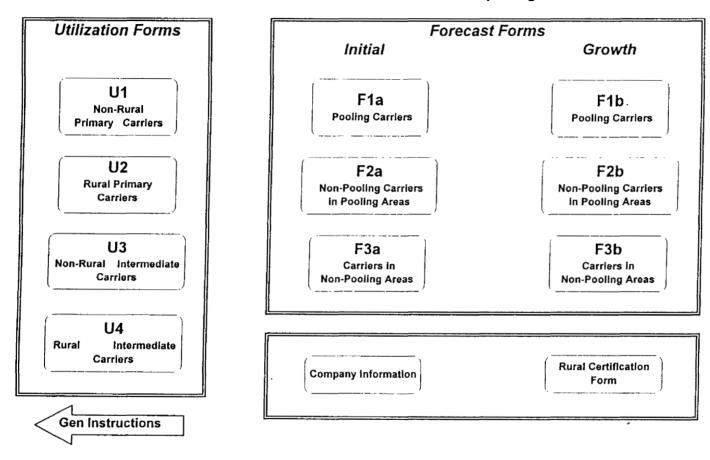


FCC Form 502

Instructions

Version Date: 1/8/01

>>>Please Read Detailed Instructions Before Completing Forms<<<



MININULIVIAL

LUNITULIVIAL

Form U1 - UTILIZATION REPORTING FORM (FOR NON-RURAL PRIMARY CARRIERS)

>>> Please See The Instructions Before Completing This Form <<<

☐ Check this box if the data on this form replaces the data on a previously submitted form.

Go To The Main Menu

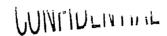
1	Check the Data	١
1	CHECK THE Data	l
1		ı
1	Before Submitting	1
(,

Parent Company Name	Worldcom
Service Provider Name	Worldcom
Company Address	2250 lakeside Blvd
Address 2	<address 2=""></address>
City	Richardson
State	TX
Zip	75082
Contact Name	Godfrey Chisanga
Contact Tel #	972-656-1391
Fax #:	972-656-1499
E-mail	godfrey.chisanga@wcom.co

Parent Company OCN(s)	
Service Provider OCN	
SP Service Type	

All Changes to Parent Company Name, Service Provider Name, Address, Contact Information, OCN(s) and Service Type must be made on the Company Info page.

				Nu	mberin	g Res	ource l	Jtilizat	ion For Each 1K Block			
NPA-NXX	x	Rate Center Abbreviation	Assigned	Inter- mediate	Reserved	Aging	Admın	Donated to Pool?	Notes/ Assignee	Available	Utilization	Errors/Messages



North American Numbering Plan

Numbering Resource Utilization/Forecast Report

Form U2 - UTILIZATION REPORTING FORM (FOR RURAL PRIMARY CARRIERS)

>>> Please See The Instructions Before Completing This Form <<<

Check this box if the data on this form replaces the data on a previously submitted form.

Go To The Main Menu

Check the Data	١
Before Submitting	i

Parent Company Name	Worldcom
Service Provider Name	Worldcom
Company Address	2250 lakeside Blvd
Address 2	<address 2=""></address>
City	Richardson
State	TX
Zip	####
Contact Name	Godfrey Chisanga
Contact Tel #	972-656-1391
Fax #:	972-656-1499
E-mail	godfrey.chisanga@wcom.co

Parent Company OCN(s)			
Service Provider OCN			
SP Service Type	Q		

All Changes to Parent Company Name, Service Provider Name, Address, Contact Information, OCN(s) and Service Type must be made on the Company Info page.

			ı	Vumbe	ring Re	esourc	e Utili	zation For Each NXX			
Rate Center NPA-NXX Abbreviation	State Abbr.	Assigned	Inter- mediate	Reserved	Aging	Admin	Donated to Pool?	Notes/ Assignee	Available	Utilization	Errors/Messages

WINTIDENTIAL

North American Numbering Plan

Numbering Resource Utilization/Forecast Report

Form U3 - UTILIZATION REPORTING FORM (FOR NON-RURAL INTERMEDIATE CARRIERS)

>>> Please See The Instructions Before Completing This Form <<<

	Go To The Main Menu	Check the Data Before Submitting
Parent Company Name	Worldcom	Parent Company OCN(s)
Service Provider Name	Worldcom	Service Provider OCN
Company Address	2250 lakeside Blvd	SP Service Type
Address 2	<address 2=""></address>	
City	Richardson	All Changes to Parent Company Name, Service Provider Name, Address, Contact
State	TX	Information, OCN(s) and Service Type must be made on the Company Info page.
Zip	####	
Contact Name	Godfrey Chisanga	
Contact Tel #	972-656-1391	
ax #:	972-656-1499	
E-mail	godfrey.chisanga@wcom.c	om
	Numbering Res	ource Utilization For Each 1K Block
	B	2 20 5

Rate Center signed allable cerved served signed lization					Nu	mberir	g Res	ource	Jtiliza	ion For Each 1K Block			
NPA-NXX X Abbreviation 3 E 8 8 8 8 8 8 Notes/ Assignee 3 Errors/Messages	N	PA-NXX	Rate Center Abbreviation	Assigned	inter- mediate	Reserved	Aging	Admın	mber		Available	Еггогs/Messages	

UUINTUENTIAL

Numbering Resource Utilization/Forecast Report

Form U4 - UTILIZATION REPORTING FORM (FOR RURAL INTERMEDIATE CARRIERS)

>>> Please See The Instructions Before Completing This Form <<<

Check this box if the data on this form replaces the data on a previously submitted form.

Go To The Main Menu

ĺ	Check the Data	
	Before Submitting	J

Parent Company Name	Worldcom
Service Provider Name	Worldcom
Company Address	2250 lakeside Blvd
Address 2	<address 2=""></address>
City	Richardson
State	TX
Zip	####
Contact Name	Godfrey Chisanga
Contact Tel #	972-656-1391
Fax #:	972-656-1499
E-mail	godfrey.chisanga@wcom.com

Parent Company OCN(s)			
Service Provider OCN			
SP Service Type	7		

All Changes to Parent Company Name, Service Provider Name, Address, Contact Information, OCN(s) and Service Type must be made on the Company Info page.

			1	Vumbe	ring R	esourc	e Utili	zation For Each NXX			
Rate Center NPA-NXX Abbreviation	State Abbr.	Assigned	Inter- mediate	Reserved	Aging	Admin	Numbers Received	Notes/ Assignee	Avaitable	Utilization	Errors/Messages

Williamink



Form F-1a - FORECAST REPORTING FORM (FOR POOLING CARRIERS) (INITIAL THOUSAND BLOCKS)

>>> Please See The Instructions Before Completing This Form <<<

		Go To The Main Menu		Growth Form F-1b	ŀ	Check the Data efore Submitting	_
Parent (Company Name	Worldcom		Parent Co	mpany C	OCN(s)	
Service	Provider Name	Worldcom		Service P	rovider C	OCN -	
Compar	ny Address	2250 lakeside Blvd		SP Servic	е Туре	1	
Address	s 2	<address 2=""></address>		•			
City		Richardson		All Chang	es to Pa	rent Company Name	e, Service Provider Name, Address
State		TX		Contact In	formatic	on, OCN(s) and Serv	ice Type must be made on the
Zip	······································	75082		Company	Info pag	e.	
Contact	t Name	Godfrey Chisanga					
Contact	Tel#	972-656-1391					
Fax #:		972-656-1499		1			
E-mail		godfrey.chisanga@wo	om.com	<u> </u>			
		Pooling Area Forecast in	1 1K Blocks Pe	r Rate Center, Per	Year (In	nitial 1K Blocks)	
	Rate Center					Total 1K	
NPA	Abbreviation	State Abbc Year 1	Year 2	Year 3 Year 4	Year	5 Blocks Errors/Me	essages

UNIVERSITY




Form F-1b - FORECAST REPORTING FORM (FOR POOLING CARRIERS) (GROWTH THOUSAND BLOCKS)



>>> Please See The Instructions Before Completing This Form <<<

Check this box if	the data on this form replaces the d	a on a previously submitted form.
	Go To The Main Menu	Go To Initial Check the Data recast Form F-1a Before Submitting
Parent Company Name	Worldcom	Parent Company OCN(s)
Service Provider Name	Worldcom	Service Provider OCN
Company Address	2250 lakeside Blvd	SP Service Type
Address 2	<address 2=""></address>	
City	Richardson	All Changes to Parent Company Name, Service Provider Name, Addres
State	TX	Contact information, OCN(s) and Service Type must be made on the
Zip	75082	Company Info page.
Contact Name	Godfrey Chisanga	1 1
Contact Tel #	972-656-1391	1
Fax #:	972-656-1499	
E-mail	godfrey.chisanga@wcom.com	

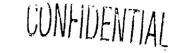
Rate Center NPA Abbreviation State Abbr. Year 1 Year 2 Year 3 Year 4 Year 5 Blocks Errors/Messages			P	ooling Area F	orecast In	1K Blocks	Per Rate C	Center, Per	Year (Grov	wth 1K Blo	ocks)
NPA Abbreviation State Abbr. Year 1 Year 2 Year 3 Year 4 Year 5 Blocks Errors/Messages			Rate Center	1						Total 1K	
	Ì	NPA	Abbreviation	State Abbr.	Year 1	Year 2	Year 3	Year 4	Year 5	Blocks	Errors/Messages



UUNI IDLINI ITIL



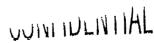


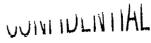


Form F-2a - FORECAST REPORTING FORM (FOR NON-POOLING CARRIERS IN POOLING AREAS) (INITIAL CODES)

>>> Please See The Instructions Before Completing This Form <<<

		Go To The Main Menu	,	3o To Grov ecast Form			heck the D ore Submi	
Parent	Company Name	Worldcom		1	Parent Co	ompany O	CN(s)	
Service	Provider Name	Worldcom		1	Service P	rovider O	CN	
Compa	ny Address	2250 lakeside Blv	d	7	SP Service	е Туре		
Addres	s 2	<address 2=""></address>		1	·			
City		Richardson		1	All Chang	es to Par	ent Compa	ny Name, Service Provider Name, Address
State		TX		1	5 3	•	•	and Service Type must be made on the
Zip		75082		1	Company			
Contac	t Name	Godfrey Chisanga		1	1			·
Contac	t Tei #	972-656-1391		1	Ì			
Fax #:		972-656-1499		1	1			
E-mail		godfrey.chisanga@	wcom com	1	L			
			<u> </u>	_				
		Forecast Repor	ted In NXX(s	Per Rate	Center, Per	Year (Initi	al Codes)	
	Rate Center		1				Total	
NPA	Abbreviation	State Abbr. Yea	r 1 Year 2	Year 3	Year 4	Year 5	NXX(s)	Errors/Messages







FCC Form 502

CUNTIDENTIAL

Form F-2b - FORECAST REPORTING FORM (FOR NON-POOLING CARRIERS IN POOLING AREAS) (GROWTH CODES)

>>> Please See The Instructions Before Completing This Form <<<

Ц	Check this box if the data on this form	replaces the	data on a previously submi	itted form.
	Go To The Main Menu		Go To Initial Forecast Form F-2a	Check the Data Before Submitting

Parent Company Name	Worldcom
Service Provider Name	Worldcom
Company Address	2250 lakeside Blvd
Address 2	<address 2=""></address>
City	Richardson
State	TX
Zip	75082
Contact Name	Godfrey Chisanga
Contact Tel #	972-656-1391
Fax #:	972-656-1499
E-mall	godfrey.chisanga@wcom.com

Parent Company OCN(s)		
Service Provider OCN		
SP Service Type	1	
•	•	, Service Provider Name, Ad
•	•	, Service Provider Name, Ad ce Type must be made on t

	Forecast Reported in NXX(s) Per Rate Center, Per Year (Growth Codes)									
	Rate Center							Total		
NPA	Abbreviation	State Abbr.	Year 1	Year 2	Year 3	Year 4	Year 5	NXX(s)	Errors/Messages	

UUNINENTAL

CUNFIDENTIAL

Form F-3a - FORECAST REPORTING FORM (FOR CARRIERS IN NON-POOLING AREAS) (INITIAL CODES)

>>> Please See The Instructions Before Completing This Form <<<

Contact Tel #

Fax #:

E-mall

972-656-1391

972-656-1499

godfrey.chisanga@wcom com

Check this box if	the data on this form replaces	the data on a previ	ously submitte	ed form.
	Go To The Main Menu	Go To Grov Forecast Form		Check the Data Before Submitting
Parent Company Name	Worldcom		Parent Con	npany OCN(s)
Service Provider Name	Worldcom		Service Pro	ovider OCN
Company Address	2250 lakeside Blvd		SP Service	Туре
Address 2	<address 2=""></address>			
City	Richardson		All Change	es to Parent Company Name, Service Provider Name, Address
State	TX		Contact Inf	formation, OCN(s) and Service Type must be made on the
Zip	75082		Company I	nfo page.
Contact Name	Godfrey Chisanga			

NPA State Abbr Year 1 Year 2 Year 3 Year 4 Year 5 NXX(s) Errors	/Messages
	2.
	and the second second





Form F-3b - FORECAST REPORTING FORM (FOR CARRIERS IN NON-POOLING AREAS) (GROWTH CODES)

>>> Please See The Instructions Before Completing This Form <<<

	Go To The Main Menu	ļ.	Go To initi cast Form	1		Check the Data Before Submitting
Parent Company Name	Worldcom		1	Parent Co	mpany	y OCN(s)
Service Provider Name	Worldcom		1	Service P	rovide	er OCN
Company Address	2250 lakeside Blvd]	SP Servic	е Туре	θ 1
Address 2	<address 2=""></address>]			
City	Richardson		1	All Chang	es to P	Parent Company Name, Service Provider Name, Addres
State	TX		1	Contact Ir	nforma	ation, OCN(s) and Service Type must be made on the
Zip	75082		1	Company	Info pa	page.
Contact Name	Godfrey Chisanga		1			•
Contact Tel #	972-656-1391		}			
ax #:	972-656-1499]			
-mail	godfrey.chisanga@	wcom.com	'			
	Forecast Rep	orted In NXX	(s) Per NP	A, Per Year	(Grow	vth Codes)
						Total
INPA	State Abbr Year	r1 Year 2	Year 3	Year 4	Yea	ear 5 NXX(s)[Errors/Messages







אסתה American numbering רומה Numbering Resource Utilization/Forecast Report


RURAL CERTIFICATION FORM

>>> Please See The Instructions Before Completing This Form <<<



This form must be completed by an officer of the reporting company

Go To The Main Menu Go To The Company Information Form

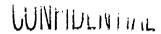


certify that Worldcom

operating as a

is a "Rural telephone company" as defined in the Communications Act, 47 U.S.C. § 153(37).

Electronic Signature Telephone Number Type <Officer Name>
Type <Officer Number>



INSTRUCTIONS FOR UTILIZATION AND FORECAST FORMS

Go To The Main Menu

>>>Please Read Thoroughly Before Completing Forms<<<

When to File:

Reporting carriers shall file utililization and forecast reports semi-annually on or before February 1 for the preceding 6 month reporting period ending on December 31, and on or before August 1 for the preceding 6 month reporting period ending on June 30. Reporting is mandatory.

PART 1 - UTILIZATION INSTRUCTIONS

Choose the appropriate utilization form from the "Main Menu" page by clicking on the appropriate button:

- Von-Rural Primary CarriersAll carriers report at 1000 block level per Rate Center
- U2 Rural Primary CarriersAll carriers report at NPA-NXX code level per Rate Center.
- Von-Rural Intermediate CarriersAll carriers report at 1000 block level per Rate Center
- U4 Rural Intermediate Carriers
 All carriers report at NPA-NXX code level per Rate Center.



Carriers that receive numbering resources both from the Numbering or Pooling Administrator and from another carrier, or that are rural carriers in some but not all areas, will need to complete more than one utilization form to account for all of their numbering resources.

Carrier Types:

Primary Carrier is defined as a carrier that receives numbers directly from the Numbering or Pooling Administrator. Forms U1 and U2 are used by these carriers to report number utilization.

Intermediate Carrier is defined as a carrier that receives numbers from another carrier. Forms U3 and U4 are used by these carriers to report number utilization.

Rural Carrier is defined in the Communications Act, 47 U.S.C.§153(37). Rural carriers must, in addition to completing the appropriate utilization and forecast forms, complete a Rural Status Certification Form (available from the "Main Menu").

Utilization Data:

NPA-NXX

Rural carriers completing forms U2 or U4 report utilization at the NXX level. For each NXX in which your company has numbering resources, enter the NPA-NXX and the quantity of **Assigned, Intermediate, Reserved, Aging and Administrative** numbers. Enter one line for each NXX below the Headers. Do not leave any blank lines between your entries.

NPA-NXX-X



Non rural carriers completing Forms U1 or U3 report utilization at the 1000 block level. For each NPA-NXX-X in which your company has numbering resources, enter the NPA-NXX-X and the quantity of **Assigned**, **Intermediate**, **Reserved**, **Aging and Administrative** numbers. Enter one line for each 1000 block below the Headers. Do not leave any blank lines between your entries.

LERG Rate Center Name and State

Both Rural and Non-Rural Carriers must also enter the name of each Rate Center in which your company has numbering resources as it appears in the LERG Table 8 under RC ABBREV. Rural Carriers must also enter the 2 character abbreviation of the state in which the Rate Center/NPA is located for which you are reporting.

Usage Categories

Each utilization form requires that numbers be reported in five categories as defined in FCC Order 00-104. A sixth category, "Available," is automatically calculated and no entry is required. The "Available" calculation is created when you click on the "Check the Data Before Submitting" button.

Assigned: Enter the quantity of Telephone Numbers (TNs) that are classified as "Assigned" for each identified NPA-NXX or NPA-NXX-X. Assigned numbers are defined as "numbers working in the Public Switched Telephone Network under an agreement such as a contract or tariff at the request of specific end users or customers for their use, or numbers not yet working but having a customer service order pending. Numbers that are not yet working and have a service order pending for more than five days shall not be classified as assigned numbers."

Intermediate: Enter the quantity of TNs that are classified as "Intermediate" for each identified NPA-NXX or NPA-NXX-X. Intermediate numbers are defined as "numbers that are made available for use by

FCC Form 502 January 2001

NXX or NPA-NXX-X. Intermediate numbers are defined as "numbers that are made available for use by another telecommunications carrier or non-carrier entity for the purpose of providing telecommunications service to an end user or customer." An exception to this requirement is numbers ported for the purpose of transferring an established customer's service to another service provider, in which case the numbers are classified as "Assigned" by the porting carrier and not counted by the receiving carrier.

For intermediate numbers provided by carriers to non-carrier entities, the providing carrier must report utilization for these numbers. Numbers assigned to end users by a non-carrier entity should be reported by the providing carrier as "Assigned." Any remaining numbers held by a non-carrier entity that are not assigned to end users shall be reported by the providing carrier as "Intermediate." The sum of numbers reported by the carrier for the non-carrier entity in these two categories should always equal the total of numbers held by the non-carrier entity.

Reserved: Enter the quantity of TNs that are classified as "Reserved" for each identified NPA-NXX or NPA-NXX-X. Reserved numbers are defined as "numbers that are held by service providers at the request of specific end users or customers for their future use". Numbers held for specific end users or customers for more than 45 days shall not be classified as reserved numbers.

Aging: Enter the quantity of TNs that are classified as "Aging" for each identified NPA-NXX or NPA-NXX-X. Aging numbers are defined as "disconnected numbers that are not available for assignment to another end user or customer for a specified period of time." Numbers previously assigned to residential

customers may be aged for no more than 90 days. Numbers previously assigned to business customers may be aged for no more than 365 days.

Administrative: Enter the quantity of TNs that are classified as "Administrative" for each identified NPA-NXX or NPA-NXX-X. Administrative numbers are defined as "numbers used by telecommunications carriers to perform internal administrative or operational functions necessary to maintain reasonable quality of service standards."

Donated to Pool: Enter an "X" if the NPA-NXX-X block has been donated to a pool.

Quantities of Numbers Received: Enter the total quantity of numbers received.

Notes/Assignee: Intermediate carriers - enter the name of the carrier from which you received numbers. Primary carriers - enter the name of the entity to which you gave numbers.

Completion

Confirm that the data requested above has been provided for all of the numbering resources which are allocated to your company then click on the "Check the Data Before Submitting" button. Formulas that automatically calculate the Available and Utilization values will be added to each row where data has been entered. Also, the data entered will be checked for format and to see that it is within valid ranges. Error/Check messages will be added on the right end of each row that should be checked and corrected before submitting the form to NANPA.

PART 2 - FORECAST INSTRUCTIONS

Choose the appropriate forecast form from the "Main Menu" page by clicking on the appropriate button:



F1a	Pooling Carriers - Initial
F1b	Pooling Carriers - Growth
F2a F2b	Non-Pooling Carriers in Pooling Areas - Initial Non-Pooling Carriers in Pooling Areas - Growth
F3a F3b	Carriers in Non-Pooling Areas - Initial Carriers in Non-Pooling Areas - Growth

Carriers that pool in some but not all areas in which they have numbering resources, or that have numbering resources in both pooling and non-pooling areas, need to complete more than one pair of forms to account for all of their numbering resources.

Carrier Types:

Pooling Carrier is defined as a carrier that donates to and receives numbers from a number pool. Forms F1a and F1b are used by these carriers to forecast number requirements.

Non Pooling Carrier in Pooling Areas is defined as a carrier that provides service in areas where there is number pooling, but does not donate to or receive numbers from the number pool. Forms F2a and F2b are used by these carriers to forecast number requirements.

Carrier in Non-pooling area is defined as a carrier that provides service in areas where there is no number pooling. Forms F3a and F3b are used by these carriers to forecast number requirements.

Numbering Resource Utilization/Forecast Report

Forecast Data:

Initial versus Growth

Initial numbering resources are the first numbering resources received by a carrier in a particular area. Growth numbering resources are additional numbering resources received by a carrier already established in a particular area.

NPA

Enter the NPA for which you are providing forecast data.

LERG Rate Center Name

Enter the name of each Rate Center name as it appears in the LERG Table 8 under RC ABBREV.

State

Enter the 2 character abbreviation of the State in which the NPA or Rate Center is located for which you are pro

Pooling Carriers

Enter the number of Initial and Growth 1000 blocks that your company will require for each applicable Rate Center for the next five years.

Non-Pooling Carriers in Pooling Areas

Enter the number of Initial and Growth NXX codes that your company will require for each applicable Rate Center for the next five years.

Carriers in Non-Pooling Areas

Enter the number of Initial and Growth NXX codes that your company will require for each applicable NPA for



North American Numbering Plan

Numbering Resource Utilization/Forecast Report
Enter the number of Initial and Growth NXX codes that your company will require for each applicable NPA for the next five years.

Completion

Confirm that the data requested above has been provided for all applicable states, NPAs and Rate Centers then click on the "Check the Data Before Submitting" button. A formula that automatically calculates the Total NXXs or 1K Blocks will be added to each row where data has been entered. Also, the data entered will be checked for format and to see that it is within valid ranges. Error/Check messages will be added on the right end of each row that should be checked and corrected before submitting the form to NANPA.

Submit Forms

Save this workbook to a file in an Excel® format (e.g. cocus.xls). Then send an e-mail to NANPA at cocus@neustar.com with the file you saved attached to the e-mail. If you are submitting the informtion via fax or EFT (Electronic File Transfer), please vist the NANPA website at http://www.nanpa.com for additional information. For additional questions or instructions contact NANPA at 1-202-533-2654.

> Go To The Main Menu





COMPANY INFORMATION

Please enter your company information below.

Parent OCN refers to the OCN of the reporting carrier's parent company located within the applicable state. If the reporting carrier has more than one parent company in a particular state (e.g., if the reporting carrier is a subsidiary of company A, which in turn is a subsidiary of company B, so that both companies A and B could be deemed the reporting carrier's "parent"), the reporting carrier should report the OCN of the highest parent company (in this example, the appropriate parent would be Company B).

Parent Company Name	WorldCom INC	Parent Company OCN(s)
Service Provider Name	WorldCom INC	Service Provider OCN
Company Address	2250 Lakeside Blvd	SP Service Type
Address 2	<address 2=""></address>	
City	Richardson	All Changes to Parent Company Name, Service Provider
State	TX	Name, Address, Contact Information, OCN(s) and Service
Zip	75082	Type must be made on this page.
Contact Name	Godfrey Chisanga	
Contact Tel #	973-656-1391	
Fax #:	973-656-1499	
E-mail	godfrey.chisanga@wcom.com	

If you are a Rural Telephone Company as defined in the Communications Act, 47 U.S.C. § 153(37), click on the "Rural Certification Form" button below.

	١
Rural Certification Form	Ì
	,

To proceed, click on the "Main Menu" button below which will take you to detailed instructions, the utilization forms and the forecast forms. Press "Gen Instructions" to return to the previous page.

,	
Gen Instructions	Main Menu >



North American Numbering Plan

Numbering Resource Utilization/Forecast Report

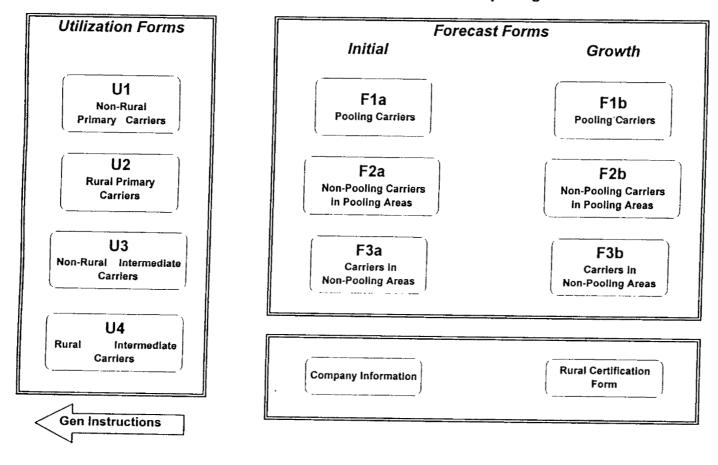
MAIN MENU

FCC Form 502

Instructions

Version Date: 1/8/01

>>>Please Read Detailed Instructions Before Completing Forms<<<





Form U1 - UTILIZATION REPORTING FORM (FOR NON-RURAL PRIMARY CARRIERS) >>> Please See The Instructions Before Completing This Form <<<

Check this box if the data on this form replaces the data on a previously submitted form.

Go To The Main Menu

Check the Data **Before Submitting**

Parent Company Name	WorldCom INC					
Service Provider Name	WorldCom INC 2250 Lakeside Blvd <address 2=""></address>					
Company Address						
Address 2						
City	Richardson					
State	TX					
Zip	75082					
Contact Name	Godfrey Chisanga					
Contact Tel #	973-656-1391					
Fax #:	973-656-1499					
E-mail	godfrey.chisanga@wcom.com					

Parent Company OCN(s)	
Service Provider OCN	
SP Service Type	

All Changes to Parent Company Name, Service Provider Name, Address, Contact Information, OCN(s) and Service Type must be made on the Company Info page.

				Nu	mberin	g Resc	ource l	Jtilizat	ion For Each 1K Block			
NPA-NXX	×	Rate Center Abbreviation	Assigned	Inter- mediate	Reserved	Aging	Admın	Donated to Pool?	Notes/ Assignee	Available	Utilization	Errors/Messages

WINDLAND HALL

שטויו וטבאוןAL

Form U2 - UTILIZATION REPORTING FORM (FOR RURAL PRIMARY CARRIERS)

>>> Please See The Instructions Before Completing This Form <<<

Check this box if the data on this form replaces the data on a previously submitted form.

Go To The

Check the Data

Go To The Main Menu

ſ	Check the Data	l
(Before Submitting	

WorldCom INC				
WorldCom INC				
2250 Lakeside Blvd				
<address 2=""></address>				
Richardson				
TX ####				
973-656-1391				
973-656-1499				
godfrey.chisanga@wcom.co				

Parent Company OCN(s)		
Service Provider OCN		
SP Service Type	0/41-	

All Changes to Parent Company Name, Service Provider Name, Address, Contact Information, OCN(s) and Service Type must be made on the Company Info page.

Numbering Resource Utilization For Each NXX										
1 1	State State Abbr.	Inter- mediate	Reserved	Admin Donated to Pool?	Notes/ Assignee	Available	Utilization	Епогs/Messages		

UNIVERSE IN LIVE IN I AL



Form U3 - UTILIZATION REPORTING FORM (FOR NON-RURAL INTERMEDIATE CARRIERS)

>>> Please See The Instructions Before Completing This Form <<<

	Go To The Main Menu	Check the Data Before Submitting			
Parent Company Name	WorldCom INC	Parent Company OCN(s)			
Service Provider Name	WorldCom INC	Service Provider OCN			
Company Address	2250 Lakeside Blvd	SP Service Type			
Address 2	<address 2=""></address>				
City	Richardson	All Changes to Parent Company Name, Service Provider Name, Address, Contact			
State	TX	Information, OCN(s) and Service Type must be made on the Company Info page			
Zip	####	The page.			
ontact Name	Godfrey Chisanga	-			
ontact Tel #	973-656-1391	- 			
ax #:	973-656-1499	┦ ∥			
-mail	godfrey.chisanga@wcom.c	COM			

		Nun	mbering Resou	urce Utilization For Each 1K Bloc	k
NPA-NXX X	Rate Center Abbreviation	Assigned Inter- mediate	Reserved Aging	Admin Numbers Received Notes/ Assignee	Available Utilization Errors/Messages

WINDLINIAL



Form U4 - UTILIZATION REPORTING FORM (FOR RURAL INTERMEDIATE CARRIERS)

	Go To The	e	data on	this fo	rm rep	laces the data on a previou	sly submitte Check the Before Sub	e Data	
Parent Company Name	WorldCom II	VC			Parer	nt Company OCN(s)			······································
Service Provider Name	WorldCom II	4C			Servi	ce Provider OCN	4		
Company Address	2250 Lakesi	de Blvd			SP S	ervice Type			
Address 2	<address 2=""></address>	•							
City	Richardson				All Ci	anges to Parent Compa	ny Name,	Service Provider N	ame, Address, Contact
State	TX	TX			Information, OCN(s) and Service Type must be made on the Company Info page.				
Zip	####					, , ,	• •		. , , ,
Contact Name	Godfrey Chis	sanga							
Contact Tel #	973-656-139	1							
Fax #:	973-656-149	9							
E-mail	godfrey.chisa	anga@v	vcom co	om '					
		Numbe	ring Re	sourc	e Utili:	ration For Each NXX			
	1 1	1 1	- 1					ا ہا	

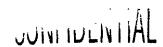
				Nu	ımberi	ing Res	ourc	e Utili	ration For Each NXX			
NPA-NXX	Rate Center Abbreviation	State Abbr.	Assigned	nter- mediate	Reserved	Aging	Admin	Numbers Received	Notes/ Assignee	Available	Utilization	Eπors/Messages

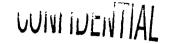




Form F-1a - FORECAST REPORTING FORM (FOR POOLING CARRIERS) (INITIAL THOUSAND BLOCKS)

		Go To The Main Menu	1	o To Grow		1	ck the Dat e Submitt	
Parent	Company Name	WorldCom INC		7	Parent Com	pany OCN	(s) !	
Service	Provider Name	WorldCom INC		7	Service Pro	vider OCN	1	
Compa	ny Address	2250 Lakeside Blvd		7	SP Service	Туре		
Addres	s 2	<address 2=""></address>		7				
City		Richardson		1	All Changes	to Parent	Company	/ Name, Service Provider Name, Add
State		TX		1	_			d Service Type must be made on the
Zip		75082		1	Company In	fo page.	` ,	••
Contact	t Name	Godfrey Chisanga		1	1 ' '			
Contact	t Tel #	973-656-1391		1	ĺ			
Fax #:		973-656-1499		1				
E-mall		godfrey.chisanga@v	vcom.com	1 '				
		Pooling Area Forecast	in 1K Block	s Per Rate	Center, Per Y	'ear (Initial	I 1K Blocks	s)
•	Rate Center		<u> </u>				Total 1K	
NPA	Abbreviation	State Abbr Year	1 Year 2	Year 3	Year 4	Year 5	Blocks E	rrors/Messages
- 10.4	CRate Control							





Form F-1b - FORECAST REPORTING FORM (FOR POOLING CARRIERS) (GROWTH THOUSAND BLOCKS)

		00.01.00	Form F-1a (Check the Data Before Submitting)
Parent	Company Name	WorldCom INC	Parent Company OCN(s)
Service	e Provider Name	WorldCom INC	Service Provider OCN
Company Address 2250 Lakeside Blvd			SP Service Type
Addres	s 2	<address 2=""></address>	
City		Richardson	All Changes to Parent Company Name, Service Provider Name, Address,
State		TX	Contact information, OCN(s) and Service Type must be made on the
Zip		75082	Company Info page.
Contac	t Name	Godfrey Chisanga	
Contac	t Tel#	973-656-1391	
Fax #:		973-656-1499	
E-mail		godfrey.chisanga@wcom.com	
	In. C.	Pooling Area Forecast In 1K Blocks Per I	Rate Center, Per Year (Growth 1K Blocks)
NPA	Rate Center Abbreviation	State Abbr. Year 1 Year 2	Total 1K 'ear 3 Year 4 Year 5 Blocks Errors/Messages





Form F-2a - FORECAST REPORTING FORM (FOR NON-POOLING CARRIERS IN POOLING AREAS) (INITIAL CODES)

		33.01.10	o To Growth cast Form F-2b Check the Data Before Submitting
Parent	Company Name	WorldCom INC	Parent Company OCN(s)
Service	Provider Name	WorldCom INC	Service Provider OCN
Compa	ny Address	2250 Lakeside Blvd	SP Service Type
Addres	s 2	<address 2=""></address>	
City		Richardson	All Changes to Parent Company Name, Service Provider Name, Address
State		TX	Contact Information, OCN(s) and Service Type must be made on the
		75082	Company Info page.
Zip		. 0002	
	t Name	Godfrey Chisanga	
Zip Contac Contac			
Contac		Godfrey Chisanga	
Contac Contac		Godfrey Chisanga 973-656-1391	
Contac Contac Fax #:		Godfrey Chisanga 973-656-1391 973-656-1499	
Contac Contac Fax #:		Godfrey Chisanga 973-656-1391 973-656-1499 godfrey.chisanga@wcom.com	Per Rate Center, Per Year (Initial Codes)
Contac Contac Fax #:		Godfrey Chisanga 973-656-1391 973-656-1499 godfrey.chisanga@wcom.com	





Form F-2b - FORECAST REPORTING FORM (FOR NON-POOLING CARRIERS IN POOLING AREAS) (GROWTH CODES)

		1 00 10 1110	cast Form F-2a Check the Data Before Submitting
Parent	Company Name	WorldCom INC	Parent Company OCN(s)
Service	Provider Name	WorldCom INC	Service Provider OCN
Company Address 2250 Lakeside Blvd		2250 Lakeside Blvd	SP Service Type
Addres	s 2	<address 2=""></address>	
City		Richardson	All Changes to Parent Company Name, Service Provider Name, Address
State		TX	Contact Information, OCN(s) and Service Type must be made on the
Zip .		75082	Company Info page.
ontac	t Name	Godfrey Chisanga	
ontac	t Tel #	973-656-1391	
ax #:		973-656-1499	
-mall		godfrey.chisanga@wcom.com	
		Forecast Reported In NXX(s)	er Rate Center, Per Year (Growth Codes)
	Rate Center		Total
NPA	Abbreviation	State Abbr. Year 1 Year 2	Year 3 Year 4 Year 5 NXX(s) Errors/Messages



CONFIDENTIAL

Form F-3a - FORECAST REPORTING FORM (FOR CARRIERS IN NON-POOLING AREAS) (INITIAL CODES)

	Go To The Main Menu	Go To Growth Check the Data recast Form F-3b Before Submitting
Parent Company Name	WorldCom INC	Parent Company OCN(s)
Service Provider Name	WorldCom INC	Service Provider OCN
Company Address	2250 Lakeside Blvd	SP Service Type
Address 2	<address 2=""></address>	
City	Richardson	All Changes to Parent Company Name, Service Provider Name, Address
State	TX	Contact information, OCN(s) and Service Type must be made on the
Zip	75082	Company Info page.
Contact Name	Godfrey Chisanga	
Contact Tel #	973-656-1391	7
Fax #:	973-656-1499	7
E-mail	godfrey.chisanga@wcom.co	

NPA State Abbr. Year 1 Year 2 Year 3 Year 4 Year 5 NXX(s) Errors/Messages		Fore	ecast Repo	rted in NXX	(s) Per NF	A, Per Yea	r (Initial C	odes)	
NPA State Abbr. Year 1 Year 2 Year 3 Year 4 Year 5 NXX(s) Errors/Messages								Tota	
	NPA	State Abbr.	Year 1	Year 2	Year 3	Year 4	Year 5	NXX(s)	Errors/Messages





Form F-3b - FORECAST REPORTING FORM (FOR CARRIERS IN NON-POOLING AREAS) (GROWTH CODES)

	Go To The Go To Main Menu Forecast F	
Parent Company Name	WorldCom INC	Parent Company OCN(s)
Service Provider Name	WorldCom INC	Service Provider OCN
Company Address	2250 Lakeside Blvd	SP Service Type
Address 2	<address 2=""></address>	
City	Richardson	All Changes to Parent Company Name, Service Provider Name, Address
State	TX	Contact information, OCN(s) and Service Type must be made on the
Zip	75082	Company Info page.
Contact Name	Godfrey Chisanga	
Contact Tel #	973-656-1391	<u> </u>
Fax #:	973-656-1499	
E-mail	godfrey.chisanga@wcom.com	
	Forecast Reported In NXX(s) Per	r NPA, Per Year (Growth Codes)
NPA	State Abbr. Year 1 Year 2 Year	Total ear 3 Year 4 Year 5 NXX(s) Errors/Messages





RURAL CERTIFICATION FORM

>>> Please See The Instructions Before Completing This Form <<<

This form must be completed by an officer of the reporting company

Go To The Main Menu Go To The Company Information Form

I, <Officer Name>,
CAP or CLEC
OCN =

certify that WorldCom INC

operating as a

is a "Rural telephone company" as defined in the Communications Act, 47 U.S.C. § 153(37).

Electronic Signature Telephone Number Type <Officer Name>
Type <Officer Number>



INSTRUCTIONS FOR UTILIZATION AND FORECAST FORMS

Go To The Main Menu

>>>Please Read Thoroughly Before Completing Forms<<<

When to File:

Reporting carriers shall file utililization and forecast reports semi-annually on or before February 1 for the preceding 6 month reporting period ending on December 31, and on or before August 1 for the preceding 6 month reporting period ending on June 30. Reporting is mandatory.

PART 1 - UTILIZATION INSTRUCTIONS

Choose the appropriate utilization form from the "Main Menu" page by clicking on the appropriate button:

- V1 Non-Rural Primary CarriersAll carriers report at 1000 block level per Rate Center
- U2 Rural Primary CarriersAll carriers report at NPA-NXX code level per Rate Center.
- Von-Rural Intermediate CarriersAll carriers report at 1000 block level per Rate Center
- U4 Rural Intermediate Carriers
 All carriers report at NPA-NXX code level per Rate Center.

Carriers that receive numbering resources both from the Numbering or Pooling Administrator and from another carrier, or that are rural carriers in some but not all areas, will need to complete more than one utilization form to account for all of their numbering resources.

Carrier Types:

Primary Carrier is defined as a carrier that receives numbers directly from the Numbering or Pooling Administrator. Forms U1 and U2 are used by these carriers to report number utilization.

Intermediate Carrier is defined as a carrier that receives numbers from another carrier. Forms U3 and U4 are used by these carriers to report number utilization.

Rural Carrier is defined in the Communications Act, 47 U.S.C.§153(37). Rural carriers must, in addition to completing the appropriate utilization and forecast forms, complete a Rural Status Certification Form (available from the "Main Menu").

Utilization Data:

NPA-NXX

Rural carriers completing forms U2 or U4 report utilization at the NXX level. For each NXX in which your company has numbering resources, enter the NPA-NXX and the quantity of **Assigned, Intermediate, Reserved, Aging and Administrative** numbers. Enter one line for each NXX below the Headers. Do not leave any blank lines between your entries.

NPA-NXX-X

Non rural carriers completing Forms U1 or U3 report utilization at the 1000 block level. For each NPA-NXX-X in which your company has numbering resources, enter the NPA-NXX-X and the quantity of **Assigned**, **Intermediate**, **Reserved**, **Aging and Administrative** numbers. Enter one line for each 1000 block below the Headers. Do not leave any blank lines between your entries.

LERG Rate Center Name and State

Both Rural and Non-Rural Carriers must also enter the name of each Rate Center in which your company has numbering resources as it appears in the LERG Table 8 under RC ABBREV. Rural Carriers must also enter the 2 character abbreviation of the state in which the Rate Center/NPA is located for which you are reporting.

Usage Categories

Each utilization form requires that numbers be reported in five categories as defined in FCC Order 00-104. A sixth category, "Available," is automatically calculated and no entry is required. The "Available" calculation is created when you click on the "Check the Data Before Submitting" button.

Assigned: Enter the quantity of Telephone Numbers (TNs) that are classified as "Assigned" for each identified NPA-NXX or NPA-NXX-X. Assigned numbers are defined as "numbers working in the Public Switched Telephone Network under an agreement such as a contract or tariff at the request of specific end users or customers for their use, or numbers not yet working but having a customer service order pending. Numbers that are not yet working and have a service order pending for more than five days shall not be classified as assigned numbers."

Intermediate: Enter the quantity of TNs that are classified as "Intermediate" for each identified NPA-NXX or NPA-NXX-X. Intermediate numbers are defined as "numbers that are made available for use by

NXX or NPA-NXX-X. Intermediate numbers are defined as "numbers that are made available for use by another telecommunications carrier or non-carrier entity for the purpose of providing telecommunications service to an end user or customer." An exception to this requirement is numbers ported for the purpose of transferring an established customer's service to another service provider, in which case the numbers are classified as "Assigned" by the porting carrier and not counted by the receiving carrier.

For intermediate numbers provided by carriers to non-carrier entities, the providing carrier must report utilization for these numbers. Numbers assigned to end users by a non-carrier entity should be reported by the providing carrier as "Assigned." Any remaining numbers held by a non-carrier entity that are not assigned to end users shall be reported by the providing carrier as "Intermediate." The sum of numbers reported by the carrier for the non-carrier entity in these two categories should always equal the total of numbers held by the non-carrier entity.

Reserved: Enter the quantity of TNs that are classified as "Reserved" for each identified NPA-NXX or NPA-NXX-X. Reserved numbers are defined as "numbers that are held by service providers at the request of specific end users or customers for their future use". Numbers held for specific end users or customers for more than 45 days shall not be classified as reserved numbers.

Aging: Enter the quantity of TNs that are classified as "Aging" for each identified NPA-NXX or NPA-NXX-X. Aging numbers are defined as "disconnected numbers that are not available for assignment to another end user or customer for a specified period of time." Numbers previously assigned to residential

customers may be aged for no more than 90 days. Numbers previously assigned to business customers may be aged for no more than 365 days.

Administrative: Enter the quantity of TNs that are classified as "Administrative" for each identified NPA-NXX or NPA-NXX-X. Administrative numbers are defined as "numbers used by telecommunications carriers to perform internal administrative or operational functions necessary to maintain reasonable quality of service standards."

Donated to Pool: Enter an "X" if the NPA-NXX-X block has been donated to a pool.

Quantities of Numbers Received: Enter the total quantity of numbers received.

Notes/Assignee: Intermediate carriers - enter the name of the carrier from which you received numbers. Primary carriers - enter the name of the entity to which you gave numbers.

Completion

Confirm that the data requested above has been provided for all of the numbering resources which are allocated to your company then click on the "Check the Data Before Submitting" button. Formulas that automatically calculate the Available and Utilization values will be added to each row where data has been entered. Also, the data entered will be checked for format and to see that it is within valid ranges. Error/Check messages will be added on the right end of each row that should be checked and corrected before submitting the form to NANPA.

PART 2 - FORECAST INSTRUCTIONS

Choose the appropriate forecast form from the "Main Menu" page by clicking on the appropriate button:

F1a Pooling Carriers - Initial
 F1b Pooling Carriers - Growth
 F2a Non-Pooling Carriers in Pooling Areas - Initial
 F2b Non-Pooling Carriers in Pooling Areas - Growth
 F3a Carriers in Non-Pooling Areas - Initial
 F3b Carriers in Non-Pooling Areas - Growth

Carriers that pool in some but not all areas in which they have numbering resources, or that have numbering resources in both pooling and non-pooling areas, need to complete more than one pair of forms to account for all of their numbering resources.

Carrier Types:

Pooling Carrier is defined as a carrier that donates to and receives numbers from a number pool. Forms F1a and F1b are used by these carriers to forecast number requirements.

Non Pooling Carrier in Pooling Areas is defined as a carrier that provides service in areas where there is number pooling, but does not donate to or receive numbers from the number pool. Forms F2a and F2b are used by these carriers to forecast number requirements.

Carrier in Non-pooling area is defined as a carrier that provides service in areas where there is no number pooling. Forms F3a and F3b are used by these carriers to forecast number requirements.

Forecast Data:

Initial versus Growth

Initial numbering resources are the first numbering resources received by a carrier in a particular area. Growth numbering resources are additional numbering resources received by a carrier already established in a particular area.

NPA

Enter the NPA for which you are providing forecast data.

LERG Rate Center Name

Enter the name of each Rate Center name as it appears in the LERG Table 8 under RC ABBREV.

State

Enter the 2 character abbreviation of the State in which the NPA or Rate Center is located for which you are pro

Pooling Carriers

Enter the number of Initial and Growth 1000 blocks that your company will require for each applicable Rate Center for the next five years.

Non-Pooling Carriers in Pooling Areas

Enter the number of Initial and Growth NXX codes that your company will require for each applicable Rate Center for the next five years.

Carriers in Non-Pooling Areas

Enter the number of Initial and Growth NXX codes that your company will require for each applicable NPA for

Numbering Resource Utilization/Forecast Report

Enter the number of Initial and Growth NXX codes that your company will require for each applicable NPA for the next five years.

Completion

Confirm that the data requested above has been provided for all applicable states, NPAs and Rate Centers then click on the "Check the Data Before Submitting" button. A formula that automatically calculates the Total NXXs or 1K Blocks will be added to each row where data has been entered. Also, the data entered will be checked for format and to see that it is within valid ranges. Error/Check messages will be added on the right end of each row that should be checked and corrected before submitting the form to NANPA.

Submit Forms

Save this workbook to a file in an Excel® format (e.g. cocus.xls). Then send an e-mail to NANPA at cocus@neustar.com with the file you saved attached to the e-mail. If you are submitting the information via fax or EFT (Electronic File Transfer), please vist the NANPA website at http://www.nanpa.com for additional information. For additional questions or instructions contact NANPA at 1-202-533-2654.

Go To The Main Menu