ORIGINAL

CLASS B WATER AND/OR WASTEWATER UTILITIES

ADDITIONAL ENGINEERING INFORMATION


Revised and Additional Information

Docket No. 040450-WS

OF

Company: Indiantown Company, Inc.

Exact Legal Name of Utility





FOR THE

Test Year Ended: December 31, 2003

DOCUMENT NUMBER-DATE

Revised

v.A

INDIANTOWN COMPANY, INC.

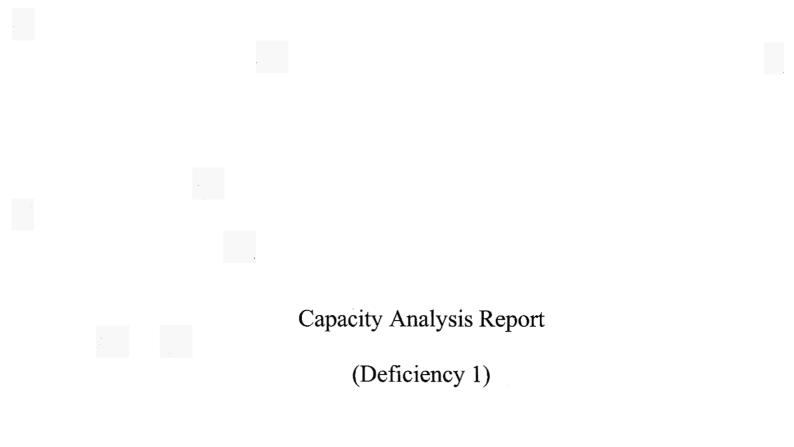
INDEX

1. Capacity Analysis Report (Deficiency 1)

•

- 2. Water Use Permit South Florida Water Management District (Deficiency 2)
- 3. List of Chemical Used, Unit Cost, and Dosage Rates (Deficiency 6)
- 4. Most Recent Sanitary Survey and Inspection Reports (Deficiency 7)
- 5. List of Field Employees, Duties, and Allocations (Deficiency 8)
- 6. List of Vehicles and Basis of Allocation to the Utility (Deficiency 9)
- 7. South Florida Water Management District Pumpage Reports December 2002 through December 2003 (New Information)

• •



.

•

r*-%

.

.]

.....

CAPACITY ANALYSIS REPORT

for

THE INDIANTOWN COMPANY WASTEWATER TREATMENT PLANT

MARTIN COUNTY, FLORIDA

October 2003

Prepared for:



The Indiantown Company

FDEP/GMS Identification Number FDEP Permit Number NPDES Permit Number FDEP Permit Expiration Date Field Evaluation Date #5143P03291 FL0029939-003-DWI (No NPDES Permit) January 11, 2004 August 27, 2003

Prepared by:



3550 SW Corporate Parkway Palm City, Florida 34990 (772) 286-3883 LBFH #959

TABLE OF CONTENTS

| PAGE |
|---|
| CERTIFICATIONS |
| INTRODUCTION |
| EXISTING CONDITIONS |
| Permitted Capacity |
| Monthly Average Daily Flows, Three-month Average Daily Flows, and Annual Average Daily Flows |
| Seasonal Variations in Flow |
| Compliance with Permit Requirements |
| FUTURE CONDITIONS |
| Population Growth |
| SUMMARY AND CONCLUSIONS |

LIST OF TABLES

| Table 1 - | Historical Flow Data for Indiantown Wastewater Treatment Plant |
|------------|--|
| Table 2 - | Three Month Maximum Average Daily Flows to Annual Average |
| Table 3 - | Summary of Indiantown and Martin County Population Forecasts10 |
| | LIST OF FIGURES |
| Figure 1 - | Vicinity Map |
| Figure 2 - | Project Location Map4 |
| Figure 3 - | Average Daily Flow and Three Month Average |

1

OCTOBER 2003 LBFH #97-0592WW (WWTP)

*

CAPACITY ANALYSIS REPORT INDIANTOWN WWTP

CERTIFICATIONS

1. Permittee Certification

The undersigned delegated representative of <u>Indiantown Company</u> certifies that he has read this Capacity Analysis Report and is fully aware of and intends to comply with the recommendations and schedules included in the report.

Permittee: Indiantown Company

| Address | : <u>P.O. Box 397</u> |
|---------|---|
| | Indiantown, FL 34956 |
| Phone: | (772) 597-3113 |
| | ed Representative: Leff Leslie RMBST JA |
| | Vice President |
| Signatu | re: Rundah Date: 1-20-04 |

2. Engineer Certification

The undersigned professional engineer certifies that the information contained in this Report is true and correct to the best of his knowledge, that the Report was prepared in accordance with sound engineering principals, and that he discussed the recommendations and schedules with the permittee's delegated representative.

| Name: Scott A. Eckler, P.E. Florida Registration No. 43275 | |
|---|---|
| Company Name: LBFH, Inc. | |
| Company Address: 3550 SW Corporate Parkway | |
| Palm Ćity, Florida 34990 | |
| Phone: (772) 2.86-3883 | |
| Signature: Date: | |
| Scott A. Eckler, P.E. No. 43275 | |
| FEB 2 7 2004 | |
| OCTOBER 2003 LBFH #97-0392WW (WWTP) 3550 S.W. Corporate Parkway Palm City, FL 34990 | |
| - 1 am oity, FL 34990 | - |
| | |

INTRODUCTION

This report is an update to the Capacity Analysis Report prepared by LBFH, Inc. dated August 1998.

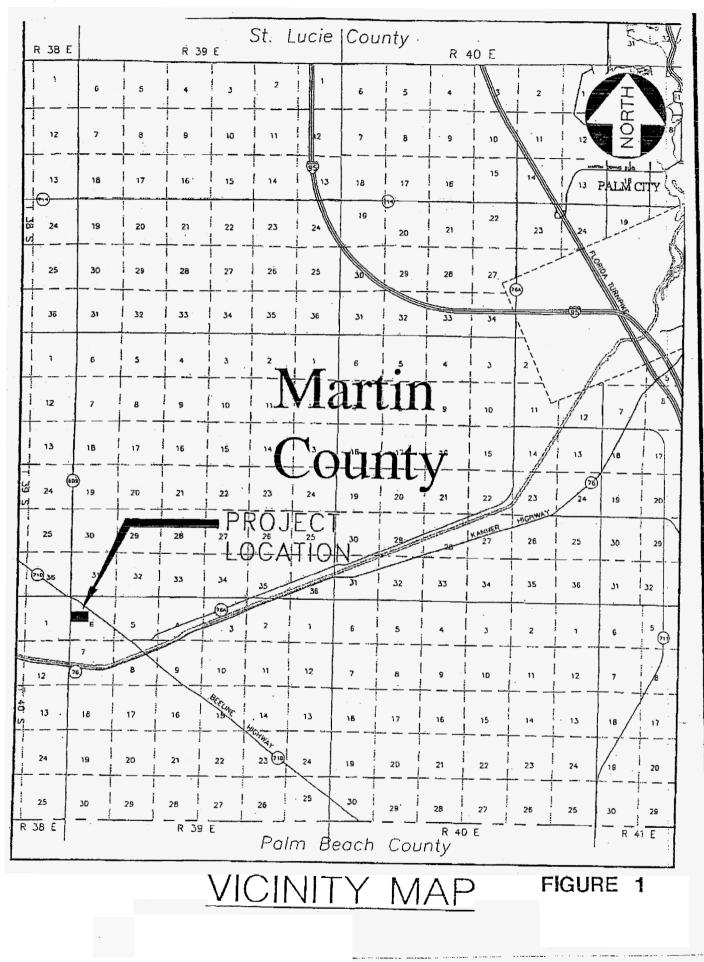
The Indiantown Wastewater Treatment Plant (WWTP) is located in the western portion of Martin County, as shown in Figures 1 and 2. The facility was originally constructed in 1982 and is owned and operated by the Indiantown Company.

The original WWTP is a pre-engineered wastewater treatment plant manufactured by DAVCO. It is rated at 1.0 million gallons per day (MGD), however the permitted capacity is limited to 0.75-MGD Three-Month Average Daily Flow (TMADF) by the available effluent disposal capacity.

Treatment units include a manually cleaned influent bar screen; an equalization basin; a contact tank; a reaeration tank; a secondary clarifier; a chlorine contact tank with disinfection provided by gas chlorination; and an aerobic residual digester. The facility utilizes restricted public access slow-rate land application and rapid infiltration basins as the means of effluent disposal. Effluent is filtered prior to discharge to seven on site percolation ponds (10 acres) and two off site percolation ponds (4 acres). A former citrus grove (25 acres) has been converted to a nursery operation. There are three emergency/wet weather overflow lines from the on-site percolation ponds to the Rowland Canal which discharges to St. Lucie Waterway and two emergency overflow lines from the off site percolation ponds to an unnamed drainage ditch which also discharges to the St. Lucie Waterway. A thorough description of the plant and treatment processes is provided in the O&M Performance Report, submitted concurrently with the Capacity Analysis Report

2

OCTOBER 2003 1.BFH #97-0392WW (WWTP) CAPACITY ANALYSIS REPORT INDIANTOWN WWTP





Oct 06 04 09:34a

p.7

EXISTING CONDITIONS

Permitted Capacity

The rated capacity of the Indiantown Wastewater Treatment Plant (WWTP) is 1.0 mgd. However, due to limited effluent disposal capacity, the permitted capacity is 0.75 mgd, based on the threemonth average daily flow (3MADF).

Monthly Average Daily Flows, Three-Month Average Daily Flows and Annual Average Daily Flows

Monthly average daily flows, three-month average daily flows and annual average daily flows are summarized in Table 1. Table 1 was prepared with data obtained from the Monthly Operating Reports for the Indiantown WWTP for the period beginning January 1998 and ending June 2003. The year-end annual average daily flow (AADF) between January 1998 through June 2003 ranged from a low of 0.428 mgd in 1999 to a high of 0.518 mgd in 2003. Average daily flow over the past five years is 0.469 mgd. The highest three-month maximum average daily flow (3MMADF) occurring during this period was in September 2002, with a value of 0.640 mgd. Monthly average daily flows and three-month maximum average daily flows for 1998 through 2003 are shown graphically in Figure 3.

5

ł

CAPACITY ANALYSIS REPORT INDIANTOWN WWTP

| Т | 'A | B | L | Æ | 1 |
|---|----|---|---|---|---|
|---|----|---|---|---|---|



Historical Flows for INDIANTOWN WASTEWATER TREATMENT PLANT

| | | Report Mode | | | | | | • • • • • • • • • • • • • • • • • • • | | | | | | | | Ann. Av |
|---|------|--------------|-------|-------|-------|-------|-------|---------------------------------------|---------|-------|-------|---------|-------|-------|-------|-----------|
| - | YEAR | | Jan | Feb | | | | | <u></u> | | | <u></u> | | | | Daily Flo |
| 1 | 1998 | Monthly | 0.445 | 0.533 | 0.528 | 0.413 | 0.375 | 0.367 | 0.382 | 0.384 | 0.473 | 0.426 | 0.513 | 0.406 | 0.502 | 0.437 |
| | | 3 Month Avg. | 0.425 | 0.469 | 0.502 | 0.491 | 0.439 | 0.385 | 0.375 | 0.378 | 0.413 | 0.428 | 0.471 | 0.448 | 0.302 | 0.457 |
| | 1999 | Monthly | 0.422 | 0.333 | 0.355 | 0.394 | 0.391 | 0.420 | 0.406 | 0.410 | 0.470 | 0.609 | 0.499 | 0.431 | | 0.428 |
| | 1777 | 3 Month Avg. | 0.447 | 0.417 | 0.394 | 0.361 | 0.380 | 0.402 | 0.406 | 0.412 | 0.429 | 0.496 | 0.526 | 0.513 | | 0.420 |
| | 2000 | Monthly | 0.408 | 0.397 | 0.411 | 0.451 | 0.399 | 0.413 | 0.487 | 0.472 | 0.452 | 0.433 | 0.412 | 0.408 | 0.470 | 0.420 |
| | 2000 | 3 Month Avg. | 0.446 | 0.412 | 0.405 | 0.420 | 0.420 | 0.421 | 0.433 | 0.457 | 0.470 | 0.452 | 0.432 | 0,418 | 0.470 | 0.429 |
| | 2001 | Monthly | 0.404 | 0.401 | 0.419 | 0.390 | 0.397 | 0.476 | 0.517 | 0.627 | 0.715 | 0.549 | 0.527 | 0.443 | 0.630 | 0.450 |
| | 2001 | 3 Month Avg. | 0.408 | 0.404 | 0.408 | 0.403 | 0.402 | 0.421 | 0.463 | 0.540 | 0.620 | | | 0.506 | 0.630 | 0.489 |
| | | Monthly | 0.428 | 0.483 | 0.466 | 0.455 | 0.449 | 0.512 | 0.697 | 0.651 | 0.572 | 0.482 | 0.469 | 0.465 | | |
| | 2002 | 3 Month Avg. | 0.466 | 0,451 | 0.459 | 0.468 | 0.457 | 0.472 | 0.553 | 0.620 | 0.640 | 0.568 | 0.508 | 0.472 | 0.640 | 0.511 |
| | | Monthly | 0.483 | 0.480 | 0.534 | 0.518 | 0.509 | 0.585 | | | | | | | | |
| | 2003 | 3 Month Avg. | | 0.476 | 0.499 | 0.511 | 0.520 | 0.537 | | | | | | | 0.537 | 0.518 |

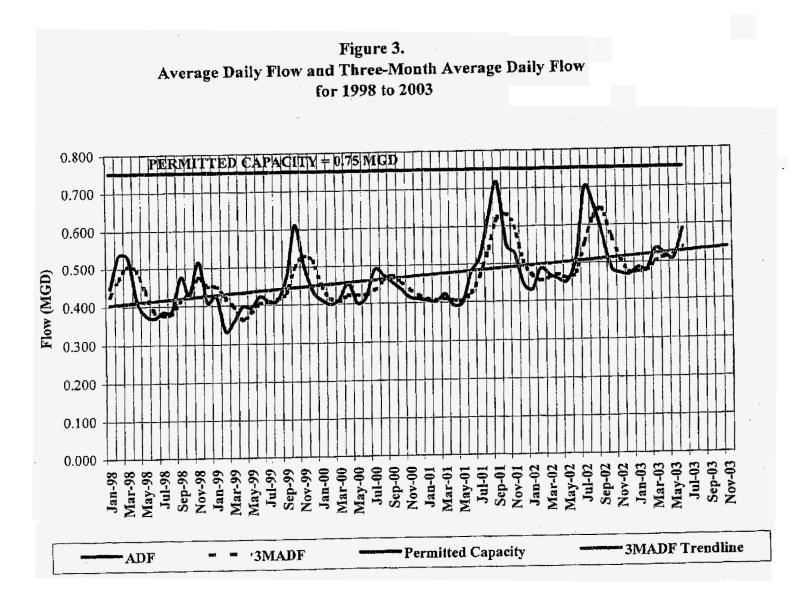
ĿQ.

P.9

CAPACITY ANALYSIS REPORT INDIANTOWN WWTP

QCTOBER 2003 LBFH #97-0392WW (WWTP)

the second s



1

Seasonal Variations in Flow

Flows to this facility are not subject to significant seasonal variations. The annual 3MMADF, the month that it was recorded, and the ratio of 3MMADF to AADF (for each year AADF) are shown in Table 3 for the past 6 years.

 Table 2. Three-Month Maximum Average Daily Flows (3MMADF) to Annual Average Daily

 Flow (AADF) Ratios

| Vaar | 3MMADF | 3MMADF/AADF | Month |
|-------------|--------|-------------|--------------|
| | | Kano | ACCO, and |
| 1998 | 0.502 | 1.15 | March |
| 1999 | 0.526 | 1.23 | November |
| 2000 | 0.470 | 1.10 | September |
| 2001 | 0.630 | 1.29 | October |
| 2002 | 0.640 | 1.25 | September |
| 2003 | 0.537 | 1.04 | June |
| 6-Year Avg. | 0.551 | 1.18 | January-June |

Compliance with Permit Requirements

Review of the six-year summary of Monthly Operating Reports (MOR's) obtained from the operator show that this facility has remained in compliance with the effluent limitations listed in the permit. The facility has been in compliance since 1998. Chlorine residual, fecal coliform, BOD, TSS, nitrate, and pH levels have never been in violation of the permit limitations during the six-year period.

OCTOBER 2003 LBFH #97-0392WW (WWTP)

CAPACITY ANALYSIS REPORT INDIANTOWN WWTP

8

FUTURE CONDITIONS

Population Growth

The Martin County Growth Management Department has made population growth forecasts for the Indiantown planning area (PA). The Indiantown planning area is an analysis zone that includes the Indiantown primary service district, secondary service district and some vacant land in and around Indiantown including the existing Indiantown water and sewer boundaries. Specific PA boundaries are included in the latest Martin County Comprehensive Growth Management Plan.

A population technical bulletin issued in March 1998, forecasts Indiantown PA growth at approximately 0.2% to 0.3% per year. This is relatively flat compared to growth forecasts for the entire County 1.7% to 2.0% per year. Table 3 presents a comparison of Indiantown PA and Martin County growth forecasts. By the year 2010 Indiantown is expected to have grown less than 4% from its 1997 population while Martin County as a whole is expected to have grown over 29%.

At this time there are no recommendations for expansion of this facility. The service population is relatively fixed and the WWTP can treat the flows generated by this population and all anticipated population increases. Expansion would be necessary if the service population significantly increases due to new construction. It is recommended that other than normal remedial and maintenance work on the facility, no other expansion or upgrading is required.

p.12

OCTOBER 2003 LBFH #97-0392WW (WWTP) Indiantown Company Inc. Indiantown, Florida

TABLE 3 SUMMARY OF INDIANTOWN AND MARTIN COUNTY POPULATION FORECASTS

| Year | | Martin Cou | inty | Indiantown | | | | |
|------|-----------|------------|-----------|------------|---------|-----------|--|--|
| | | | | <u></u> | Descont | Descart | | |
| | Martin | Percent | Percent | Indiantown | Percent | Percent | | |
| | County | Yearly | Growth | Population | Yearly | Growth | | |
| | Populatio | Growth | from 1997 | | Growth | from 1997 | | |
| 1997 | 116,359 | 1.66 | 0.00 | 5,498 | -0.52 | 0.00 | | |
| 1998 | 118,327 | 1.69 | 1.69 | 5,510 | 0.22 | 0.22 | | |
| 1999 | 120,293 | 1.66 | 3.38 | 5,522 | 0.22 | 0.44 | | |
| 2000 | 125,302 | 4.16 | 7.69 | 5,554 | 0.58 | 1.02 | | |
| 2001 | 127,700 | 1.91 | 9.75 | 5,570 | 0.29 | 1.31 | | |
| 2002 | 130,250 | 2.00 | 11.94 | 5,586 | 0.29 | 1.60 | | |
| 2003 | 132,850 | 2.00 | 14.17 | 5,602 | 0.29 | 1.89 | | |
| 2004 | 135,502 | 2.00 | 16.45 | 5,619 | 0.30 | 2.20 | | |
| 2005 | 138,002 | 1.84 | 18.60 | 5,634 | 0.27 | 2.47 | | |
| 2010 | 150,500 | 9.06 | 29.34 | 5,713 | 1.40 | 3.91 | | |

NOTES

1

(1) Based on Martin County Growth Management Population Technical Bulletin, March 3, 1998

•

p.13

SUMMARY AND CONCLUSIONS

The existing treatment plant facility provides adequate treatment and an effluent quality meeting all standards. The effluent disposal system consisting of 100% reuse is able to handle all effluent from the treatment plant. By providing normal and routine maintenance for both the treatment plant and the disposal system, adequate and beneficial reuse of the tertiary treated water throughout buildout can be achieved.

11

OCTOBER 2003 LBFH #97-0392WW (WWTP) CAPACITY ANALYSIS REPORT INDIANTOWN WWTP

Water Use Permit – South Florida Water Management District

(Deficiency 2)

.

| | SOUTH FLORIDA WATER MANAGEMENT DISTRICT WATER USE PERMIT NO. RE-ISSUE 43-00041-W | |
|-------------------------|--|--|
| | (NON - ASSIGNABLE) | |
| FORM #0299 Rev. 5/93 | | |
| Date Issued: | NOVEMBER 14, 2002 Expiration Date: November 14, 2007 | |
| Authorizing: | THE CONTINUATION OF AN EXISTING USE OF GROUNDWATER FROM THE SURFICIA AQUIFER SYSTEM FOR PUBLIC WATER SUPPLY USE WITH AN ANNUAL ALLOCATION 355 MILLION GALLONS. | |
| Located In: | Martin County, S36/T39S/R38E S31/T39S/R39E S1/T40S/R38E S5,6,7,8/T40S/R39E | |
| Issued To: | INDIANTOWN COMPANY INC (INDIANTOWN COMPANY) PO BOX 397 INDIANTOWN FL 34954 | |

This Permit is issued pursuant to Application No. 970108-13, dated February 18, 1997, for the Use of Water as specified above and subject to the Special Conditions set forth below. Permittee agrees to hold and save the South Florida Water Management District and its successors harmless from any and all damages, claims or liabilities which may arise by reason of the construction, maintenance or use of activities authorized by this permit. Said application, including all plan and specifications attached thereto, is by reference made a part hereof.

Upon written notice to the permittee, this permit may be temporarily modified, or restricted under a Declaration of Water Shortage or a Declaration of Emergency due to Water Shortage in accordance with provisions of Chapter 373, Fla. Statutes, and applicable rules and regulations of the South Florida Water Management District.

This Permit may be permanently or temporarily revoked, in whole or in part, for the violation of the conditions of the permit or for the violation of any provision of the Water Resources Act and regulations thereunder.

This Permit does not convey to the permittee any property rights nor any privileges other than those specified herein, nor relieve the permittee from complying with any law, regulation, or requirement affecting the rights of other bodies or agencies.

Limiting Conditions are as follows:

SEE PAGES 2 - 4 OF 4 (23 LIMITING CONDITIONS),

Filed with the Clerk of the South Florida Water Management District South Florida Water Management District, by its Governing Board

on 19-Mar-2002 By Jennifes Kinmlang



PAGE 1 OF 4

7 2

PERMIT NO: 43-00041-W PAGE 2 OF 4

LIMITING CONDITIONS

- 1. This permit shall expire on November 14, 2007.
- 2. Application for a permit modification may be made at any time.
- 3 . Water use classification:

Public water supply

Source classification:

Ground Water from: Surficial Aquifer System

5 . Annual allocation shall not exceed 355 MG.

Maximum daily allocation shall not exceed 1.2 MG.

- 6 . In the event of a declared water shortage, water withdrawal reductions will be ordered by the District in accordance with the Water Shortage Plan, Chapter 40E-21, F.A.C. The Permittee is advised that during a water shortage, pumpage reports shall be submitted as required by Chapter 40E-21, F.A.C.
- 7 . Withdrawal Facilities:

Ground Water - Existing:

1 - 10" X 115' X 100 GPM Well Cased To 115 Feet
1 - 10" X 115' X 85 GPM Well Cased To 115 Feet
1 - 10" X 125' X 200 GPM Well Cased To 100 Feet
1 - 8" X 120' X 250 GPM Well Cased To 85 Feet
2 - 8" X 125' X 150 GPM Wells Cased To 125 Feet
2 - 8" X 125' X 200 GPM Wells Cased To 125 Feet

8 Permittee shall mitigate any adverse impacts to existing legal uses as a result of withdrawals permitted herein. When adverse impacts occur, or is imminent, the District reserves the right to curtail withdrawal rates. Adverse impacts are:

A) reduction in well water levels that impairs the ability of an adjacent well, including a domestic well, lawn irrigation well, or public water supply well, to produce water by 10% or greater,
B) significant reduction in levels in an adjacent water body, such as a lake, pond, or a canal system, that impairs the ability to produce water by 10% or greater,
C) saline water intrusion or induced movement of pollutants into the water supply of an adjacent water use, resulting in a significant reduction in water quality, and
D) change in water quality caused by the permittee that results in significant impairment or loss of use of a well or water body.

9 Permittee shall mitigate any adverse impact to existing off-site land use as a result of withdrawals permitted herein. If increased withdrawals cause an adverse impact on existing land use, the District reserves the right to curtail future withdrawal rates. Adverse impacts are:

A) significant reduction in water levels in an adjacent surface water body, including impoundments, to the extent that the designed function of the water body is impaired,

B) land collapse or subsidence caused by reduction in water levels; and
 C) damage to crops and other types of vegetation.

10 If adverse impacts occur to natural resources as a result of the

PERMIT NO: 43-00041-W PAGE 3 OF 4

Permittee's water withdrawals, the Permittee shall mitigate for such impacts. When adverse impacts occur, or are imminent, District reserves the right to curtail withdrawal rates. Examples of adverse impacts are:

A) reduction in ground water levels that results in significant lateral movement of the fresh water/salt water interface,
B) reduction in water levels that adversely impact the hydroperiod of protected wetland environments,
C) significant reduction in water levels or hydroperiod in a naturally occuring water body such as a lake or pond,
D) induced movement or induction of pollutants into the water supply resulting in a significant reduction in water quality, and
E) significant damage to the natural system including damage to habitat for rare or endangered species.

- 11. If any condition of the permit is violated, the permit shall be subject to review and possible modification, enforcement action, or revocation.
- 12. Authorized representatives of the District shall be permitted to enter, inspect, and observe the permitted system to determine compliance with special conditions.
- 13. The Permittee is advised that this permit does not relieve any person from the requirement to obtain all necessary federal, state, local and special district authorizations.
- 14. The permit does not convey any property right to the Permittee, nor any rights and privileges other than those specified in the Permit and Chapter 40E-2, Florida Administrative Code.
- 15. Permittee shall submit all data as required by the implementation schedule for each of the limiting conditions to: S.F.W.M.D., Supervising Hydrogeologist - Post-Permit Compliance, Water Use Regulation Dept. (4320), P.O. Box 24680, West Palm Beach, FL 33416-4680.
- 16. Every five years from the date of Permit issuance, the Permittee shall submit re-calibration data on each water pumping accounting facility, for those Permittees whose accounting method(s) require re-calibration.
- 17. Monthly withdrawals for each withdrawal facility shall be submitted to the District quarterly. The water accounting method and means of calibration shall be stated on each report.
- 18. The Permittee shall notify the District within 30 days of any change in service area boundary. If the Permittee will not serve a new demand within the service area for which the annual allocation was calculated, the annual allocation may then be subject to modification and reduction.
- 19. Permittee shall implement the wellfield operating plan described in District staff report prepared in support of recommendation for permit issuance.
- 20. Permittee shall determine unaccounted-for distribution system losses. Losses shall be determined for the entire distribution system on a monthly basis. Permittee shall define the manner in which unaccounted-for losses are calculated. Data collection shall begin within six months of Permit issuance. Loss reporting shall be submitted to the District on a yearly basis from the date of Permit issuance.
- 21. Permittee shall maintain an accurate flow meter at the intake of the water treatment plant for the purpose of measuring daily inflow of water.
- 22. The Water Conservation Plan required by Section 2.6.1 of the Basis of Review for Water Use Permit Applications within the South Florida Water Management District, must be implemented in accordance with the approved implementation schedule.

4

PERMIT NO: 43-00041-W PAGE 4 OF 4

23. The Permittee's monitoring plan shall be implemented as follows:

Within 6 months of permit issuance, the Permittee shall submit a formalized Early Warning Monitoring Plan for contaminant detection as shown in Exhibits 12 and 13. The monitoring wells shall have site access agreements (or written permission) and be both shallow (0-36 feet bls) and deep (100 to 120 feet bls, or deeper) and be located between the wellfield and sources of contamination identified within the Staff report. Sampling and analysis shall be conducted quarterly and reported to the District on a quarterly basis. Each well must be sampled and analyzed separately and its location clearly marked on a site map. Reports shall include the depth of the well, the water level, a site map and the analysis as detailed in Exhibit 13. An annual report to summarize the findings, update the remediation processes of the various sites and make recommendations to the plan shall be submitted every year beginnig six months from the date of issuance of this Permit.

~ • d

List of Chemical Used, Unit Cost, and Dosage Rates

(Deficiency 6)

Indiantown Company, Inc. List of Chemicals Used, Unit Cost, and Dosage Rates 2003

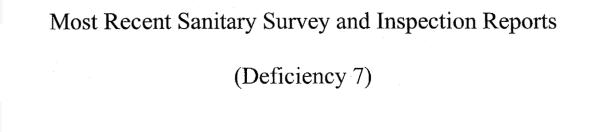
| | | | | W | late | r Departn | nent | | |
|-------------|-----------|-----------|----------|----------|-----------|-----------|-------|-----------|---------------------------|
| | | | Lbs. | Unit | | Chemica | ls us | ed for: | |
| Date | | Cost | Chlorine | Cost | La | b testing | Mai | intenance | |
| January, 03 | \$ | 1,050.00 | 3,000 | \$0.350 | | | | | |
| February | | 1,050.00 | 3,000 | 0.350 | | | \$ | 6.10 | Liquid Chlorine |
| March | | 1,050.00 | 3,000 | 0.350 | \$ | 147.00 | | | Iron Reagent, DPD Test |
| April | | 1,750.00 | 5,000 | 0.350 | | | | | |
| May | | 1,400.00 | 4,000 | 0.350 | | 266.83 | | | CA-NF Reagent |
| June | | 700.00 | 2,000 | 0.350 | | | | | |
| July | | 1,050.00 | 3,000 | 0.350 | | 40.00 | | | EDTA Sol'n |
| August | | 1,442.00 | 4,000 | 0.361 | | | | | |
| September | | 1,484.00 | 4,000 | 0.371 | | | | 38.86 | Liquid Chlorine; Pittabs |
| October | | 1,113.00 | 3,000 | 0.371 | | | | | |
| November | | 1,113.00 | 3,000 | 0.371 | | | | | |
| December | | 1,484.00 | 4,000 | 0.371 | _ | | | 167.37 | Buffer Sol'n; DPD Testing |
| Total | <u>\$</u> | 14,686.00 | 41,000 | \$ 0.358 | <u>\$</u> | 453.83 | \$ | 212.33 | |

Average Dosage Rate = 140 lbs. per day

| | | | Se | ewer Depa | artn | nen | t | |
|--------------|--------------------|---------------|----------------|----------------|-----------|-----------|------------|--------------------------------------|
| | | Lbs. | Unit | Chem | nica | ls u | sed for: | |
| Da <u>te</u> | Cost | Chlorine | Cost | Lab test | ing | Ma | aintenance | |
| January, 03 | \$ 270.00 | 450 | \$0.600 | | | | | |
| February | 450.00 | 750 | 0.600 | | | \$ | 1,036.17 | Degreaser |
| March | 630.00 | 1,050 | 0.600 | | | | | |
| April | 1,080.00 | 1,800 | 0.600 | | | | 181.18 | Granular chlorine for sludge blanket |
| May | 360.00 | 600 | 0.600 | | | | 284.00 | HTH for organism control |
| June | 270.00 | 450 | 0.600 | | | | | |
| July | 720.00 | 1,200 | 0.600 | \$ 104. | 45 | | | Chlorine Std, Spec Check |
| August | 1,202.00 | 1,950 | 0.616 | | | | 22.24 | Smoke fluid |
| September | 572.40 | 900 | 0.636 | | | | 130.92 | Smoke Fluid |
| October | 286.20 | 450 | 0.636 | | | | | |
| November | 286.20 | 450 | 0.636 | | | | | |
| December | 954.00 | 1,500 | 0.636 | | | | 228.13 | Smoke Fluid; DPD Test |
| | | | | | | | | |
| Total | <u>\$ 7,080.80</u> | <u>11,550</u> | <u>\$0.613</u> | <u>\$ 104.</u> | <u>45</u> | <u>\$</u> | 1,882.64 | |

Average Dosage Rate = 20 lbs to 30 lbs. per day

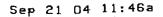
Note: The other chemicals charged to 618 and 718 are used in testing and maintenance, therefore, unit cost are not applicable. The Company purchases chlorine gas in 1,000 pound cylinders for use in water treatment and 150 pound cylinders for use in water treatment.



*

,

r"-he






Jeb Bush

Governor

Department of Environmental Protection

Southeast District P.O. Box 15425 West Palm Beach, Florida 33416



P.10

MAR 3 1 1999

Jim Hewitt, Superintendent Indiantown Water Company P.O. Box 397 Indiantown, Florida 34956 PW-Martin County Indiantown Water Company Public Water System PWS #4430667 Correspondence

Re: 1999 Compliance Inspection

Dear Mr. Hewitt:

On March 24, 1999, Department staff conducted a routine inspection of the referenced system. No deficiencies were noted during the inspection; however, it was observed that preparations to install a new generator were underway. As discussed during the inspection, a Department permit will be required for the proposed generator. Please be advised that it is a violation of Department rules to modify a system without first obtaining a Department permit. Also, please be reminded that if you wish to reactivate the Calciquest feed system, you will need to submit the enclosed "Notice of Intent to Use General Permit for Corrosion Control for Small and Medium Systems" and obtain Department approval for use of the Calciquest. Please note that a P.E. is not required for the corrosion control general permit; you may complete the form and submit it to this office along with the \$100 application fee.

Thank you for your attention to this matter. If you have any questions, please contact Michele Owens of this office at 561/681-6751.

Sincerel

Alfred Mueller, Jr., P.E., P.G. Water Facilities Administrator

(Jam:MA

Enclosure

cc: Scott Eckler, P.E. - Lindahl, Browning, Ferrari & Hellstrom (w)

"Protect, Conserve and Manage Florida's Environment and Natural Resources"



Jeb Bush Governor

NOV 0 5 1999


Certified Mail Return Receipt Requested

In the Matter of an Application for Permit by:

Robert M. Post, Jr., President Indiantown Company, Inc. P. O. Box 387 Indiantown, Florida 34956 Southeast District P.O. Box 15425 West Palm Beach, Florida 🖡

Department of

Environmental Protection



DEP File No. 0042396-001-WC Martin County

NOTICE OF PERMIT ISSUANCE

Enclosed is Permit Number <u>0042396-001-WC</u> to modify a community public water supply system consisting of installation of a new emergency generator, issued under Section 403, of the Florida Statutes.

The Department's proposed agency action shall become final unless a timely petition for an administrative hearing is filed under sections 120.569 and 120.57 of the Florida Statutes before the deadline for filing a petition. The procedures for petitioning for a hearing are set forth below.

A person whose substantial interests are affected by the Department's proposed permitting decision may petition for an administrative proceeding (hearing) under sections 120.569 and 120.57 of the Florida Statutes. The petition must contain the information set forth below and must be filed (received by the clerk) in the Office of General Counsel of the Department at 3900 Commonwealth Boulevard, Mail Station 35, Tallahassee, Florida 32399-3000.

Petitions by the applicant or any of the parties listed below must be filed within fourteen days of receipt of this written notice. Petitions filed by any persons other than those entitled to written notice under section 120.60(3) of the Florida Statutes must be filed within fourteen days of publication of the notice or within fourteen days of receipt of the written notice, whichever occurs first.

Under section 120.60(3) of the Florida Statutes, however, any person who has asked the Department for notice of agency action may file a petition within fourteen days of receipt of such notice, regardless of the date of publication.

The petitioner shall mail a copy of the petition to the applicant at the address indicated above at the time of filing. The failure of any person to file a petition or request for mediation within the appropriate time period shall constitute a waiver of that person's right to request an administrative determination (hearing) under sections 120.569 and 120.57 of the Florida Statutes. Any subsequent intervention (in a proceeding initiated by another party) will be only at the discretion of the presiding officer upon the filing of a motion in compliance with rule 28-106.205 of the Florida Administrative Code.

"Protect, Conserve and Manage Florida's Environment and Natural Resources"

Permit Iss_Post

Printed on recycled paper.

Robert M. Post, Jr., President Indiantown Company, Inc. DEP File No. 0042396-001-WC Martin County

A petition that disputes the material facts on which the Department's action is based must contain the following information:

- a) The name, address, and telephone number of each petitioner; the Department permit identification number and the county in which the subject matter or activity is located;
- b) A statement of how and when each petitioner received notice of the Department action;
- c) A statement of how each petitioner's substantial interests are affected by the Department action;
- d) A statement of the material facts disputed by the petitioner, if any;
- e) A statement of facts that the petitioner contends warrant reversal or modification of the Department action;
- f) A statement of which rules or statutes the petitioner contends require reversal or modification of the Department action; and
- g) A statement of the relief sought by the petitioner, stating precisely the action that the petitioner wants the Department to take.

A petition that does not dispute the material facts on which the Department's action is based shall state that no such facts are in dispute and otherwise shall contain the same information as set forth above, as required by rule 28-106.301.

Because the administrative hearing process is designed to formulate final agency action, the filing of a petition means that the Department's final action may be different from the position taken by it in this notice. Persons whose substantial interests will be affected by any such final decision of the Department have the right to petition to become a party to the proceeding, in accordance with the requirements set forth above.

In addition to requesting an administrative hearing, any petitioner may elect to pursue mediation. The election may be accomplished by filing with the Department a mediation agreement with all parties to the proceeding (i.e., the applicant, the Department, and any person who has filed a timely and sufficient petition for a hearing). The agreement must contain all the information required by rule 28-106.404. The agreement must be received by the clerk in the Office of General Counsel of the Department at 3900 Commonwealth Boulevard, Mail Station 35, Tallahassee, Florida 32399-3000, within ten days after the deadline for filing a petition, as set forth above. Choosing mediation will not adversely affect the right to a hearing if mediation does not result in a settlement.

As provided in section 120.573 of the Florida Statutes, the timely agreement of all parties to mediate will toll the time limitations imposed by sections 120.569 and 120.57 for holding an administrative hearing and issuing a final order. Unless otherwise agreed by the parties, the mediation must be concluded within sixty days of the execution of the agreement. If mediation results in settlement of the administrative dispute, the Department must enter a final order incorporating the agreement of the parties. Persons seeking to protect their substantial interests that would be affected by such a modified final decision must file their petitions within fourteen days of receipt of this notice, or they shall be deemed to have waived their right to a proceeding under sections 120.569 and 120.57. If mediation terminates without settlement of the dispute, the Department shall notify all parties in writing that the

Permit Iss Post

.18.

Robert M. Post, Jr., President Indiantown Company, Inc. DEP File No. 0042396-001-WC Martin County

administrative hearing processes under sections 120.569 and 120.57 remain available for disposition of the dispute, and the notice will specify the deadlines that then will apply for challenging the agency action and electing remedies under those two statutes.

This action is final and effective on the date filed with the Clerk of the Department unless a petition (or request for mediation) is filed in accordance with the above. Upon the timely filing of a petition (or request for mediation) this order will not be effective until further order of the Department.

Any party to the order has the right to seek judicial review of the order under section 120.68 of the Florida Statutes, by the filing of a notice of appeal under rule 9.110 of the Florida Rules of Appellate Procedure with the Clerk of the Department in the Office of General Counsel, 3900 Commonwealth Boulevard, Mail Station 35, Tallahassee, Florida, 32399-3000; and by filing a copy of the notice of appeal accompanied by the applicable filing fees with the appropriate district court of appeal. The notice of appeal must be filed within 30 days from the date when the final order is filed with the Clerk of the Department.

Executed in West Palm Beach, Florida

STATE OF FLORIDA DEPARTMENT OF ENVIRONMENTAL PROTECTION Alfred Maeller, Jr., P.E., P Water Facilities Administrator

AM/jd/lt

CERTIFICATE OF SERVICE

Southeast District

The undersigned duly designated deputy agency clerk hereby certifies that this NOTICE OF PERMIT ISSUANCE and all copies were mailed by certified mail before the close of business on NOV 0.5 1999 to the listed persons.

FILING AND ACKNOWLEDGMENT

FILED, on this date, under section 120.52(7), Florida Statutes, with the designated Department Clerk, receipt of which is hereby acknowledged.

mile (und = <u>NOV 0 5</u> 1999 Date

cc: Ted E. Robbins, P.E. – LBF&H, Inc. Michele Owens, Drinking Water Compliance/Enforcement Section, DEP/WPB

Permit Iss_Post

3



Jeb Bush Governor

PERMITTEE:

Robert M. Post, Jr., President Indiantown Company, Inc. P. O. Box 387 Indiantown, Florida 34956 Southeast District P.O. Box 15425 West Palm Beach, Florida 33416

Department of

Environmental Protection

David B. Struhs Secretary

I.D. NUMBER: 4430667 **PERMIT/CERTIFICATION NUMBER: 0042396-001-**WC DATE OF ISSUE: NOV 0 5 1999 EXPIRATION DATE: NOV 0 4 2004 COUNTY: Martin SECTION/TOWNSHIP/RANGE: 6/40S/39E PROJECT: Indiantown Water Treatment Plant (WTP) Emergency Generator Addition

This permit is issued under the provisions of Chapter 403, Florida Statutes (F.S.), and Florida Administrative Code (F.A.C.) Chapters 62-4, 62-550, 62-555 and 62-560. The above named permittee is hereby authorized to perform the work or operate the facility shown on the application and approved drawings, plans, and other documents attached hereto or on file with the Department and made a part hereof and specifically described as follows:

TO CONSTRUCT: Modifications of an existing community public water supply system consisting of installation of an emergency generator with, no increase in overall rated plant capacity. The existing treatment process includes a ground water source consisting of eight supply wells, settling, filtration, disinfection by gas chlorination, and ground storage. This permit does not include any service connections.

PROPOSED CONSTRUCTION INCLUDES: A 250 kilowatt (kW), three phase, 60 Hertz emergency generator (in-place) equipped with an automatic start-up/switch-over device. The generator is proposed to supply auxiliary power to four well pumps, including one 20-horsepower (hp) pump (No. 1) rated for 450 gallons per minute (gpm), one 10-hp pump (No. 2) rated for 110 gpm, one 7.5-hp pump (No.3) rated for 140 gpm and one 5-hp pump (No. 4) rated for 50 gpm for a total raw water capacity of 1.080 million gallon per day (mgd); three 50-hp high service pumps (HSPs) (Nos. 1, 2 and 3) each rated for 900 gpm for a total pumping capacity of 3.88 mgd; one 75-hp filter backwash pump rated for 1,250 gpm; two ¾-hp chemical feed pumps; one 2-hp and two 1-hp air compressors (for the hydropneumatic tank); meters and loss-of-chlorination capability alarm. This will provide auxiliary power together with storage capacity (500,000 gallon storage tank) for operation of the source, treatment units and pumps at a rate equal to or greater than one-half the current maximum daily flow (MDF) of 900,000 gallons. The existing 40 kW emergency generator is proposed to provide a second level of back-up power for HSP No. 2.

IN ACCORDANCE WITH: The construction permit application dated August 4, 1999, an engineering report and construction drawing, Sheet 1 of 1 prepared by Ted E. Robbins, P.E., received by DEP on August 18, 1999; and additional information prepared by Ted E. Robbins, P.E., received by DEP on September 29, 1999.

LOCATED AT: 15851 West Farms Road, Indiantown in Martin County, Florida.

TO SERVE: Indiantown public water supply service area with 1705 service connections.

SUBJECT TO: General Conditions 1-15 and Specific Conditions 1-4.

"Protect, Conserve and Manage Florida's Environment and Natural Resources"

Beac-001

Printed on recycled paper.

PERMITTEE: Robert M. Post, Jr., President Indiantown Company, Inc. I.D. NUMBER: 4430667 PERMIT/CERTIFICATION NUMBER: 0042396-001-WC DATE OF ISSUE: NOV 0 5 1999 EXPIRATION DATE: NOV 0 4 2004 P.4

GENERAL CONDITIONS:

The following General Conditions are referenced in Florida Administrative Code Rule 62-4,160.

- 1. The terms, conditions, requirements, limitations and restrictions set forth in this permit, are "permit conditions" and are binding and enforceable pursuant to Sections 403.141, 403.727, or 403.859 through 403.861, F.S. The permittee is placed on notice that the Department will review this permit periodically and may initiate enforcement action for any violation of these conditions.
- 2. This permit is valid only for the specific processes and operations applied for and indicated in the approved drawings or exhibits. Any unauthorized deviation from the approved drawings, exhibits, specifications, or conditions of this permit may constitute grounds for revocation and enforcement action by the Department.
- 3. As provided in subsections 403.087(6) and 403.722(5), F.S., the issuance of this permit does not convey any vested rights or any exclusive privileges. Neither does it authorize any injury to public or private property or any invasion of personal rights, nor any infringement of federal, state, or local laws or regulations. This permit is not a waiver of or approval of any other Department permit that may be required for other aspects of the total project which are not addressed in this permit.
- 4. This permit conveys no title to land or water, does not constitute State recognition or acknowledgment of title, and does not constitute authority for the use of submerged lands unless herein provided and the necessary title or leasehold interests have been obtained from the State. Only the Trustees of the Internal Improvement Trust Fund may express State opinion as to title.
- 5. This permit does not relieve the permittee from liability for harm or injury to human health or welfare, animal, or plant life, or property caused by the construction or operation of this permitted source, or from penalties therefore; nor does it allow the permittee to cause pollution in contravention of Florida Statutes and Department rules, unless specifically authorized by an order from the Department.
- 6. The permittee shall properly operate and maintain the facility and systems of treatment and control (and related appurtenances) that are installed and used by the permittee to achieve compliance with the conditions of this permit, are required by Department rules. This provision includes the operation of backup or auxiliary facilities or similar systems when necessary to achieve compliance with the conditions of the permit and when required by Department rules.
- 7. The permittee, by accepting this permit, specifically agrees to allow authorized Department personnel, upon presentation of credentials or other documents as may be required by law and at reasonable times, access to the premises where the permitted activity is located or conducted to:
 - a. Have access to and copy any records that must be kept under conditions of the permit;
 - b. Inspect the facility, equipment, practices, or operations regulated or required under this permit; and
 - c. Sample or monitor any substances or parameters at any location reasonable necessary to assure compliance with this permit or Department rules. Reasonable time may depend on the nature of the concern being investigated.
- 8. If, for any reason, the permittee does not comply with or will be unable to comply with any condition or limitation information:
 - a. A description of and cause of noncompliance; and
 - b. The period of noncompliance, including dates and times; or, if not corrected, the anticipated time the noncompliance is expected to continue, and steps being taken to reduce, eliminate, and prevent recurrence of the noncompliance. The permittee shall be responsible for any and all damages which may result and may be subject to enforcement action by the Department for penalties or for revocation of this permit.

PERMITTEE: Robert M. Post, Jr., President Indiantown Company, Inc.

I.D. NUMBER: 4430667 PERMIT/CERTIFICATION NUMBER: 0042396-001-WC DATE OF ISSUE: NOV 0 5 1999 EXPIRATION DATE: NOV 0 4 2004

- 9. In accepting this permit, the permittee understands and agrees that all records, notes, monitoring data and other information relating to the construction or operation of this permitted source which are submitted to the Department may be used by the Department as evidence in any enforcement case involving the permitted source arising under the Florida Statutes or Department rules, except where such use is prescribed by Section 403.111 and 403.73, F.S. Such evidence shall only be used to the extent it is consistent with the Florida Rules of Civil Procedure and appropriate evidentiary rules.
- 10. The permittee agrees to comply with changes in Department rules and Florida Statutes after a reasonable time for compliance; provided, however, the permittee does not waive any other rights granted by Florida Statutes or Department rules. A reasonable time for compliance with a new or amended surface water quality standard, other than those standards addressed in Rule 62-302.500, shall include a reasonable time to obtain or be denied a mixing zone for the new or amended standard.
- 11. This permit is transferable only upon Department approval in accordance with Rule 62-4.120 and 62-730.300 F.A.C., as applicable. The permittee shall be liable for any non-compliance of the permitted activity until the transfer is approved by the Department.
- 12. This permit or a copy thereof shall be kept at the work site of the permitted activity.
- 13. This permit also constitutes:
 - a. Determination of Best Available Control Technology (BACT)
 - b. Determination of Prevention of Significant Deterioration (PSD)
 - c. Certification of compliance with state Water Quality Standards (Section 401, PL 92-500)
 - d. Compliance with New Source Performance Standards
- 14. The permittee shall comply with the following:
 - a. Upon request, the permittee shall furnish all records and plans required under Department rules. During enforcement actions, the retention period for all records will be extended automatically unless otherwise stipulated by the Department.
 - b. The permittee shall hold at the facility or other location designated by this permit records of all monitoring information (including all calibration and maintenance records and all original strip chart recordings for continuous monitoring instrumentation) required by the permit, copies of all reports required by this permit, and records of all data used to complete the application for this permit. These materials shall be retained at least three years from the date of the sample, measurement, report, or application unless otherwise specified by Department rule.
 - c. Records of monitoring information shall include:
 - 1. the date, exact place, and time of sampling or measurements;
 - 2. the person responsible for performing the sampling or measurements;
 - the dates analyses were performed;
 - the person responsible for performing the analyses;
 - the analytical techniques or methods used;
 - 6. the results of such analyses.
- 15. When requested by the Department, the permittee shall within a reasonable time furnish any information required by law which is needed to determine compliance with the permit. If the permittee becomes aware the relevant facts were not submitted or were incorrect in the permit application or in any report to the Department, such facts or information shall be corrected promptly.

p.5

PERMITTEE: Robert M. Post, Jr., President Indiantown Company, Inc. I.D. NUMBER: 4430667 PERMIT/CERTIFICATION NUMBER: 0042396-001-WC DATE OF ISSUE: NOV 0 5 1999 EXPIRATION DATE: NOV 0 4 2004

SPECIFIC CONDITIONS:

- The permittee shall retain a Florida-registered professional engineer as the engineer of record for this project. Upon completion of construction and prior to placing the project into service, the engineer of record or the system's professional engineer who was responsible for overseeing construction, shall submit a certification of completion to the Department. Certification shall be on DEP Form 62-555.910(9). [Ref. 62-555.520 and 62-555.345]
- 2. Along with the engineer's certification, two sets of revised record drawings shall be provided showing any deviations from the construction permit and approved plans and specifications. Drawings are to be at the same scale and in the same sequence as those submitted and approved for permit. Deviations from the original permitted drawings are to be noted for Department review. [Ref. 62-555.910(9)]
- 3. The installation or repair of any public water system, or any plumbing in a residential or nonresidential facility providing water for human consumption which is connected to a public water system shall be lead free. [Ref. 62-555.322(1)
- 4. This permit only covers the specific items addressed in the applicant's permit application package. Other existing system components were not reviewed for compliance with current standards, and issuance of this permit does not certify that those components meet standards.

Issued this 171 day of 101 ANTE 8999

STATE OF FLORIDA DEPARTMENT OF ENVIRONMENTAL

PROTECTION Alfred Mueller, Jr., P.E., P.G. Date

Water Facilities Administrator Southeast District

AM/id/lt





Department of Environmental Protection

Lawton Chiles Governor

Southeast District P.O. Box 15425 West Palm Beach, Florida 33416 RECEIVED Virginia B. Wetherell JUI 2 8 1997

Secretary

JUL 2 5 1397

Robert M. Post, President Indiantown Company, Inc. Post Office Box 397 Indiantown, Florida 34956

Re: Indiantown Water Plant Capacity

Dear Mr. Post:

This letter will confirm the outcome of your June 23, 1997, meeting with Department staff to review the water plant capacity rating. The Department acknowledges that the current water treatment plant capacity rating is 1.2 million gallons per day (MGD). This decision is based on an interpretation of the December 13, 1957 Board of Health approval (Serial #2506) and cover letter which refers to a future expansion of the plant; the fact that condition #1 of the permit required only that construction of the plant commence within one year and did not establish a deadline for installation of the second filter and lime-softening unit; the non-expiring nature of the Board of Health permit; receipt of certification from the engineer-of-record for installation of the second filter and lime-softening unit in 1976; and the installation of additional wells over the last forty years which has increased the current raw water capacity to 1.2 MGD.

In regards to the "Environmental Problem Solving" task force which was mentioned at the meeting, you will be contacted in the near future to schedule the initial meeting of the group.

If you have any questions, please contact Al Mueller of this office at 561/681-6752.

Sincerely ul Date Carlos Rivero-deAguilar Director of District Management Southeast District

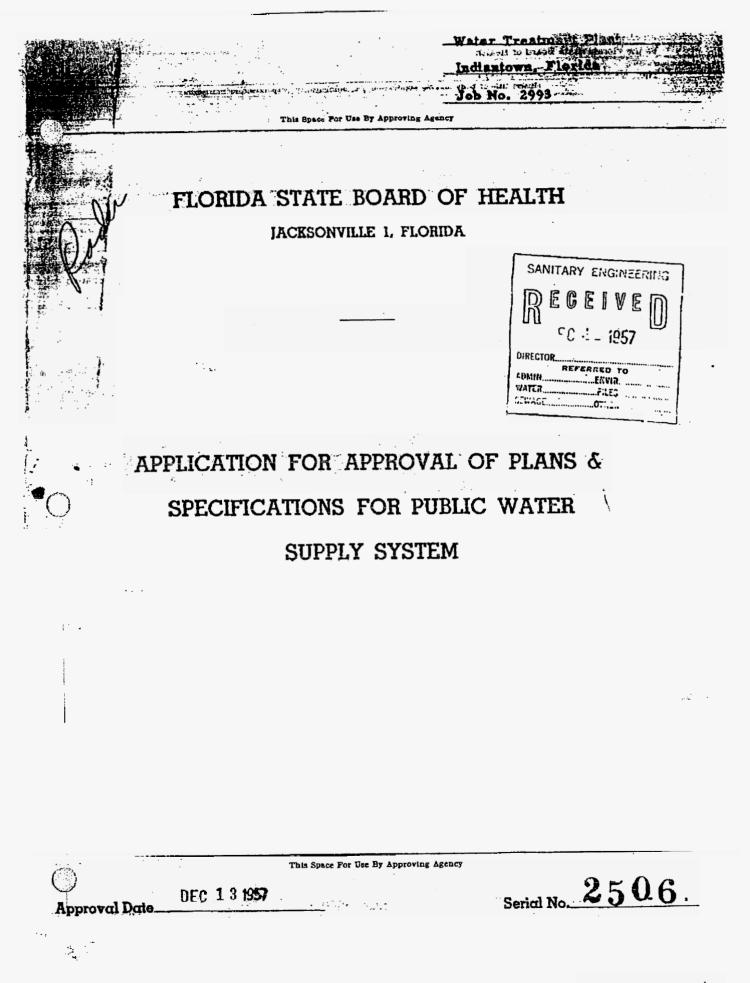
CRA:am;jat

cc: Steve Doyle, P.E. - Lindahl, Browning, Ferrari & Hellstrom Honorable Ken Pruitt, Florida House of Representatives

"Protect, Conserve and Manage Florida's Environment and Natural Resources"

i

1



| | whose address is 150 Broadway New York 38, N | A second s |
|-----------------------|---|---|
| | | |
| | (Street and Number) (City | |
| | authorized by law to act for the said Corporation | ······································ |
| | (Insert city, town or corporation) | |
| | and to expend its funds for water supply and treatment works, herewith submit for the Board of Health, plans, specifications and other necessary data (including Form EWI-3 | consideration of the Stat 3) prepared by |
| | Rader and Associates | |
| | (Engineer or firm) | Ť |
| | of 111 N. E. 2nd Avenue, Miami, Florida | <u> </u> |
| | (Address) | S. S |
| . | who is hereby authorized to represent the applicant in the engineering features of this | project for the installatio |
| • | of A new Water Treatment Plant | , , , |
| | OF A NEW WALEF I Federice to Frant (Clearly describe: new system, new plant, modification, extension) | |
| | to serveIndiantown Developments located KK | |
| | (Subdivision, plant, school, other) | location) |
| | to/near the city of Indiantown | n a |
| | of Florids, as required by the regulations of the State Board of Health and herewith m Board of Health for the approval of this project. | ake application to the Sta |
| | | mestore |
| 3.7. | These plans; specifications and related documents will be approved and accepted by Di | ard, Council, Directors, Etc.) |
| · · · · | when they have received the approval of the State Board of Health. | |
| | Upon construction, these facilities will be owned by Indiantown Company, Inc. | and will t |
| | | |
| | operated and maintained by Indiantown Co., Inc. whose address is | |
| () . | (City forces, name of utility co., or owner) | |
| | 150 Broadway New York 38, New York | - |
| | (Street and Number) (City or t | own) |
| | This application is made under and in full accord with the provisions of Chapter 381, Se clusive, and Section 381.391, Florida Statutes, and such other statutes as related to public v distribution. THE APPLICANTS AGREE THAT NO CHANGES IN OR DEVIATION FRO CIFICATIONS APPROVED BY THE STATE BOARD OF HEALTH WILL BE MADE F SENT AND APPROVAL OF THE STATE BOARD OF HEALTH. | water supply, treatment an M THE PLANS AND SPE |
| · · · • • • • • • • • | REMARKS: | |
| 1 . | ······································ | <u></u> |
| | | |
| • • • • | INDIANTOWN COMPA | NY HYC. |
| | Description of angle and a comparty antified by X Martin M. | Apt |
| | Preparation of engineering documents certified by: | man or President |
| 8 | | • |
| ъ. | Robert M. Post, Se | cretary |
| By | Signature: Engineer registered under Florida Statutes Typed Name and Typed | |
| | | |
| V | John W. Greenleaf, Jr. No. 3812 | |
| 1 | Typed Name and Fla. Registration No. Bignature: City Clerk, B | oard Secretary, Etc. |
| | | |
| 1 | | |
| ı | | |
| ı | Typed Name and | Title of above |
| | Typed Name and | Title of above |
| ، (```) | Typed Name and | Title of above |
| \bigcirc | Typed Name and Co-Signature: Agent for Operation | |

| | ¥ -36 |
|-------------|--|
| Rev. | FLORIDA STATE BOARD OF HEALTH |
| | BUREAU OF SANITARY ENGINEERINGANITARY ENGINEERING |
| | I Construction Description 1 VI DEVICE 1- |
| - 177 M | Information Regarding Proposed Water Works E |
| | Submit comprehensive engineer's report with all plans and in addition will out such |
| | ADALL |
| port | tions of the following as relate to the proposed works: (WSE supplementary sheets, if SEWAGE |
| nece | essary, and if data is shown on plans insert "see plans" |
| Loca | ality Indiantown, Florida Date December 2, 1957 |
| • • • • • • | (Name of municipality, institution, etc.) |
| | er's mail Address_ Indiantown Company, Inc., 150 Broadway, New York 38, New York |
| · . Info | ormation furnished by Rader and Associates, Miami, Florida Engineer designing works |
| . Esti | imated total cost of project \$ Z40,000 Water Treatment \$ |
| | A - GEMERAL |
| . 1. | Present Population (municipality, institution, etc.) 750 |
| 2 | Design Population (served by proposed system) 1st Stage: 1000 homes - 3500 persons |
| | Z 5 15 |
| | Estimated population to be connected, 5 years 2100 for years 10, 500 20 years 35,000 |
| 4. | Present per capita consumption unknown Per capita estimate future 100 gpd |
| 5. | Give any industrial users or abnormal demands Zarella, Baum and Burrell Packing |
| 5, | Companies - no abnormal demands |
| | |
| 6. | Give characteristics present water (analysis attached in available) thard, soft, |
| | selered turbid etc.) See Specifications |
| | |
| 7. | Characteristics proposed water (analysis attached) |
| | Deep, gravel packed wallson See Speed |
| 8. | Give source proposed water |
| 0. | |
| 9. | Give sources pollution None; sewage treatment that the sources pollution |
| | of nearest well. |
| 9. | of nearest well. List. treatment (softening, filtration, chlorination, stabilization. |
| 9. | of nearest well. List treatment (softening, filtration, chlorination, stabilization. Purified sater storage: Capacity present elevated Purified sater storage: Capacity present elevated Complexity for a stabilization. |
| 9. | of nearest well. List. treatment (softening, filtration, chlorination, stabilization. |

-- . Existing Wells 1.1 111 Numbers 2 5 1 1/8' 2" Sizes Depths 111' 301 ft. 2 - Centrifugal @ 100 gpm Pump (Type) 20 gpm. etch Capacity (wells) Proposed Wells Numbers 4 - 2 10" Sizes . . 115' Depths Ришр (Туре) Turbine . 115 pm each Capacity. (wells) Casing Steel pipe Drilled Type construction. ve all geological data, including log of test wells or wells in vicinity (attach sheet) Nome Describe possible sources of contamination: -C - SURFACE SUPPLIES None 1. Name of stream, lake, or pond_ .2. Show by map watershed, towns or communities above intake, industrial plants, and in immediate wicinity, farm house, picnic grounds, abattoirs and other sources pollution, with distance from intake. Locate intake on map. 3. Size of watershed in square miles_____ Est. min. dry-weather flow at intake ____ Basis of min. dry-weather flow estimate. Proposed Raw Water Pumps Existing Raw Water Pumps 4-Turbine Type 115 pgm Capacity 15 ft. Suction Hd. 40 ft." Discharge Hd.

654:11 40 15 gas

| | | The state of the s | -TREATNERT PLAN | њ | |
|-------------------|---------------------------------|--|--------------------|-------------------------|---|
| | | · · · · | | Pin Mar. | |
| 1 | . Regulation of w | - | | | |
| · | a. Strainer | and intake devic | | nifeld turbine pump | |
| | Namber an | nd size intake li | Oze: 10" | | ······ |
| · · · · | الم الم الم الم الم الم الم الم | | | and water level in co | agulation basin |
| induced in second | | (01r | | | ··· |
| | | | | To filte | |
| | | | | of raw water To filte | |
| Man takadan ada | • | | | | |
| | Aeration: Type | Wood Biat Tray | x. des. rate | 00 gpm Detenti | on |
| | Orifices | ······································ | Pans | Loss of Head | |
| 3 | . Mixing Chamber: | Type Baffled | flume at upflow u | it inlet: agitator in t | pflow unit |
| | | | | Detent | |
| | | | | | i i i i i i i i i i i i i i i i i i i |
| | Velocity | (at maximum desi | gned rate) | | |
| (]]- | Allowable | e head: Total | | Per baffle | |
| | Mechanica | al agitator: Siz | e blade | Motor | · • · · · · · · · · · · · · · · · · · · |
| | | | | Drainage | |
| 4 | . Coagulating bas | sins: Type Peri | mutit Precipitator | ; herisontal, rectan | gular unit |
| | | | | aximum capacity plant | |
| | - | | | P | |
| | | | | ····· | |
| | | | | | |
| | b. Distribu | tion flow: Inlet | devices influent | flume and distributio | ki throught |
| | Outlet d | evices perforated | l throughs | Overflow | |
| | Elevation | ns: maximum | minimum | average | |
| | c. Drainage | through sludge | e lines | d. Avnass | Yes |
| | | | | | |
| 5 | 5. Suspended sol1 | ds contact units: | | | |
| | Process | Capacity | Upflow rate | Detention Period | Overflow rate |
| - | Softening 20 Clarification | 450 gpm each | 1.10 gpm/s.f. | 1.8 hr + | |
| | | • | · · · · · | | |
| | | | | | |
| | | | | | |
| | | | | | |

1

| | | | | tining the second | | | |
|-------------|--------------|---|----------------|----------------------------------|--|---------------------------|--|
| | | | | terre in die eine seinen die ber | | | |
| | ZHAT | | | | | | |
| | | umbér machines | | | | | |
| ar in an da | { ,' | | | - | | Liine | |
| | 18 | | · | | | | |
| | | ecarbonation | | | | | ····· |
| • • • | 11 | olution tanks 2 mixin | | | | | |
| | .c. P | oints of application_ | Precipitato | r inlet flume, | precipi | ator effluent | · · · · · · · · · · · |
| ; , | d. S | ize and kind of pipin | g 2" plastic (| or rubber hos | e in pipe | conduit- | ••••••••••••••••••••••••••••••••••••• |
| | | | ION EXCH. | ANGE UNITS | | | |
| : | No. Units | Type Exchanger (organic cation, etc. |) Material | Regenerant | | each unit per cu. ft.) | Size each Unit(cu.ft.) |
| | | | | | : | | · · · · · · · · · · · · · · · · · · · |
| 7 | Remar | ks: | | · <u>-</u> | | · | • • • |
| 6 | Filter | r Units: | | | | | 5. |
| | B. VT | ype, material, number | units Bray | ity, rapid sau | nd, two | · . | |
| | 1.11.1.1. | • | · · · | | | | |
| Ĵ | - [] | reas, dimensions, cap | softy each un | it and for to | tal mient | 225 s.f., e | ich |
| | 11 | -6" x 15'-6"; 450 p | | | car prant | · | |
| С. | | | • | tt change of | | | |
| 1 | b. W | ash troughs, number a | nd shape | U-surpeu, ee | | 160 | x 18" deep |
| | . D : | imensions. and distance | | | - | .na) | |
| · • • • • | | 2'-6" above sand | | travel suspe | nded pari | ticles | ····· |
| | c. Fi | iltering material: | | | | | |
| | Gi | ravel: | | | | | · · |
| | | | Depth Lay | | | in Inches | 21-14 |
| | wa | Material Ashed gravel | Inches | From | /2 | 1 17 | 0 |
| | | | | | • | | |
| | | | | | | | · |
| | | | · · | | ***** | | |
| | | | | | | | |
| 15 | S. | and: | | | ······································ | | |
| Ŷ | 2 | pth of bed 27 | Ing Nee | aleffective.s | 170 | 5. to 0. 6 | an a |
| | March 1 | ilformity coefficient | | STATULETO, 5 | | | ······································ |
| | | ALVIMINJ COCILICIENC | | • . | | | |
| 3 | | | | | | •••••• .•. | ······································ |
| | ן∗ סזים | | | | | 644: | II 40 IS qa2 |

| Sep 21 | 04 | 11 | :44a |
|--------|----|----|------|
|--------|----|----|------|

| 244 - 254 - | | | | | |
|--|---------------------------------------|---------------|-----------------------|---|--|
| | | | | na (na star star star star star star star sta | |
| | | | | | |
| d. F1 | ter bottom: Type Perm | | " underdrättig u | | |
| | io total area of perforati | | | | |
| | | | | | |
| · · · · · · · · · · · · · · · · · · · | erals; their size & spacin | | _ | | |
| Per | forations; size & spacing: | on_laterals | 12" 0. C. or | manifold 18" e | . C, |
| Rat | io total area perforations | to total x-se | c. area of later | als | |
| Mai | ifold size & x-section are | a dia. | pipe outlet | · · · | |
| | hing facilities ~ Type and | | . Centrifues | 1 pump @ 1175 m | |
| | and four rotary surface w | | | | |
| <pre>control to the state of th</pre> | | | ***** | | |
| Der | th water on sand: maximum_ | ••••" · m | inimum 4'-0 '' | average | |
| and an and the sear Wes | h tank capacity | · | Number washings | | |
| Loc | ation, dimensions, overflo | w, drains | h gullet drain. | 16" dia. pipe to | |
| | water disposal lagoon | | | _ | a de la compañía de l |
| And the second | | | | | |
| | vation above top wash trou | | Head at man | ifold, | |
| f. Pip | e gallery: Pipe connection | | | | |
| | | Main 10'' | | Branch | |
| | Influent _ | | | · · · · · · · · · · · · · · · · · · · | |
| | Effluent | 12 | | 6., | |
| | Wash | 12 | ····· | | 1. |
| | Sewer | 16** | | · • | |
| | Rewash | 12.1 | | 6 | |
| | | or | | | a special sector |
| тур | e valve control Hydraulic Pneu | Drai matic | nage | | 20 |
| g. App | urtenances: | ¥ | | | |
| Los | s of head gauges | Yes | | | - |
| Rat | e controllers | Yes | | | and a second sec |
| Rat | e.of flow gauges | Yes | | | |
| | | No | | | |
| $\langle \rangle$ | ple pumps | Yes | | · · · | 2. Minike |
| Ope | rating table | • | • | n an | |
| | · · · · · · · · · · · · · · · · · · · | | | | |
| •••• | · · · · · · · · · · · · · · · · · · · | | | | - |
| | · | | | | |

p.13

| 1. Measuring devices: Raw water: Type Yenhuri Rassri Hossis and meter Capacity 118 to 2300 gpm Filtered water: -Type Modified Yenturi-type for Capacity 0 to 2000 gpm k: Laboratory - Room and bench space 220 s.f. Stöpe of tests provided for Ges Specifications Stöpe of tests provided for Ges Specifications T. Bypass to plant Units may be by spissed within plant T. Bypass to plant Units may be by spissed within plant Timergency intake Nome m. Is plant designed for 24-hour operation or what portion mission as required n. List types & capacities of emergency well & service pumping units Capacities capits Type Cantr. Cantra Capacity 900 gpm 900 gpm Suction Rd. 2' to 30' 160' Distribution SYSTEM Single or dual system Distribution SYSTEM Single or dual system Dooster Pumps (give operating pressures and locations) Interconnection with other system Is fire control provided in design? Cross connections Interconnection with other system Single or dual system | Location and strangement Separate continue, wash water high lift per 1. Chiorination: Type SALEONTION feed. Capacity | ep 21 04 11:45 | a | | | | ۴۰ |
|---|--|--|---|---|--|---|---|
| Location'suction and strangement Separate continue, wash water and with high lift per Location. Chlorinator Reson Point seplication presipitates effluent and/or (to clearweil) 1. Chlorinator. Chlorinator Reson Point seplication presipitates effluent and/or (to clearweil) 1. Measuring devices: Raw water: Type Venturi Insert Messle and meter CapacityO to 2000 gpm Filtered water: Type Modified Venturi-type for CapacityO to 2000 gpm K. Laboratory - Room and bench space 220 s.f. Stope of tests provided for | Location and strangement Separate constitues, wash water and high lift per 1. Chiorination: Type gaa-solution feed Capacity 400 Bs./day 1. Octation: Chiorinator Resen Foint application presidints affluent and/or is elearweil 1. Measuring devices: Raw water: Type Yoniuri laseri Measle and mease Capacity 18 to 2000 gpm Capacity 0 to 2000 gpm K. Laboratory - Room and bonch space 220 s.f. Stope of tests provided for See Specifications Bypass to plant Units may be by: passed within plant 1. Bypass to plant Units may be by: passed within plant 1. Bypass to plant Units may be by: passed within plant 1. Bypass to plant Units may be by: passed within plant 1. Bypass to plant Units may be by: passed within plant 1. Splant designed for 24-hour operation or what portion informitient, as required n. List types & capacities of emergency well & service pumping units Desolins capit Image: Service Pumps Proposed Service Pumps Type Camary 27 to 30 ¹ 1. String Bervice Pumps Stop 27 to 30 ¹ 1. Stop 10. 150 ³ 150 ³ 1. Stop 10. 150 ³ 150 ³ <t< th=""><th></th><th>ten forgeneric states and a state of the st</th><th></th><th></th><th></th><th>2-19-19-19-19-19-19-19-19-19-19-19-19-19-</th></t<> | | ten forgeneric states and a state of the st | | | | 2-19-19-19-19-19-19-19-19-19-19-19-19-19- |
| Location'suction and strangement Separate custicas, wash water hid high lift particulation in the location. 1. Chiorination: Type gaa-solution feed Capacity 400 Bs./day Location. Chiorinator Rosm Point application presipinator efficant and/or to eleasweil 1. Measuring devices: Raw water: Type Venturin Losent Measle and meter to eleasweil 2. Capacity 0 to 2000 gpm Filtered water: Type Modified Venturi-type filtered water: Type Modified Venturi-type filtered Capacity 0 to 2000 gpm Filtered water: Type Modified Venturi-type filtered Capacity 0 to 2000 gpm Filtered water: Type Modified Venturi-type filtered Capacity 0 to 2000 gpm Filtered water: Type Modified Venturi-type filtered Stope of tests provided for See Specifications Filtered 1. Bypass to plant Ualle may be by proceed within plant Filtered 1. Bypass to plant Ualle may be by proceed within plant Filtered 1. Bypass to plant Ualle may be by proceed within plant Filtered 1. Bypass to plant Ualle may be by proceed within plant Filtered 1. Bypass to plant Ualle may be by proceed within plant Filtered 1. Bypass to plant E - SERVICE PUNPING & DISTRIBUTION <t< td=""><td>Location and strangement Separate resticate, wash water in Might Hit per 1. Chiorination: Type SAL-Polution feed Capacity 400 Be./day Location Chiorination: Type SAL-Polution feed Capacity 400 Be./day Location Chiorination: Type SAL-Polution feed Capacity 400 Be./day Location Chiorination: Type Sale and meter to eleaswell Capacity 118 to 2300 grm Filtered water: Type Modified Venturi-type filtered water: Type Modified Venturi-type filtered water: Capacity 0 to 2000 grm Eleaswell K< Laboratory - Room and bonch space</td> 220 s.f. Stope of tests provided for See Specifications M: Isopass to plant Ualts may be b7.proced within plant Distright for 24-hour operation or what portion Intermitter, tap content of the second within plant n. List type & capacitize of emergency well & service pumping units Capacitize emitter n. List type & capacitize of emergency well & service pumping units Capacitize emitter riven high lift pumping Engine - generator set E - SERVICE PUMPING A DISTRIBUTION 1. E - SERVICE PUMPING A DISTRIBUTION E - SERVICE PUMPING A DISTRIBUTION 1. E - SERVICE PUMPING A DISTRIBUTION E -</t<> | Location and strangement Separate resticate, wash water in Might Hit per 1. Chiorination: Type SAL-Polution feed Capacity 400 Be./day Location Chiorination: Type SAL-Polution feed Capacity 400 Be./day Location Chiorination: Type SAL-Polution feed Capacity 400 Be./day Location Chiorination: Type Sale and meter to eleaswell Capacity 118 to 2300 grm Filtered water: Type Modified Venturi-type filtered water: Type Modified Venturi-type filtered water: Capacity 0 to 2000 grm Eleaswell K< Laboratory - Room and bonch space | | | | the first of the second s | 111 | adayi. 1 |
| Location'suction and strangement Separate custicas, wash water his his if per 1. Chiorination: Type Sal-solution feed Capacity 400 Be./day Location Chiorinator Rosen Point application presipinator effloats and/or it a clearwait J. Measuring devices: Raw water: Type Venixi Dasor Messle and meter Capacity 115 to 2100 gpm Filtered water: Type Modified Venixi-Sype for Capacity Capacity 0 to 2000 gpm Filtered water: Type Modified Venixi-Sype for Capacity 0 to 2000 gpm K. Laboratory - Room and bonch space 220 s.f. Stope of tests provided for Geo Specifications Stope of tests provided for Ze-bour operation or what portion Disormities, as required Stope of tests provided for Sec Specifications m. Is plant designed for 24-bour operation or what portion Disormities, as required Access of the second se | Location and strangement Separate contions, wash water him | | | | | | |
| | 1. Chlorination: Type gaa-solution feed Capacity 400 Bbs./day Iocation_Chlorinator Room Point application Presipinter effects and meter Capacity_118 to 3300 gram Filtered water: Type Modified Yesturi Jaser Heasle and meter Capacity_118 to 3300 gram Filtered water: Type Modified Yesturi type file Capacity_0 to 2000 gram Filtered water: Type Modified Yesturi type file Capacity_0 to 2000 gram Filtered water: Type Modified Yesturi type file Capacity_0 to 2000 gram Stope of tests provided for See Specifications 1. Boynass to plant Units may be by-passed within plant Address 1. Bypass to plant Name Address m. Is plant designed for 24-hour operation or what portion in the Second state of the service pumping units Caseoliss capital driven high hift pumpi Engine - generator set Type Camer: Camer: Camer: Camer: Camer: Camer: Camer: Type Camer: Camer: | Capacity | 19.009 gel | | | | |
| | 1. Chlorination: Type gaa-solution feed Capacity 400 Bbs./day Iocation_Chlorinator Room Point application Presipinter effects and meter Capacity_118 to 3300 gram Filtered water: Type Modified Yesturi Jaser Heasle and meter Capacity_118 to 3300 gram Filtered water: Type Modified Yesturi type file Capacity_0 to 2000 gram Filtered water: Type Modified Yesturi type file Capacity_0 to 2000 gram Filtered water: Type Modified Yesturi type file Capacity_0 to 2000 gram Stope of tests provided for See Specifications 1. Boynass to plant Units may be by-passed within plant Address 1. Bypass to plant Name Address m. Is plant designed for 24-hour operation or what portion in the Second state of the service pumping units Caseoliss capital driven high hift pumpi Engine - generator set Type Camer: Camer: Camer: Camer: Camer: Camer: Camer: Type Camer: Camer: | Location [*] s | action and arrange | ment | tions, wesh | velor end n | iga iin yo |
| <pre>is clearwell i. Measuring devices: Raw water: TypeYenhuri Rassri Rossie sai metter Capacity 0 to 2000 gpm Filtered water: -Type Modified Yesturi-type filtered vater: -Type fil</pre> | <pre>is clearwell i. Measuring devices: Raw water: TypeYeakuri Ressil and metter Capacity 116 to 2300 gpm Filtered water: -Type Modified Yesturi-type filtered water: -Type filtered water: -Type Modified Yesturi-type filtered water: -Type Modified Yesturi-type filtered water: -Type Modified Yesturi-type filtered water: -Type Modified Yesturi Material Structure Pumps filtered water:</pre> | | | | | | |
| 1. Measuring devices: Raw water: Type Yenhuri Rassri Hossis and meter Capacity 118 to 2300 gpm Filtered water: -Type Modified Yenturi-type for Capacity 0 to 2000 gpm k: Laboratory - Room and bench space 220 s.f. Stöpe of tests provided for Ges Specifications Stöpe of tests provided for Ges Specifications T. Bypass to plant Units may be by spissed within plant T. Bypass to plant Units may be by spissed within plant Timergency intake Nome m. Is plant designed for 24-hour operation or what portion mission as required n. List types & capacities of emergency well & service pumping units Capacities capits Type Cantr. Cantra Capacity 900 gpm 900 gpm Suction Rd. 2' to 30' 160' Distribution SYSTEM Single or dual system Distribution SYSTEM Single or dual system Dooster Pumps (give operating pressures and locations) Interconnection with other system Is fire control provided in design? Cross connections Interconnection with other system Single or dual system | <pre>is clearwell i. Measuring devices: Raw water: TypeYenturi Ressile sai metter Capacity 116 to 2300 gpm Filtered water: -Type Modified Yenturi-type filtered water: -Type filtere</pre> | Location | Chiorinator Room | Point applic | ation Protect | linter elling | at and/or |
| Filtered water: -Type Modified Vesturi-type flag Capacity Q to 2000 gpm Capacity Q to 2000 gpm K. Laboratory - Room and bench space 220 s.f. Stöps of tests provided for Ges Egecifications Mint designed for 24-hour operation or what portion Disormitices, as required n. Ldet types & capacities of emergency well & service pumping units Capacity Proposed Service Pumps Figure - generator set E - SERVICE PUMPING & DISTRIBUTION Stops proposed Service Pumps Type Capacity Proposed Service Pumps Type Capacity Distribution Stop prop Single or dual system BISTRIBUTION SYSTEM Single or dual system Proposid colspan="2" DISTR | Filtered water: -Type Modified Vesturi-type flag Capacity 0 to 2000 gpm Capacity 0 to 2000 gpm 220 s.f. k. Laboratory - Room and bench space 220 s.f. Stope of tests provided for Gee Specifications Stope of tests provided for Gee Specifications 1. Bypass.to plant Unlise may be by spaced within plant 1. Bypass.to plant Unlise may be by spaced within plant a. Is plant designed for 24-hour operation or what portion Disormitzens, as required n. List types & capacities of emergency well & service pumping units Casolics capits driven kigh lift pumpt Englas - generator set E - SERVICE PUMPING & DISTRIBUTION 1. Existing Service Pumps Proposed Service Pumps Type Centr. Centr. Capacity 900 gpm 900 gpm Suction Hd. Distribution System 2'to 3'0' Discharge Ed. Distribution System Booster Pumps (give operating pressures and locations) Interconnection with other system geoster Pumps (give operating pressures and locations) Is fire control provided in design? Describe doad-end conditions and necessi | | • * * | | te cles | rwell | e 1 |
| Capacity Room and bench space | Capacity Room and bench space | | | | | | ari-type fl |
| k. Laboratory - Room and bench space Scope of tests provided for See Specifications Scope of tests provided for See Specifications 1. Bypass to plant Units may be byperseed within plant 1. Bypass to plant Intermittent, es required m. Is plant designed for 24-hour operation or what portion Intermittent, es required n. List types & capacities of emergency well & service pumping units Caselise capit driven high lift pumpt Engine - generator set E Stating Service Pumps Proposed Service Pumps Type Capacity 900 gpm 900 ppm Suction fid. 160' 160' 160' Discharge fid. Iso 10' 2' to 30' 160' Remérke: | k. Laboratory - Room and bench space Scope of tests provided for See Specifications Scope of tests provided for See Specifications I. Bypass to plant Date may be bypassed within plant T. Bypass to plant Date may be bypassed within plant T. Bypass to plant Description Intermittent, as required m. Is plant designed for 24-hour operation or what portion intermittent, as required n. List types & capacities of emergency well & service pumping units driven high lift pumpi Englass - generator set E SERVICE PUMPINE & DISTRIBUTION t. Existing Service Pumps Type Only Spen Capacity 900 spen Suction. Ed. 150' Discharge Ed. Isoff 150' Nine' size plae Distribution SYSTEM Single or dual system cross connections Mine' size plae Residual pressure at peak load Is fire control provided in design? Describe dead-end conditions and necessity for flushing | | | | er:ype | | |
| k. Laborstory - Room and bonch space Stope of tests provided for See Specifications 1: Sypass to plant Units may be by pressed within plant 1: Sypass to plant Nome m. Is plant designed for 24-hour operation or what portion Intermittees, as required n. List types & capacities of emergency well & service pumping units Gesolins capits driven high lift pumpi Engine - generator set E - SERVICE PUMPING & DISTRIBUTION 1. Existing Service Pumps Proposed Service Pumps Type Court Capacity 900 gpm Suction Hd. 160' Discharge Rd. Iso' Remerks: Distribution SYSTEM Single or dual system Geoster Pumps (give operating pressures and locations) Interconnection with other system cross connections Min. size pipe Residual pressure at peak load Is fire control provided in design? Describe dead-end conditions and necessity for flushing | k. Laborstory - Room and bench space | Capacity | U to 2000 gpm | | | | |
| Take may be by proposed within plant Emergency intake Nome Mome Interesting of the service of the service pumping units Interesting of the service of the service pumping units Interesting of the service of the service pumping units Interesting service pumping units Interesting service pumping Proposed Service Pumps Type Centr. Centr. Type Centr. Centr. Type Centr. Centr. Centr. Centr. Centr. Type Centr. Centr. Centr. Type Centr. Centr. <th< td=""><td>Take may be by proceed within plant Emergency intake Mone Intergency intake Mone m. Is plant designed for 24-hour operation or what portion Intergency intake Mone m. Is plant designed for 24-hour operation or what portion Intergency intake Mone m. List types & capacities of emergency well & service pumping units Capacity Proposed Service Pumps Type Capacity Proposed Service Pumps Type Capacity Suction fid. Distribution System Distribution System Suction fid. Distribution System Suction fid</td><td>k. Laboratory</td><td>- Room and bench</td><td>space</td><td></td><td></td><td></td></th<> | Take may be by proceed within plant Emergency intake Mone Intergency intake Mone m. Is plant designed for 24-hour operation or what portion Intergency intake Mone m. Is plant designed for 24-hour operation or what portion Intergency intake Mone m. List types & capacities of emergency well & service pumping units Capacity Proposed Service Pumps Type Capacity Proposed Service Pumps Type Capacity Suction fid. Distribution System Distribution System Suction fid. Distribution System Suction fid | k. Laboratory | - Room and bench | space | | | |
| Take may be by proposed within plant Emergency intake Nome Mome Interesting of the service of the service pumping units Interesting of the service of the service pumping units Interesting of the service of the service pumping units Interesting service pumping units Interesting service pumping Proposed Service Pumps Type Centr. Centr. Type Centr. Centr. Type Centr. Centr. Centr. Centr. Centr. Type Centr. Centr. Centr. Type Centr. Centr. <th< td=""><td>Take may be by proceed within plant Emergency intake Mone Intergency intake Mone m. Is plant designed for 24-hour operation or what portion Intergency intake Mone m. Is plant designed for 24-hour operation or what portion Intergency intake Mone m. List types & capacities of emergency well & service pumping units Capacity Proposed Service Pumps Type Capacity Proposed Service Pumps Type Capacity Suction fid. Distribution System Distribution System Suction fid. Distribution System Suction fid</td><td>Scope of t</td><td>ests provided for_</td><td>See Specificatio</td><td></td><td></td><td></td></th<> | Take may be by proceed within plant Emergency intake Mone Intergency intake Mone m. Is plant designed for 24-hour operation or what portion Intergency intake Mone m. Is plant designed for 24-hour operation or what portion Intergency intake Mone m. List types & capacities of emergency well & service pumping units Capacity Proposed Service Pumps Type Capacity Proposed Service Pumps Type Capacity Suction fid. Distribution System Distribution System Suction fid. Distribution System Suction fid | Scope of t | ests provided for_ | See Specificatio | | | |
| Emergency intake_Nome n. Is plant designed for 24-hour operation or what portion intermittent, as required n. List types & capacities of emergency well & service pumping units Classifies engined I. List types & capacities of emergency well & service pumping units Classifies engined I. List types & capacities of emergency well & service pumping units Classifies engined I. List types & capacities of emergency well & service pumping units Classifies engined I. List types & capacities of emergency well & service pumping units Classifies engined I. List types & capacities of emergency well & service pumping units Classifies engined I. E - SERVICE PUMPING & DISTRIBUTION 1. Existing Service Pumps Proposed Service Pumps (Capacity Compared on the compared of the | Emergency intake | la construction and the second | | and the second | | 2 4 1 | ware the |
| Emergency intake | Emergency intake_Nome Nome m. Is plant designed for 24-hour operation or what portion Intermittent, as required n. List types & capacities of emergency well & service pumping units Caselias capit driven high lift pump; Englae - generator set Image: Constraint of the service pumps E - SERVICE PUMPING & DISTRIBUTION Proposed Service Pumps Type Constr. Constr. Capacity 900 gpm 900 ppm Suction. Rd. 2' to 10' 2' to 30' Discharge Rd. Iso' Iso' Remerks: | | | who has assessed with | hin plant | | |
| Emergency intake | Emergency intake | | 📜 💡 🖉 Valle ma | A the filling and and | | | والمرتب والمسود ووالأروع كال |
| Type Centr. Centr. Capacity 900 gpm 900 ppm Suction Hd. 2' to 10' 2' to 30' Discharge Hd. 160' 160' Remarks: | Type Centr. Centr. Capacity 900 gpm 900 ppm Suction Rd. 2' to 10' 2' to 30' Discharge Rd. 160' 160' Remarks: | m. Is plant d | intake None esigned for 24-hou & capacities of e | m operation or what emergency well & set | portion Inter | rmittest, as | required |
| Type POD gpm POD ppm Suction Hd. 2' to 10' 2' to 30' Discharge Hd. 160' 160' Remarks: | Type 900 gpm 900 ppm Suction Hd. 2' to 10' 2' to 30' Discharge Hd. 160' 160' Remarks: | m. Is plant d | intake None esigned for 24-hou & capacities of e h lift pump; Engle | nr operation or what emergency well & se ne - generator set | F portion | rmittest, as | required |
| Suction Hd. 2' to 10' 2' to 30' Discharge Hd. 150' 150' Remarks: | Suction Hd. 2' to 10' 2' to 30' Discharge Hd. 160' 150' Remarks: | m. Is plant d n. List types driven big | intake None esigned for 24-hou & capacities of e h lift pump; Engla E - SERVI | emergency well & set De - generator est ICE PUMPING & DISTR | t portion Inter rvice pumping | units Ces | sequired oline engin |
| Discharge Rd. 160* 160* Remarks: | Discharge Rd. 160° 160° Discharge Rd. Distribution SYSTEM Remarks: | m. Is plant d n. List types dziven hig | intake None esigned for 24-hou & capacities of e h lift pump; Engle E - SERVI xisting Service Pu | emergency well & set De - generator est ICE PUMPING & DISTR | Prop | units Cos osed Service | sequired oline engin |
| Discharge Ho. I < | Discharge Hd. Image: Image | m. Is plant d n. List types driven big 1. E | intake None esigned for 24-hou & capacities of e h lift pump; Engle E - SERVI xisting Service Pu | emergency well & set De - generator est ICE PUMPING & DISTR | Prop Centre 900 gpm | units Ces osed Service Centr. 900 pgm | elize engle Pumps |
| 2. DISTRIBUTION SYSTEM Single or dual systemBooster Pumps (give operating pressures and locations) Interconnection with other system cross connections Mine size pipe Residual pressure at peak load Is fire control provided in design? Describe dead-end conditions and necessity for flushing | 2. DISTRIBUTION SYSTEM Single or dual systemBooster Pumps (give operating pressures and locations) Interconnection with other system cross connections Mine size pipeResidual pressure at peak, load Is fire control provided in design? Describe dead-end conditions and necessity for flushing | m. Is plant do n. List types driven big 1. E Type Capacity Suction Hd. | intake None esigned for 24-hou & capacities of e h lift pump; Engla E - SERVI xisting Service Pu | emergency well & set De - generator est ICE PUMPING & DISTR | rvice pumping IBUTION Prop Centr. 900 gpm 2 ¹ to 10 ¹ | osed Service CONT. 900 pgm 2' to 30 | elize engle Pumps |
| 2. DISIRIBUTION SISTEM Single or dual systemBooster Pumps (give operating pressures and locations) Interconnection with other system cross connections Min. size pipe Residual pressure at peak load Is fire control provided in design? Describe dead-end conditions and necessity for flushing | 2. Distribution Sistem Single or dual system Booster Pumps (give operating pressures and locations) Interconnection with other system cross connections Mine size pipe Residual pressure at peak load Is fire control provided in design? Describe dead-end conditions and necessity for flushing | m. Is plant do n. List types driven big 1. E Type Capacity Suction Hd. | intake None esigned for 24-hou & capacities of e h lift pump; Engla E - SERVI xisting Service Pu | emergency well & set De - generator est ICE PUMPING & DISTR | rvice pumping IBUTION Prop Centr. 900 gpm 2 ¹ to 10 ¹ | osed Service CONT. 900 pgm 2' to 30 | elize engle Pumps |
| locations) | locations) | Emergency m. Is plant do n. List types driven hig driven hig Lapacity Capacity Suction Hd. Discharge Hd. Remarks: | intake None esigned for 24-hou & capacities of e h lift pump; Engle E - SERVI xisting Service Pu | emergency well & set De - generator est ICE PUMPING & DISTR | rvice pumping IBUTION Prop Centr. 900 gpm 2 ¹ to 10 ¹ | osed Service CONT. 900 pgm 2' to 30 | elize engle Pumps |
| Interconnection with other system cross connections Min. size pipe Residual pressure at peak load Is fire control provided in design? Describe dead end conditions and necessity for flushing | Interconnection with other system cross connections Min. size pipe Residual pressure at peak load Is fire control provided in design? Describe dead end conditions and necessity for flushing | Emergency m. Is plant d n. List types driven hig driven hig capacity Suction Hd. Discharge Hd. Remarks: | intake None esigned for 24-hou & capacities of e h lift pump; Engle E - SERVI xisting Service Pu | ir operation or what emergency well & set ne - generator set ICE PUMPING & DISTR Imps | rvice pumping IBUTION Prop Centr. 900 gpm 2 ¹ to 10 ¹ | osed Service CONT. 900 pgm 2' to 30 | elize engle Pumps |
| Interconnection with other system cross connections Min. size pipe Residual pressure at peak load Is fire control provided in design? Describe dead end conditions and necessity for flushing | Interconnection with other system cross connections Min. size pipe Residual pressure at peak load Is fire control provided in design? Describe dead end conditions and necessity for flushing | Emergency m. Is plant de n. List types driven big (1. Type Capacity Suction Hd. Discharge Hd. Remarks: 2. | intake Nome esigned for 24-hou & capacities of e h lift pump; Engle E - SERVI xisting Service Pu | ir operation or what emergency well & set of - generator set ICE PUMPING & DISTR Imps ISTRIBUTION SYSTEM | Prop Contro 900 gpm 2' to 10' 160' | units Cor osed Service Cantr. 900 ppr 2' to 30 150' | Pumps |
| Min. size pipe Residual pressure at peak load Is fire control provided in design? Describe dead end conditions and necessity for flushing | Min. size pipe Residual pressure at peak load Is fire control provided in design? Describe dead end conditions and necessity for flushing | Emergency m. Is plant de n. List types driven hig 1. E Type Capacity Suction Hd. Discharge Hd. Remarks: 2. Single or dual | intake | Ir operation or what emergency well & set de - generator est ICE PUMPING & DISTR Imps ISTRIBUTION SYSTEM Booster P | Prop Contro 900 gpm 2' to 10' 160' | units Cor osed Service Cantr. 900 ppr 2' to 30 150' | Pumps |
| Is fire control provided in design? Describe dead-end conditions and necessity for flushing | Is fire control provided in design? Describe dead end conditions and necessity for flushing | Emergency m. Is plant de n. List types driven big (a) (a) (c) (c) (c) (c) (c) (c) (c) (c | intake None esigned for 24-hou & capacities of e h lift pump; Engle E - SERVI xisting Service Pu b b) system | IN OPERATION OF What emergency well & sec DE - generator et ICE PUMPING & DISTR IMPS ISTRIBUTION SYSTEM Booster P | Tryice pumping rvice pumping IBUTION Prop Centr. 900 gpm 2' to 10' 160' umps (give op | units Cost osed Service Centr. 900 pgr 2' to 30 150' | Pumps |
| Describe dead-end conditions and necessity for flushing | Describe dead-end conditions and necessity for flushing | Emergency m. Is plant de n. List types driven hig t. Type Capacity Suction Hd. Discharge Hd. Remarks: 2. Single or dual locations) Interconnectio | intake None esigned for 24-hou & capacities of e h lift pump; Engle E - SERVI xisting Service Pu b system | IN OPERATION OF What emergency well & second of the second | Tryice pumping rvice pumping IBUTION Prop Centr. 900 gpm 2' to 10' 160' umps (give op cross connect | units Corrections | Pumps |
| | | Emergency m. Is plant de n. List types driven hig t. Type Capacity Suction Hd. Discharge Hd. Remarks: 2. Single or dual locations) Interconnectio | intake None esigned for 24-hou & capacities of e h lift pump; Engle E - SERVI xisting Service Pu b system | IN OPERATION OF What emergency well & second of the second | Tryice pumping rvice pumping IBUTION Prop Centr. 900 gpm 2' to 10' 160' umps (give op cross connect | units Corrections | Pumps |
| | | Emergency m. Is plant de n. List types driven hig driven hig 1. E Type Capacity Suction Hd. Discharge Hd. Remarks: 2. Single or dual locations) Interconnectio Min. size pipe | intake None esigned for 24-hou & capacities of e h lift pump; Engle E - SERVI xisting Service Pu b system | IT OPERATION OF What emergency well & set de - generator eet ICE PUMPING & DISTR IMPS ISTRIBUTION SYSTEM Booster P em Residual pressure a | Prop Contro 900 gpm 2' to 10' 160' umps (give op cross connect t peak, load | units Corrections | Pumps |
| | | Emergency m. Is plant de n. List types driven hig driven hig Capacity Suction Hd. Discharge Hd. Remarks: 2. Single or dual locations) Interconnectio Min. size pipe Is fire contro | intake None esigned for 24-hou & capacities of e h lift pump; Engle E - SERVI xisting Service Pu b system | ir operation or what emergency well & set de - generator eet ICE PUMPING & DISTR Imps ISTRIBUTION SYSTEM Booster P emResidual pressure a ign? | Prop Control 900 gpm 2' to 10' 160' umps (give op cross connect t peak, load | units Corrections | Pumps |
| | List lengths of new pipe lines 6* and larger. | Emergency m. Is plant de n. List types driven hig driven hig Capacity Suction Hd. Discharge Hd. Remarks: 2. Single or dual locations) Interconnectio Min. size pipe Is fire contro | intake None esigned for 24-hou & capacities of e h lift pump; Engle E - SERVI xisting Service Pu b system | ir operation or what emergency well & set de - generator eet ICE PUMPING & DISTR Imps ISTRIBUTION SYSTEM Booster P emResidual pressure a ign? | Prop Control 900 gpm 2' to 10' 160' umps (give op cross connect t peak, load | units Corrections | Pumps |

p.15

ت خرک و

· · ..

this application; otherwise plans and specifications must be re-submitted for

2: This approval is given with the understanding that upon the installation of such works, its operation shall be placed under the care of a competent person, whose gualifications are approved by the State Board of Health, and the operation shall be carried out according to best accepted practice and in accordance with the recommendations of the State Board of Health.

The official copies of plans and specificates 5500 months, this application have been scaled and stamped with the serial number of this application. Only such plans and specifications are included in this approval and any crasures, additions or alterations affecting the efficiency of operation or public health protective value of the proposed improvements will make such approvanull and void. Bigned Director, Bureas of Bander, Engineering Willen T. Surder, Marsher 1990

Biate Health Officer

List of Field Employees, Duties, and Allocations

(Deficiency 8)

Indiantown company, Inc. Test year ended 12/31/2003 List of Field Employees and Duties

| | | | | | | | Li | cense |
|--------------------|---|---------|---------|----------|------------|-------|-------|------------|
| Employee | Job Description | Water % | Sewer % | Refuse % | Roll-Off % | ITS % | Water | Wastewater |
| | | | | | | | _ | _ |
| James Hewitt | Superintendent Water & Wastewater | 39 | 61 | | | | В | В |
| Dean Smiley (1) | Plant Manager/Operator Wastewater Plant | 30 | 70 | | | | В | В |
| R.Guerrero | Water/Wastewater Fieldman | Hours | worked | | | | | |
| Robert. E. Maine | Water/Wastewater Fieldman | Hours | worked | | | | С | |
| Don Johnson | Plant Manager/Operator Wastewater Plant | 30 | 70 | | | | В | В |
| Ernie Watson | Plant Manager/Operator Water Plant | 50 | 50 | | | | В | В |
| Rochelle Butts (2) | Water Fieldman | 100 | | | | | | |
| Eugene Smith | Wastewater Fieldman | | 100 | | | | | |
| Anthony Smith | Water Fieldman | 100 | | | | | | |

(1) Terminated 2003 Don Johnson took Dean Smiley's place, Ernie Watson took Don Johnson's place

(2) Terminated 01/07/2004 replaced by Anthony Smith at 7.50 per hour

a

All salaries are charged to salaries expense in the appropriate division (water, wastewater, refuse, rolloff, ITS). No salaries are capitalized.

Fieldman responsibilities are meter reading, leak repair, customer complaints, line marking, and any other duties assigned by the superintendent or plant managers.

All salaries except for fieldman are allocated on the basis of a review by management of each position and interviewing each employee to get a feel for how many hours a week are worked in each position.

Fieldmen fill out a weekly timesheet showing what actual hours were spent on which job.

List of Vehicles and Basis of Allocation to the Utility

(Deficiency 9)

Indiantown Company, Inc. Vehicle listing Water/Sewer

| | | | | Water | Wastewater |
|-------------|---------|--------------------------|-------|-------|------------|
| Driver | Trk No. | Make and Year | Color | % | % |
| R. Post | | 1998 Dodge Durango | Black | 10 | 10 |
| None | 15 | 1993 chevy (Spare Truck) | White | | |
| A. Smith | 16 | 1997 Ford | White | 50 | 50 |
| E. Watson | 17 | 1995 Ford | Red | 50 | 50 |
| boom truck | 18 | 1989 ford | White | 25 | 75 |
| J. Hewett | 20 | 1999 Dodge | Red | 39 | 61 |
| R. Maine | 22 | 2001 Dodge Ram | White | 50 | 50 |
| D. Johnson | 23 | 2004 Dodge Ram | White | 30 | 70 |
| R. Guerrero | 24 | 2004 Dodge Ram | White | 50 | 50 |

All vehicles are owned by the utility.

R. Post vehicle expense is allocated on his management fee expense allocation approved in the last rate case. 10% water and 10% wastewater

R. Maine, E. Watson & R. Guerrero are all outside fieldmen doing both water and wastewater duties. They are allocated 50/50 water and sewer

E. Watson is plant manager at the water plant with a B license in water and wastewater he can work at both plants He is allocated 50% water and 50% wastewater

D. Johnson is plant manager at the sewer plant. The sewer plant requires more time and maintenance than the water plant, therefore he is charged 30% water and 70% sewer. He holds B permits in both water and wastewater

Boom truck is used mostly to pull pumps at the wastewater lift stations. On occasion it could be used to pull a pump for the water plant. Allocation for the boom truck is 25% water and 75% wastewater

J. Hewett is superintendent of the water and wastewater plant with the wastewater plant requiring more maintenance. He is charged 61% to wastewater and 39% to water.

4

South Florida Water Management District Pumpage Reports December 2002 through December 2003 (New Information)

 $x^{+} \leq y$



7.

South Florida Water Management District *Pumpage Report*

This report must be completed and submitted monthly to the South Florida Water Management District as required by your Permit.

PLEASE COMPLETE ITEMS 1 THRU 7.

- 4. Report Due: END OF EACH MONTH
- 5. Month: _____ DECEMBER, 2002.

| | | | | DAY | 16 | 641,000 | GALLONS |
|------------|--------|---------------------|---------------------------|--|--------------|---------------------|------------------|
| DAY | 1 | 646,000 | GALLONS | | 17 | 528,000 | GALLONS |
| | 2 | 663,000 | GALLONS | | 18 | 685,000 | GALLONS |
| | 3 | 597,000 | GALLONS | | 19 | 604,000 | GALLONS |
| | 4 | 612,000 | GALLONS | | 20 | 567,000 | GALLONS |
| | 5 | 622,000 | GALLONS | | 21 | 559,000 | GALLONS |
| | 6 | 647,000 | GALLONS | | 22 | 660,0000 | GALLONS |
| | 7 | 524,000 | GALLONS | | 23 | 585,000 | GALLONS |
| | 8 | 588,000 | GALLONS | | 24 | 586,000 | GALLONS |
| | 9. | 661,000 | GALLONS | | 25 | 683,000 | GALLONS |
| | 10 | 585,000 | GALLONS | | 26 | 597,000 | GALLONS |
| | 11 | 535,000 | GALLONS | | 27 | 603,000 | GALLONS |
| | 12 | 552,000 | GALLONS | | 28 | 533,000 | GALLONS |
| | 13 | 538,000 | GALLONS | | 29 | 725,000 | GALLONS |
| | 14 | 555,000 | GALLONS | | 30 | 664,000 | GALLONS |
| | 15 | 640,000 | GALLONS | | 31 | 643,000 | GALLONS |
| | тот | AL MONTHLY P | UMPAGE | 18,928,00 | 0 | GALL | DNS ¹ |
| N (R . | | | PORF | RT A. GUERRE | חמי | | |
| Name of Po | rion C | completing Form: | | Funt or To | | | · |
| Signature: | | Kiber | A | queners | | Data | : 01/07/03 |
| | | RETURN TO: ATIN: | South Flori Regulation | da Water Mana n Department/V alm Beach, Flor | gem Vater | ent District Use | |
| | | P. O. Box 246 | 80, West P | alm Beach, Flor | ida 3 | 3416-4680 | |

۱



South Florida Water Management District Pumpage Report

This report must be completed and submitted monthly to the South Florida Water Management District as required by your Permit.

PLEASE COMPLETE ITEMS 1 THRU 7.

| 1 Permit Number:_ | 43-00041-W | | 1 |
|---------------------|-----------------------------|---------|--|
| 2 Issued to: | INDIANTOWN COMPANY, INC. | | •••••••••••••••••••••••••••••••••••••• |
| Address: | P.O. BOX 397 | | |
| City, State, 2 | ip: INDIANTOWN, FLORIDA 349 | 56-0397 | |
| Phone Num | per: (72) 597-2121 | | · · · · · · · · · · · · · · · · · · · |
| 3. Recording Period | AS REQUIRED BY YOUR PERMIT | | |
| 4. Report Due: ENI | OF EACH MONTH | | |

5. Month: JANUARY, 2003

| | | | _ | | DAY | 16 | 735,000 | GALLONS |
|-----|------|--------------|---------|-------|-------|----|---------|---------|
| DAY | 1 | 683,000 | GALLONS | | | 17 | 697,000 | GALLONS |
| | 2 | 560,000. | GALLONS | | | 18 | 659,000 | GALLONS |
| | 3 | 608,000 | GALLONS | | ļ | 19 | 611,000 | GALLONS |
| | 4 | 529,000 | GALLONS | | | 20 | 707,000 | GALLONS |
| • | 5 | 615,000 | GALLONS | | | 21 | 684,000 | GALLONS |
| | 6 | 700,000 | GALLONS | : | | 22 | 698,000 | GALLONS |
| | 7 | 750,000 | GALLONS | | | 23 | 718,000 | GALLONS |
| | 8 | 626,000 | GALLONS | | | 24 | 710,000 | GALLONS |
| | 9 | 262,000 | GALLONS | | | 25 | 629,000 | GALLONS |
| | 10 | 980,000 | GALLONS | | | 26 | 728,000 | GALLONS |
| 5 | 11 | 702,000 | GALLONS | | | 27 | 790,000 | GALLONS |
| | 12 | 654,000 | GALLONS | | | 28 | 659,000 | GALLONS |
| | 13 | 671,000 | GALLONS | | | 29 | 708,000 | GALLONS |
| | 14 | 649,000 | GALLONS | | | 30 | 707,000 | GALLONS |
| | 15 | 642,000 | GALLONS | | • | 31 | 713,000 | GALLONS |
| | τοτι | AL MONTHLY P | UMPAGE | 20,78 | 34,00 | 0 | GALLO |)HS |

6. Name of Person Completing Form: ROBERT A. GUERRERO

Frint or Type Robert A. Suemero 7. Signature: Data: 02/05/03 RETURN TO: South Florida Water Management District ATTN: Regulation Department/Water Use P. O. Box 74580, West Palm Beach, Florida 33416-4580



7.

South Florida Water Management District Pumpage Report

and the second second

This report must be completed and submitted monthly to the South Florida Water Management District as required by your Permit.

.

PLEASE COMPLETE ITEMS 1 THRU 7.

-) Permit Number: 43-00041-W
- 2 Issued to: INDIANTOWN COMPANY, INC. Address: P.O. BOX 397
 - _____
 - City, State, Zip: INDIANTOWN, FLORIDA 34956-0397

Phone Number: (772) 597-2121

- 3. Recording Period: AS REQUIRED BY YOUR PERMIT
- 4. Report Due: END OF EACH MONTH
- 5. Month: ______FEBRUARY, 2003

| | | | | DAY | 16 | 667 000 | GALLONS |
|-------------|--------|-----------------|----------------------------------|-------------|-------|---------|-------------------|
| DAY . | 1 | | GALLONS | | 17 | 667,000 | 4 . |
| | - | 669,000 | GALLONS | | | 606,000 | GALLONS |
| | 2 | 688,000 | GALLONS | | 18 | 542,000 | GALLONS |
| | 3 | 700,000 | GALLONS | | 19 | 578,000 | GALLONS |
| | 4 | 712,000 | GALLONS | | 20 | 584,000 | GALLONS |
| | 5 | 653,000 | GALLONS | | 21 | 534,000 | GALLONS |
| | 6 | 610,000 | GALLONS | | 22 | 522,000 | GALLONS |
| | 7 | 639,000 | GALLONS | | 23 | 573,000 | GALLONS |
| | 8 | 604,000 | GALLONS | | 24 | 561,000 | GALLONS |
| | 9 | 592,000 | GALLONS | | 25 | 605,000 | GALLONS |
| | 10 | 653,000 | GALLONS | | 26 | 559,000 | GALLONS |
| | 11 | 602,000 | GALLONS | | 27 | 565,000 | GALLONS |
| | 12 | 647,000 | GALLONS | | 28 | 760,000 | GALLONS |
| | 13 | 602,000 | GALLONS | : | 29 | | GALLONS |
| | 14 | 590,000 | GALLONS | | 30 | | GALLONS |
| | 15 | 696,000 | GALLONS | | 31 | | GALLONS |
| | тоти | AL MONTHLY P | | 17,313,00 | 00 | GALL | DNS |
| Name of Per | rion C | ompleting Form: | ROBERT A | . GUERREI | RO | | |
| | | RIA | 17 | Front or Ty | /pa | | |
| Signature: | | Kobert | A. Buer | rest | | Data | : <u>03/10/03</u> |
| | | ATTN: | South Florida V Regulation De | rpartment∕V | Vater | Vse | |

P. O. Box 24680, West Palm Beach, Florida 33416-4680

.....



6.

7.

South Florida Water Management District Pumpage Report

This report must be completed and submitted monthly to the South Florida Water Management District as required by your Permit.

PLEASE COMPLETE ITEMS 1 THRU 7.

| ۱. | Permit Number: 43-00041-W |
|----|--|
| 2 | ISSUED TO: INDIANTOWN COMPANY, INC. |
| | Address: P.O. BOX 397 |
| | City, State, Zip: INDIANTOWN, FLORIDA 34956-0397 |
| | Phone Number: (772) 597-2121 |
| 3. | Recording Period: AS REQUIRED BY YOUR PERMIT |
| 4. | Report Due: END OF EACH MONTH |

5. Month: ______ MARCH _ 20.03

| | | | | | DAY | 16 | 594,000 | GALLONS |
|-------------|--------|---------------------|-------------------------|----------|----------------------|--------|--------------|----------------|
| DAY | 1 | 615,000 | GALLONS | | | 17 | 580,000 | GALLONS |
| | 2 | 640,000. | GALLONS | | | 18 | 509,000 | GALLONS |
| | 3 | 640,000 | GALLONS | | | 19 | 489,000 | GALLONS |
| | 4 | 598,000 | GALLONS | | | 20 | 506,000 | GALLONS |
| | 5 | 572,000 | GALLONS | | | 21 | 494,000 | GALLONS |
| | 6 | 701,000 | GALLONS | | | 22 | 509,000 | GALLONS |
| | 7 | 653,000 | GALLONS | | | 23 | 562,000 | GALLONS |
| | 8 | 610,000 | GALLONS | | | 24 | 558,000 | GALLONS |
| | 9 | 656,000 | GALLONS | | | 25 | 512,000 | GALLONS |
| | 10 | 645,000 | GALLONS | | | 26 | 515,000 | GALLONS |
| 2 | 11 | 590,000 | GALLONS | | | 27 | 511,000 | GALLONS |
| | 12 | 625,000 | GALLONS | | | 28 | 626,000 | GALLONS |
| | 13 | 589,000 | GALLONS | | | 29 | 423,000 | GALLONS |
| | 14 | 596,00 | GALLONS | • | | 30 | 544,000 | GALLONS |
| | 15 | 531,000 | GALLONS | | | 31 | 555,000 | GALLONS |
| | тот | AL MONTHLY P | VMPAGE | 17 | ,758, | 000 | GALLO | DN5 |
| | | | | | | | | |
| Name of Per | rson C | ompleting Form: | ROBE | CRT A. G | OERRE Frint Si Ty | RO | | |
| Signature: | | Robert | A. / | Juene | 20 | r | Data: | 4/07/03 |
| | | BETHEN TA. | Couth Flor | | | | ant District | |
| | | RETURN TO: ATTN: | South Flor Regulatio | | | | | |
| | | | | | 1 21 | 1.1. 3 | 7442 4280 | |

٩



South Florida Water Management District Pumpage Report

This report must be completed and submitted monthly to the South Florida Water Management District as required by your Permit.

PLEASE COMPLETE ITEMS 1 THRU 7.

| 1 | Permit Number: | 43-00041-W | |
|----|--------------------|-------------------------------------|-----|
| 2 | Issued to: | INDIANTOWN COMPANY, INC. | |
| | Address: | Р.О. ВОХ 397 | |
| | City, State, | Zip: INDIANTOWN, FLORIDA 34956-0397 | |
| | Phone Num | ber: { 772} 597-2121 | |
| 3. | . Recording Period | AS REQUIRED BY YOUR PERMIT | |
| 4 | Report Due: EN | D OF EACH MONTH | : \ |
| | | | |

5. Month:______ ARRIL, 2003

| | | | | DAY | 16 | 822,000 | GALLONS |
|-----|-----|--------------|---------|--------|------|---------|---------|
| DAY | 1 | 577,000 | GALLONS | | 17 | 888,000 | GALLONS |
| | 2 | 479,000 | GALLONS | | 18 | 848,000 | GALLONS |
| | 3 | 588,000 | GALLONS | | 19 | 845,000 | GALLONS |
| | 4 | 573,000 | GALLONS | | 20 | 790,000 | GALLONS |
| | 5 | 601,000 | GALLONS | • | 21 | 850,000 | GALLONS |
| | 6 | 607,000 | GALLONS | | 22 | 860,000 | GALLONS |
| | 7 | 640,000 | GALLONS | | 23 | 716,000 | GALLONS |
| | 8 | 618,000 | GALLONS | | 24 | 714,000 | GALLONS |
| | 9 | 683,000 | GALLONS | | 25 | 861,000 | GALLONS |
| | 10 | 565,000 | GALLONS | | 26 | 598,000 | GALLONS |
| | 11 | 552,000 | GALLONS | | 27 | 621,000 | GALLONS |
| | 12 | 603,000 | GALLONS | | 28 | 610,000 | GALLONS |
| | 13 | 719,000 | GALLONS | : | 29 | 590,000 | GALLONS |
| | 14 | 732,000 | GALLONS | | 30 | 552,000 | GALLONS |
| | 15 | 713,000 | GALLONS | | 31 | | GALLONS |
| | TOT | AL MONTHLY P | UMPAGE | 20.415 | .000 | GALLO | NS |

6. Name of Person Completing Form: ROBERT A GUERRERO Frint of Type

Kobert R.

7. Signature:

Ĺ,

Data: 05/09/03

RETURN TO: South Florida Water Management District ATTN: Regulation Department/Water Use P. O. Box 24680, West Palm Beach, Florida 33416-4680



7.

South Florida Water Management District *Pumpage Report*

This report must be completed and submitted monthly to the South Florida Water Management District as required by your Permit.

PLEASE COMPLETE ITEMS 1 THRU 7.

| ١ | Permit Number: 43-00041-W |
|----|--|
| 2 | ISSUED TO: INDIANTOWN COMPANY, INC. |
| | Address: P.O. BOX 397 |
| | City, State, Zip: INDIANTOWN, FLORIDA 34956-0397 |
| | Phone Number: (772) 597-2121 |
| 3. | Recording Period: AS REQUIRED BY YOUR PERMIT |
| 4. | Report Due: END OF EACH MONTH |

| | | | | | UAY | 16 | 636,000 | GALLONS |
|------|-----------|-------|-----------------|--------------|--|----------|---------|------------------|
| | DAY . | 1 | 553,000 | GALLONS | | 17 | 623,000 | GALLONS |
| | | 2 | 540,000 | GALLONS | | 18 | 600,000 | GALLONS |
| | • | 3 | 603,000 | GALLONS | | 19 | 664,000 | GALLONS |
| | | 4 | 647,000 | GÁLLONS | | 20 | 599,000 | GALLONS |
| | | 5 | 752,000 | GALLONS | | 21 | 651,000 | GALLONS |
| | | 6 | 618,000 | GALLONS | | 22 | 663,000 | GALLONS |
| | | 7 | 760,000 | GALLONS | | 23 | 668,000 | GALLONS |
| | | 8 | 669,000 | GALLONS | | 24 | 602,000 | GALLONS |
| | | 9 | 653,000 | GALLONS | | 25 | 542,000 | GALLONS |
| | | 10 | 607,000 | GALLONS | | 26 | 623,000 | GALLONS |
| | . 2 | 11 | 734,000 | GALLONS | | 27 | 676,000 | GALLONS |
| | | 12 | 831,000 | GALLONS | | 28 | 483,000 | GALLONS |
| | | 13 | 671,000 | GALLONS | : | 29 | 524,000 | GALLONS |
| | | 14 | 671,000 | GALLONS | | 30 | 518,000 | GALLONS |
| | | 15 | 751,000 | GALLONS | | 31 | 525,000 | GALLONS |
| | | TOTA | AL MONTHLY P | UMPAGE [| 19,657,00 | 00 | GALLO | 246 |
| Мап | ne of Per | son C | ompleting Form: | ROBER | T A. GUERREI | | | |
| Sint | nature: | | Pehat. | A. Ju | Print by Typ | H | | |
| 2191 | | | | | | | | <u>06/03/0</u> 3 |
| | | | AITN; | Regulation | la Water Manar Department/W alm Beach, Flori | ater | Use | |
| | | | 1. A. BA. (45 | NEV, 1953LF(| uu aseni' 1010 | ñg 1: | 19-956U | |

ŕ



6

7

South Florida Water Management District *Pumpage Report*

This report must be completed and submitted monthly to the South Florida Water Management District as required by your Permit.

PLEASE COMPLETE ITEMS 1 THRU 7.

| E | Permit Number: | 43-00041-W |
|----|-------------------|------------------------------------|
| 2 | Issued to: | INDIANTOWN COMPANY, INC. |
| | Address: | P.O. BOX 397 |
| | City, State, Z | ip: INDIANTOWN, FLORIDA 34956-0397 |
| | Phone Numt | per: (772) 597-2121 |
| 3. | Recording Period: | AS REQUIRED BY YOUR PERMIT |
| 4. | Report Due: END | OF EACH MONTH |

5. Month: ______ JUNE 2003

| | | | DAY | 15 | - 532,000 | GALLONS | |
|------------|---|------------------|----------------------------|------------------|----------------|--------------------|--|
| DAY . | 1 | 590,000 | GALLONS | 17 | 472,000 | GALLONS | |
| | 2 | 561,000 | GALLONS | 18 | 474,000 | GALLONS | |
| · | 3 | 552,000 | GALLONS | 19 | 482,000 | GALLONS | |
| | 4 | 518,000 | GÁLLONS | 20 | 467,000 | GALLONS | |
| | 5 | 504,000 | GALLONS | 21 | 515,000 | GALLONS | |
| | 6 | 500,000 | GALLONS | 22 | 460,000 | GALLONS | |
| | 7 | 461,000 | GALLONS | 23 | _505.000 | GALLONS | |
| | 8 | 509,000 | GALLONS | 24 | 560,000 | GALLONS | |
| | 9 | 518,000 | GALLONS | 25 | 496,000 | GALLONS | |
| | 10 | 475,000 | GALLONS | 26 | 484,000 | GALLONS | |
| : | 11 | 473,000 | GALLONS | 27 | 518,000 | GALLONS | |
| | 12 | 495,000 | GALLONS | 28 | 531,000 | GALLONS | |
| | 13 | 483,000 | GALLONS | 29 | 522,000 | GALLONS | |
| | 14 | 490,000 | GALLONS | 30 | 405,000 | GALLONS | |
| | 15 | 485,000 | GALLONS | 31 | | GALLONS | |
| | тот | AL MONTHLY P | UMPAGE 15,037, | 000 | GALL | ONS | |
| Name of Pe | rson C | ompleting Form:_ | ROBERT A. GUERRE | RO | | | |
| Signature: | | Robert A. | 17 | | Date | : <u>07%07/0</u> 3 | |
| | RETURN TO: South Florida Water Management District ATTN: Regulation Department/Water Use P. Q. Boy 24680, West Palm Beach, Florida 33416-4680 | | | | | | |
| | | P. U. BUJ (44 | 56a' aassi lquu əzgəl' lia | 1198 9 1198 9 | 3-4 I W. 4890W | | |

ł



6

7.

South Florida Water Management District Pumpage Report

This report must be completed and submitted monthly to the South Florida Water Management District as required by your Permit.

PLEASE COMPLETE ITEMS 1 THRU 7.

1 Permit Number: 43-00041-W

| | | | |
|----|-------------------|------------------------------------|------|
| 2 | Issued to: | INDIANTOWN COMPANY, INC. | |
| | Address: | Р.О. ВОХ 397 | |
| | City, State, Z | ip: INDIANTOWN, FLORIDA 34956-0397 | |
| | Phone Numb | Der: (772) 597-2121 | • |
| 3. | Recording Period: | AS REQUIRED BY YOUR PERMIT | |
| | Dent Dent END | | |

- 4. Report Due: END OF EACH MONTH
- 5. Month:______JULY_, 20.03___

| | | | | | DAY | 16 | 506,000 | GALLONS |
|-------------|--------|--------------------------------------|-----------|-----------|-----------|------------|--------------------------|-------------------|
| DAY | 1 | 526,000 | GALLONS | | | 17 | 492,000 | GALLONS |
| | 2 | 531,000 | GALLONS | | | 18 | 561,000 | GALLONS |
| | Э | 549,000 | GALLONS | | | 19 | 485,000 | GALLONS |
| | 4 | 467,000 | GALLONS | | | 20 | 607,000 | GALLONS |
| | 5 | 513,000 | GALLONS | | | 21 | 518,000 | GALLONS |
| | 6 | 603,000 | GALLONS | | | 22 | 584,000 | GALLONS |
| | 7 | 497,000 | GALLONS | | | 23 | 500,000 | GALLONS |
| | 8 | 559,000 | GALLONS | | | 24 | 482,000 | GALLONS |
| | 9 | 486,000 | GALLONS | | | 25 | 458,000 | GALLONS |
| | 10 | 567,000 | GALLONS | | | 26 | 495,000 | GALLONS |
| : | 11 | 517,000 | GALLONS | | | 27 | 480,000 | GALLONS |
| | 12 | 527,0000 | GALLONS | | | 28 | 480,000 | GALLONS |
| | 13 | 616,000 | GALLONS | | | 29 | 620,000 | GALLONS |
| | 14 | 540,000 | GALLOHS | | | 30 | 476,000 | GALLONS |
| | 15 | 519,000 | GALLONS | | | 31 | 517,000 | GALLONS |
| | тоти | AL MONTHLY P | VMPAGE | 16,27 | 8,000 |) | GALL | 0 N 5 |
| Name of Per | rson C | ompleting Form:_ | ROBE | RT A. GU | ERREI | RÖ | | |
| Signature: | | Robert A. | Bur | P | net or Ty | F 4 | Data | " <u>CS/07/03</u> |
| | | RETURN TO: ATTN: P. O. Boy 244 | Regulatio | n Departr | v≥ntM | /ater | ent Di strict | |



6

7.

South Florida Water Management District Pumpage Report

This report must be completed and submitted monthly to the South Florida Water Management District as required by your Permit.

PLEASE COMPLETE ITEMS 1 THRU 7.

| ۱ | Permit Number: 43-00041-W |
|----|--|
| 2 | ISSUED to: INDIANTOWN COMPANY, INC. |
| | Address: P.O. BOX 397 |
| | City, State, Zip: INDIANTOWN, FLORIDA 34956-0397 |
| | Phone Number: (|
| 3. | Recording Period: AS REQUIRED BY YOUR PERMIT |
| 4. | Report Due: END OF EACH MONTH |

5. Month:______AUGUST_, 2003

| | | | | DAY | 16 | 585,0 | 00 | GALLONS |
|------------|--------|-----------------|---------------|-------------|------|-----------------------|------------|------------------|
| DAY . | ſ | | GALLONS | | 17 | 554,00 | | GALLONS |
| | [| | GALLONS | | 18 | 592,0 | | GALLONS |
| | E | 501,000 | GALLONS | | 19 | 551,0 | | GALLONS |
| | 4 | 667,000 | GALLONS | | 20 | 578,0 | | GALLONS |
| | 5 | 562,000 | GALLONS | | 21 | 545,0 | | GALLONS |
| | 6 | 556,000 | GALLONS | | 22 | | | GALLONS |
| | 7 | 579,000 | GALLONS | | 23 | <u>546,0</u> 530.0 | | GALLONS |
| | 8 | 543,000 | GALLONS | | 24 | | | GALLONS |
| | 9 | 526,000 | GALLONS | | 25 | 573,00 590,00 | | GALLONS |
| | 10 | 5727000 | GALLONS | | 26 | 614,0 | | GALLONS |
| , - | 11 | 561,000 | GALLONS | | 27 | ***** | | GALLONS |
| | 12 | 561,000 | GALLONS | | 28 | 581,0 | •• | GALLONS |
| | 13 | 567,000 | GALLONS | | 29 | 477,0 | | GALLONS |
| | 14 | 484,000 | GALLONS | | 30 | 546,00 | | GALLONS |
| | 15 | 590,000 | GALLONS | | 31 | 630,0 | ****** | GALLONS |
| | | | | | | 714,0 | | 3 |
| | 1014 | AL MONTHLY P | | 17,567,0 | 00 | | GALLO | N3 |
| Name of Pe | rson C | ompleting Form: | Robert | A. Guerre | ro | | | |
| | | • | | Frint ry Ty | n- | | | |
| Signature: | | A ober | t d | Maney | Z | | Dete: | <u>09/08/0</u> 3 |
| | | RETURN TO: | South Florida | Water Mana | gem. | ent Distric | t . | |

ATTN: Regulation Department/Water Use P. Q. #by 24680, West Palm Beach, Florida 33416-4680



δ.

7.

South Florida Water Management District Pumpage Report

This report must be completed and submitted monthly to the South Florida Water Management District as required by your Permit.

PLEASE COMPLETE ITEMS 1 THRU 7.

| 1 | Permit Number: 43-00041-W |
|----|--|
| 2 | Issued to: INDIANTOWN COMPANY, INC. |
| | Address: P.O. BOX 397 |
| | City, State, Zip: INDIANTOWN, FLORIDA 34956-0397 |
| | Phone Number: (772) 597-2121 |
| 3. | Recording Period: AS REQUIRED BY YOUR PERMIT |
| | |

- 4. Report Due: END OF EACH MONTH
- 5. Month: SEPTEMBER, 2003

1.1.4

A. 1993

| | | | | DAY | 16 | 553,000 | GALLONS | |
|--|----|----------|---------|-----|----|---------|---------|--|
| DAY | 1 | 636,000 | GALLONS | | 17 | 525,000 | GALLONS | |
| | 2 | 717,000 | GALLONS | | 18 | 533,000 | GALLONS | |
| | З | 720,000 | GALLONS | | 19 | 492,000 | GALLONS | |
| | 4 | 562,000 | GALLONS | | 20 | 589,000 | GALLONS | |
| | 5 | 441,0000 | GALLONS | | 21 | 549,000 | GALLONS | |
| | 6 | 530,000 | GALLONS | | 22 | 578,000 | GALLONS | |
| | 7 | 458,000 | GALLONS | | 23 | 531,000 | GALLONS | |
| | 8 | 440,000 | GALLONS | | 24 | 559,000 | GALLONS | |
| | 9 | 517,000 | GALLONS | | 25 | 526,000 | GALLON5 | |
| | 10 | 524,000 | GALLONS | | 26 | 492,000 | GALLONS | |
| | 11 | 499,000 | GALLONS | | 27 | 452,000 | GALLONS | |
| | 12 | 606,000 | GALLONS | | 28 | 527,000 | GALLONS | |
| | 13 | 543,000 | GALLONS | : | 29 | 529,000 | GALLONS | |
| | 14 | 550,000 | GALLONS | | 30 | 515,000 | GALLONS | |
| | 15 | 555,000 | GALLONS | | 31 | | GALLONS | |
| TOTAL MONTHLY PUMPAGE 16,238,000 GALLONS | | | | | | | | |
| Name of Person Completing Form: ROBERT A, GUERRERO | | | | | | | | |
| Signature: Robert A. Sucemen Date: 10/10/03 | | | | | | | | |
| RETURN TO: South Florida Water Management District ATTN: Begulation Department/Water Use P. O. 80× 24680, West Palm Beatti, Florida 33416-4680 | | | | | | | | |

с.; ^н



-

South Florida Water Management District *Pumpage Report*

This report must be completed and submitted monthly to the South Florida Water Management District as required by your Permit.

PLEASE COMPLETE ITEMS 1 THRU 7.

| 1 | Permit Number: | . 4 | 3-00041-W | | | | | | | | |
|----|---|--------------------------|-----------------|---------|--------------|------|--------|-----------|--|--|--|
| 2 | Issued to: | INDIANTOWN COMPANY, INC. | | | | | | | | | |
| | Address: P.O. BOX 397 | | | | | | | | | | |
| | City, State, Zip: INDIANTOWN, FLORIDA 34956-0397 | | | | | | | | | | |
| | Phone Number: (597-2121 | | | | | | | | | | |
| 3. | Recording Period: AS REQUIRED BY YOUR PERMIT | | | | | | | | | | |
| 4. | Report Due: END OF EACH MONTH | | | | | | | | | | |
| 5. | Month:OCTOBER_, 2003 | | | | | | | | | | |
| | | | | | DAY | 16 | 556,00 | 0 GALLONS | | | |
| | DAY | 1 | 435,000 | GALLONS | | 17 | 533,00 | O GALLONS | | | |
| | | 2 | 491,000. | GALLONS | | 18 | 588,00 | 0 GALLONS | | | |
| | | Э | 529,000 | GALLONS | · | 19 | 710,00 | O GALLONS | | | |
| | | 4 | 424,000 | GÁLLONS | | 20 | 630,00 | O GALLONS | | | |
| | | 5 | 543,000 | GALLONS | · | 21 | 556,00 | O GALLONS | | | |
| | | 6 | 574,000 | GALLONS | | 22 | 517,00 | O GALLONS | | | |
| | | 7 | 532,000 | GALLONS | | 23 | 534,00 | O GALLONS | | | |
| | | 8 | 550,000 | GALLONS | | 24 | 548,00 | 0 GALLONS | | | |
| | - | 9 | 577,000 | GALLONS | | 25 | 588,00 | O GALLONS | | | |
| | | 10 | 563,000 | GALLONS | | 26 | 681,00 | O GALLONS | | | |
| | - | 11 | 584,000 | GALLONS | | 27 | 551,00 | O GALLONS | | | |
| | | 12 | 573,0000 | GALLONS | | 28 | 546,00 | GALLONS | | | |
| | | 13 | 547,000 | GALLONS | • | 29 | 555,00 | O GALLONS | | | |
| | | 14 | 641,000 | GALLONS | | 30 | 575,00 | 0 GALLONS | | | |
| | | 15 | 533,000 | GALLONS | | 31 | 535,00 | 0 GALLONS | | | |
| | TOTAL MONTHLY PUMPAGE 17,299,000 GALLONS | | | | | | | | | | |
| 6. | Name of Per | non C | ompleting Form: | Robe | ≘rt A. Guern | rero | | | | | |
| _ | Print or Type | | | | | | | | | | |
| 7. | 7. Signature: Rebert A. Lineren Date: 11/05/03 | | | | | | | | | | |
| | ATTN: Regulation Department/Water Usa P. O. Box 74680, West Palm Beach, Florida 33416-4680 | | | | | | | | | | |

1



7.

South Florida Water Management District Pumpage Report

This report must be completed and submitted monthly to the South Florida Water Management District as required by your Permit.

PLEASE COMPLETE ITEMS 1 THRU 7.

| 1 | Permit Number: 43-00041-H | · · · · · · · · · · · · · · · · · · · | |
|----|--|---------------------------------------|---|
| 2 | ISSUED to: INDIANTOWN COMPANY, INC. | | |
| | Address: P.O. BOX 397 | | i |
| | City, State, Zip: INDIANTOWN, FLORIDA 34956-0397 | | |
| | Phone Number: (772) 597-2121 | - | |
| 3. | Recording Period: AS REQUIRED BY YOUR PERMIT | | |
| 4. | Report Due: END OF EACH MONTH | | : |

5. Month:_______NOVEMBER_, 2003____

| | | | | DAY | 16 | .590,000 | GALLONS |
|--|---|---------|---------|--------|----|----------|-----------|
| VAC | 1 | 587,000 | GALLONS | | 17 | 641,000 | GALLONS |
| | 2 | 555.000 | GALLONS | | 18 | 588%000 | GALLONS |
| | 3 | 618,000 | GALLONS | | 19 | 603,000 | GALLONS |
| | 4 | 506,000 | GALLONS | | 20 | 485,000 | GALLONS |
| | 5 | 518,000 | GALLONS | | 21 | 504,000 |) GALLONS |
| | 6 | 512.000 | GALLONS | | 22 | 543,000 | GALLONS |
| | 7 | 535,000 | GALLONS | | 23 | 605,000 |) GALLONS |
| | 8 | 660,000 | GALLONS | | 24 | 656,000 |) GALLONS |
| | 9 | 578,000 | GALLONS | | 25 | 558,000 | GALLONS |
| | 10 | 547,000 | GALLONS | | 26 | 580,000 | GALLONS |
| | 11 | 541,000 | GALLONS | | 27 | 669,000 | GALLONS |
| | 12 | 541,000 | GALLONS | | 28 | 586,000 | GALLONS |
| | 13 | 545,000 | GALLONS | • • | 29 | 668.00 | GALLONS |
| | 14 | 531,000 | GALLONS | | 30 | 564,00 | GALLONS |
| | 15 | 577,000 | GALLONS | | 31 | | GALLONS |
| TOTAL MONTHLY PUMPAGE 17, 191,000 | | | | | G | ALLONS | |
| Name of Person Completing Form: Robert A. Guerrero | | | | | | | |
| Signature: | Signature: Robert A. Guenero Data: 12/04/03 | | | | | | |

RETURN TO: South Florida Water Management District ATTN: Regulation Department/Water Use P. Q. Box 74680, West Palm Beach, Florida 33416-4680



7.

South Florida Water Management District *Pumpage Report*

This report must be completed and submitted monthly to the South Florida Water Management District as required by your Permit.

PLEASE COMPLETE ITEMS 1 THRU 7.

ę

| 1 | Permit Number: | 43-00041-W |
|----|------------------|-------------------------------------|
| 2 | Issued to: | INDIANTOWN COMPANY, INC. |
| | Address: | P.O. BOX 397 |
| | City, State, 2 | Zip: INDIANTOWN, FLORIDA 34956-0397 |
| | Phone Num | ber: (<u>772)</u> 597-2121 |
| 3. | Recording Period | AS REQUIRED BY YOUR PERMIT |
| 4. | Report Due: EN | D OF EACH MONTH |

5. Month: DECEMBER , 2003

| | | | C | DAY 1 | 16 | 544,000 | GALLONS | |
|---|-----|---------|---------|-------|----|---------|---------|--|
| DAY | 1 | 646,000 | GALLONS | 1 | 17 | 558,000 | GALLONS | |
| | 2 | 616,000 | GALLONS | 1 | 18 | 523,000 | GALLONS | |
| • | 3 | 552,000 | GALLONS | ŀ | 19 | 494,000 | GALLONS | |
| | . 4 | 599,000 | GÁLLONS | | 20 | 541,000 | GALLONS | |
| | 5 | 629,000 | GALLONS | | 21 | 553,000 | GALLONS | |
| | 6 | 551,000 | GALLONS | | 22 | 545.000 | GALLONS | |
| | 7 | 570,000 | GALLONS | | 23 | 662,000 | GALLONS | |
| | 8 | 656,000 | GALLONS | [| 24 | 566,000 | GALLONS | |
| | 9 | 596,000 | GALLONS | | 25 | 574,000 | GALLONS | |
| | 10 | 621,000 | GALLONS | | 26 | 424,000 | GALLONS | |
| Ē. | 11 | 583,000 | GALLONS | | 27 | 571,000 | GALLONS | |
| | 12 | 542,000 | GALLONS | | 28 | 552,000 | GALLONS | |
| | 13 | 607,000 | GALLONS | - | 29 | 621,000 | GALLONS | |
| | 14 | 709,000 | GALLONS | | 30 | 662,000 | GALLONS | |
| | 15 | 527,000 | GALLONS | { | 31 | 5699000 | GALLONS | |
| TOTAL MONTHLY PUMPAGE 17,963,000 GALLONS | | | | | | | | |
| | | | | | | | | |
| Name of Person Completing Form: Robert A. GUERRERO | | | | | | | | |
| Signature: Robert A. Successon Date: 1/07/04 | | | | | | | | |
| RETURN TO: South Florida Water Management District ATTN: Regulation Department/Water Use P. O. Boy 24680, West Palm Beach, Florida 33416-4580 | | | | | | | | |