

BellSouth Telecommunications, Inc.

150 South Monroe Street Suite 400 Tallahassee, Florida 32301

Jerry.Hendrix@bellsouth.com

Jerry D. Hendrix Vice President Regulatory Relations

Phone: (850) 577-5550 (850) 224-5073

November 1, 2006

Mrs. Blanca S. Bayo Director, Division of the Commission Clerk and Administrative Services Florida Public Service Commission 2540 Shumard Oak Boulevard Tallahassee, Florida 32399

060720-TP

Re: Approval of Interconnection, Unbundling, Resale and Collocation Agreement between BellSouth Telecommunications, Inc. and Supra Telecommunications and Information Systems Acquisition Corp.

Dear Ms. Bayo:

Please find enclosed for filing and approval, the original and two copies of the Interconnection, Unbundling, Resale and Collocation Agreement between BellSouth Telecommunications, Inc. (BellSouth) and Supra Telecommunications and Information Systems Acquisition Corp.

If you have any questions please do not hesitate to contact Robyn Holland at (850) 577-5551.

Very truly yours,

DOCUMENT NUMBER-DATE

10157 NOV-28

BELLSOUTH®/CLEC Agreement

Customer Name: Supra Telecomm. and Information Systems Acquisition Corp

Supra 2006 ICA	2
1Table_of_Contents	3
General Terms and Conditions	5
Signature Page	25
Att1 - Resale	26
Att 1 Resale Rates	46
Att_2_FL_FINAL_062106	47
Att_2_FL_Network_Element_RatesExh_A	124
Att_2_FL_Network_Element_RatesExh_B	154
Att2-ExhibitC	157
Att_3_Local_Interconnection	161
Attachment_3_Local_Interconnection_Rates_Exhibit_A	191
Att_4_Collocation	193
Att_4_Collocation_RatesExhibit_B	246
Att_5_Number_Portability	251
Att_6_Ordering	257
Att 7 Billing (updated)	266
Att_7_CMDS_ODUF_&_ADUF_Rates	285
Att_8Rights_of_Way	286
Att_9Perf_Meas_Intro	288
Att_10Disaster_Recovery_Plan	290
Att 11 - BFR and NBR Process	300

Interconnection Agreement

Between

BellSouth Telecommunications, Inc.

and

Supra Telecomm. and Information Systems Acquisition Corp

TABLE OF CONTENTS

General Terms and Conditions

-				
I)	efin	111	on	Ç

- 1. CLEC Certification
- 2. Term of the Agreement
- 3. Nondiscriminatory Access
- 4. Court Ordered Requests for Call Detail Records and Other Subscriber Information
- 5. Liability and Indemnification
- 6. Intellectual Property Rights and Indemnification
- 7. Proprietary and Confidential Information
- 8. Resolution of Disputes
- 9. Taxes
- 10. Force Majeure
- 11. Adoption of Agreements
- 12. Modification of Agreement
- 13. Legal Rights
- 14. Indivisibility
- 15. Severability
- 16. Non-Waivers
- 17. Governing Law
- 18. Assignments and Transfers
- 19. Notices
- 20. Rule of Construction
- 21. Headings of No Force or Effect
- 22. Multiple Counterparts
- 23. Filing of Agreement
- 24. Compliance with Law
- 25. Necessary Approvals
- 26. Good Faith Performance
- 27. Rates
- 28. Rate True-Up
- 29. Survival
- 30. Entire Agreement

Version 4Q05 Standard ICA 11/30/05

TABLE OF CONTENTS (cont'd)

- Attachment 1 Resale
- Attachment 2 Network Elements and Other Services
- **Attachment 3 Network Interconnection**
- **Attachment 4 Collocation**
- Attachment 5 Access to Numbers and Number Portability
- Attachment 6 Pre-Ordering, Ordering, Provisioning and Maintenance and Repair

- Attachment 7 Billing
- Attachment 8 Rights-of-Way, Conduits and Pole Attachments
- **Attachment 9 Performance Measurements**
- Attachment 10- BellSouth Disaster Recovery Plan
- Attachment 11-Bona Fide Request and New Business Request Process

AGREEMENT GENERAL TERMS AND CONDITIONS

THIS AGREEMENT is made by and between BellSouth Telecommunications, Inc., (BellSouth), a Georgia corporation, and Supra Telecommunications and Information Systems Acquisition Corp. (SUPRA), Delaware corporations, and shall be effective on the Effective Date, as defined herein. This Agreement may refer to either BellSouth or SUPRA or both as a "Party" or "Parties."

WITNESSETH

WHEREAS, BellSouth is a local exchange telecommunications company authorized to provide Telecommunications Services (as defined below) in the states of Alabama, Florida, Georgia, Kentucky, Louisiana, Mississippi, North Carolina, South Carolina and Tennessee; and

WHEREAS, SUPRA is or seeks to become a CLEC authorized to provide telecommunications services in the state of Florida; and

WHEREAS, pursuant to Sections 251 and 252 of the Act; SUPRA wishes to purchase certain services from BellSouth; and

WHEREAS, Parties wish to interconnect their facilities, exchange traffic, and perform Local Number Portability (LNP) pursuant to Sections 251 and 252 of the Act as set forth herein; and

NOW THEREFORE, in consideration of the mutual agreements contained herein, BellSouth and SUPRA agree as follows:

Definitions

Affiliate is defined as a person that (directly or indirectly) owns or controls, is owned or controlled by, or is under common ownership or control with, another person. For purposes of this paragraph, the term "own" means to own an equity interest (or equivalent thereof) of more than ten percent (10%).

Commission is defined as the appropriate regulatory agency in each state of BellSouth's nine-state region (Alabama, Florida, Georgia, Kentucky, Louisiana, Mississippi, North Carolina, South Carolina, and Tennessee).

Competitive Local Exchange Carrier (CLEC) means a telephone company certificated by the Commission to provide local exchange service within BellSouth's franchised area.

Version: 4Q05 Standard ICA

Effective Date is defined as the date that the Agreement is effective for purposes of rates, terms and conditions and shall be October 14, 2006. Future amendments for rate changes will also be effective thirty (30) days after the date of the last signature executing the amendment.

FCC means the Federal Communications Commission.

Telecommunications means the transmission, between or among points specified by the user, of information of the user's choosing, without change in the form or content of the information as sent and received.

Telecommunications Service means the offering of telecommunications for a fee directly to the public, or to such classes of users as to be effectively available directly to the public, regardless of the facilities used.

Telecommunications Act of 1996 (Act) means Public Law 104-104 of the United States Congress effective February 8, 1996. The Act amended the Communications Act of 1934 (47 U.S.C. Section 1 et. seq.).

1. CLEC Certification

- SUPRA agrees to provide BellSouth in writing SUPRA's CLEC certification from the Commission for all states covered by this Agreement prior to BellSouth filing this Agreement with the appropriate Commission for approval. Additionally, SUPRA shall provide to BellSouth an effective certification to do business issued by the secretary of state or equivalent authority in each state covered by this Agreement.
- To the extent SUPRA is not certified as a CLEC in each state covered by this Agreement as of the execution hereof, SUPRA may not purchase services hereunder in that state. SUPRA will notify BellSouth in writing and provide CLEC certification from the Commission when it becomes certified to operate in, as well as an effective certification to do business issued by the secretary of state or equivalent authority for, any other state covered by this Agreement. Upon receipt thereof, BellSouth will file this Agreement in that state, and SUPRA may purchase services pursuant to this Agreement in that state, subject to establishing appropriate accounts in the additional state as described in Attachment 7.
- 1.3 Should SUPRA's certification in any state be rescinded or otherwise terminated, BellSouth may, at its election, suspend or terminate this Agreement immediately and all monies owed on all outstanding invoices for services provided in that state shall become due, or BellSouth may refuse to provide services hereunder in that state until certification is reinstated in that state, provided such notification is made prior to expiration of the term of this Agreement. SUPRA shall provide an

Version: 4Q05 Standard ICA

effective certification to do business issued by the secretary of state or equivalent authority in each state covered by this Agreement.

2. Term of the Agreement

- 2.1 The initial term of this Agreement shall be from the Effective Date until August 31, 2009 and shall apply to the BellSouth territory in the state of Florida. Notwithstanding any prior agreement of the Parties, the rates, terms and conditions of this Agreement shall not be applied retroactively prior to the Effective Date.
- The Parties agree that by no earlier than two hundred seventy (270) days and no later than one hundred and eighty (180) days prior to the expiration of the initial term of this Agreement, they shall commence negotiations for a new agreement to be effective beginning on the expiration date of this Agreement (Subsequent Agreement). If as of the expiration of the initial term of this Agreement, a Subsequent Agreement has not been executed by the Parties, then except as set forth in Sections 2.3.1 and 2.3.2 below, this Agreement shall continue on a month-to-month basis while a Subsequent Agreement is being negotiated. The Parties' rights and obligations with respect to this Agreement after expiration of the initial term shall be as set forth in Section 2.3 below.
- If, within one hundred and thirty-five (135) days of commencing the negotiation referred to in Section 2.2 above, the Parties are unable to negotiate new terms, conditions and prices for a Subsequent Agreement, either Party may petition the Commission to establish appropriate rates, terms and conditions for the Subsequent Agreement pursuant to 47 U.S.C. § 252.
- 2.3.1 SUPRA may request termination of this Agreement only if it is no longer purchasing services pursuant to this Agreement. Except as set forth in Section 2.3.2 below, notwithstanding the foregoing, in the event that as of the date of expiration of the initial term of this Agreement and conversion of this Agreement to a month-to-month term, the Parties have not entered into a Subsequent Agreement and no arbitration proceeding has been filed in accordance with Section 2.3 above, then BellSouth may terminate this Agreement upon sixty (60) days notice to SUPRA. In the event that BellSouth terminates this Agreement as provided above, BellSouth shall continue to offer services to SUPRA pursuant to the rates, terms and conditions set forth in BellSouth's then current standard interconnection agreement. In the event that BellSouth's standard interconnection agreement becomes effective between the Parties, the Parties may continue to negotiate a Subsequent Agreement.
- 2.3.2 Notwithstanding Section 2.2 above, in the event that as of the expiration of the initial term of this Agreement the Parties have not entered into a Subsequent Agreement and no arbitration proceeding has been filed in accordance with Section 2.3 above and BellSouth is not providing any services under this Agreement as of the date of expiration of the initial term of this Agreement, then this Agreement

Version: 4Q05 Standard ICA

shall not continue on a month-to-month basis but shall be deemed terminated as of the expiration date hereof.

- If, at any time during the term of this Agreement, BellSouth is unable to contact SUPRA pursuant to the Notices provision hereof or any other contact information provided by SUPRA under this Agreement, and there are no active services being provisioned under this Agreement, then BellSouth may, at its discretion, terminate this Agreement, without any liability whatsoever, upon sending of notification to SUPRA pursuant to the Notices section hereof.
- 2.5 In the event services under this Agreement are discontinued or terminated, SUPRA is solely responsible for notifying its customers of any discontinuance of their service.

3. Nondiscriminatory Access

When SUPRA purchases Telecommunications Services from BellSouth pursuant to Attachment 1 of this Agreement for the purposes of resale to customers, such services shall be equal in quality, subject to the same conditions, and provided within the same provisioning time intervals that BellSouth provides to others, including its customers. To the extent technically feasible, the quality of a Network Element, as well as the quality of the access to such Network Element provided by BellSouth to SUPRA shall be at least equal to that which BellSouth provides to itself and shall be the same for all Telecommunications carriers requesting access to that Network Element. The quality of the interconnection between the network of BellSouth and the network of SUPRA shall be at a level that is equal to that which BellSouth provides itself, a subsidiary, an Affiliate, or any other party. The interconnection facilities shall be designed to meet the same technical criteria and service standards that are used within BellSouth's network and shall extend to a consideration of service quality as perceived by BellSouth's customers and service quality as perceived by SUPRA.

4 Court Ordered Requests for Call Detail Records and Other Subscriber Information

- Subpoenas Directed to BellSouth. Where BellSouth provides resold services for SUPRA, or, if applicable under this Agreement, switching, BellSouth shall respond to subpoenas and court ordered requests delivered directly to BellSouth for the purpose of providing call detail records when the targeted telephone numbers belong to SUPRA customers. Billing for such requests will be generated by BellSouth and directed to the law enforcement agency initiating the request. BellSouth shall maintain such information for SUPRA customers for the same length of time it maintains such information for its own customers.
- 4.2 <u>Subpoenas Directed to SUPRA.</u> Where BellSouth is providing resold services to SUPRA, or, if applicable under this Agreement, switching, then SUPRA agrees that in those cases where SUPRA receives subpoenas or court ordered requests

Version: 4Q05 Standard ICA

regarding targeted telephone numbers belonging to SUPRA customers, and where SUPRA does not have the requested information, SUPRA will advise the law enforcement agency initiating the request to redirect the subpoena or court ordered request to BellSouth for handling in accordance with Section 4.1 above.

4.3 In all other instances, where either Party receives a request for information involving the other Party's customer, the Party receiving the request will advise the law enforcement agency initiating the request to redirect such request to the other Party.

5 Liability and Indemnification

- 5.1 <u>SUPRA Liability.</u> In the event that SUPRA consists of two (2) or more separate entities as set forth in this Agreement and/or any Amendments hereto, or any third party places orders under this Agreement using SUPRA's company codes or identifiers, all such entities shall be jointly and severally liable for the obligations of SUPRA under this Agreement.
- 5.2 <u>Liability for Acts or Omissions of Third Parties.</u> BellSouth shall not be liable to SUPRA for any act or omission of another entity providing any services to SUPRA.
- Except for any indemnification obligations of the Parties hereunder, and except to the extent caused by a Party's gross negligence or willful misconduct, each Party's liability to the other for any loss, cost, claim, injury, liability or expense, including reasonable attorneys' fees relating to or arising out of any cause whatsoever, whether based in contract, negligence or other tort, strict liability or otherwise, relating to the performance of this Agreement, shall not exceed a credit for the actual cost of the services or functions not performed or improperly performed. Any amounts paid to SUPRA pursuant to Attachment 9 hereof shall be credited against any damages otherwise payable to SUPRA pursuant to this Agreement.
- Limitations in Tariffs. A Party may, in its sole discretion, provide in its tariffs and contracts with its customers and third parties that relate to any service, product or function provided or contemplated under this Agreement, that to the maximum extent permitted by Applicable Law, such Party shall not be liable to the customer or third party for (i) any loss relating to or arising out of this Agreement, whether in contract, tort or otherwise, that exceeds the amount such Party would have charged that applicable person for the service, product or function that gave rise to such loss and (ii) consequential damages. To the extent that a Party elects not to place in its tariffs or contracts such limitations of liability, and the other Party incurs a loss as a result thereof, such Party shall, except to the extent caused by the other Party's gross negligence or willful misconduct, indemnify and reimburse the other Party for that portion of the loss that would have been limited had the first Party included in its tariffs and contracts the limitations of liability that such other Party included in its own tariffs at the time of such loss.

Version: 4Q05 Standard ICA

- 5.3.2 Neither BellSouth nor SUPRA shall be liable for damages to the other Party's terminal location, equipment or customer premises resulting from the furnishing of a service, including, but not limited to, the installation and removal of equipment or associated wiring, except to the extent caused by a Party's negligence or willful misconduct or by a Party's failure to ground properly a local loop after disconnection.
- 5.3.3 Except in cases of gross negligence or willful misconduct, under no circumstance shall a Party be responsible or liable for indirect, incidental, or consequential damages, including, but not limited to, economic loss or lost business or profits, damages arising from the use or performance of equipment or software, or the loss of use of software or equipment, or accessories attached thereto, delay, error, or loss of data. In connection with this limitation of liability, each Party recognizes that the other Party may, from time to time, provide advice, make recommendations, or supply other analyses related to the services or facilities described in this Agreement, and, while each Party shall use diligent efforts in this regard, the Parties acknowledge and agree that this limitation of liability shall apply to provision of such advice, recommendations, and analyses.
- 5.3.4 To the extent any specific provision of this Agreement purports to impose liability, or limitation of liability, on either Party different from or in conflict with the liability or limitation of liability set forth in this Section, then with respect to any facts or circumstances covered by such specific provisions, the liability or limitation of liability contained in such specific provision shall apply.
- Indemnification for Certain Claims. Except to the extent caused by the indemnified Party's gross negligence or willful misconduct, the Party providing services hereunder, its Affiliates and its parent company, shall be indemnified, defended and held harmless by the Party receiving services hereunder against any claim, loss or damage arising from the receiving Party's use of the services provided under this Agreement pertaining to (1) claims for libel, slander or invasion of privacy arising from the content of the receiving Party's own communications, or (2) any claim, loss or damage claimed by the customer of the Party receiving services arising from such company's use or reliance on the providing Party's services, actions, duties, or obligations arising out of this Agreement.
- 5.5 <u>Disclaimer.</u> EXCEPT AS SPECIFICALLY PROVIDED TO THE CONTRARY IN THIS AGREEMENT, NEITHER PARTY MAKES ANY REPRESENTATIONS OR WARRANTIES TO THE OTHER PARTY CONCERNING THE SPECIFIC QUALITY OF ANY SERVICES, OR FACILITIES PROVIDED UNDER THIS AGREEMENT. THE PARTIES DISCLAIM, WITHOUT LIMITATION, ANY WARRANTY OR GUARANTEE OF MERCHANTABILITY OR FITNESS FOR A PARTICULAR PURPOSE, ARISING FROM COURSE OF PERFORMANCE, COURSE OF DEALING, OR FROM USAGES OF TRADE.

Version: 4Q05 Standard ICA

6 Intellectual Property Rights and Indemnification

- 6.1 No License. Except as expressly set forth in Section 6.2 below, no patent, copyright, trademark or other proprietary right is licensed, granted or otherwise transferred by this Agreement. The Parties are strictly prohibited from any use, including but not limited to, in the selling, marketing, promoting or advertising of telecommunications services, of any name, service mark, logo or trademark (collectively, the "Marks") of the other Party. The Marks include those Marks owned directly by a Party or its Affiliate(s) and those Marks that a Party has a legal and valid license to use. The Parties acknowledge that they are separate and distinct and that each provides a separate and distinct service and agree that neither Party may, expressly or impliedly, state, advertise or market that it is or offers the same service as the other Party or engage in any other activity that may result in a likelihood of confusion between its own service and the service of the other Party. Notwithstanding the foregoing, FDN may make factual references to the BellSouth name as necessary to respond to direct inquiries of customers and prospective customers regarding the source of the underlying services or the identity of repair technicians.
- 6.2 Ownership of Intellectual Property. Any intellectual property that originates from or is developed by a Party shall remain the exclusive property of that Party. Except for a limited, non-assignable, non-exclusive, non-transferable license to use patents or copyrights to the extent necessary for the Parties to use any facilities or equipment (including software) or to receive any service solely as provided under this Agreement, no license in patent, copyright, trademark or trade secret, or other proprietary or intellectual property right, now or hereafter owned, controlled or licensable by a Party, is granted to the other Party. Neither shall it be implied nor arise by estoppel. Any trademark, copyright or other proprietary notices appearing in association with the use of any facilities or equipment (including software) shall remain on the documentation, material, product, service, equipment or software. It is the responsibility of each Party to ensure at no additional cost to the other Party that it has obtained any necessary licenses in relation to intellectual property of third Parties used in its network that may be required to enable the other Party to use any facilities or equipment (including software), to receive any service, or to perform its respective obligations under this Agreement.

6.3 Intellectual Property Remedies

6.3.1 <u>Indemnification.</u> The Party providing a service pursuant to this Agreement will defend the Party receiving such service or data provided as a result of such service against claims of infringement arising solely from the use by the receiving Party of such service in the manner contemplated under this Agreement and will indemnify the receiving Party for any damages awarded based solely on such claims in accordance with Section 5 above.

6.3.2 Claim of Infringement

Version: 4Q05 Standard ICA

- 6.3.2.1 In the event that use of any facilities or equipment (including software), becomes, or in the reasonable judgment of the Party who owns the affected network is likely to become, the subject of a claim, action, suit, or proceeding based on intellectual property infringement, then said Party, promptly and at its sole expense and sole option, but subject to the limitations of liability set forth below, shall:
- 6.3.2.2 modify or replace the applicable facilities or equipment (including software) while maintaining form and function, or
- 6.3.2.3 obtain a license sufficient to allow such use to continue.
- 6.3.2.4 In the event Sections 6.3.2.2 or 6.3.2.3 above are commercially unreasonable, then said Party may terminate, upon reasonable notice, this contract with respect to use of, or services provided through use of, the affected facilities or equipment (including software), but solely to the extent required to avoid the infringement claim.
- 6.3.3 Exception to Obligations. Neither Party's obligations under this Section shall apply to the extent the infringement is caused by: (i) modification of the facilities or equipment (including software) by the indemnitee; (ii) use by the indemnitee of the facilities or equipment (including software) in combination with equipment or facilities (including software) not provided or authorized by the indemnitor, provided the facilities or equipment (including software) would not be infringing if used alone; (iii) conformance to specifications of the indemnitee which would necessarily result in infringement; or (iv) continued use by the indemnitee of the affected facilities or equipment (including software) after being placed on notice to discontinue use as set forth herein.
- 6.3.4 <u>Exclusive Remedy.</u> The foregoing shall constitute the Parties' sole and exclusive remedies and obligations with respect to a third party claim of intellectual property infringement arising out of the conduct of business under this Agreement.
- 6.3.5 <u>Dispute Resolution.</u> Any claim arising under Sections 6.1 and 6.2 above shall be excluded from the dispute resolution procedures set forth in Section 8 below and shall be brought in a court of competent jurisdiction.

7 Proprietary and Confidential Information

7.1 Proprietary and Confidential Information. It may be necessary for BellSouth and SUPRA, each as the "Discloser," to provide to the other Party, as "Recipient," certain proprietary and confidential information (including trade secret information) including but not limited to technical, financial, marketing, staffing and business plans and information, strategic information, proposals, request for proposals, specifications, drawings, maps, prices, costs, costing methodologies, procedures, processes, business systems, software programs, techniques, customer account data, call detail records and like information (collectively the "Information"). All such Information conveyed in writing or other tangible form

Version: 4Q05 Standard ICA 01/25/06

shall be clearly marked with a confidential or proprietary legend. Information conveyed orally by the Discloser to Recipient shall be designated as proprietary and confidential at the time of such oral conveyance, shall be reduced to writing by the Discloser within forty-five (45) days thereafter, and shall be clearly marked with a confidential or proprietary legend.

- Use and Protection of Information. Recipient agrees to protect such Information of the Discloser provided to Recipient from whatever source from distribution, disclosure or dissemination to anyone except employees of Recipient with a need to know such Information solely in conjunction with Recipient's analysis of the Information and for no other purpose except as authorized herein or as otherwise authorized in writing by the Discloser. Recipient will not make any copies of the Information inspected by it unless such copies contain the same confidential or proprietary legend or other designations as the original.
- 7.3 Exceptions
- 7.3.1 Recipient will not have an obligation to protect any portion of the Information which:
- (a) is made publicly available by the Discloser or lawfully by a nonparty to this Agreement; (b) is lawfully obtained by Recipient from any source other than Discloser; (c) is previously known to Recipient without an obligation to keep it confidential; or (d) is released from the terms of this Agreement by Discloser upon written notice to Recipient.
- Recipient agrees to use the Information solely for the purposes of negotiations pursuant to 47 U.S.C. § 251 or in performing its obligations under this Agreement and for no other entity or purpose, except as may be otherwise agreed to in writing by the Parties. Nothing herein shall prohibit Recipient from providing information requested by the FCC or a state regulatory agency with jurisdiction over this matter, or to support a request for arbitration or an allegation of failure to negotiate in good faith or failure to comply with this Agreement or applicable law related to performance under this Agreement.
- 7.5 Recipient agrees not to publish or use the Information for any advertising, sales or marketing promotions, press releases, or publicity matters that refer either directly or indirectly to the Information or to the Discloser or any of its affiliated companies.
- 7.6 The disclosure of Information neither grants nor implies any license to the Recipient under any trademark, patent, copyright, application or other intellectual property right that is now or may hereafter be owned by the Discloser.
- 7.7 <u>Survival of Confidentiality Obligations.</u> The Parties' rights and obligations under this Section 7 shall survive and continue in effect until two (2) years after the expiration or termination date of this Agreement with regard to all Information

Version: 4Q05 Standard ICA

exchanged during the term of this Agreement. Thereafter, the Parties' rights and obligations hereunder survive and continue in effect with respect to any Information that is a trade secret under applicable law.

8 Resolution of Disputes

Except as otherwise stated in this Agreement, if any dispute arises as to the interpretation of any provision of this Agreement or as to the proper implementation of this Agreement, the aggrieved Party, if it elects to pursue resolution of the dispute, shall petition the Commission or the FCC for a resolution of the dispute. However, each Party reserves any rights it may have to seek judicial review of any ruling made by the Commission or FCC concerning this Agreement. Furthermore, the Parties agree to carry on their obligations under the Agreement while any dispute resolution process is pending, unless the issue as to how or whether there is an obligation to perform is the basis of the dispute, and the Parties shall continue to provide all "undisputed" services and payments hereunder; provided, however, that neither Party shall be required to act in an unlawful manner.

9 Taxes

- 9.1 <u>Definition.</u> For purposes of this Section, the terms "taxes" and "fees" shall include but not be limited to federal, state or local sales, use, excise, gross receipts or other taxes or tax-like fees of whatever nature and however designated (including tariff surcharges and any fees, charges or other payments, contractual or otherwise, for the use of public streets or rights of way, whether designated as franchise fees or otherwise) imposed, or sought to be imposed, on or with respect to the services furnished hereunder or measured by the charges or payments therefore, excluding any taxes levied on income.
- 9.2 Taxes and Fees Imposed Directly On Either Providing Party or Purchasing Party
- 9.2.1 Taxes and fees imposed on the providing Party, which are not permitted or required to be passed on by the providing Party to its customer, shall be borne and paid by the providing Party.
- 9.2.2 Taxes and fees imposed on the purchasing Party, which are not required to be collected and/or remitted by the providing Party, shall be borne and paid by the purchasing Party.
- 9.3 <u>Taxes and Fees Imposed on Purchasing Party But Collected And Remitted By Providing Party</u>
- 9.3.1 Taxes and fees imposed on the purchasing Party shall be borne by the purchasing Party, even if the obligation to collect and/or remit such taxes or fees is placed on the providing Party.

Version: 4Q05 Standard ICA

- 9.3.2 To the extent permitted by applicable law, any such taxes and/or fees shall be shown on applicable billing documents between the Parties. Notwithstanding the foregoing, the purchasing Party shall remain liable for any such taxes and fees regardless of whether they are actually billed by the providing Party at the time that the respective service is billed.
- 9.3.3 If the purchasing Party determines that in its opinion any such taxes or fees are not applicable, the providing Party shall not bill such taxes or fees to the purchasing Party if the purchasing Party provides written certification, reasonably satisfactory to the providing Party, stating that it is exempt or otherwise not subject to the tax or fee, setting forth the basis therefor, and satisfying any other requirements under applicable law. If any authority seeks to collect any such tax or fee that the purchasing Party has determined and certified not to be applicable, or any such tax or fee that was not billed by the providing Party, the purchasing Party may contest the same in good faith, at its own expense. In any such contest, the purchasing Party shall promptly furnish the providing Party with copies of all filings in any proceeding, protest, or legal challenge, all rulings issued in connection therewith, and all correspondence between the purchasing Party and the taxing authority.
- In the event that all or any portion of an amount sought to be collected must be paid in order to contest the imposition of any such tax or fee, or to avoid the existence of a lien on the assets of the providing Party during the pendency of such-contest, the purchasing Party shall be responsible for such payment and shall be entitled to the benefit of any refund or recovery. The purchasing Party shall have the right to contest, at its own expense, any such tax or fee that it believes is not applicable or was paid by it in error. If requested in writing by the purchasing Party, the providing Party shall facilitate such contest either by assigning to the purchasing Party its right to claim a refund of such tax or fee, if such an assignment is permitted under applicable law, or, if an assignment is not permitted, by filing and pursuing a claim for refund on behalf of the purchasing Party but at the purchasing Party's expense.
- 9.3.5 If it is ultimately determined that any additional amount of such a tax or fee is due to the imposing authority, the purchasing Party shall pay such additional amount, including any interest and penalties thereon.
- 9.3.6 Notwithstanding any provision to the contrary, the purchasing Party shall protect, indemnify and hold harmless (and defend at the purchasing Party's expense) the providing Party from and against any such tax or fee, interest or penalties thereon, or other charges or payable expenses (including reasonable attorney fees) with respect thereto, which are incurred by the providing Party in connection with any claim for or contest of any such tax or fee.
- 9.3.7 Each Party shall notify the other Party in writing of any assessment, proposed assessment or other claim for any additional amount of such a tax or fee by a taxing authority; provided, however, that the failure of a Party to provide notice shall not relieve the other Party of any obligations hereunder.

Version: 4Q05 Standard ICA

- 9.4 <u>Taxes and Fees Imposed on Providing Party But Passed On To Purchasing Party</u>
- 9.4.1 Taxes and fees imposed on the providing Party, which are permitted or required to be passed on by the providing Party to its customer, shall be borne by the purchasing Party.
- 9.4.2 To the extent permitted by applicable law, any such taxes and/or fees shall be shown on applicable billing documents between the Parties. Notwithstanding the foregoing, the purchasing Party shall remain liable for any such taxes and fees regardless of whether they are actually billed by the providing Party at the time that the respective service is billed.
- 9.4.3 If the purchasing Party disagrees with the providing Party's determination as to the application of or basis for any such tax or fee, the Parties shall consult with respect to the imposition and billing of such tax or fee. Notwithstanding the foregoing, the providing Party shall retain ultimate responsibility for determining whether and to what extent any such taxes or fees are applicable and whether providing Party will dispute such taxes or fees with the imposing authority, and the purchasing Party shall abide by such determination and pay such taxes or fees to the providing Party pending resolution of any contest to the imposition of such taxes or fees, subject to ultimate disposition of any contest. To the extent and in the manner permitted by applicable law, both Parties shall retain the right to contest the imposition of such taxes and fees, and the Party contesting or seeking to contest the imposition of such taxes and fees shall bear the expenses of such contest.
- In the event that all or any portion of an amount sought to be collected must be paid in order to contest the imposition of any such tax or fee, or to avoid the existence of a lien on the assets of the providing Party during the pendency of such contest, the purchasing Party shall be responsible for such payment and shall be entitled to the benefit of any refund or recovery. The purchasing Party shall have the right to contest, at its own expense, any such tax or fee that it believes is not applicable or was paid by it in error. If requested in writing by the purchasing Party, the providing Party shall facilitate such contest either by assigning to the purchasing Party its right to claim a refund of such tax or fee, if such an assignment is permitted under applicable law, or, if an assignment is not permitted, by filing and pursuing a claim for refund on behalf of the purchasing Party but at the purchasing Party's expense.
- 9.4.5 If it is ultimately determined that any additional amount of such a tax or fee is due to the imposing authority, the purchasing Party shall pay such additional amount, including any interest and penalties thereon.
- 9.4.6 Notwithstanding any provision to the contrary, the purchasing Party shall protect, indemnify and hold harmless (and defend at the purchasing Party's expense) the providing Party from and against any such tax or fee, interest or penalties thereon, or other charges or payable expenses (including reasonable attorneys' fees) with

Version: 4Q05 Standard ICA

respect thereto, which are incurred by the providing Party in connection with any claim for or contest of any such tax or fee.

- 9.4.7 Each Party shall notify the other Party in writing of any assessment, proposed assessment or other claim for any additional amount of such a tax or fee by a taxing authority; provided, however, that the failure of a Party to provide notice shall not relieve the other Party of any obligations hereunder.
- 9.5 Additional Provisions Applicable to All Taxes and Fees
- 9.5.1 In any contest of a tax or fee by one Party, the other Party shall cooperate fully by providing records, testimony and such additional information or assistance as may reasonably be necessary to pursue the contest. Further, the other Party shall be reimbursed for any reasonable and necessary out-of-pocket copying and travel expenses incurred in assisting in such contest.
- 9.5.2 Notwithstanding any provision of this Agreement to the contrary, any administrative, judicial, or other proceeding concerning the application or amount of a tax or fee shall be maintained in accordance with the provisions of this Section and any applicable federal, state or local law governing the resolution of such disputed tax or fee; and under no circumstances shall either Party have the right to bring a dispute related to the application or amount of tax or fee before a regulatory authority.

10 Force Majeure

In the event performance of this Agreement, or any obligation hereunder, is either directly or indirectly prevented, restricted, or interfered with by reason of fire, flood, earthquake or like acts of God, wars, revolution, civil commotion, explosion, acts of public enemy, embargo, acts of the government in its sovereign capacity, labor difficulties, including without limitation, strikes, slowdowns, picketing, or boycotts, unavailability of equipment from vendor, changes requested by SUPRA, or any other circumstances beyond the reasonable control and without the fault or negligence of the Party affected, the Party affected shall be excused from such performance on a day-to-day basis to the extent of such prevention, restriction, or interference (and the other Party shall likewise be excused from performance of its obligations on a day-to-day basis until the delay, restriction or interference has ceased); provided, however, that the Party so affected shall use diligent efforts to avoid or remove such causes of non-performance and both Parties shall proceed whenever such causes are removed or cease. The Party affected shall provide notice of the Force Majeure event within a reasonable period of time following such an event. Furthermore, a Force Majeure event shall not excuse BellSouth's obligation to act in a non-discriminatory manner in accordance with Section 3 of these General Terms and Conditions and applicable law; provided, however, that the Parties shall comply with Attachment 10 of this Agreement and any Commission or FCC guidance related to a Force Majeure situation.

Version: 4005 Standard ICA

11 Adoption of Agreements

Pursuant to 47 U.S.C. § 252(i) and 47 C.F.R. § 51.809, BellSouth shall make available to SUPRA any entire interconnection agreement filed and approved pursuant to 47 U.S.C. § 252. The adopted agreement shall apply to the same states as the agreement that was adopted, and the term of the adopted agreement shall expire on the same date as set forth in the agreement that was adopted.

12 Modification of Agreement

- If SUPRA changes its name or makes changes to its company structure or identity due to a merger, acquisition, transfer or any other reason, it is the responsibility of SUPRA to notify BellSouth of said change, request that an amendment to this Agreement, if necessary, be executed to reflect said change and notify the Commission of such modification of company structure in accordance with the state rules governing such modification in company structure if applicable. Additionally, SUPRA shall provide BellSouth with any necessary supporting documentation, which may include, but is not limited to, a credit application, Application for Master Account, proof of authority to provide telecommunications services, the appropriate Operating Company Number (OCN) for each state as assigned by National Exchange Carrier Association (NECA), Carrier Identification Code (CIC), Access Customer Name and Abbreviation (ACNA), BellSouth's blanket form letter of authority (LOA), Misdirected Number form and a tax exemption certificate.
- 12.2 No modification, amendment, supplement to, or waiver of the Agreement or any of its provisions shall be effective and binding upon the Parties unless it is made in writing and duly signed by the Parties.
- In the event that any effective legislative, regulatory, judicial or other legal action materially affects any material terms of this Agreement, or the ability of SUPRA or BellSouth to perform any material terms of this Agreement, SUPRA or BellSouth may, on thirty (30) days' written notice, require that such terms be renegotiated, and the Parties shall renegotiate in good faith such mutually acceptable new terms as may be required. In the event that such new terms are not renegotiated within forty-five (45) days after such notice, or the period provided for such negotiations in the legislative, regulatory, judicial or other legal action, if any, and either Party elects to pursue resolution of such amendment such Party shall pursue the dispute resolution process set forth in Section 8 above.

13 Legal Rights

Execution of this Agreement by either Party does not confirm or imply that the executing Party agrees with any decision(s) issued pursuant to the Telecommunications Act of 1996 and the consequences of those decisions on specific language in this Agreement. Neither Party waives its rights to appeal or otherwise challenge any such decision(s) or pending disputes and each Party

Version: 4Q05 Standard ICA

reserves all of its rights to pursue any and all legal and/or equitable remedies, including appeals of any such decision(s) or pending disputes.

14 Indivisibility

Subject to Section 15 below, the Parties intend that this Agreement be indivisible and nonseverable, and each of the Parties acknowledges that it has assented to all of the covenants and promises in this Agreement as a single whole and that all of such covenants and promises, taken as a whole, constitute the essence of the contract. Without limiting the generality of the foregoing, each of the Parties acknowledges that any provision by BellSouth of collocation space under this Agreement is solely for the purpose of facilitating the provision of other services under this Agreement as set forth in Attachment 4. The Parties further acknowledge that this Agreement is intended to constitute a single transaction and that the obligations of the Parties under this Agreement are interdependent.

15 Severability

If any provision of this Agreement, or part thereof, shall be held invalid or unenforceable in any respect, the remainder of the Agreement or provision shall not be affected thereby, provided that the Parties shall negotiate in good faith to reformulate such invalid provision, or part thereof, or related provision, to reflect as closely as possible the original intent of the parties, consistent with applicable law, and to effectuate such portions thereof as may be valid without defeating the intent of such provision. In the event the Parties are unable to mutually negotiate such replacement language, either Party may elect to pursue the dispute resolution process set forth in Section 8 above.

16 Non-Waivers

A failure or delay of either Party to enforce any of the provisions hereof, to exercise any option which is herein provided, or to require performance of any of the provisions hereof shall in no way be construed to be a waiver of such provisions or options, and each Party, notwithstanding such failure, shall have the right thereafter to insist upon the performance of any and all of the provisions of this Agreement.

17 Governing Law

Where applicable, this Agreement shall be governed by and construed in accordance with federal and state substantive telecommunications law, including rules and regulations of the FCC and appropriate Commission. In all other respects, this Agreement shall be governed by and construed and enforced in accordance with the laws of the State of Georgia without regard to its conflict of laws principles.

18 Assignments and Transfers

Any assignment by either Party to any entity of any right, obligation or duty, or of any other interest hereunder, in whole or in part, without the prior written consent of the other Party shall be void. Such consent shall not be unreasonably withheld.

Version: 4Q05 Standard ICA

The assignee must provide evidence of a Commission approved certification to provide Telecommunications Service in each state that is covered by this Agreement. After BellSouth's consent, the Parties shall amend this Agreement to reflect such assignments and shall work cooperatively to implement any changes required due to such assignment. All obligations and duties of any Party under this Agreement shall be binding on all successors in interest and assigns of such Party. No assignment or delegation hereof shall relieve the assignor of its obligations under this Agreement in the event that the assignee fails to perform such obligations. Notwithstanding anything to the contrary in this Section, neither Party shall be permitted to assign this Agreement, in whole or in part, unless either (1) the assigning Party pays all undisputed bills, past due and current, under this Agreement, and the assignee expressly assumes responsibility for payment of any disputed amounts resolved in BellSouth's favor, or (2) the assignee expressly assumes liability for payment of such bills; provided, however, that billing disputes shall be addressed by any such assignment and assignee expressly assumes responsibility for payment of any disputed amounts resolved in BellSouth's favor.

In the event that SUPRA desires to transfer any services hereunder to another provider of Telecommunications Service, or SUPRA desires to assume hereunder any services provisioned by BellSouth to another provider of Telecommunications Service, such transfer of services shall be subject to separately negotiated rates, terms and conditions.

19 Notices

19.1 Every notice, consent or approval of a legal nature, required or permitted by this Agreement shall be in writing and shall be delivered either by hand, by overnight courier or by US mail postage prepaid, or email if an email address is listed below, addressed to:

BellSouth Telecommunications, Inc.

BellSouth Local Contract Manager 600 North 19th Street, 10th floor Birmingham, AL 35203

and

ICS Attorney Suite 4300 675 West Peachtree Street Atlanta, GA 30375

Version: 4005 Standard ICA

Ken Baritz

CEO

Supra Telecommunications and Information Systems Acquisition Corp.

2855 S. Congress Ave

Delray Beach, FL 33445

<u>And</u>

Contract Administration

Marshall Howard

12124 High Tech Ave

Suite 100

Orlando, FL 32817

mhoward@cleartel.com

cell: 239 560 4883

or at such other address as the intended recipient previously shall have designated by written notice to the other Party.

- Unless otherwise provided in this Agreement, notice by mail shall be effective on the date it is officially recorded as delivered by return receipt or equivalent, and in the absence of such record of delivery, it shall be presumed to have been delivered the fifth day, or next business day after the fifth day, after it was deposited in the mails.
- 19.3 Notwithstanding the above, BellSouth will post to BellSouth's Interconnection Web site changes to business processes and policies and shall post to BellSouth's Interconnection Web site or submit through applicable electronic systems, other service and business related notices not requiring an amendment to this Agreement.

20 Rule of Construction

No rule of construction requiring interpretation against the drafting Party hereof shall apply in the interpretation of this Agreement.

21 Headings of No Force or Effect

The headings of Articles and Sections of this Agreement are for convenience of reference only, and shall in no way define, modify or restrict the meaning or interpretation of the terms or provisions of this Agreement.

Version: 4Q05 Standard ICA

22 Multiple Counterparts

This Agreement may be executed in multiple counterparts, each of which shall be deemed an original, but all of which shall together constitute but one and the same document.

Filing of Agreement

This Agreement, and any amendments hereto, shall be filed with the appropriate state regulatory agency pursuant to the requirements of Section 252 of the Act, or as otherwise required by the state and the Parties shall share equally in any applicable fees. Notwithstanding the foregoing, this Agreement shall not be submitted for approval by the appropriate state regulatory agency unless and until such time as SUPRA is duly certified as a local exchange carrier in such state, except as otherwise required by a Commission.

24 Compliance with Law

The Parties have negotiated their respective rights and obligations pursuant to substantive Federal and State Telecommunications law and this Agreement is intended to memorialize the Parties' mutual agreement with respect to each Party's rights and obligations under the Act and applicable FCC and Commission orders, rules and regulations. Nothing contained herein, nor any reference to applicable rules and orders, is intended to expand on the Parties' rights and obligations as set forth herein. To the extent the provisions of this Agreement differ from the provisions of any Federal or State Telecommunications statute, rule or order in effect as of the execution of this Agreement, this Agreement shall control. Each Party shall comply at its own expense with all other laws of general applicability.

25 Necessary Approvals

Each Party shall be responsible for obtaining and keeping in effect all approvals from, and rights granted by, governmental authorities, building and property owners, other carriers, and any other persons that may be required in connection with the performance of its obligations under this Agreement. Each Party shall reasonably cooperate with the other Party in obtaining and maintaining any required approvals and rights for which such Party is responsible.

26 Good Faith Performance

Each Party shall act in good faith in its performance under this Agreement and, in each case in which a Party's consent or agreement is required or requested hereunder, such Party shall not unreasonably withhold or delay such consent or agreement.

27. Rates

SUPRA shall pay the charges set forth in this Agreement. In the event that BellSouth is unable to bill the applicable rate or no rate is established or included in this Agreement for any services provided pursuant to this Agreement, BellSouth reserves the right to back bill SUPRA for such rate or for the difference between the rate actually billed and the rate that should have been billed pursuant to this

Version: 4Q05 Standard ICA

Agreement; however, back billing by BellSouth and billing disputes by SUPRA are subject to a two (2) years limitation period from the date of service and bill date, respectively. The foregoing notwithstanding, both Parties recognize that situations exist which may necessitate billing beyond two (2) years and to the extent not bound by the applicable state statute of limitations period. These exceptions are:

- Charges connected with jointly provided services whereby meet point billing guidelines require either party to rely on records provided by a third party and such records have not been provided in a timely manner;
- Charges incorrectly billed due to erroneous information supplied by the non-billing Party.

To the extent a rate element is omitted or no rate is established, BellSouth has the right not to provision such service until the Agreement is amended to include such rate, except in cases of an omission due to mistake of fact or where the Commission or FCC directs otherwise.

To the extent SUPRA requests services not included in this Agreement, such services shall be provisioned pursuant to the rates, terms and conditions set forth in the applicable tariffs or a separately negotiated Agreement, unless the Parties agree to amend this Agreement to include such service prospectively.

28 Rate True-Up

- This section applies to rates that are expressly subject to true-up.
- The rates shall be trued-up, either up or down, based on final prices determined either by further agreement between the Parties, or by a final and effective order of the Commission. The Parties shall implement the true-up by comparing the actual volumes and demand for each item, together with the rates for each item, with the final prices determined for each item. Each Party shall keep its own records upon which the true-up can be based, and any final payment from one Party to the other shall be in an amount agreed upon by the Parties based on such records. In the event of any discrepancy between the records or disagreement between the Parties regarding the amount of such true-up, the dispute shall be subject to the dispute resolution process set forth in this Agreement.
- A final and effective order of the Commission that forms the basis of a true-up shall be based upon cost studies submitted by either or both Parties to the Commission and shall be binding upon BellSouth and SUPRA specifically or upon all carriers generally, such as a generic cost proceeding.

29 Survival

The Parties' obligations under this Agreement which by their nature are intended to continue beyond the termination or expiration of this Agreement shall survive the termination or expiration of this Agreement.

Version: 4Q05 Standard ICA

30 Entire Agreement

30.1 This Agreement means the General Terms and Conditions, the Attachments hereto and all documents identified therein, as such may be amended from time to time and which are incorporated herein by reference, all of which, when taken together, are intended to constitute one indivisible agreement. This Agreement sets forth the entire understanding and supersedes prior agreements between the Parties relating to the subject matter contained in this Agreement and merges all prior discussions between them. Any orders placed under prior agreements between the Parties shall be governed by the terms of this Agreement and SUPRA acknowledges and agrees that any and all amounts and obligations owed for services provisioned or orders placed under prior agreements between the Parties, related to the subject matter hereof, shall, as of the Effective Date, be due and owing under this Agreement and be governed by the terms and conditions of this Agreement as if such services or orders were provisioned or placed under this Agreement. Neither Party shall be bound by any definition, condition, provision, representation, warranty, covenant or promise other than as expressly stated in this Agreement or as is contemporaneously or subsequently set forth in writing and executed by a duly authorized officer or representative of the Party to be bound thereby.

30.2 Any reference throughout this Agreement to a tariff, industry guideline, BellSouth's technical guideline or reference, BellSouth business rule, guide or other such document containing processes or specifications applicable to the services provided pursuant to this Agreement, shall be construed to refer to only those provisions thereof that are applicable to these services, and shall include any successor or replacement versions thereof, all as they are amended from time to time and all of which are incorporated herein by reference, and may be found at BellSouth's Interconnection Web site at: www.interconnection.bellsouth.com. References to state tariffs throughout this Agreement shall be to the tariff for the state in which the services were provisioned; provided, however, that in any state where certain BellSouth services or tariff provisions have been or become deregulated or detariffed, any reference in this Agreement to a detariffed or deregulated service or provision of such tariff shall be deemed to refer to the service description, price list or other agreement pursuant to which BellSouth provides such services as a result of detariffing or deregulation.

Version: 4Q05 Standard ICA

IN WITNESS WHEREOF, the Parties have executed this Amendment the day and year written below.

BellSouth Telecommunications, Inc.	Supra Telecommunications and
1 , 3 2 ;	Information Systems Acquisition Corp.
By: Vinto / Short	By: Con Su
Name: Kristen Shore	Name: Ken BAD. TE
Title: Director	Title: CEO
Date: 10 / 13 / 24	Date: /01/1-26

Attachment 1

Resale

Version: 4Q05 Standard ICA

Table of Contents

1.	Discount Rates	4
2.	Definition of Terms	4
3.	General Provisions	
4	BellSouth's Provision of Services to SUPRA	
5.	Maintenance of Services	
6.	Discontinuance of Service	
7.	White Pages Listings	
8.	Operator Services (Operator Call Processing and Directory Assistance)	
9.	Branding for Wholesale OCP and DA	12
10.	LIDB	12
11.	Revenue Accounting Office (RAO) Hosting	13
12.	Optional Daily Usage File (ODUF)	13
13.	Enhanced Optional Daily Usage File (EODUF)	13
Res	sale Restrictions	.Exhibit A
Opt	otional Daily Usage File (ODUF)	.Exhibit B
Enh	hanced Option Daily Usage File (EODUF)	.Exhibit C
Res	sale Discounts and Rates	Evhibit D

◆PZV 1

RESALE

Version: 4Q05 Standard ICA 11/30/05

1. Discount Rates

- The discounts rates applied to SUPRA's purchases of BellSouth
 Telecommunications Services for the purpose of resale shall be as set forth in
 Exhibit D. Such discounts have been determined by the applicable Commission
 to reflect the costs avoided by BellSouth when selling a service for wholesale
 purposes.
- 1.2 The Telecommunications Services available for purchase by SUPRA for the purposes of resale to SUPRA's customers shall be available at BellSouth's tariffed rates less the discount reflected in Exhibit D and subject to the exclusions and limitations in Exhibit A.

2. Definition of Terms

For purposes of this Attachment only, the following terms shall have the definitions as set forth below:

- 2.1 Customer of Record means the entity responsible for placing application for service; requesting additions, rearrangements, maintenance or discontinuance of service; payment in full of charges incurred such as nonrecurring, monthly recurring, toll, directory assistance, etc.
- 2.2 End User Customer Location means the physical location of the premises where a customer makes use of the Telecommunications Services.
- 2.3 New Services means functions, features or capabilities that are not currently offered by BellSouth. This includes packaging of existing services or combining a new function, feature or capability with an existing service.
- 2.4 Resale means an activity wherein a certificated CLEC, such as SUPRA, subscribes to the retail Telecommunications Services of BellSouth and then offers those retail Telecommunications Services to the public.

3. General Provisions

- All of the negotiated rates, terms and conditions set forth in this Attachment pertain to the resale of BellSouth's retail Telecommunications Services and other services specified in this Attachment. Subject to effective and applicable FCC and Commission rules and orders, BellSouth shall make available to SUPRA for resale those Telecommunications Services BellSouth makes available, pursuant to its General Subscriber Services Tariff (GSST) and Private Line Services Tariff, to customers who are not Telecommunications carriers.
- 3.1.1 When SUPRA provides Resale service in a cross boundary area (customer is physically located in a particular state and is served by a central office in an adjoining state) the rates, regulations and discounts for the state in which the serving central office is located will apply. Billing will be from the state in which the customer is located.
- 3.2 SUPRA as a reseller of Lifeline and Link-Up Services hereby certifies that it has and will comply with the FCC requirements governing the Lifeline and Link-Up

Version: 4Q05 Standard ICA

- programs as set forth in 47 C.F.R. § 54.417(a) and (b). This includes the requirements set forth in BellSouth's GSST, Sections A3.31 and A4.7.
- 3.2.1 SUPRA shall maintain records to document FCC or applicable state eligibility and verification records to document compliance governing the Lifeline/Link-Up programs for the three (3) full preceding calendar years, and SUPRA shall provide such documentation to the FCC or it's Administrator upon request.
- 3.2.2 In Tennessee, if SUPRA does not resell Lifeline service to any end users, and if SUPRA agrees to order an appropriate Operator Services/Directory Assistance block as set forth in BellSouth's GSST, the discount shall be twenty-one point fifty-six percent (21.56%).
- 3.2.2.1 In the event SUPRA resells Lifeline service to any end user in Tennessee, BellSouth will begin applying the sixteen percent (16%) discount rate to all services. Upon SUPRA and BellSouth's implementation of a billing arrangement whereby a separate Master Account (Q-account) associated with a separate OCN is established for billing of Lifeline service end users, the discount shall be applied as set forth in Section 3.2.2 above for the non-Lifeline affected Master Account (Q-account).
- 3.2.2.2 SUPRA must provide written notification to BellSouth within thirty (30) days prior to either providing its own operator services/directory services or ordering the appropriate operator services/directory assistance blocking, to qualify for the higher discount rate of twenty-one point fifty-six percent (21.56%).
- 3.3 SUPRA may purchase resale services from BellSouth for its own use in operating its business. The resale discount will apply to those services under the following conditions:
- 3.3.1 SUPRA must resell services to other end users.
- 3.3.2 SUPRA cannot be a CLEC for the single purpose of selling to itself.
- 3.3.3 SUPRA will be the Customer of Record for all services purchased from BellSouth. Except as specified herein, BellSouth will take orders from, bill and receive payment from SUPRA for said services.
- 3.4 SUPRA will be BellSouth's single point of contact for all services purchased pursuant to this Agreement. BellSouth shall have no contact with the customer except to the extent provided for herein.
- 3.5 BellSouth will continue to bill the customer for any services that the customer specifies it wishes to receive directly from BellSouth. BellSouth maintains the right to serve directly any customer within the service area of SUPRA. BellSouth will continue to market directly its own Telecommunications products and services and in doing so may establish independent relationships with customers of SUPRA. Neither Party shall interfere with the right of any person or entity to obtain service directly from the other Party.
- 3.5.1 BellSouth will accept a request from another CLEC for conversion of the customer's service from SUPRA to such other CLEC. Upon completion of the

Version: 4005 Standard ICA

- conversion BellSouth will notify SUPRA that such conversion has been completed.
- When a customer of SUPRA or BellSouth elects to change his/her carrier to the other Party, both Parties agree to release the customer's service to the other Party concurrent with the due date of the service order, which shall be established based on the standard interval for the customer's requested service as set forth in the BellSouth Product and Services Interval Guide.
- 3.5.3 BellSouth and SUPRA will refrain from contacting an customer who has placed or whose selected carrier has placed on the customer's behalf an order to change the customer's service provider from BellSouth or SUPRA to the other Party until such time that the order for service has been completed.
- 3.6 Current telephone numbers may normally be retained by the customer and are assigned to the service furnished. However, neither Party nor the customer has a property right to the telephone number or any other call number designation associated with services furnished by BellSouth, and no right to the continuance of service through any particular central office. BellSouth reserves the right to change such numbers, or the central office designation associated with such numbers, or both, whenever BellSouth deems it necessary to do so in the conduct of its business and in accordance with BellSouth practices and procedures on a nondiscriminatory basis.
- 3.7 Service is furnished subject to the condition that it will not be used for any unlawful purpose.
- 3.8 Service will be discontinued if any law enforcement agency advises that the service being used is in violation of the law.
- 3.9 BellSouth can refuse service when it has grounds to believe that service will be used in violation of the law.
- If SUPRA or its customers utilize a BellSouth resold Telecommunications Service in a manner other than that for which the service was originally intended as described in BellSouth's retail tariffs SUPRA has the responsibility to notify BellSouth. BellSouth will only provision and maintain said service consistent with the terms and conditions of the tariff describing said service.
- Facilities and/or equipment utilized by BellSouth to provide service to SUPRA remain the property of BellSouth.
- 3.12 <u>Service Ordering and Operations Support Systems (OSS)</u>
- 3.12.1 SUPRA must order services through resale interfaces, i.e., the Local Carrier Service Center (LCSC) and/or appropriate Complex Resale Support Group (CRSG) pursuant to this Agreement. SUPRA may submit a Local Service Request (LSR) electronically as set forth in Attachment 6. Service orders will be in a standard format designated by BellSouth.
- 3.12.2 BellSouth messaging services set forth in BellSouth's Messaging Service Re-Seller Information Package shall be made available for resale without the wholesale discount.

Version: 4Q05 Standard ICA

- 3.13 BellSouth's Inside Wire Maintenance Service Plan is available for resale at rates, terms and conditions as set forth by BellSouth and without the wholesale discount.
- In the event SUPRA acquires a customer whose service is provided pursuant to a BellSouth Special Assembly, BellSouth shall make available to SUPRA that Special Assembly at the wholesale discount at SUPRA's option. SUPRA shall be responsible for all terms and conditions of such Special Assembly including but not limited to termination liability if applicable.
- 3.15 BellSouth shall provide 911/E911 for SUPRA customers in the same manner that it is provided to BellSouth customers. BellSouth shall provide and validate SUPRA customer information to the Public Safety Answering Point (PSAP). BellSouth shall use its service order process to update and maintain, on the same schedule that it uses for its customers, the SUPRA customer information in the Automatic Location Identification/Data Management System (ALI/DMS) databases used to support 911/E911 services.
- Pursuant to 47 C.F.R. § 51.617, BellSouth shall bill to SUPRA, and SUPRA shall pay, the End User Common Line (EUCL) charges identical to the EUCL charges BellSouth bills its customers.

4 BellSouth's Provision of Services to SUPRA

- 4.1 Resale of BellSouth services shall be as follows:
- 4.1.1 The resale of Telecommunications Services shall be limited to users and uses conforming to the class of service restrictions.
- 4.1.2 Hotel and Hospital PBX services are the only Telecommunications Services available for resale to Hotel/Motel and Hospital customers, respectively. Similarly, Access Line Service for Customer Provided Coin Telephones is the only local service available for resale to Payphone Service Provider (PSP) customers. Shared Tenant Service customers can only be sold those local exchange access services available in BellSouth's GSST Section A23, Shared Tenant Service Section in the states of Florida, Georgia, North Carolina and South Carolina, and in A27 in the states of Alabama, Kentucky, Louisiana, Mississippi and Tennessee.
- 4.1.3 BellSouth reserves the right to periodically audit services purchased by SUPRA to establish authenticity of use. Such audit shall not occur more than once in a calendar year. SUPRA shall make any and all records and data available to BellSouth or BellSouth's auditors on a reasonable basis. BellSouth shall bear the cost of said audit. Any information provided by SUPRA for purposes of such audit shall be deemed Confidential Information pursuant to the General Terms and Conditions.
- 4.2 Subject to Exhibit A hereto, resold services can only be used in the same manner as specified in BellSouth's Tariffs. Resold services are subject to the same terms and conditions as are specified for such services when furnished to an individual customer of BellSouth in the appropriate section of BellSouth's Tariffs. Specific

tariff features (e.g., a usage allowance per month) shall not be aggregated across multiple resold services. 4.3 If SUPRA cancels an order for resold services, any costs incurred by BellSouth in conjunction with provisioning of such order will be recovered in accordance with BellSouth's GSST and Private Line Services Tariffs. 4.4 Service Jointly Provisioned with an Independent Company or CLEC 4.4.1 BellSouth will in some instances provision resold services in accordance with BellSouth's GSST and Private Line Tariffs jointly with an Independent Company (ICO) or other CLEC. 4.4.2 When SUPRA assumes responsibility for such service, all terms and conditions defined in the Tariff will apply for services provided within the BellSouth service area only. 4.4.3 Service terminating in an ICO or other CLEC area will be provisioned and billed by the ICO or other CLEC directly to SUPRA. 4.4.4 SUPRA must establish a billing arrangement with the ICO or other CLEC prior to assuming a customer account where such circumstances apply. 4.4.5 Specific guidelines regarding such services are available on the BellSouth Interconnection Web site. 5. **Maintenance of Services** 5.1 Services resold pursuant to this Attachment and BellSouth's GSST and Private Line Service Tariff and facilities and equipment provided by BellSouth shall be maintained by BellSouth. 5.2 SUPRA or its customers may not rearrange, move, disconnect, remove or attempt to repair any facilities owned by BellSouth except with the written consent of BellSouth. 5.3 SUPRA accepts responsibility to notify BellSouth of situations that arise that may result in a service problem. 5.4 SUPRA will contact the appropriate repair centers in accordance with procedures established by BellSouth. 5.5 For all repair requests, SUPRA shall adhere to BellSouth's prescreening guidelines prior to referring the trouble to BellSouth. 5.6 BellSouth reserves the right to contact SUPRA's customers, if deemed necessary, for maintenance purposes. 6. Discontinuance of Service 6.1 The procedures for discontinuing service to a customer are as follows: 6.1.1 BellSouth will deny service to SUPRA's customer on behalf of, and at the request of, SUPRA. Upon restoration of the customer's service, restoral charges will apply and will be the responsibility of SUPRA.

Version: 4Q05 Standard ICA

11/30/05

6.1.2

At the request of SUPRA, BellSouth will disconnect a SUPRA customer.

- 6.1.3 All requests by SUPRA for denial or disconnection of a customer for nonpayment must be in writing.
- 6.1.4 SUPRA will be made solely responsible for notifying the customer of the proposed disconnection of the service.
- 6.1.5 BellSouth will continue to process calls made to the Annoyance Call Center and will advise SUPRA when it is determined that annoyance calls are originated from one of its customer's locations. BellSouth shall be indemnified, defended and held harmless by SUPRA and/or the customer against any claim, loss or damage arising from providing this information to SUPRA. It is the responsibility of SUPRA to take the corrective action necessary with its customer who make annoying calls. (Failure to do so will result in BellSouth's disconnecting the customer's service.)

7. White Pages Listings

- 7.1 BellSouth shall provide SUPRA and its end users access to white pages directory listings under the following terms:
- 7.1.1 Listings. SUPRA shall provide all new, changed and deleted listings on a timely basis and BellSouth or its agent will include SUPRA residential and business customer listings in the appropriate White Pages (residential and business) or alphabetical directories in the geographic areas covered by this Agreement. Directory listings will make no distinction between SUPRA and BellSouth customers. SUPRA shall provide listing information in accordance with the procedures set forth in The BellSouth Business Rules for Local Ordering found at BellSouth's Interconnection Services Web site.
- 7.1.2 <u>Unlisted/Non-Published Customers.</u> SUPRA will be required to provide to BellSouth the names, addresses and telephone numbers of all SUPRA customers who wish to be omitted from directories. Unlisted/Non-Published listings will be subject to the rates as set forth in BellSouth's GSST and shall not be subject to the wholesale discount.
- 7.1.3 Inclusion of SUPRA Customers in Directory Assistance Database. BellSouth will include and maintain SUPRA customer listings in BellSouth's Directory Assistance databases. SUPRA shall provide such Directory Assistance listings to BellSouth at no charge.
- 7.1.4 <u>Listing Information Confidentiality.</u> BellSouth will afford SUPRA's directory listing information the same level of confidentiality that BellSouth affords its own directory listing information.
- 7.1.5 Additional and Designer Listings. Additional and designer listings will be offered by BellSouth at tariffed rates as set forth in BellSouth's GSST and shall not be subject to the wholesale discount.
- 7.1.6 <u>Rates.</u> So long as SUPRA provides listing information to BellSouth as set forth in Section 7.1.2 above, BellSouth shall provide to SUPRA one (1) basic White Pages directory listing per SUPRA customer at no charge other than the manual

Version: 4Q05 Standard ICA

- service order charge or the electronic service order charge, as appropriate, as described in Attachment 6.
- 7.2 <u>Directories.</u> BellSouth or its agent shall make available White Pages directories to SUPRA customer at no charge or as specified in a separate agreement between SUPRA and BellSouth's agent.
- 7.3 Procedures for submitting SUPRA Subscriber Listing Information (SLI) are found in The BellSouth Business Rules for Local Ordering found at BellSouth's Interconnection Services Web site.
- 7.3.1 SUPRA authorizes BellSouth to release all SUPRA SLI provided to BellSouth by SUPRA to qualifying third parties pursuant to either a license agreement or BellSouth's Directory Publishers Database Service (DPDS) in BellSouth's GSST. Such SUPRA SLI shall be intermingled with BellSouth's own customer listings and listings of any other CLEC that has authorized a similar release of SLI.
- 7.3.2 No compensation shall be paid to SUPRA for BellSouth's receipt of SUPRA's SLI, or for the subsequent release to third parties of such SLI. In addition, to the extent BellSouth incurs costs to modify its systems to enable the release of SUPRA's SLI, or costs on an ongoing basis to administer the release of SUPRA's SLI, SUPRA shall pay to BellSouth its proportionate share of the reasonable costs associated therewith. At any time that costs may be incurred to administer the release of SUPRA's SLI, SUPRA will be notified. If SUPRA does not wish to pay its proportionate share of these reasonable costs, SUPRA may instruct BellSouth that it does not wish to release its SLI to independent publishers, and SUPRA shall amend this Agreement accordingly. SUPRA will be liable for all costs incurred until the effective date of the amendment.
- Neither BellSouth nor any agent shall be liable for the content or accuracy of any SLI provided by SUPRA under this Agreement. SUPRA shall indemnify, except to the extent caused by BellSouth's gross negligence or willful misconduct, hold harmless and defend BellSouth and its agents from and against any damages, losses, liabilities, demands, claims, suits, judgments, costs and expenses (including but not limited to reasonable attorneys' fees and expenses) arising from BellSouth's Tariff obligations or otherwise and resulting from or arising out of any third party's claim of inaccurate SUPRA listings or use of the SLI provided pursuant to this Agreement. BellSouth may forward to SUPRA any complaints received by BellSouth relating to the accuracy or quality of SUPRA listings.
- 7.3.4 Listings and subsequent updates will be released consistent with BellSouth system changes and/or update scheduling requirements.
- 8. Operator Services (Operator Call Processing and Directory Assistance)
- 8.1 Operator Call Processing (OCP) provides: (1) operator handling for call completion (for example, collect, third number billing, and manual calling-card calls); (2) operator or automated assistance for billing after the customer has dialed the called number (for example, calling card calls); and (3) special services including but not limited to Busy Line Verification and Emergency Line Interrupt (ELI), Emergency Agency Call and operator-assisted Directory Assistance (DA).

Version: 4Q05 Standard ICA

8.2 Upon request for BellSouth OCP, BellSouth shall: 8.2.1 Process 0+ and 0- dialed local calls. 8.2.2 Process 0+ and 0- intraLATA toll calls. 8.2.3 Process calls that are billed to SUPRA customer's calling card that can be validated by BellSouth. 8.2.4 Process person-to-person calls. 8.2.5 Process collect calls. 8.2.6 Provide the capability for callers to bill a third party and shall also process such calls. 8.2.7 Process station-to-station calls. 8.2.8 Process Busy Line Verify and ELI requests. 8.2.9 Process emergency call trace originated by PSAP. 8.2.10 Process operator-assisted DA calls. 8.2.11 Adhere to equal access requirements, providing SUPRA local customer the same IXC access that BellSouth provides its own operator service (OS). 8.2.12 Exercise at least the same level of fraud control in providing OS to SUPRA that BellSouth provides for its own OS. 8.2.13 Perform Billed Number Screening when handling Collect, Person-to-Person, and Billed-To-Third-Party calls. 8.2.14 Direct customer account and other similar inquiries to the customer service center designated by SUPRA. 8.3 Upon SUPRA's request BellSouth shall provide call records to SUPRA in accordance with Optional Daily Usage File (ODUF) standards. 8.4 The interface requirements shall conform to the interface specifications for the platform used to provide OS as long as the interface conforms to industry standards. 8.5 DA Service 8.5.1 DA Service provides local and non-local customer telephone number listings with the option to complete the call at the caller's direction separate and distinct from local switching. 8.5.2 DA Service shall provide up to two (2) listing requests per call, if available and if requested by SUPRA's customer. BellSouth shall provide caller-optional DA call completion service at rates set forth in BellSouth's GSST to one of the provided listings. 8.6 DA Service Updates. BellSouth shall update customer listings changes daily. These changes include: 8.6.1 New customer connections:

Version: 4Q05 Standard ICA

- 8.6.2 Customer disconnections;
- 8.6.3 Customer address changes; and
- Non-listed and non-published numbers for use in emergencies.

9. Branding for Wholesale OCP and DA

- 9.1 BellSouth's branding feature provides a definable announcement to SUPRA's customers using BellSouth's DA/OCP prior to placing such customers in queue or connecting them to an available operator or automated operator system. This feature allows SUPRA to have its calls custom branded with SUPRA's name on whose behalf BellSouth is providing DA and/or OCP. Rates for the branding features are set forth in Exhibit D.
- 9.2 BellSouth offers three (3) branding options to SUPRA when ordering BellSouth's DA and OCP: BellSouth Branding, Unbranding and Custom Branding.
- 9.3 SUPRA's order for Custom Branding is considered firm ten (10) business days after BellSouth's receipt of the order. SUPRA may cancel its order more than ten (10) business days after BellSouth's receipt of the order. SUPRA shall notify BellSouth in writing and shall pay all charges per the order. For branding and unbranding via Originating Line Number Screening (OLNS), SUPRA must contact its Local Contract Manager to initiate the order via the OLNS Branding Order form.
- 9.4 Branding via OLNS
- 9.4.1 BellSouth Branding, Unbranding and Custom Branding are also available for DA, OCP or both via OLNS software. When utilizing this method of Unbranding or Custom Branding, SUPRA shall not be required to purchase dedicated trunking.
- 9.4.2 BellSouth Branding is the default branding offering.
- 9.4.3 For BellSouth to provide Unbranding or Custom Branding via OLNS software for OCP or for DA, SUPRA must have its OCN(s) and telephone numbers reside in BellSouth's Line Information Database (LIDB). To implement Unbranding and Custom Branding via OLNS software, SUPRA must submit a manual order form which requires, among other things, SUPRA's OCN and a forecast, pursuant to the appropriate BellSouth form provided, for the traffic volume anticipated for each BellSouth Traffic Operator Position System (TOPS) during the peak busy hour. SUPRA shall provide updates to such forecast on a quarterly basis and at any time such forecasted traffic volumes are expected to change significantly. Upon SUPRA's purchase of Unbranding or Custom Branding using OLNS software for any particular TOPS, all SUPRA customers served by that TOPS will receive the Unbranded "no announcement" or the Custom Branded announcement.

10. LIDB

10.1 BellSouth LIDB stores current information on working telephone numbers and billing account numbers.

Version: 4Q05 Standard ICA

10.2 Where SUPRA is purchasing Resale services BellSouth shall utilize BellSouth's service order generated from SUPRA LSR's to populate LIDB with SUPRA's customer information. BellSouth provides access to information in its LIDB, including SUPRA customer information, to its LIDB customers via queries to LIDB. 10.2.1 When necessary for fraud control measures, BellSouth may perform additions, updates and deletions of SUPRA data to the LIDB (e.g., calling card deactivation). SUPRA will not be charged a fee for LIDB storage services provided by 10.2.2 BellSouth to SUPRA pursuant to this Attachment. 10.3 Responsibilities of the Parties 10.3.1 BellSouth will administer the data provided by SUPRA pursuant to this Agreement in the same manner as BellSouth administers its own data. 10.3.2 SUPRA is responsible for completeness and accuracy of the data being provided to BellSouth. 10.3.3 BellSouth shall not be responsible to SUPRA for any lost revenue which may result from BellSouth's administration of the LIDB pursuant to its established practices and procedures as they exist and as they may be changed by BellSouth in its sole discretion from time to time. 11. Revenue Accounting Office (RAO) Hosting 11.2 RAO Hosting is not required for resale in the BellSouth region. 12. **Optional Daily Usage File (ODUF)** 12.1 The ODUF Agreement with terms and conditions is included in this Attachment as Exhibit B. Rates for ODUF are as set forth in Exhibit D. 12.2 BellSouth will provide ODUF service upon written request. 13. **Enhanced Optional Daily Usage File (EODUF)** The EODUF service Agreement with terms and conditions is included in this 13.1 Attachment as Exhibit C. Rates for EODUF are as set forth in Exhibit D. 13.2 BellSouth will provide EODUF service upon written request.

EXCLUSIONS AND LIMITATIONS ON SERVICES AVAILABLE FOR RESALE (Note 4)

TD 6.C 1		FL																
Type of Service	Resale	Discount																
							1			1								
1 Grandfathered Services (Note 1)	Yes	Yes																
2 Promotions - > 90 Days(Note 2&3)	Yes	Yes																
3 Promotions - < 90 Days (Note 2 & 3)	Yes	No																
4 Lifeline/Link Up Services	Yes	Yes																
5 911/E911 Services	Yes	Yes																
6 N11 Services (Note 1)	Yes	Yes																
7 MemoryCall®Service	Yes	No																
8 Mobile Services	Yes	No																
9 Federal Subscriber Line Charges	Yes	No																
10 Nonrecurring Charges	Yes	Yes																
11 EUCL Charge	Yes	No																
12 Public Telephone Access Svc(PTAS)	Yes	Yes																
13 Inside Wire Maint Service Plan	Yes	No																
Applicable No																		
1. Grandfathere	d servic	es can be r	esold onl	y to exis	ting sub	scribers o	of the gr	andfathere	ed servic	Э.								
2. Where available									would h	ave qualif	ied for t	the promot	ion had	it been pr	ovided b	y BellSou	th direct	ly.
Promotions sha																		
3. Promotions sha																		
4. Some of BellSe	4. Some of BellSouth's local exchange and toll Telecommunications Services are not available in certain central offices and areas.																	

Version: 4Q05 Standard ICA

Optional Daily Usage File

Upon written request from SUPRA, BellSouth will provide the ODUF service to

	SUPRA pursuant to the terms and conditions set forth in this section.
2.	SUPRA shall furnish all relevant information required by BellSouth for the provision of the ODUF.
3.	The ODUF feed provides SUPRA messages that were carried over the BellSouth network and processed by BellSouth for SUPRA.
4.	Charges for ODUF will appear on SUPRA's monthly bills for the previous month's usage in arrears. The charges are as set forth in Exhibit D.
5.	The ODUF feed will contain both rated and unrated messages. All messages will be in the standard Alliance for Telecommunications Industry Solutions (ATIS) Exchange Message Interface (EMI) record format.
6.	ODUF Specifications
6.1	ODUF Message to be Transmitted
6.1.1	The following messages recorded by BellSouth will be transmitted to SUPRA:
6.1.1.1	Message recording for per use/per activation type services (examples: Three Way Calling, Verify, Interrupt, Call Return, etc.);
6.1.1.2	Measured local calls;
6.1.1.3	Directory Assistance messages;
6.1.1.4	IntraLATA Toll;
6.1.1.5	WATS and 800 Service;
6.1.1.6	N11;
6.1.1.7	Information Service Provider Messages;
6.1.1.8	OS Messages;
6.1.1.9	OS Message Attempted Calls;
6.1.1.10	Credit/Cancel Records; and
6.1.1.11	Usage for Voice Mail Message Service.
6.1.2	Rated Incollects (messages BellSouth receives from other revenue accounting offices) appear on ODUF. Rated Incollects will be intermingled with BellSouth recorded rated and unrated usage. Rated Incollects will not be packed separately.

Version: 4Q05 Standard ICA

duplicate to BellSouth.

11/30/05

6.1.3

6.1.4

1.

BellSouth will perform duplicate record checks on records processed to ODUF.

Any duplicate messages detected will be deleted and not sent to SUPRA.

In the event that SUPRA detects a duplicate on ODUF they receive from BellSouth, SUPRA will drop the duplicate message and will not return the

6.2 ODUF Physical File Characteristics

- ODUF will be distributed to SUPRA via Secure File Transfer Protocol (FTP). The ODUF feed will be a variable block format. The data on the ODUF feed will be in a non-compacted EMI format (one hundred seventy-five (175) byte format plus modules). It will be created on a daily basis Monday through Friday except holidays. Details such as dataset name and delivery schedule will be addressed during negotiations of the distribution medium. There will be a maximum of one (1) dataset per workday per OCN. If BellSouth determines the Secure FTP Mailbox is nearing capacity levels, BellSouth may move the customer to CONNECT:Direct file delivery.
- 6.2.2 If the customer is moved, CONNECT:Direct data circuits (private line or dial-up) will be required between BellSouth and SUPRA for the purpose of data transmission. Where a dedicated line is required, SUPRA will be responsible for ordering the circuit, overseeing its installation and coordinating the installation with BellSouth. SUPRA will also be responsible for any charges associated with this line. Equipment required on the BellSouth end to attach the line to the mainframe computer and to transmit messages successfully on an ongoing basis will be negotiated on an individual case basis. Any costs incurred for such equipment will be SUPRA's responsibility. Where a dial-up facility is required, dial circuits will be installed in the BellSouth data center by BellSouth and the associated charges assessed to SUPRA. Additionally, all message toll charges associated with the use of the dial circuit by SUPRA will be the responsibility of SUPRA. Associated equipment on the BellSouth end, including a modem, will be negotiated on an individual case basis between the Parties. All equipment, including modems and software, that is required on SUPRA's end for the purpose of data transmission will be the responsibility of SUPRA.
- 6.2.3 If SUPRA utilizes FTP for data file transmission, purchase of the FTP software will be the responsibility of SUPRA.
- 6.3 ODUF Packing Specifications
- 6.3.1 The data will be packed using ATIS EMI records. A pack will contain a minimum of one (1) message record or a maximum of ninety-nine thousand nine hundred and ninety-nine (99,999) message records plus a pack header record and a pack trailer record. One transmission can contain a maximum of ninety-nine (99) packs and a minimum of one (1) pack.
- The OCN, From RAO, and Invoice Number will control the invoice sequencing. The From RAO will be used to identify to SUPRA which BellSouth RAO is sending the message. BellSouth and SUPRA will use the invoice sequencing to control data exchange. BellSouth will be notified of sequence failures identified by SUPRA and resend the data as appropriate.
- 6.4 ODUF Pack Rejection
- 6.4.1 SUPRA will notify BellSouth within one (1) business day of rejected packs (via the mutually agreed medium). Packs could be rejected because of pack sequencing discrepancies or a critical edit failure on the Pack Header or Pack

Version: 4Q05 Standard ICA

Trailer records (e.g., out-of-balance condition on grand totals, invalid data populated). Standard ATIS EMI error codes will be used. SUPRA will not be required to return the actual rejected data to BellSouth. Rejected packs will be corrected and retransmitted to SUPRA by BellSouth.

6.5 ODUF Control Data

6.5.1 SUPRA will send one confirmation record per pack that is received from BellSouth. This confirmation record will indicate SUPRA's receipt of the pack and the acceptance or rejection of the pack. Pack Status Code(s) will be populated using standard ATIS EMI error codes for packs that were rejected by SUPRA for reasons stated in the above section.

6.6 ODUF Testing

Upon request from SUPRA, BellSouth shall send ODUF test files to SUPRA. The Parties agree to review and discuss the ODUF file content and/or format. For testing of usage results, BellSouth shall request that SUPRA set up a production (live) file. The live test may consist of SUPRA's employees making test calls for the types of services SUPRA requests on ODUF. These test calls are logged by SUPRA, and the logs are provided to BellSouth. These logs will be used to verify the files. Testing will be completed within thirty (30) days from the date on which the initial test file was sent.

Version: 4Q05 Standard ICA

Enhanced Optional Daily Usage File

- 1. Upon written request from SUPRA, BellSouth will provide the EODUF service to SUPRA pursuant to the terms and conditions set forth in this section. EODUF will only be sent to existing ODUF subscribers who request the EODUF option.
- 2. SUPRA shall furnish all relevant information required by BellSouth for the provision of the EODUF.
- 3. The EODUF will provide usage data for local calls originating from resold Flat Rate Business and Residential Lines.
- 4. Charges for EODUF will appear on SUPRA's monthly bills for the previous month's usage in arrears. The charges are as set forth in Exhibit D.
- 5. All messages will be in the standard ATIS EMI record format.
- 6. Messages that error in the billing system of SUPRA will be the responsibility of SUPRA. If, however, SUPRA should encounter significant volumes of errored messages that prevent processing by SUPRA within its systems, BellSouth will work with SUPRA to determine the source of the errors and the appropriate resolution.
- 7. <u>EODUF Specifications</u>
- 7.1 EODUF Usage To Be Transmitted
- 7.1.1 The following messages recorded by BellSouth will be transmitted to SUPRA:
- 7.1.1.1 Customer usage data for flat rated local calls originating from SUPRA's customer lines (1FB or 1FR). The EODUF record for flat rate messages will include:
- 7.1.1.1.1 Date of Call
- 7.1.1.1.2 From Number
- 7.1.1.1.3 To Number
- 7.1.1.1.4 Connect Time
- 7.1.1.1.5 Conversation Time
- 7.1.1.1.6 Method of Recording
- 7.1.1.1.7 From RAO
- 7.1.1.1.8 Rate Class
- 7.1.1.1.9 Message Type
- 7.1.1.1.10 Billing Indicators
- 7.1.1.1.11 Bill to Number
- 7.1.2 BellSouth will perform duplicate record checks on EODUF records processed to ODUF. Any duplicate messages detected will be deleted and not sent to SUPRA.

Version: 4Q05 Standard ICA

- 7.1.3 In the event that SUPRA detects a duplicate on EODUF they receive from BellSouth, SUPRA will drop the duplicate message and will not return the duplicate to BellSouth.
- 7.2 EODUF Physical File Characteristics
- 7.2.1 EODUF feed will be distributed to SUPRA via FTP. The EODUF messages will be intermingled among SUPRA's ODUF messages. The EODUF will be a variable block format. The data on the EODUF will be in a non-compacted EMI format (one hundred seventy-five (175) byte format plus modules). It will be created on a daily basis Monday through Friday except holiday. If BellSouth determines the Secure FTP mailbox is nearing capacity levels, BellSouth may move the customer to CONNECT:Direct file delivery.
- Data circuits (private line or dial-up) may be required between BellSouth and SUPRA for the purpose of data transmission. Where a dedicated line is required, SUPRA will be responsible for ordering the circuit, overseeing its installation and coordinating the installation with BellSouth. SUPRA will also be responsible for any charges associated with this line. Equipment required on the BellSouth end to attach the line to the mainframe computer and to transmit successfully ongoing will be negotiated on an individual case basis. Where a dial-up facility is required, dial circuits will be installed in the BellSouth data center by BellSouth and the associated charges assessed to SUPRA. Additionally, all message toll charges associated with the use of the dial circuit by SUPRA will be the responsibility of SUPRA. Associated equipment on the BellSouth end, including a modem, will be negotiated on an individual case basis between the Parties. All equipment, including modems and software, that is required on SUPRA's end for the purpose of data transmission will be the responsibility of SUPRA.
- 7.2.3 If SUPRA utilizes FTP for data file transmission, purchase of the FTP software will be the responsibility of SUPRA.
- 7.3 EODUF Packing Specifications
- 7.3.1 The data will be packed using ATIS EMI records. A pack will contain a minimum of one (1) message record or a maximum of ninety-nine thousand nine hundred and ninety-nine (99,999) message records plus a pack header record and a pack trailer record. One transmission can contain a maximum of ninety-nine (99) packs and a minimum of one (1) pack.
- 7.3.2 The OCN, From RAO, and Invoice Number will control the invoice sequencing. The From RAO will be used to identify to SUPRA which BellSouth RAO is sending the message. BellSouth and SUPRA will use the invoice sequencing to control data exchange. BellSouth will be notified of sequence failures identified by SUPRA and resend the data as appropriate.

Version: 4005 Standard ICA

Attachment 1 Page 20 Exhibit C

⊕ 25 °

Version: 4Q05 Standard ICA

RESALE DI	SCOUNTS & RATES - Florida												Attachment:	1 Exh D		İ
									_		Svc Order	Svc Order	Incremental	Incremental	Incremental	Increment
											Submitted	Submitted	Charge -	Charge -	Charge -	Charge -
		Interi									Elec			Manual Svc		Manual Sy
CATEGORY	RATE ELEMENTS		Zone	BCS	USOC	Ì		RATES(\$)				per LSR	Order vs.	Order vs.	Order vs.	Order vs.
													Electronic-	Electronic-	Electronic-	Electronic
													1st	Add'l	Disc 1st	Disc Add'
			++		_	ļ	Nonrecurring Nonrecurring Disconnect				L		5 4 (6)		L	
			+			Rec	First	Add'l			SOMEC	CONTAN	SOMAN	Rates(\$) SOMAN	SOMAN	SOMAN
		 				1	First	Addi	First	Add')	SOMEC	SOMAN	SOMAN	SUMAN	SUMAN	SOMAN
APPLICABLE	DISCOUNTS	 	++			1						 				
ATTEIGABEL	Residence %	 				21.83					ļ					
	Business %	i				16.81					 					
	CSAs %				_	16.81				 		 			ļ	
OPERATIONS	S SUPPORT SYSTEMS (OSS) - "STATE SPECIFIC RATES"	 	1			10.01			ļ			 				
7			· · · · · · · · · · · · · · · · · · ·				J		·····	L	1	I	·		L	I
NOTE	: (1) CLEC should contact its contract negotiator if it prefers th	ne "reai	ional" OS	S charges as off	ered by BellSc	outh. The OSS of	harges curren	tly contained i	in this rate exh	ibit are the PS	C state ord	ered "state	specific" serv	ice orderina d	harges CLF	C ma
	OSS - Electronic Service Order Charge, Per Local Service			o cita goo ac cit	1	1	mar goo barren	ay domained	THE TALL CAN	The true true to	T State ora	T State .	spacific serv	I	marges. Occ	T III
	Request (LSR) - Resale Only				SOMEC		10.80	0.00	10.80	0.00		l	l	į .		ļ
	OSS - Manual Service Order Charge, Per Local Service Request	—	1		1	1	10.00	0.00	10:55	3.50		 	 			
1	(LSR) - Resale Only	1			SOMAN		22.00	0.00	22.00	0.00						
ODUF/EODUF		1	1							****						
OPTIO	ONAL DAILY USAGE FILE (ODUF)	1	1													
	ODUF: Recording, per message					0.0000071										
	ODUF: Message Processing, per message					0.002146										
	ODUF: Message Processing, per Magnetic Tape provisioned	1				35.91							····			
	OOUF: Data Transmission (CONNECT:DIRECT), per message					0.00010375					T					
ENHA	NCED OPTIONAL DAILY USAGE FILE (EODUF)	1										T				
	EODUF: Message Processing, per message					0.080698										
DIRECTORY	ASSISTANCE CUSTOM BRANDING ANNOUNCEMENT via OLNS	SOFT	WARE							<u> </u>		1				
	Recording of DA Custom Branded Announcement	T					3,000.00	3,000.00								
	Loading of DA Custom Branded Anouncement per Switch per			,												1
	OCN						1,170.00	1,170.00		ŀ	l	l	ŀ]		ì
DIRECTORY	ASSISTANCE UNBRANDING via OLNS SOFTWARE															
	Loading of DA per OCN (1 OCN per Order)						420.00	420.00			-					
	Loading of DA per Switch per OCN		1			I I	16.00	16.00						I		
OPERATOR A	ASSISTANCE CUSTOM BRANDING ANNOUNCEMENT VIA OLNS	SOFT	WARE													1
	Recording of Custom Branded OA Announcement						7,000.00	7,000.00								
	Loading of Custom Branded OA Announcement per shelf/NAV per OCN						500.00	500.00								
	Loading of OA Custom Branded Announcement per Switch per OCN						1,170.00	1,170.00								
	IOCN	ŧ														
OPERATOR A	ASSISTANCE UNBRANDING via OLNS SOFTWARE	 	╅╼╌┼╴				1,170.00	1,170.00			 					· · · · · · · · · · · · · · · · · · ·

Page 1 of 1

Attachment 2 Exhibit 1-Form Page 1

• es ·

Attachment 2

TABLE OF CONTENTS

1	Introduction	3
2	Loops	9
3	Line Splitting	34
4	Local Switching	36
5	Unbundled Network Element Combinations	44
6	Dedicated Transport and Dark Fiber Transport	52
7	Call Related Databases and Signaling	64
8	Automatic Location Identification/Data Management System	73
Rat	tes	Exhibit A
Rat	tes	Exhibit B
Noi	n-impaired wire center list	Exhibit C

Version: 2Q05 Standard ICA

ACCESS TO NETWORK ELEMENTS AND OTHER SERVICES

1 Introduction

- 1.1 This Attachment sets forth rates, terms and conditions for unbundled network elements (Network Elements) and combinations of Network Elements (Combinations) that BellSouth offers to SUPRA for SUPRA's provision of Telecommunications Services in accordance with its obligations under Section 251(c)(3) of the Act. Additionally, this Attachment sets forth the rates, terms and conditions for other facilities and services BellSouth makes available to SUPRA (Other Services). Additionally, the provision of a particular Network Element or Other Service may require SUPRA to purchase other Network Elements or services. In the event of a conflict between this Attachment and any other section or provision of this Agreement, the provisions of this Attachment shall control.
- 1.2 The rates for each Network Element, Combinations and Other Services are set forth in Exhibits A and B. If no rate is identified in this Agreement, the rate will be as set forth in the applicable BellSouth tariff or as negotiated by the Parties upon request by either Party. If SUPRA purchases service(s) from a tariff, all terms and conditions and rates as set forth in such tariff shall apply. A one-month minimum billing period shall apply to all Network Elements, Combinations and Other Services.
- 1.3 SUPRA may purchase and use Network Elements and Other Services from BellSouth in accordance with 47 C.F.R § 51.309.
- 1.4 The Parties shall comply with the requirements as set forth in the technical references within this Attachment 2.
- SUPRA shall not obtain a Network Element for the exclusive provision of mobile wireless services or interexchange services.
- Conversion of Wholesale Services to Network Elements or Network Elements to Wholesale Services. Upon request, BellSouth shall convert a wholesale service, or group of wholesale services, to the equivalent Network Element or Combination that is available to SUPRA pursuant to Section 251 of the Act and under this Agreement or convert a Network Element or Combination that is available to SUPRA pursuant to Section 251 of the Act and under this Agreement to an equivalent wholesale service or group of wholesale services offered by BellSouth (collectively "Conversion"). BellSouth shall charge the applicable nonrecurring switch-as-is rates for Conversions to specific Network Elements or Combinations found in Exhibit A. BellSouth shall also charge the same nonrecurring switch-as-is rates when converting from Network Elements or Combinations. Any rate change resulting from the Conversion will be effective as of the next billing cycle following BellSouth's receipt of a complete and accurate Conversion request from SUPRA.

Version: 2Q05 Standard ICA

A Conversion shall be considered termination for purposes of any volume and/or term commitments and/or grandfathered status between SUPRA and BellSouth. Any change from a wholesale service/group of wholesale services to a Network Element/Combination, or from a Network Element/Combination to a wholesale service/group of wholesale services, that requires a physical rearrangement will not be considered to be a Conversion for purposes of this Agreement. BellSouth will not require physical rearrangements if the Conversion can be completed through record changes only. Orders for Conversions will be handled in accordance with the guidelines set forth in the Ordering Guidelines and Processes and CLEC Information Packages as referenced in Sections 1.13.1 and 1.13.2 below.

- 1.7 Except to the extent expressly provided otherwise in this Attachment for services that shall be transitioned, or may be subject to a transition, away from unbundled network elements or combinations of unbundled network elements SUPRA may not maintain unbundled network elements or combinations of unbundled network elements, that are no longer offered pursuant to this Agreement (collectively "Arrangements"). In the event BellSouth determines that SUPRA has in place any such Arrangements after the Effective Date of this Agreement, BellSouth will provide SUPRA with thirty (30) days written notice to disconnect or convert such Arrangements. If SUPRA fails to submit orders to disconnect or convert such Arrangements within such thirty (30) day period, BellSouth will transition such circuits to the equivalent tariffed BellSouth service(s). Those circuits identified and transitioned by BellSouth pursuant to this Section 1.7 shall be subject to all applicable disconnect charges as set forth in this Agreement and the full nonrecurring charges for installation of the equivalent tariffed BellSouth service as set forth in BellSouth's tariffs. The applicable recurring tariff charge shall apply to each circuit as of the Effective Date of this Agreement.
- 1.8 The Parties agree that for purposes of this Agreement, the list attached hereto as Exhibit C designates those wire centers that meet the FCC's established criteria for non-impairment as of March 10, 2005 and constitutes BellSouth's list of nonimpaired wire centers where certain high capacity (DS1 and above) Loops and high capacity Dedicated Transport are no longer available as Network Elements. This list of non-impaired wire centers shall be subject to modification and/or the addition of wire centers without amendment provided the changes are compliant with the FCC's non-impairment criteria, provided further such changes are undertaken consistent with Section 2.1.4.12, 6.2.6.10, or 6.9.1.10. Notification of such modification and/or addition of wire centers shall be via BellSouth's web site, and in no case will a modification and/or addition be effective earlier than the posting date of a carrier notification letter announcing same. After the Effective Date of this Agreement, SUPRA will not place any new orders for high capacity Dedicated Transport or high capacity Loops in those wire centers listed in Exhibit C, as modified from time to time as provided for above. In all other wire centers and in wire centers BellSouth has identified as additional wire centers pursuant to

Version: 2Q05 Standard ICA

Sections 2.1.4.12, 6.2.6.10 or 6.9.1.10, prior to submitting an order pursuant to this Agreement for high capacity Dedicated Transport or high capacity Loops. SUPRA shall undertake a reasonably diligent inquiry to determine whether SUPRA is entitled to unbundled access to such Network Elements in accordance with the terms of this Agreement. By submitting any such order, SUPRA selfcertifies that to the best of SUPRA's knowledge, the high capacity Dedicated Transport or high capacity Loop requested is available as a Network Element pursuant to this Agreement. Upon receiving such order, BellSouth shall process the request in reliance upon SUPRA's self-certification. If BellSouth believes that such request does not comply with the terms of this Agreement for unbundled access to such Network Elements, BellSouth shall seek dispute resolution in accordance with the General Terms and Conditions of this Agreement. In the event such dispute is resolved in BellSouth's favor, BellSouth shall bill SUPRA the difference between the rates for such circuits pursuant to this Agreement and the applicable nonrecurring and recurring charges for the equivalent tariffed service from the date of installation to the date the circuit is transitioned to the equivalent tariffed service. Within thirty (30) days following a decision finding in BellSouth's favor, SUPRA shall submit a spreadsheet identifying those non-compliant circuits to be transitioned to tariffed services or disconnected.

In the event that (1) BellSouth designated a wire center as non-impaired as set forth in Exhibit C or as set forth in a subsequent notification via BellSouth's web site, (2) as a result of such designation, SUPRA converted high capacity Dedicated Transport or high capacity Loops to other services or ordered new services as services other than high capacity Dedicated Transport or high capacity Loop UNEs subsequent to March 10, 2005, (3) SUPRA otherwise would have been entitled to high capacity Dedicated Transport or high capacity Loops in such wire center at the time such alternative services were provisioned, and (4) BellSouth. acknowledges, or a state or federal regulatory body with authority determines. that, at the time BellSouth designated such wire center as non-impaired, such wire center did not meet the FCC's non-impairment criteria, then upon request of SUPRA made no later than 60 days after BellSouth acknowledges or the state or federal regulatory body issues an order making such a finding, BellSouth shall transition to high capacity Dedicated Transport or high capacity Loops, as appropriate, any alternative services in such wire center that were established after such wire center was designated as non-impaired. In such instances, BellSouth shall refund to SUPRA the difference between the rate paid by SUPRA for such services and the applicable rates set forth herein for high capacity Dedicated Transport or high capacity Loops, including but not limited to any charges associated with the Conversion (as defined in Section 1.6 above) from high capacity Dedicated Transport or high capacity Loops to other wholesale services. if applicable, for the period from the later of June 1, 2005, or the date the circuit became a wholesale service to the date the circuit is transitioned to high capacity Dedicated Transport or high capacity Loop as described in this Section. Similarly, in the event that SUPRA has placed orders for high capacity Dedicated Transport

Version: 2Q05 Standard ICA 09/02/05

1.8.1

or high capacity Loops on or after March 11, 2005, and SUPRA acknowledges, or a state or federal regulatory body with authority determines, that the wire center(s) in or between which such high capacity Dedicated Transport or high capacity Loops were ordered are non-impaired with respect to such high capacity Dedicated Transport or high capacity Loops, then no later than 60 days after such acknowledgement or finding, SUPRA shall transition such high capacity Dedicated Transport or high capacity Loops to alternative wholesale services. In such instances, SUPRA shall compensate Bellsouth for the difference between the recurring and non-recurring rates paid by SUPRA for the high capacity Dedicated Transport or high capacity Loops and the applicable BellSouth tariff rate to which SUPRA would have been entitled if SUPRA had purchased such circuits from BellSouth's tariffs, including but not limited to any charges associated with converting such high capacity Dedicated Transport or high capacity Loops to wholesale services. To the extent SUPRA is eligible for a discount pursuant to the tariff, and SUPRA commits to a discount-eligible volume and/or term plan pursuant to the tariff when ordering such services, the true up will be to the discounted tariff rate. The amount owed will be calculated from June 1, 2005 or the date the circuit was ordered, whichever is later.

- 1.9 SUPRA may utilize Network Elements and Other Services to provide services in accordance with this Agreement, as long as such services are consistent with industry standards and applicable BellSouth Technical References.
- 1.10 BellSouth will perform Routine Network Modifications (RNM) in accordance with FCC 47 C.F.R. § 51.319 (a)(7) and (e)(4) for Loops and Dedicated Transport provided under this Attachment. If BellSouth performs such RNMs during normal operations per the referenced rules and will recover the costs for performing such modifications through the rates set forth in Exhibit A, then BellSouth shall perform such RNM at no additional charge. RNM shall be performed within the intervals established for the Network Element and subject to the performance measurements and associated remedies set forth in Attachment 9 of this Agreement to the extent such RNM were addressed or anticipated in the setting of such intervals, measures and remedies; otherwise, intervals shall be negotiated by the Parties. If BellSouth will not recover the costs of such RNM in the rates set forth in Exhibit A, then such request will be handled as a project on an individual case basis. BellSouth will provide a price quote for the request and, upon receipt of payment from SUPRA, BellSouth shall perform the RNM. RNM will be made without regard to whether the loop or facility being accessed was constructed on behalf of or in accordance with the specifications of any carrier.

1.11 <u>Commingling of Services</u>

1.11.1 Commingling means the connecting, attaching, or otherwise linking of a Network Element, or a Combination, to one or more Telecommunications Services or facilities that SUPRA has obtained at wholesale from BellSouth, or the combining

of a Network Element or Combination with one or more such wholesale Telecommunications Services or facilities. SUPRA must comply with all rates, terms or conditions applicable to such wholesale Telecommunications Services or facilities.

- 1.11.2 Subject to the limitations set forth elsewhere in this Attachment, BellSouth shall not deny access to a Network Element or a Combination on the grounds that one or more of the elements: (1) is connected to, attached to, linked to, or combined with such a facility or service obtained from BellSouth; (2) shares part of BellSouth's network with access services or inputs for mobile wireless services and/or interexchange services; or (3) is offered for resale pursuant to Section 251(c)4 of the Act.
- 1.11.3 Unless otherwise agreed to by the Parties, the Network Element portion of a commingled circuit will be billed at the rates set forth in Exhibit A and the remainder of the circuit or service will be billed in accordance with BellSouth's tariffed rates or rates set forth in a separate agreement between the Parties.
- 1.11.4 When multiplexing equipment is attached to a commingled arrangement, the multiplexing equipment will be billed from the same agreement or the tariff as the higher bandwidth circuit. Central Office Channel Interfaces (COCI) will be billed from the same agreement or tariff as the lower bandwidth circuit.
- 1.11.5 Notwithstanding any other provision of this Agreement, BellSouth shall not be obligated to commingle or combine Network Elements or Combinations with any service, network element or other offering that it is obligated to make available only pursuant to Section 271 of the Act.
- 1.12 Terms and conditions for order cancellation charges and Service Date
 Advancement Charges, will apply in accordance with Attachment 6 and are
 incorporated herein by this reference. The charges shall be as set forth in Exhibit
 A.
- 1.11.6 BellSouth will permit SUPRA to combine any Network Element or Combination of Network Elements provided by BellSouth with compatible network components or services provided by SUPRA or by third parties to SUPRA to provide telecommunications services to SUPRA, its affiliates and its customers within SUPRA's collocation space.
- 1.13 Ordering Guidelines and Processes
- 1.13.1 For information regarding Ordering Guidelines and Processes for various Network Elements, Combinations and Other Services, SUPRA should refer to the "Guides" section of the BellSouth Interconnection Web site.

- 1.13.2 Additional information may also be found in the individual CLEC Information Packages located at the "CLEC UNE Products" on BellSouth's Interconnection Web site at: www.interconnection.bellsouth.com/guides/html/unes.html.
- 1.13.3 The provisioning of Network Elements, Combinations and Other Services to SUPRA's Collocation Space will require cross-connections within the central office to connect the Network Element, Combinations or Other Services to the demarcation point associated with SUPRA's Collocation Space. These cross-connects are separate components that are not considered a part of the Network Element, Combinations or Other Services and, thus, have a separate charge pursuant to this Agreement.

1.13.4 <u>Testing/Trouble Reporting.</u>

- 1.13.4.1 SUPRA will be responsible for testing and isolating troubles on Network Elements. SUPRA must test and isolate trouble to the BellSouth network before reporting the trouble to the UNE Customer Wholesale Interconnection Network Services (CWINS) Center. Upon request from BellSouth at the time of the trouble report, SUPRA will be required to provide the results of the SUPRA test which indicate a problem on the BellSouth network.
- Once SUPRA has isolated a trouble to the BellSouth network, and has issued a trouble report to BellSouth, BellSouth will take the actions necessary to repair the Network Element when trouble is found. BellSouth will repair its network facilities to its wholesale customers in the same time frames that BellSouth repairs similar services to its retail End Users.
- 1.13.4.3 If SUPRA reports a trouble on a BellSouth Network Element and no trouble is found in BellSouth's network, BellSouth will charge SUPRA a Maintenance of Service Charge for any dispatching and testing (both inside and outside the CO) required by BellSouth in order to confirm the Network Element's working status. BellSouth will assess the applicable Maintenance of Service rates from BellSouth's FCC No.1 Tariff, Section 13.3.1. If BellSouth informs SUPRA that no trouble is found and it is ultimately determined that a BellSouth trouble did exist on the Network Element within a thirty (30) day period of BellSouth's first no trouble found response, and if SUPRA can prove a BellSouth trouble existed per the original report and if SUPRA provides the original an subsequent trouble ticket numbers and support for its position, SUPRA may use the billing dispute process to recover the maintenance of service charges associated with the trouble reports.
- 1.13.4.4 In the event BellSouth must dispatch to the End User's location more than once due to incorrect or incomplete information provided by SUPRA (e.g., incomplete address, incorrect contact name/number, etc.), BellSouth will bill SUPRA for each additional dispatch required to repair the Network Element due to the

incorrect/incomplete information provided. BellSouth will assess the applicable Maintenance of Service rates from BellSouth's FCC No.1 Tariff, Section 13.3.1.

2 Loops

- 2.1 General. The local loop Network Element is defined as a transmission facility that BellSouth provides pursuant to this Attachment between a distribution frame (or its equivalent) in BellSouth's central office and the loop demarcation point at an End User premises (Loop). Facilities that do not terminate at a demarcation point at an End User premises, including, by way of example, but not limited to, facilities that terminate to another carrier's switch or premises, a cell site, Mobile Switching Center or base station, do not constitute local Loops. The Loop Network Element includes all features, functions, and capabilities of the transmission facilities, including the network interface device, and attached electronics (except those used for the provision of advanced services, such as Digital Subscriber Line Access Multiplexers (DSLAMs)), optronics and intermediate devices (including repeaters and load coils) used to establish the transmission path to the End User's premises. including inside wire owned or controlled by BellSouth. SUPRA shall purchase the entire bandwidth of the Loop and, except as required herein or as otherwise agreed to by the Parties, BellSouth shall not subdivide the frequency of the Loop. BellSouth will provide SUPRA with non-discriminatory access to the Loop on an unbundled basis in accordance with Section 251(c)(3) of the Act.
- 2.1.1 The Loop does not include any packet switched features, functions or capabilities.
- 2.1.2 Fiber to the Home (FTTH) loops are local loops consisting entirely of fiber optic cable, whether dark or lit, serving an End User's premises or, in the case of predominantly residential multiple dwelling units (MDUs), a fiber optic cable, whether dark or lit, that extends to the MDU minimum point of entry (MPOE). Fiber to the Curb (FTTC) loops are local loops consisting of fiber optic cable connecting to a copper distribution plant that is not more than five hundred (500) feet from the End User's premises or, in the case of predominantly residential MDUs, not more than five hundred (500) feet from the MDU's MPOE. The fiber optic cable in a FTTC loop must connect to a copper distribution plant at a serving area interface from which every other copper distribution subloop also is not more than five hundred (500) feet from the respective End User's premises. FTTH/FTTC loops do not include local loops to predominantly business MDUs.
- 2.1.2.1 In new build (Greenfield) areas, where BellSouth has only deployed FTTH/FTTC facilities, BellSouth is under no obligation to provide FTTH/FTTC Loops. FTTH facilities include fiber loops deployed to the MPOE of a MDU that is predominantly residential regardless of the ownership of the inside wiring from the MPOE to each End User in the MDU.

- 2.1.2.2 In FTTH/FTTC overbuild situations where BellSouth also has copper Loops, BellSouth will make those copper Loops available to SUPRA on an unbundled basis, until such time as BellSouth chooses to retire those copper Loops using the FCC's network disclosure requirements. In these cases, BellSouth will offer a sixty-four (64) kilobits per second (kbps) voice grade channel over its FTTH/FTTC facilities.
- 2.1.2.3 Furthermore, in FTTH/FTTC overbuild areas where BellSouth has not yet retired copper facilities, BellSouth must maintain the existing copper Loops connected to the particular customer premises after deploying the fiber-to-the home loop but is not obligated to ensure that such copper Loops in that area are capable of transmitting signals prior to receiving a request for access to such Loops by SUPRA. If a request is received by BellSouth for such a copper Loop, and the copper facilities have not yet been retired, BellSouth will restore the copper Loop to serviceable condition if technically feasible. In these instances of Loop orders in an FTTH/FTTC overbuild area, BellSouth's standard Loop provisioning interval will apply to those copper loops that BellSouth maintains. For those copper Loops BellSouth has not continued to maintain, BellSouth will use its best efforts to meet the standard provisioning intervals. Where BellSouth cannot meet the standard provisioning interval, the order will be handled on a project basis by which the Parties will negotiate the applicable provisioning interval. Any retirement of copper Loops will be consistent with the FCC's network disclosure requirements, and after a copper loop is retired, BellSouth will offer a 64 kbps voice grade channel over its FTTH/FTTC facilities.
- A hybrid Loop is a local Loop, composed of both fiber optic cable, usually in the feeder plant, and copper twisted wire or cable, usually in the distribution plant. BellSouth shall provide SUPRA with nondiscriminatory access to the time division multiplexing features, functions and capabilities of such hybrid Loop, including DS1 and DS3, on an unbundled basis to establish a complete transmission path between BellSouth's central office and an End User's premises. When SUPRA seeks access to a hybrid loop for the provision of narrowband services, BellSouth shall either provide nondiscriminatory access to an entire hybrid loop capable of voice grade services (i.e equivalent to DS0 capacity) using time division multiplexing or provide nondiscriminatory access to spare home-run copper loop serving that customer on an unbundled basis.

2.1.4 <u>Transition for DS1 and DS3 Loops</u>

- 2.1.4.1 For purposes of this Section 2, the Transition Period for the Embedded Base of DS1 and DS3 Loops and for the Excess DS1 and DS3 Loops (defined in 2.1.4.3) is the twelve (12) month period beginning March 11, 2005 and ending March 10, 2006.
- 2.1.4.2 For purposes of this Section 2, Embedded Base means DS1 and DS3 Loops that were in service for SUPRA as of March 10, 2005 in those wire centers that, as of

such date, met the criteria set forth in Sections 2.1.4.5.1 or 2.1.4.5.2 below. Subsequent disconnects or loss of End Users shall be removed from the Embedded Base.

- 2.1.4.3 Excess DS1 and DS3 Loops are those SUPRA DS1 and DS3 Loops in service as of March 10, 2005, in excess of the caps set forth in Sections 2.3.6.2 and 2.3.12 below, respectively. Subsequent disconnects or loss of End Users shall be removed from Excess DS1 and DS3 Loops.
- 2.1.4.4 For purposes of this Section 2, a Business Line is defined in 47 C.F.R. § 51.5.
- 2.1.4.5 Notwithstanding anything to the contrary in this Agreement, and except as set forth in Section 2.1.4.12 below, BellSouth shall make available DS1 and DS3 Loops as described in this Section 2.1.4 only for SUPRA's Embedded Base during the Transition Period:
- 2.1.4.5.1 DS1 Loops at any location within the service area of a wire center containing 60,000 or more Business Lines and four (4) or more fiber-based collocators.
- 2.1.4.5.2 DS3 Loops at any location within the service area of a wire center containing 38,000 or more Business Lines and four (4) or more fiber-based collocators.
- A list of wire centers meeting the criteria set forth in Sections 2.1.4.5.1 and 2.1.4.5.2 above as of March 10, 2005 (Initial Wire Center List), Exhibit C, is attached hereto and incorporated herein. The Initial Wire Center List may be modified by subsequent notifications via BellSouth's web site consistent with Section 2.4.1.12 below.
- 2.1.4.7 Notwithstanding the Effective Date of this Agreement, during the Transition Period, the rates for SUPRA's Embedded Base of DS1 and DS3 Loops and SUPRA's Excess DS1 and DS3 Loops described in this Section 2.1.4 shall be as set forth in Exhibit B. On or after December 1, 2005, BellSouth shall bill to SUPRA the amount owed for the Embedded Base of DS1 and DS3 Loops and Excess DS1 and DS3 Loops for the period from March 11, 2005 to the Effective Date, and SUPRA shall pay such amount according to payment processes set forth in Attachment 7 of this Agreement.
- 2.1.4.8 The Transition Period shall apply only to (1) SUPRA's Embedded Base and (2) SUPRA's Excess DS1 and DS3 Loops. SUPRA shall not add new DS1 or DS3 loops as described in this Section 2.1.4 for those wire centers that are designated as non-impaired.
- 2.1.4.9 Once a wire center exceeds both of the thresholds set forth in Section 2.1.4.5.1 above, no future DS1 Loop unbundling will be required in that wire center.

- 2.1.4.10 Once a wire center exceeds both of the thresholds set forth in Section 2.1.4.5.2 above, no future DS3 Loop unbundling will be required in that wire center.
- 2.1.4.11 No later than January 11, 2006 SUPRA shall submit spreadsheet(s) identifying all of the Embedded Base of circuits and Excess DS1 and DS3 Loops to be either disconnected or converted to other BellSouth services pursuant to Section 1.6 above. The Parties shall negotiate a project schedule for the Conversion of the Embedded Base and Excess DS1 and DS3 Loops. For circuits for which SUPRA requests Conversion to tariffed wholesale services, BellSouth will not complete the Conversion until March 11, 2006, or later, and BellSouth will continue to bill SUPRA at the transitional rates set forth in 2.1.4.7 until the circuit is converted to the tariffed wholesale service, which will occur on March 11, 2006, or later.
- 2.1.4.11.1 If SUPRA fails to submit the spreadsheet(s) specified in Section 2.1.4.11 above for all of its Embedded Base and Excess DS1 and DS3 Loops on or before February 10, 2006, BellSouth will identify SUPRA's remaining Embedded Base and Excess DS1 and DS3 Loops, if any, and will transition such circuits to the equivalent tariffed BellSouth service(s). Those circuits identified and transitioned by BellSouth pursuant to this Section 2.1.4.11.1 shall be subject to all applicable disconnect charges as set forth in this Agreement and the full nonrecurring charges for installation of the equivalent tariffed BellSouth service as set forth in BellSouth's tariffs.
- 2.1.4.11.2 For Embedded Base circuits and Excess DS1 and DS3 Loops converted pursuant to Section 2.1.4.11 above or transitioned pursuant to Section 2.1.4.11.1 above, the applicable recurring tariff charge shall apply to each circuit as of the date each circuit is converted or transitioned, as applicable.
- 2.1.4.11.3 If SUPRA fails to submit the spreadsheet(s) specified in Section 2.1.4.11 above for at least 95% of its Subsequent Embedded Base within sixty (60) days after the date of BellSouth's CNL identifying the Subsequent Wire Center List BellSouth will identify SUPRA's remaining Subsequent Embedded Base, if any, and will transition such circuits to the equivalent tariffed BellSouth service(s). Those circuits identified and transitioned by BellSouth shall be subject to the applicable disconnect charges as set forth in this Agreement and the full nonrecurring charges for installation of the equivalent tariffed BellSouth service as set forth in BellSouth's tariffs. If it is determined that SUPRA submitted spreadsheets to convert at least 95% of its Subsequent Embedded Base, BellSouth will not convert such 5% or less of SUPRA's Subsequent Embedded Base, but will alert SUPRA of the 5% or less of its Subsequent Embedded Base that was not converted by SUPRA and allow SUPRA thirty (30) days to convert such 5% or less of its Subsequent Embedded Base. To the extent SUPRA fails to convert the remaining Subsequent Embedded Base within such thirty (30) day period, BellSouth will identify and transition such circuits as described in this paragraph.

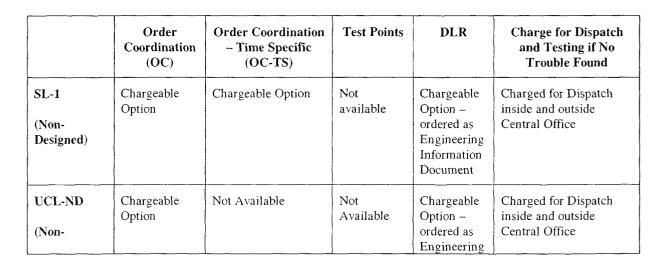
- 2.1.4.12 <u>Modifications and Updates to the Wire Center List and Subsequent Transition Periods</u>
- 2.1.4.12.1 In the event BellSouth identifies additional wire centers that meet the criteria set forth in Section 2.1.4.5 above, but that were not included in the Initial Wire Center List, BellSouth shall include such additional wire centers in a carrier notification letter (CNL). Each such list of additional wire centers shall be considered a "Subsequent Wire Center List".
- 2.1.4.12.2 Effective fourteen (14) business days after the date of a BellSouth CNL providing a Subsequent Wire Center List, BellSouth shall not be required to unbundle DS1 and/or DS3 Loops, as applicable, in such additional wire center(s), except pursuant to the self-certification process as set forth in Section 1.8 above.
- 2.1.4.12.3 For purposes of Section 2.1.4.12 above, BellSouth shall make available DS1 and DS3 Loops that were in service for SUPRA in a wire center on the Subsequent Wire Center List as of the fourteenth (14th) business day after the date of BellSouth's CNL identifying the Subsequent Wire Center List (Subsequent Embedded Base) until one hundred twenty (120) days after the fourteenth (14th) business day from the date of BellSouth's CNL identifying the Subsequent Wire Center List (Subsequent Transition Period).
- 2.1.4.12.4 Subsequent disconnects or loss of End Users shall be removed from the Subsequent Embedded Base.
- 2.1.4.12.5 The rates set forth in Exhibit B shall apply to the Subsequent Embedded Base during the Subsequent Transition Period.
- 2.1.4.12.6 No later than sixty (60) days from BellSouth's CNL identifying the Subsequent Wire Center List, SUPRA shall submit a spreadsheet(s) identifying the Subsequent Embedded Base of circuits to be disconnected or converted to other BellSouth services. The Parties shall negotiate a project schedule for the Conversion of the Subsequent Embedded Base.
- 2.1.4.12.6.1 If SUPRA fails to submit the spreadsheet(s) specified in Section 2.1.4.12.6 above for all of its Subsequent Embedded Base within sixty (60) days after the date of BellSouth's CNL identifying the Subsequent Wire Center List, BellSouth will identify SUPRA's remaining Subsequent Embedded Base, if any, and will transition such circuits to the equivalent tariffed BellSouth service(s). Those circuits identified and transitioned by BellSouth shall be subject to the applicable disconnect charges as set forth in this Agreement and the full nonrecurring charges for installation of the equivalent tariffed BellSouth service as set forth in BellSouth's tariffs.

- 2.1.4.12.6.2 For Subsequent Embedded Base circuits converted pursuant to Section 2.1.4.12.6 above or transitioned pursuant to Section 2.1.4.12.6.1 above, the applicable recurring tariff charges shall apply as of the earlier of the date each circuit is converted or transitioned, as applicable, or the first day after the end of the Subsequent Transition Period.
- 2.1.4.12.6.3 If SUPRA fails to submit the spreadsheet(s) specified in Section 2.1.4.11 above for at least 95% of its Subsequent Embedded Base within sixty (60) days after the date of BellSouth's CNL identifying the Subsequent Wire Center List, BellSouth will identify SUPRA's remaining Subsequent Embedded Base, if any, and will transition such circuits to the equivalent tariffed BellSouth service(s). Those circuits identified and transitioned by BellSouth shall be subject to the applicable disconnect charges as set forth in this Agreement and the full nonrecurring charges for installation of the equivalent tariffed BellSouth service as set forth in BellSouth's tariffs. If it is determined that SUPRA submitted spreadsheets to convert at least 95% of its Subsequent Embedded Base, BellSouth will not convert such 5% or less of SUPRA 's Subsequent Embedded Base, but will alert SUPRA of the 5% or less of its Subsequent Embedded Base that was not converted by SUPRA and allow SUPRA thirty (30) days to convert such 5% or less of its Subsequent Embedded Base. To the extent SUPRA fails to convert the remaining Subsequent Embedded Base within such thirty (30) day period, BellSouth will identify and transition such circuits as described in this paragraph.
- Where facilities are available, BellSouth will install Loops in compliance with BellSouth's Products and Services Interval Guide available at BellSouth's Web site. For orders of fifteen (15) or more Loops, the installation and any applicable Order Coordination as described below will be handled on a project basis, and the intervals will be set by the BellSouth project manager for that order. When Loops require a Service Inquiry (SI) prior to issuing the order to determine if facilities are available, the interval for the SI process is separate from the installation interval.
- 2.1.6 The Loop shall be provided to SUPRA in accordance with BellSouth's TR 73600 Unbundled Local Loop Technical Specification and applicable industry standard technical references.
- 2.1.7 BellSouth will only provision, test, maintain and repair the Loops to the standards that are consistent with the type of Loop ordered.
- When a BellSouth technician is required to be dispatched to provision the Loop, BellSouth will tag the Loop with the Circuit ID number and the name of the ordering CLEC. When a dispatch is not required to provision the Loop, BellSouth will tag the Loop on the next required visit to the End User's location. If SUPRA wants to ensure the Loop is tagged during the provisioning process for Loops that may not require a dispatch (e.g., UVL-SL1, UVL-SL2, and UCL-ND), SUPRA may order Loop Tagging. Rates for Loop Tagging are as set forth in Exhibit A.

Version: 2Q05 Standard ICA

- 2.1.8.1 For voice grade Loop orders (or orders for Loops intended to provide voice grade services), SUPRA shall have dial-tone available for that Loop forty-eight (48) hours prior to the Loop order completion due date.
- 2.1.9 Order Coordination (OC) and Order Coordination-Time Specific (OC-TS)
- 2.1.9.1 OC allows BellSouth and SUPRA to coordinate the installation of the SL2 Loops, Unbundled Digital Loops (UDL) and other Loops where OC may be purchased as an option, to SUPRA's facilities to limit End User service outage. OC is available when the Loop is provisioned over an existing circuit that is currently providing service to the End User. OC for physical conversions will be scheduled at BellSouth's discretion during normal working hours on the committed due date. OC shall be provided in accordance with the chart set forth below.
- 2.1.9.2 OC-TS allows SUPRA to order a specific time for OC to take place. BellSouth will make commercially reasonable efforts to accommodate SUPRA's specific conversion time request. However, BellSouth reserves the right to negotiate with SUPRA a conversion time based on load and appointment control when necessary. This OC-TS is a chargeable option for all Loops except Unbundled Copper Loops (UCL) and is billed in addition to the OC charge. SUPRA may specify a time between 9:00 a.m. and 4:00 p.m. (location time) Monday through Friday (excluding holidays). If SUPRA specifies a time outside this window, or selects a time or quantity of Loops that requires BellSouth technicians to work outside normal work hours, overtime charges will apply in addition to the OC and OC-TS charges. Overtime charges will be applied based on the amount of overtime worked and in accordance with the rates established in BellSouth's intrastate Access Services Tariff, Section E13.2, for each state. The OC-TS charges for an order due on the same day at the same location will be applied on a per LSR basis.

2.1.10



Designed)				Information Document	
Unbundled Voice Loops - SL-2 (including 2- and 4-wire UVL) (Designed)	Included	Chargeable Option	Included	Included	Charged for Dispatch outside Central Office
Unbundled Digital Loop (Designed)	Included	Chargeable Option	Included (where appropriate)	Included	Charged for Dispatch outside Central Office
Unbundled Copper Loop (Designed)	Chargeable in accordance with Section 2	Not available	Included	Included	Charged for Dispatch outside Central Office

For UVL-SL1 and UCLs, SUPRA must order and will be billed for both OC and OC-TS if requesting OC-TS.

2.1.11 <u>CLEC to CLEC Conversions for Unbundled Loops</u>

- 2.1.11.1 The CLEC to CLEC conversion process for Loops may be used by SUPRA when converting an existing Loop from another CLEC for the same End User. The Loop type being converted must be included in SUPRA's Agreement before requesting a conversion.
- 2.1.11.2 To utilize the CLEC to CLEC conversion process, the Loop being converted must be the same Loop type with no requested changes to the Loop, must serve the same End User location from the same serving wire center, and must not require an outside dispatch to provision.
- 2.1.11.3 The Loops converted to SUPRA pursuant to the CLEC to CLEC conversion process shall be provisioned in the same manner and with the same functionality and options as described in this Agreement for the specific Loop type.

2.1.12 **Bulk Migration**

2.1.12.1 BellSouth will make available to SUPRA a Bulk Migration process pursuant to which SUPRA may request to migrate port/loop combinations, provisioned pursuant to a separate agreement between the parties, to Loops (UNE-L) or in which SUPRA may request to migrate port/loop combinations to SUPRA's facilities on behalf of third party carrier, provisioned pursuant to a separate agreement between BellSouth and the third party carrier, where SUPRA is authorized pursuant to an appropriate letter of agency. For the state of Florida,

the Parties agree to comply with the terms of the Joint Motion to Approve Stipulation filed with the Florida Public Service Commission on September 30, 2005, in Docket No. 041338-TP, as the terms of that stipulation apply to bulk and to individual migrations. The Bulk Migration process may be used if such loop/port combinations are (1) associated with two (2) or more Existing Account Telephone Numbers (EATNs); and (2) located in the same Central Office. The terms and conditions for use of the Bulk Migration process are described in the BellSouth CLEC Information Package. The CLEC Information Package is located on BellSouth's Interconnection Web site at:

www.interconnection.bellsouth.com/guides/html/unes.html. The rates for the Bulk Migration process shall be the nonrecurring rates as set forth in Exhibit A. Additionally, OSS charges will also apply. Except as otherwise set forth herein, Loops connected to Integrated Digital Loop Carrier (IDLC) systems will be migrated pursuant to Section 2.6 below.

- 2.1.12.2 Should SUPRA request migration for two (2) or more EATNs containing fifteen (15) or more circuits, SUPRA must use the Bulk Migration process referenced in 2.1.11.1 above.
- 2.2 <u>Unbundled Voice Loops (UVLs)</u>
- 2.2.1 BellSouth shall make available the following UVLs:
- 2.2.1.1 2-wire Analog Voice Grade Loop SL1 (Non-Designed);
- 2.2.1.2 2-wire Analog Voice Grade Loop SL2 (Designed); or
- 2.2.1.3 4-wire Analog Voice Grade Loop (Designed)
- 2.2.2 UVL may be provisioned using any type of facility that will support voice grade services. This may include loaded copper, non-loaded copper, digital loop carrier systems, fiber/copper combination (hybrid loop) or a combination of any of these facilities. BellSouth, in the normal course of maintaining, repairing, and configuring its network, may also change the facilities that are used to provide any given voice grade circuit. This change may occur at any time. In these situations, BellSouth will only ensure that the newly provided facility will support voice grade services. BellSouth will not guarantee that SUPRA will be able to continue to provide any advanced services over the new facility. BellSouth will offer UVL in two (2) different service levels Service Level One (SL1) and Service Level Two (SL2).
- 2.2.3 <u>Unbundled Voice Loop SL1 (UVL-SL1)</u>. Loops are 2-wire loop start circuits, will be non-designed, and will not have remote access test points. OC will be offered as a chargeable option on SL1 Loops when reuse of existing facilities has been requested by SUPRA, however, OC is always required on UCLs that involve

the reuse of facilities that are currently providing service. SUPRA may also order OC-TS when a specified conversion time is requested. OC-TS is a chargeable option for any coordinated order and is billed in addition to the OC charge. An Engineering Information (EI) document can be ordered as a chargeable option. The EI document provides Loop Make-Up information which is similar to the information normally provided in a Design Layout Record (DLR). Upon issuance of a non-coordinated order in the service order system, SL1 Loops will be activated on the due date in the same manner and time frames that BellSouth normally activates POTS-type Loops for its End Users.

- 2.2.4 For an additional charge BellSouth will make available Loop Testing so that SUPRA may request further testing on new UVL-SL1 Loops. Rates for Loop Testing are as set forth in Exhibit A.
- 2.2.5 <u>Unbundled Voice Loop SL2 (UVL-SL2)</u>. Loops may be 2-wire or 4-wire circuits, shall have remote access test points, and will be designed with a DLR provided to SUPRA. SL2 circuits can be provisioned with loop start, ground start or reverse battery signaling. OC is provided as a standard feature on SL2 Loops. The OC feature will allow SUPRA to coordinate the installation of the Loop with the disconnect of an existing customer's service and/or number portability service. In these cases, BellSouth will perform the order conversion with standard order coordination at its discretion during normal work hours.
- 2.3 Unbundled Digital Loops
- 2.3.1 BellSouth will offer UDLs. UDLs are service specific, will be designed, will be provisioned with test points (where appropriate), and will come standard with OC and a DLR. The various UDLs are intended to support a specific digital transmission scheme or service.
- 2.3.2 BellSouth shall make available the following UDLs, subject to *estrictions set forth herein:
- 2.3.2.1 2-wire Unbundled ISDN Digital Loop;
- 2.3.2.2 2-wire Unbundled ADSL Compatible Loop;
- 2.3.2.3 2-wire Unbundled HDSL Compatible Loop;
- 2.3.2.3.1 <u>2-wire or 4-wire HDSL-Compatible Loop.</u> This is a designed Loop that meets Carrier Serving Area (CSA) specifications, may be up to 12,000 feet long and may have up to 2,500 feet of bridged tap (inclusive of Loop length). It may be a 2-wire or 4-wire circuit and will come standard with a test point, OC, and a DLR.
- 2.3.2.4 4-wire Unbundled HDSL Compatible Loop;

- 2.3.2.5 4-wire Unbundled DS1 Digital Loop;
- 2.3.2.5.1 This is a designed 4-wire Loop that is provisioned according to industry standards for DS1 or Primary Rate ISDN services and will come standard with a test point, OC, and a DLR. A DS1 Loop may be provisioned over a variety of loop transmission technologies including copper, HDSL-based technology or fiber optic transport systems. It will include a 4-wire DS1 Network Interface at the End User's location. For purposes of this Agreement, including the transition of DS1 and DS3 Loops, DS1 Loops include provisioned HDSL loops and the associated electronics whether configured as HDSL-2-wire or HDSL-4-wire loops.
- 2.3.2.6 4-wire Unbundled Digital Loop/DS0 64 kbps, 56 kbps and below;
- 2.3.2.7 DS3 Loop; or
- 2.3.2.8 STS-1 Loop.
- 2.3.3 2-wire Unbundled ISDN Digital Loops. These will be provisioned according to industry standards for 2-Wire Basic Rate ISDN services and will come standard with a test point, OC, and a DLR. SUPRA will be responsible for providing BellSouth with a Service Profile Identifier (SPID) associated with a particular ISDN-capable Loop and End User. With the SPID, BellSouth will be able to adequately test the circuit and ensure that it properly supports ISDN service.
- 2.3.3.1 Effective April 16, 2006, Universal Digital Channel (UDC) elements will no longer be offered by BellSouth and no new orders for UDC will be accepted. The corresponding USOCs for UDC will be removed from the rate spreadsheets effective April 16, 2006. Any existing UDCs that were provisioned prior to April 16, 2006 will be grandfathered at the rates that were set forth in this Agreement prior to April 16, 2006. Existing UDCs that were provisioned prior to April 16, 2006 may remain connected, maintained and repaired according to BellSouth's TR73600 until such time as they are disconnected by SUPRA or BellSouth provides ninety (90) calendar days notice that such UDC must be terminated. SUPRA may order an ISDN loop, if available, to provide the same functionality as the previously offered UDC product. If BellSouth initiates replacement of an existing UDC loop for an ISDN loop, SUPRA will not be billed a termination charge or an installation charge as a result of the replacement. If SUPRA initiates replacement of an existing UDC loop for an ISDN loop, SUPRA will be billed and SUPRA will pay a termination charge and a non-recurring installation charge for a new circuit to replace a terminated UDC loop.
- 2.3.4 <u>2-wire ADSL-Compatible Loop.</u> This is a designed Loop that is provisioned according to Revised Resistance Design (RRD) criteria and may be up to 18,000 feet long and may have up to 6,000 feet of bridged tap (inclusive of Loop length). The Loop is a 2-wire circuit and will come standard with a test point, OC, and a DLR.

- 2.3.5 2-wire or 4-wire HDSL-Compatible Loop. This is a designed Loop that meets
 Carrier Serving Area (CSA) specifications, may be up to 12,000 feet long and may
 have up to 2,500 feet of bridged tap (inclusive of Loop length). It may be a 2-wire
 or 4-wire circuit and will come standard with a test point, OC, and a DLR.
- 2.3.6 4-wire Unbundled DS1 Digital Loop.
- 2.3.6.1 This is a designed 4-wire Loop that is provisioned according to industry standards for DS1 or Primary Rate ISDN services and will come standard with a test point, OC, and a DLR. A DS1 Loop may be provisioned over a variety of loop transmission technologies including copper, HDSL-based technology or fiber optic transport systems. It will include a 4-wire DS1 Network Interface at the End User's location. DS1 loops include, but are not limited to, two-wire and four-wire copper loops capable of providing high-bit rate digital subscriber line services, including T1 services.
- 2.3.6.2 BellSouth shall not provide more than ten (10) unbundled DS1 Loops to SUPRA at any single building in which DS1 Loops are available as unbundled Loops.
- 2.3.7 <u>4-wire Unbundled Digital/DS0 Loop.</u> These are designed 4-wire Loops that may be configured as sixty-four (64)kbps, fifty-six (56)kbps, nineteen (19)kbps, and other sub-rate speeds associated with digital data services and will come standard with a test point, OC, and a DLR.
- 2.3.8 <u>DS3 Loop.</u> DS3 Loop is a two-point digital transmission path which provides for simultaneous two-way transmission of serial, bipolar, return-to-zero isochronous digital electrical signals at a transmission rate of forty-four point seven thirty-six (44.736) megabits per second (Mbps) that is dedicated to the use of the ordering CLEC. It may provide transport for twenty-eight (28) DS1 channels, each of which provides the digital equivalent of twenty-four (24) analog voice grade channels. The interface to unbundled dedicated DS3 transport is a metallic-based electrical interface.
- 2.3.9 <u>STS-1 Loop.</u> STS-1 Loop is a high-capacity digital transmission path with SONET VT1.5 mapping that is dedicated for the use of the ordering customer. It is a two (2)-point digital transmission path which provides for simultaneous two (2)-way transmission of serial bipolar return-to-zero synchronous digital electrical signals at a transmission rate of fifty-one point eighty-four (51.84) Mbps. It may provide transport for twenty-eight (28) DS1 channels, each of which provides the digital equivalent of twenty-four (24) analog voice grade channels. The interface to unbundled dedicated STS-1 transport is a metallic-based electrical interface.
- 2.3.10 Both DS3 Loop and STS-1 Loop require a SI in order to ascertain availability.

- 2.3.11 DS3 services come with a test point and a DLR. Mileage is airline miles, rounded up and a minimum of one (1) mile applies. BellSouth's TR 73501

 LightGate[®] Service Interface and Performance Specifications, Issue D, June 1995 applies to DS3 services.
- 2.3.12 SUPRA may obtain a maximum of a single Unbundled DS3 Loop to any single building in which DS3 Loops are available as Unbundled Loops.
- 2.3.13 BellSouth will allow SUPRA to order DS0 and DS1 loops to terminate in a third party CLEC's collocation space. The process for ordering this capability is found in the Third Party Collocation CLEC Information package found on BellSouth's Interconnection Services Website at: http://www.interconnection.bellsouth.com/ As part of this process, SUPRA may obtain a Blanket Letter Of Authorization (LOA) from the third party CLEC. For services SUPRA orders pursuant to this Agreement, SUPRA will be responsible for: 1) the coordination of all turn-up and testing work efforts; and 2) all recurring and non-recurring charges associated with the requested DS0 or DS1 loops.
- 2.4 <u>Unbundled Copper Loops (UCL)</u>
- 2.4.1 BellSouth shall make available UCLs. The UCL is a copper twisted pair Loop that is unencumbered by any intervening equipment (e.g., filters, load coils, range extenders, digital loop carrier, or repeaters) and is not intended to support any particular telecommunications service. The UCL will be offered in two (2) types Designed and Non-Designed.
- 2.4.2 <u>Unbundled Copper Loop Designed (UCL-D)</u>
- 2.4.2.1 The UCL-D will be provisioned as a dry copper twisted pair (2-wire or 4-wire) Loop that is unencumbered by any intervening equipment (e.g., filters, load coils, range extenders, digital loop carrier, or repeaters).
- 2.4.2.2 A UCL-D will be eighteen thousand (18,000) feet or less in length and is provisioned according to Resistance Design parameters, may have up to six thousand (6,000) feet of bridged tap and will have up to thirteen hundred (1300) Ohms of resistance.
- 2.4.2.3 The UCL-D is a designed circuit, is provisioned with a test point, and comes standard with a DLR. OC is a chargeable option for a UCL-D; however, OC is always required on UCLs where a reuse of existing facilities has been requested by SUPRA.
- 2.4.2.4 These Loops are not intended to support any particular services and may be utilized by SUPRA to provide a wide-range of telecommunications services as long as those services do not adversely affect BellSouth's network. This facility

will include a Network Interface Device (NID) at the customer's location for the purpose of connecting the Loop to the customer's inside wire.

2.4.3 <u>Unbundled Copper Loop – Non-Designed (UCL-ND)</u>

- 2.4.3.1 The UCL–ND is provisioned as a dedicated 2-wire metallic transmission facility from BellSouth's Main Distribution Frame (MDF) to a customer's premises (including the NID). The UCL-ND will be a "dry copper" facility in that it will not have any intervening equipment such as load coils, repeaters, or digital access main lines (DAMLs), and may have up to six thousand (6,000) feet of bridged tap between the End User's premises and the serving wire center. The UCL-ND typically will be thirteen hundred (1300) Ohms resistance and in most cases will not exceed eighteen thousand (18,000) feet in length, although the UCL-ND will not have a specific length limitation. For Loops less than eighteen thousand (18,000) feet and with less than thirteen hundred (1300) Ohms resistance, the Loop will provide a voice grade transmission channel suitable for loop start signaling and the transport of analog voice grade signals. The UCL-ND will not be designed and will not be provisioned with either a DLR or a test point.
- 2.4.3.2 The UCL-ND facilities may be mechanically assigned using BellSouth's assignment systems. Therefore, the Loop Makeup (LMU) process is not required to order and provision the UCL-ND. However, SUPRA can request LMU for which additional charges would apply.
- 2.4.3.3 For an additional charge, BellSouth also will make available Loop Testing so that SUPRA may request further testing on the UCL-ND. Rates for Loop Testing are as set forth in Exhibit A.
- 2.4.3.4 UCL-ND Loops are not intended to support any particular service and may be utilized by SUPRA to provide a wide-range of telecommunications services as long as those services do not adversely affect BellSouth's network. The UCL-ND will include a NID at the customer's location for the purpose of connecting the Loop to the customer's inside wire.
- 2.4.3.5 OC will be provided as a chargeable option and may be utilized when the UCL-ND provisioning is associated with the reuse of BellSouth facilities. OC-TS does not apply to this product.
- 2.4.3.6 SUPRA may use BellSouth's Unbundled Loop Modification (ULM) offering to remove excessive bridged taps and/or load coils from any copper Loop within the BellSouth network. Therefore, some Loops that would not qualify as UCL-ND could be transformed into Loops that do qualify, using the ULM process.
- 2.5 Unbundled Loop Modifications (Line Conditioning)

Version: 2Q05 Standard ICA

- 2.5.1 Line Conditioning is defined as routine network modification that BellSouth regularly undertakes to provide xDSL services to its own customers. This may include the removal of any device, from a copper Loop or copper Subloop that may diminish the capability of the Loop or Subloop to deliver high-speed switched wireline telecommunications capability, including xDSL service. Such devices include, load coils, excessive bridged taps, low pass filters, and range extenders. Excessive bridged taps are bridged taps that serves no network design purpose and that are beyond the limits set according to industry standard technical references. Absent any applicable industry standard technical reference (e.g. Telcordia, NESC, ANSI, NES) BellSouth's TR 73600 Unbundled Local Loop Technical Specifications shall apply in a non-discriminatory manner consistent with 47 CFR 51.311(b).
- 2.5.2 BellSouth will perform line conditioning at parity and in accordance with 47 CFR 51.319(a)(1)(iii). Insofar as technically feasible, BellSouth will test and report troubles for all features, functions and capabilities of conditioned copper lines and may not restrict its testing to voice transmission only.
- 2.5.3 BellSouth will remove load coils only on copper Loops and Subloops that are less than eighteen thousand (18,000) feet in length at the charge, if any, approved by the appropriate PSC.
- 2.5.4 For any copper loop being ordered by SUPRA which has over six thousand (6,000) feet of combined bridged tap will be modified, upon request from SUPRA, so that the loop will have a maximum of six thousand (6,000) feet of bridged tap. This modification will be performed at no additional charge to SUPRA. Loop conditioning orders that require the removal of bridged tap that serves no network design purpose on a copper Loop that will result in a combined total of bridged tap between two thousand five hundred (2,500) and six thousand (6,000) feet will be performed at the rates set forth in Exhibit A.
- 2.5.5 SUPRA may request removal of any unnecessary and non-excessive bridged tap (bridged tap between zero (0) and two thousand five hundred (2,500) feet which serves no network design purpose), at rates pursuant to BellSouth's SC Process as mutually agreed to by the Parties.
- 2.5.6 Rates for ULM are as set forth in Exhibit A.
- 2.5.7 BellSouth will not modify a Loop in such a way that it no longer meets the technical parameters of the original Loop type (e.g., voice grade, ADSL, etc.) being ordered.
- 2.5.8 If SUPRA requests ULM on a reserved facility for a new Loop order, BellSouth may perform a pair change and provision a different Loop facility in lieu of the reserved facility with ULM if feasible. The Loop provisioned will meet or exceed

specifications of the requested Loop facility as modified. SUPRA will not be charged for ULM if a different Loop is provisioned. For Loops that require a DLR or its equivalent, BellSouth will provide LMU detail of the Loop provisioned.

- 2.5.9 SUPRA shall request Loop make up information pursuant to this Attachment prior to submitting a service inquiry and/or a LSR for the Loop type that SUPRA desires BellSouth to condition.
- 2.5.10 When requesting ULM for a Loop that BellSouth has previously provisioned for SUPRA, SUPRA will submit a SI to BellSouth. If a spare Loop facility that meets the Loop modification specifications requested by SUPRA is available at the location for which the ULM was requested, SUPRA will have the option to change the Loop facility to the qualifying spare facility rather than to provide ULM. In the event that BellSouth changes the Loop facility in lieu of providing ULM, SUPRA will not be charged for ULM but will only be charged the service order charges for submitting an order.

2.6 <u>Loop Provisioning Involving IDLC</u>

- 2.6.1 Where SUPRA has requested an Unbundled Loop and BellSouth uses IDLC systems to provide the local service to the End User and BellSouth has a suitable alternate facility available, BellSouth will make such alternative facilities available to SUPRA. If a suitable alternative facility is not available, then to the extent it is technically feasible, BellSouth will implement one of the following alternative arrangements for SUPRA (e.g., hairpinning):
 - 1. Roll the circuit(s) from the IDLC to any spare copper that exists to the customer premises.
 - 2. Roll the circuit(s) from the IDLC to an existing DLC that is not integrated.
 - 3. If capacity exists, provide "side-door" porting through the switch.
 - 4. If capacity exists, provide "Digital Access Cross-Connect System (DACS)-door" porting (if the IDLC routes through a DACS prior to integration into the switch).
- 2.6.2 Arrangements 3 and 4 above require the use of a designed circuit. Therefore, non-designed Loops such as the SL1 voice grade and UCL-ND may not be ordered in these cases.
- 2.6.3 If no alternate facility is available, and upon request from SUPRA, and if agreed to by both Parties, BellSouth may utilize its SC process to determine the additional costs required to provision facilities. SUPRA will then have the option of paying the one-time SC rates to place the Loop.
- 2.7 Network Interface Device

- 2.7.1 The NID is defined as any means of interconnection of the End User's customer premises wiring to BellSouth's distribution plant, such as a cross-connect device used for that purpose. The NID is a single line termination device or that portion of a multiple line termination device required to terminate a single line or circuit at the premises. The NID features two (2) independent chambers or divisions that separate the service provider's network from the End User's premises wiring. Each chamber or division contains the appropriate connection points or posts to which the service provider and the End User each make their connections. The NID provides a protective ground connection and is capable of terminating cables such as twisted pair cable.
- 2.7.2 BellSouth shall permit SUPRA to connect SUPRA's Loop facilities to the End User's customer premises wiring through the BellSouth NID or at any other technically feasible point.

2.7.3 Access to NID

- 2.7.3.1 SUPRA may access the End User's premises wiring by any of the following means and SUPRA shall not disturb the existing form of electrical protection and shall maintain the physical integrity of the NID:
- 2.7.3.1.1 BellSouth shall allow SUPRA to connect its Loops directly to BellSouth's multiline residential NID enclosures that have additional space and are not used by BellSouth or any other telecommunications carriers to provide service to the premises;
- 2.7.3.1.2 Where an adequate length of the End User's customer premises wiring is present and environmental conditions permit, either Party may remove the End User premises wiring from the other Party's NID and connect such wiring to that Party's own NID;
- 2.7.3.1.3 Either Party may enter the subscriber access chamber or dual chamber NID enclosures for the purpose of extending a cross-connect or spliced jumper wire from the customer premises wiring through a suitable "punch-out" hole of such NID enclosures; or
- 2.7.3.1.4 SUPRA may request BellSouth to make other rearrangements to the End User premises wiring terminations or terminal enclosure on a time and materials cost basis.
- 2.7.3.2 In no case shall either Party remove or disconnect the other Party's loop facilities from either Party's NIDs, enclosures, or protectors unless the applicable Commission has expressly permitted the same and the disconnecting Party provides prior notice to the other Party. In such cases, it shall be the responsibility of the Party disconnecting loop facilities to leave undisturbed the existing form of

electrical protection and to maintain the physical integrity of the NID. It will be SUPRA's responsibility to ensure there is no safety hazard, and SUPRA will hold BellSouth harmless for any liability associated with the removal of the BellSouth Loop from the BellSouth NID. Furthermore, it shall be the responsibility of the disconnecting Party, once the other Party's loop has been disconnected from the NID, to reconnect the disconnected loop to a nationally recognized testing laboratory listed station protector, which has been grounded as per Article 800 of the National Electrical Code. If no spare station protector exists in the NID, the disconnected loop must be appropriately cleared, capped and stored.

- 2.7.3.3 In no case shall either party remove or disconnect ground wires from BellSouth's NIDs, enclosures, or protectors.
- 2.7.3.4 In no case shall either party remove or disconnect NID modules, protectors, or terminals from BellSouth's NID enclosures.
- 2.7.3.5 Due to the wide variety of NID enclosures and outside plant environments, BellSouth will work with SUPRA to develop specific procedures to establish the most effective means of implementing this section if the procedures set forth herein do not apply to the NID in question.
- 2.7.4 <u>Technical Requirements</u>
- 2.7.4.1 The NID shall provide an accessible point of interconnection and shall maintain a connection to ground.
- 2.7.4.2 If an existing NID is accessed, it shall be capable of transferring electrical analog or digital signals between the End User's customer premises and the distribution media and/or cross-connect to SUPRA's NID.
- 2.7.4.3 Existing BellSouth NIDs will be operational and provided in "as is" condition. SUPRA may request BellSouth to do additional work to the NID on a time and material basis. When SUPRA deploys its own local loops in a multiple-line termination device, SUPRA shall specify the quantity of NID connections that it requires within such device.
- 2.8 Subloop Elements.
- 2.8.1 Where facilities permit, BellSouth shall offer access to its Unbundled Subloop (USL) elements as specified herein.
- 2.8.2 Unbundled Subloop Distribution (USLD)
- 2.8.2.1 The USLD facility is a dedicated transmission facility that BellSouth provides from an End User's point of demarcation to a BellSouth cross-connect device. The BellSouth cross-connect device may be located within a remote terminal (RT) or a

Version: 2Q05 Standard ICA

09/02/05

stand-alone cross-box in the field or in the equipment room of a building. The USLD media is a copper twisted pair that can be provisioned as a 2-wire or 4-wire facility. BellSouth will make available the following subloop distribution offerings where facilities exist:

USLD – Voice Grade (USLD-VG)
Unbundled Copper Subloop (UCSL)
USLD – Intrabuilding Network Cable (USLD-INC (aka riser cable))

- 2.8.2.2 USLD-VG is a copper subloop facility from the cross-box in the field up to and including the point of demarcation at the End User's premises and may have load coils.
- 2.8.2.3 UCSL is a copper facility provided from the cross-box in the field up to and including the End User's point of demarcation. If available, this facility will not have any intervening equipment such as load coils between the End User and the cross-box.
- 2.8.2.3.1 If SUPRA requests a UCSL and it is not available, SUPRA may request the copper Subloop facility be modified pursuant to the ULM process to remove load coils and/or excessive bridged taps. If load coils and/or excessive bridged taps are removed, the facility will be classified as a UCSL.
- 2.8.2.4 USLD-INC is the distribution facility owned or controlled by BellSouth inside a building or between buildings on the same property that is not separated by a public street or road. USLD-INC includes the facility from the cross-connect device in the building equipment room up to and including the point of demarcation at the End User's premises.
- 2.8.2.4.1 Upon request for USLD-INC from SUPRA, BellSouth will install a cross-connect panel in the building equipment room for the purpose of accessing USLD-INC pairs from a building equipment room. The cross-connect panel will function as a single point of interconnection (SPOI) for USLD-INC and will be accessible by multiple carriers as space permits. BellSouth will place cross-connect blocks in twenty five (25) pair increments for SUPRA's use on this cross-connect panel. SUPRA will be responsible for connecting its facilities to the twenty five (25) pair cross-connect block(s).
- 2.8.2.5 For access to Voice Grade USLD and UCSL, SUPRA shall install a cable to the BellSouth cross-box pursuant to the terms and conditions for physical collocation for remote sites set forth in Attachment 4. This cable would be connected by a BellSouth technician within the BellSouth cross-box during the set-up process. SUPRA's cable pairs can then be connected to BellSouth's USL within the BellSouth cross-box by the BellSouth technician.

- 2.8.2.6 Through the SI process, BellSouth will determine whether access to USLs at the location requested by SUPRA is technically feasible and whether sufficient capacity exists in the cross-box. If existing capacity is sufficient to meet SUPRA's request, then BellSouth will perform the site set-up as described in the CLEC Information Package, located at BellSouth's Interconnection Web site: www.interconnection.bellsouth.com/products/html/unes.html.
- 2.8.2.7 The site set-up must be completed before SUPRA can order Subloop pairs. For the site set-up in a BellSouth cross-connect box in the field, BellSouth will perform the necessary work to splice SUPRA's cable into the cross-connect box. For the site set-up inside a building equipment room, BellSouth will perform the necessary work to install the cross-connect panel and the connecting block(s) that will be used to provide access to the requested USLs.
- 2.8.2.8 Once the site set-up is complete, SUPRA will request Subloop pairs through submission of a LSR form to the LCSC. OC is required with USL pair provisioning when SUPRA requests reuse of an existing facility, and the OC charge shall be billed in addition to the USL pair rate. For expedite requests by SUPRA for Subloop pairs, expedite charges will apply for intervals less than five (5) days.
- 2.8.2.9 USLs will be provided in accordance with BellSouth's TR 73600 Unbundled Local Loop Technical Specifications.
- 2.8.3 Unbundled Network Terminating Wire (UNTW)
- 2.8.3.1 UNTW is unshielded twisted copper wiring that is used to extend circuits from an intra-building network cable terminal or from a building entrance terminal to an individual End User's point of demarcation. It is the final portion of the Loop that in multi-subscriber configurations represents the point at which the network branches out to serve individual subscribers.
- 2.8.3.2 This element will be provided in MDUs and/or Multi-Tenants Units (MTUs) where either Party owns wiring all the way to the End User's premises. Neither Party will provide this element in locations where the property owner provides its own wiring to the End User's premises or where a third party owns the wiring to the End User's premises.
- 2.8.3.3 Requirements
- 2.8.3.3.1 On a multi-unit premises, upon request of the other Party (Requesting Party), the Party owning the network terminating wire (Provisioning Party) will provide access to UNTW pairs on an Access Terminal that is suitable for use by multiple carriers at each Garden Terminal or Wiring Closet.

- 2.8.3.3.2 The Provisioning Party shall not be required to install new or additional NTW beyond existing NTW to provision the services of the Requesting Party.
- 2.8.3.3.3 In existing MDUs and/or MTUs in which BellSouth does not own or control wiring (INC/NTW) to the End Users premises, and SUPRA does own or control such wiring, SUPRA will install UNTW Access Terminals for BellSouth under the same terms and conditions as BellSouth provides UNTW Access Terminals to SUPRA.
- 2.8.3.3.4 In situations in which BellSouth activates a UNTW pair, BellSouth will compensate SUPRA for each pair activated commensurate to the price specified in SUPRA's Agreement.
- 2.8.3.3.5 Upon receipt of the UNTW SI requesting access to the Provisioning Party's UNTW pairs at a multi-unit premises, representatives of both Parties will participate in a meeting at the site of the requested access. The purpose of the site visit will include discussion of the procedures for installation and location of the Access Terminals. By request of the Requesting Party, an Access Terminal will be installed either adjacent to each of the Provisioning Party's Garden Terminal or inside each Wiring Closet. The Requesting Party will deliver and connect its central office facilities to the UNTW pairs within the Access Terminal. The Requesting Party may access any available pair on an Access Terminal. A pair is available when a pair is not being utilized to provide service or where the End User has requested a change in its local service provider to the Requesting Party. Prior to connecting the Requesting Party's service on a pair previously used by the Provisioning Party, the Requesting Party is responsible for ensuring the End User is no longer using the Provisioning Party's service or another CLEC's service before accessing UNTW pairs.
- 2.8.3.3.6 Access Terminal installation intervals will be established on an individual case basis.
- 2.8.3.3.7 The Requesting Party is responsible for obtaining the property owner's permission for the Provisioning Party to install an Access Terminal(s) on behalf of the Requesting Party. The submission of the SI by the Requesting Party will serve as certification by the Requesting Party that such permission has been obtained. If the property owner objects to Access Terminal installations that are in progress or within thirty (30) days after completion and demands removal of Access Terminals, the Requesting Party will be responsible for costs associated with removing Access Terminals and restoring the property to its original state prior to Access Terminals being installed.
- 2.8.3.3.8 The Requesting Party shall indemnify and hold harmless the Provisioning Party against any claims of any kind that may arise out of the Requesting Party's failure to obtain the property owner's permission. The Requesting Party will be billed for

nonrecurring and recurring charges for accessing UNTW pairs at the time the Requesting Party activates the pair(s). The Requesting Party will notify the Provisioning Party within five (5) business days of activating UNTW pairs using the LSR form.

- 2.8.3.3.9 If a trouble exists on a UNTW pair, the Requesting Party may use an alternate spare pair that serves that End User if a spare pair is available. In such cases, the Requesting Party will re-terminate its existing jumper from the defective pair to the spare pair. Alternatively, the Requesting Party will isolate and report troubles in the manner specified by the Provisioning Party. The Requesting Party must tag the UNTW pair that requires repair. If the Provisioning Party dispatches a technician on a reported trouble call and no UNTW trouble is found, the Provisioning Party will charge Requesting Party for time spent on the dispatch and testing the UNTW pair(s).
- 2.8.3.3.10 If the Requesting Party initiates the Access Terminal installation and the Requesting Party has not activated at least ten percent (10%) of the capacity of the Access Terminal installed pursuant to the Requesting Party's request for an Access Terminal within six (6) months of installation of the Access Terminal, the Provisioning Party will bill the Requesting Party a nonrecurring charge equal to the actual cost of provisioning the Access Terminal.
- 2.8.3.3.11 If the Provisioning Party determines that the Requesting Party is using the UNTW pairs without reporting the activation of the pairs, the Requesting Party will be billed for the use of that pair back to the date the End User began receiving service from the Requesting Party at that location. Upon request, the Requesting Party will provide copies of its billing record to substantiate such date. If the Requesting Party fails to provide such records, then the Provisioning Party will bill the Requesting Party back to the date of the Access Terminal installation.

2.8.4 <u>Dark Fiber Loop</u>

- 2.8.4.1 Dark Fiber Loop is an unused optical transmission facility, without attached signal regeneration, multiplexing, aggregation or other electronics, from the demarcation point at an End User's premises to the End User's serving wire center. Dark Fiber Loops may be strands of optical fiber existing in aerial or underground structure. BellSouth will not provide line terminating elements, regeneration or other electronics necessary for SUPRA to utilize Dark Fiber Loops.
- 2.8.4.2 <u>Transition for Dark Fiber Loop</u>
- 2.8.4.2.1 For purposes of this Section 2.8.4, the Transition Period for Dark Fiber Loops is the eighteen (18) month period beginning March 11, 2005 and ending September 10, 2006.

- 2.8.4.2.2 For purposes of this Section 2.8.4, Embedded Base means Dark Fiber Loops that were in service for SUPRA as of March 10, 2005. Subsequent disconnects or loss of End Users shall be removed from the Embedded Base.
- 2.8.4.3 During the Transition Period only, BellSouth shall make available for the Embedded Base Dark Fiber Loops for SUPRA at the terms and conditions set forth in this Attachment.
- 2.8.4.4 Notwithstanding the Effective Date of this Agreement, the rates for SUPRA's Embedded Base of Dark Fiber Loops during the Transition Period shall be as set forth in Exhibit A. On or after December 1, 2005, BellSouth shall bill to SUPRA the amount owed for the Embedded Base of Dark Fiber Loops for the period from March 11, 2005 to the Effective Date, and SUPRA shall pay such amount according to payment processes set forth in Attachment 7 of this Agreement.
- 2.8.4.5 The Transition Period shall apply only to SUPRA's Embedded Base and SUPRA shall not add new Dark Fiber Loops pursuant to this Agreement.
- 2.8.4.6 Effective September 11, 2006, Dark Fiber Loops will no longer be made available pursuant to this Agreement.
- 2.8.4.7 No later than June 10, 2006 SUPRA shall submit spreadsheet(s) identifying all of the Embedded Base of circuits to be either disconnected or converted to other BellSouth services as Conversions pursuant to Section 1.6 above. The Parties shall negotiate a project schedule for the Conversion of the Embedded Base.
- 2.8.4.7.1 If SUPRA fails to submit the spreadsheet(s) specified in Section 2.8.4.7 above for all of its Embedded Base prior to June 10, 2006, BellSouth will identify SUPRA's remaining Embedded Base, if any, and will transition such circuits to the equivalent tariffed BellSouth service(s). Those circuits identified and transitioned by BellSouth pursuant to this Section 2.8.4.7.1 shall be subject to all applicable disconnect charges as set forth in this Agreement and the full nonrecurring charges for installation of the equivalent tariffed BellSouth service as set forth in BellSouth's tariffs.
- 2.8.4.7.2 For Embedded Base circuits converted pursuant to Section 2.8.4.7 above or transitioned pursuant to Section 2.8.4.7.1 above, the applicable recurring tariff charge shall apply to each circuit as of the earlier of the date each circuit is converted or transitioned, as applicable, or September 11, 2006.
- 2.9 <u>Loop Makeup</u>
- 2.9.1 Description of Service

- 2.9.1.1 BellSouth shall make available to SUPRA LMU information with respect to Loops that are required to be unbundled under this Agreement so that SUPRA can make an independent judgment about whether the Loop is capable of supporting the advanced services equipment SUPRA intends to install and the services SUPRA wishes to provide. LMU is a preordering transaction, distinct from SUPRA ordering any other service(s). Loop Makeup Service Inquiries (LMUSI) and mechanized LMU queries for preordering LMU are likewise unique from other preordering functions with associated SIs as described in this Agreement.
- 2.9.1.2 BellSouth will provide SUPRA LMU information consisting of the composition of the Loop material (copper/fiber); the existence, location and type of equipment on the Loop, including but not limited to digital loop carrier or other remote concentration devices, feeder/distribution interfaces, bridged taps, load coils, pairgain devices; the Loop length; the wire gauge and electrical parameters.
- 2.9.1.3 BellSouth's LMU information is provided to SUPRA as it exists either in BellSouth's databases or in its hard copy facility records. BellSouth does not guarantee accuracy or reliability of the LMU information provided, but in any case LMU information will be provided at parity.
- 2.9.1.4 BellSouth's provisioning of LMU information to the requesting CLEC for facilities is contingent upon either BellSouth or the requesting CLEC controlling the Loop(s) that serve the service location for which LMU information has been requested by the CLEC. The requesting CLEC is not authorized to receive LMU information on a facility used or controlled by another CLEC unless BellSouth receives a LOA from the voice CLEC (owner) or its authorized agent on the LMUSI submitted by the requesting CLEC.
- 2.9.1.5 SUPRA may choose to use equipment that it deems will enable it to provide a certain type and level of service over a particular BellSouth Loop as long as that equipment does not disrupt other services on the BellSouth network. The determination shall be made solely by SUPRA and BellSouth shall not be liable in any way for the performance of the advanced data services provisioned over said Loop. The specific Loop type (e.g., ADSL, HDSL, or otherwise) ordered on the LSR must match the LMU of the Loop reserved taking into consideration any requisite line conditioning. The LMU data is provided for informational purposes only and does not guarantee SUPRA's ability to provide advanced data services over the ordered Loop type. Furthermore, the LMU information for Loops other than copper-only Loops (e.g., ADSL, UCL-ND, etc.) that support xDSL services, is subject to change at any time due to modifications and/or upgrades to BellSouth's network. Except as set forth in Section 2.9.1.6 below, copper-only Loops will not be subject to change due to modification and/or upgrades to BellSouth's network and will remain on copper facilities until the Loop is disconnected by SUPRA or the End User, or until BellSouth retires the copper facilities via the FCC's and any applicable Commission's requirements. SUPRA is

Version: 2Q05 Standard ICA

09/02/05

fully responsible for any of its service configurations that may differ from BellSouth's technical standard for the Loop type ordered.

- 2.9.1.6 If BellSouth retires its copper facilities using 47 C.F.R § 51.325(a) requirements; or is required by a governmental agency or regulatory body to move or replace copper facilities as a maintenance procedure, BellSouth will notify SUPRA, according to the applicable network disclosure requirements. It will be SUPRA's responsibility to move any service it may provide over such facilities to alternative facilities. If SUPRA fails to move the service to alternative facilities by the date in the network disclosure notice, BellSouth may terminate the service to complete the network change.
- 2.9.2 SUPRA may obtain LMU information and reserve facilities by submitting a mechanized LMU query or a manual LMUSI according to the terms and conditions as described in the LMU CLEC Information Package, incorporated herein by reference as it may be amended from time to time. The CLEC Information Package is located at the "CLEC UNE Product" on the BellSouth Interconnection Web site:

 www.interconnection.bellsouth.com/guides/html/unes.html. After obtaining the Loop information from the mechanized LMU process, if SUPRA needs further Loop information in order to determine Loop service capability, SUPRA may initiate a separate Manual SI for a separate nonrecurring charge as set forth in Exhibit A.
- 2.9.2.1 For a mechanized LMUSI, SUPRA may reserve up to ten (10) Loop facilities. For a Manual LMUSI, SUPRA may reserve up to three (3) Loop facilities.
- 2.9.2.2 SUPRA may reserve facilities for up to four (4) business days for each facility requested through LMY from the time the LMU information is returned to SUPRA. During and prior to SUPRA placing an LSR, the reserved facilities are rendered unavailable to other customers, including BellSouth. If SUPRA does not submit an LSR for a UNE service on a reserved facility within the four (4) day reservation timeframe, the reservation of that spare facility will become invalid and the facility will be released.
- 2.9.2.3 All LSRs issued for reserved facilities shall reference the facility reservation number as provided by BellSouth. SUPRA will not be billed any additional LMU charges for the Loop ordered on such LSR. If, however, SUPRA does not reserve facilities upon an initial LMUSI, SUPRA's placement of an order for an advanced data service type facility will incur the appropriate billing charges to include SI and reservation per Exhibit A.

- 2.9.2.4 Where SUPRA has reserved multiple Loop facilities on a single reservation, SUPRA may not specify which facility shall be provisioned when submitting the LSR. For those occasions, BellSouth will assign to SUPRA, subject to availability, a facility that meets the BellSouth technical standards of the BellSouth type Loop as ordered by SUPRA.
- 2.9.2.5 Charges for preordering manual LMUSI or mechanized LMU are separate from any charges associated with ordering other services from BellSouth.

3 Line Splitting

- 3.1 Line splitting shall mean that a provider of data services (a Data LEC) and a provider of voice services (a Voice CLEC) to deliver voice and data service to End Users over the same Loop. The Voice CLEC and Data LEC may be the same or different carriers.
- 3.2 <u>Line Splitting UNE-L.</u> In the event SUPRA provides its own switching (to itself or to another carrier) or obtains switching from a third party, SUPRA may engage in line splitting arrangements with another CLEC using a splitter, provided by SUPRA, in a Collocation Space at the central office where the loop terminates into a distribution frame or its equivalent.
- 3.3 <u>Line Splitting –Loop and UNE Port (UNE-P)</u>
- 3.3.1 To the extent SUPRA is purchasing UNE-P pursuant to this Agreement, BellSouth will permit SUPRA to replace UNE-P with Line Splitting. The UNE-P arrangement will be converted to a stand-alone Loop, a Network Element switch port, two (2) collocation cross-connects and the high frequency spectrum line activation. The resulting arrangement shall continue to be included in SUPRA's Embedded Base as described in Section 5.4.3.2 below.
- 3.3.2 SUPRA shall provide BellSouth with a signed LOA between it and the Data LEC or Voice CLEC with which it desires to provision Line Splitting services, if SUPRA will not provide voice and data services.
- 3.3.3 Line Splitting arrangements in service pursuant to this Section 3.3 must be disconnected or provisioned pursuant to Section 3.2 above on or before March 10, 2006.
- 3.4 <u>Provisioning Line Splitting and Splitter Space UNE-P</u>
- 3.4.1 The Data LEC, Voice CLEC or BellSouth may provide the splitter. When SUPRA or its authorized agent owns the splitter, Line Splitting requires the following: a non-designed analog Loop from the serving wire center to the NID at the End User's location; a collocation cross-connection connecting the Loop to the

collocation space; a second collocation cross-connection from the collocation space connected to a voice port; the high frequency spectrum line activation, and a splitter. When BellSouth owns the splitter, Line Splitting requires the following: a non-designed analog Loop from the serving wire center to the NID at the End User's location with CFA and splitter port assignments, and a collocation cross-connection from the collocation space connected to a voice port.

- 3.4.2 An unloaded 2-wire copper Loop must serve the End User. The meet point for the Voice CLEC and the Data LEC is the point of termination on the MDF for the Data LEC's cable and pairs.
- 3.4.3 The foregoing procedures are applicable to migration from a UNE-P arrangement to Line Splitting Service.
- 3.5 <u>Provisioning Line Splitting and Splitter Space UNE-L</u>
- 3.5.1 The Voice CLEC provides the splitter when providing Line Splitting with UNE-L. When SUPRA owns the splitter, Line Splitting requires the following: a loop from NID at the End User's location to the serving wire center and terminating into a distribution frame or its equivalent.
- 3.6 <u>CLEC Provided Splitter Line Splitting UNE-P and UNE-L</u>
- 3.6.1 To order High Frequency Spectrum on a particular Loop, SUPRA must have a DSLAM collocated in the central office that serves the End User of such Loop.
- 3.6.2 SUPRA may purchase, install and maintain central office POTS splitters in its collocation arrangements. SUPRA may use such splitters for access to its customers and to provide digital line subscriber services to its customers using the High Frequency Spectrum. Existing Collocation rules and procedures and the terms and conditions relating to Collocation set forth in Attachment 4-Central Office shall apply.
- 3.6.3 Any splitters installed by SUPRA in its collocation arrangement shall comply with ANSI T1.413, Annex E, or any future ANSI splitter Standards. By way of example and not limitation, SUPRA may install any splitters that BellSouth deploys or permits to be deployed for itself or any BellSouth affiliate.
- 3.7 <u>Maintenance Line Splitting UNE-P and UNE-L</u>
- 3.7.1 BellSouth will be responsible for repairing voice troubles and the troubles with the physical loop between the NID at the End User's premises and the termination point.
- 3.7.2 SUPRA shall indemnify, defend and hold harmless BellSouth from and against any claims, losses, actions, causes of action, suits, demands, damages, injury, and costs

including reasonable attorney fees, which arise out of actions related to the other service provider, except to the extent caused by BellSouth's gross negligence or willful misconduct.

4 Local Switching

- 4.1 Notwithstanding anything to the contrary in this Agreement, the services offered pursuant to this Section 4 are limited to DS0 level Local Switching and BellSouth is not required to provide Local Switching pursuant to this Agreement except as set forth in Section 4.2 below.
- 4.1.1 BellSouth shall not be required to unbundle local circuit switching for SUPRA for a particular End User when SUPRA: (1) serves an End User with four (4) or more voice-grade (DS0) equivalents or lines served by BellSouth in Zone 1 of the following MSAs: Atlanta, GA; Miami, FL; Orlando, FL; Ft. Lauderdale, FL; Charlotte-Gastonia-Rock Hill, NC; Greensboro-Winston Salem-High Point, NC; Nashville, TN; and New Orleans, LA; or (2) serves an End User with a DS1 or higher capacity Loop in any service area covered by this Agreement. To the extent that SUPRA is serving any End User as described in (2) of this Section 4.1.1 as of the Effective Date of this Agreement, such End User's arrangement may not remain in place and such Arrangement must be terminated by SUPRA or transitioned by SUPRA, or BellSouth shall disconnect such Arrangements upon thirty (30) days notice.

4.2 <u>Transition for Local Switching</u>

- 4.2.1 For purposes of this Section 4, the Transition Period for the Embedded Base of Local Switching is the twelve (12) month period beginning March 11, 2005 and ending March 10, 2006.
- 4.2.2 For the purposes of this Section 4, Embedded Base shall mean Local Switching and any additional elements that are required to be provided in conjunction therewith that were in service for SUPRA as of March 10, 2005. Subsequent disconnects or loss of End Users shall be removed from the Embedded Base.
- 4.2.3 During the Transition Period only, BellSouth shall make Local Switching available for the Embedded Base, in addition to all elements that are required to be provided in conjunction with Local Switching, at the rates, terms and conditions set forth in this Attachment. The Transition Period shall apply only to SUPRA's Embedded Base and SUPRA shall not place new orders for Local Switching pursuant to this Agreement.
- 4.2.4 Notwithstanding the Effective Date of this Agreement, the rates for SUPRA's Embedded Base of Local Switching during the Transition Period shall be as set forth in Exhibit A. BellSouth shall bill to SUPRA the amount owed for the

Version: 2Q05 Standard ICA 09/02/05

Embedded Base of Local Switching for the period from March 11, 2005 to the Effective Date, and SUPRA shall pay such amount according to payment processes set forth in Attachment 7 of this Agreement.

- 4.2.5 SUPRA must submit orders, to disconnect or convert all of its Embedded Base of Local Switching to other BellSouth services as Conversions pursuant to Section 1.6 above by February 1, 2006.
- 4.2.5.1 If SUPRA fails to submit orders to disconnect or convert all of its Embedded Base of Local Switching as specified in Section 4.2.5 above prior to February 1, 2006, BellSouth will identify SUPRA's remaining Embedded Base of Local Switching and will disconnect such Local Switching. Those circuits identified and disconnected by BellSouth shall be subject to the applicable disconnect charges as set forth in this Agreement.
- 4.2.6 Effective March 11, 2006, Local Switching will no longer be made available pursuant to this Agreement.
- 4.3 Local Switching Capability, including Tandem Switching Capability
- 4.3.1 Local Switching capability is defined as all line-side and trunk-side facilities, plus the features, functions, and capabilities of the switch. The features, functions, and capabilities of the switch shall include the basic switching function of connecting lines to lines, lines to trunks, trunks to lines, and trunks to trunks. Local Switching includes all vertical features that the switch is capable of providing, including custom calling, custom local area signaling service features, and Centrex, as well as any technically feasible customized routing functions.
- 4.3.2 Unbundled local switching consists of three (3) separate components: Unbundled Ports, End Office Switching Functionality, and End Office Interoffice Trunk Ports.
- 4.3.3 Unbundled Local Switching combined with Common Transport and, if necessary, Tandem Switching provides to SUPRA's End User local calling and the ability to presubscribe to a primary carrier for intraLATA and/or to presubscribe to a primary carrier for interLATA toll service.
- 4.3.4 Provided that SUPRA has unbundled Local Switching from BellSouth and uses the BellSouth Carrier Identification Code (CIC) for its End Users' Local Preferred Interexchange Carrier (LPIC) or if a BellSouth local End User selects BellSouth as its LPIC, then the Parties will consider as local any calls originated by a SUPRA local End User, or originated by a BellSouth local End User and terminated to a SUPRA local End User, where such calls originate and terminate in the same LATA, except for those calls originated and terminated through switched access arrangements (i.e., calls that are transported by a Party other than BellSouth). For such calls, BellSouth will charge SUPRA the Network Elements for the BellSouth

facilities utilized. Neither Party shall bill the other originating or terminating switched access charges for such calls. Intercarrier compensation for local calls between BellSouth and SUPRA shall be as described in BellSouth's UNE Local Call Flows set forth on BellSouth's Interconnection Web site: www.interconnection.bellsouth.com/products/docs.

- 4.3.5 Where SUPRA has unbundled Local Switching from BellSouth but does not use the BellSouth CIC for its End Users' LPIC, BellSouth will consider as local those direct dialed telephone calls that originate from a SUPRA End User and terminate within the basic local calling area or within the extended local calling areas and that are dialed using seven (7) or ten (10) digits as defined and specified in Section A3 of BellSouth's GSST. For such local calls, BellSouth will charge SUPRA the Network Elements for the BellSouth facilities utilized. Intercarrier compensation for local calls between BellSouth and SUPRA shall be as described in BellSouth's UNE Local Call Flows set forth on BellSouth's Interconnection Web site at www.interconnection.bellsouth.com/products/docs.
- 4.3.6 For any calls that originate and terminate through switched access arrangements (i.e., calls that are transported by a party other than BellSouth), BellSouth shall bill SUPRA the Network Elements for the BellSouth facilities utilized. Each Party may bill the toll provider originating or terminating switched access charges as appropriate.
- 4.3.7 Unbundled Ports may or may not include individual features. Where applicable and available, non-switch-based services may be ordered with the Unbundled Port at BellSouth's retail rates.
- 4.3.8 Any features that are not currently available but are technically feasible through the switch can be requested through the BFR/NBR Process as set forth in Attachment 11.
- 4.3.9 BellSouth will provide to SUPRA selective routing of calls to a requested Operator System platform pursuant to this Agreement. Any other routing requests by SUPRA will be made pursuant to the BFR/NBR Process as set forth in Attachment 11.
- 4.3.10 BellSouth shall perform routine testing (e.g., Mechanized Loop Tests (MLT) and test calls such as 105, 107 and 108 type calls) and fault isolation on a mutually agreed upon schedule.
- 4.3.11 BellSouth shall control congestion points such as those caused by radio station call-ins and network routing abnormalities. All traffic shall be restricted in a nondiscriminatory manner.

trace. BellSouth shall provide Switching Service Point (SSP) capabilities and signaling software to interconnect the signaling links destined to the Signaling Transfer Point Switch (STPS). These capabilities shall adhere to the technical specifications set forth in the applicable industry standard technical references. 4.3.13 BellSouth shall provide interfaces to adjuncts through Telcordia standard interfaces. These adjuncts can include, but are not limited to, the Service Circuit Node and Automatic Call Distributors. BellSouth shall offer to SUPRA all Advanced Intelligent Network (AIN) triggers in connection with its Service Creation Environment and Service Management System (SCE/SMS) offering. 4.3.14 BellSouth shall provide access to SS7 Signaling Network or Multi-Frequency trunking if requested by SUPRA. 4.3.15 BellSouth shall provide the following Local Switching interfaces: 4.3.15.1 Standard Tip/Ring interface including loopstart or groundstart, on-hook signaling (e.g., for calling number, calling name and message waiting lamp); 4.3.15.2 Coin phone signaling; 4.3.15.3 Basic Rate Interface ISDN adhering to appropriate Telcordia Technical Requirements: 4.3.15.4 2-wire analog interface to PBX; 4.3.15.5 4-wire analog interface to PBX; and 4.3.15.6 Loops adhering to Telcordia TR-NWT-08 and TR-NWT-303 specifications to interconnect Digital Loop Carriers. 4.3.16 SUPRA shall maintain the individual telephone number and the correct corresponding address/location data, including maintaining the End User listed address as the actual physical End User location in the E911 ALI Database. 4.3.17 SUPRA will be responsible and liable for any errors resulting from the submission of invalid telephone number and address/location data for the SUPRA's End Users.

BellSouth shall perform manual call trace and permit customer originated call

Version: 2Q05 Standard ICA

Common (Shared) Transport.

4.4

4.4.1

4.3.12

Common (Shared) Transport, defined as transmission facilities shared by more than one carrier, including BellSouth, between end office switches, between end office switches and tandem switches, and between tandem switches, in BellSouth's network. Where BellSouth Network Elements are connected by intraoffice wiring, such wiring is provided as part of the Network Element and is not Common (Shared) Transport.

- 4.4.2 Notwithstanding any other provision of this Agreement, BellSouth will only provide unbundled access to Common (Shared) Transport to the extent BellSouth is required to provide and is providing Local Switching to SUPRA.
- 4.4.3 Technical Requirements of Common (Shared) Transport
- 4.4.3.1 Common (Shared) Transport provided on DS1, DS3, and STS-1 circuits shall at a minimum meet the performance, availability, jitter, and delay requirements specified for Central Office to Central Office (CO to CO) connections in the applicable industry standards.
- 4.4.3.2 BellSouth shall be responsible for the engineering, provisioning, and maintenance of the underlying equipment and facilities that are used to provide Common (Shared) Transport.
- 4.4.3.3 At a minimum, Common (Shared) Transport shall meet all of the requirements set forth in the applicable industry standards.
- 4.5 Tandem Switching
- 4.5.1 The Tandem Switching capability Network Element is defined as:

 (i) trunk-connect facilities, which include, but are not limited to, the connection between trunk termination at a cross-connect panel and switch trunk card; (ii) the basic switch trunk function of connecting trunks to trunks; and (iii) the functions that are centralized in the Tandem Switches (as distinguished from separate end office switches), including but not limited to call recording, the routing of calls to operator services and signaling conversion features.
- Where SUPRA utilizes portions of the BellSouth network in originating or terminating traffic, the Tandem Switching rates are applied in call scenarios where the Tandem Switching Network Element has been utilized. Because switch recordings cannot accurately indicate on a per call basis when the Tandem Switching Network Element has been utilized for an interoffice call originating from a UNE port and terminating to a BellSouth, ICO or Facility-Based CLEC office, BellSouth has developed, based upon call studies, a melded rate that takes into account the average percentage of calls that utilize Tandem Switching in these scenarios. BellSouth shall apply the melded Tandem Switching rate for every call in these scenarios. BellSouth shall utilize the melded Tandem Switching Rate until BellSouth has the capability to measure actual Tandem Switch usage in each call scenario specifically mentioned above, at which point the rate for the actual Tandem Switch usage shall apply. The UNE Local Call Flows set forth on BellSouth's Interconnection Web site:

www.interconnection.bellsouth.com/products/docs, illustrate when the full or melded Tandem Switching rates apply for specific scenarios.

4.5.3	Technical Requirements
4.5.3.1	Tandem Switching shall have the same capabilities or equivalent capabilities as those described in Telcordia TR-TSY-000540 Issue 2R2, Tandem Supplement, June 1, 1990. The requirements for Tandem Switching include but are not limited to the following:
4.5.3.1.1	Tandem Switching shall provide signaling to establish a tandem connection;
4.5.3.1.2	Tandem Switching will provide screening as jointly agreed to by SUPRA and BellSouth;
4.5.3.1.3	Where applicable, Tandem Switching shall provide AIN triggers supporting AIN features where such routing is not available from the originating end office switch, to the extent such Tandem switch has such capability;
4.5.3.1.4	Where applicable, Tandem Switching shall provide access to Toll Free number database;
4.5.3.1.5	Tandem Switching shall provide connectivity to Public Safety Answering Point (PSAP)s where 911 solutions are deployed and the tandem is used for 911; and
4.5.3.1.6	Where appropriate, Tandem Switching shall provide connectivity for the purpose of routing transit traffic to and from other carriers.
4.5.3.2	BellSouth may perform testing and fault isolation on the underlying switch that is providing Tandem Switching. Such testing shall be testing routinely performed by BellSouth. The results and reports of the testing shall be made available to SUPRA.
4.5.3.3	BellSouth shall control congestion points and network abnormalities. All traffic will be restricted in a non-discriminatory manner.
4.5.3.4	Tandem Switching shall process originating toll free traffic received from SUPRA's local switch.
4.5.3.5	In support of AIN triggers and features, Tandem Switching shall provide SSP capabilities when these capabilities are not available from the Local Switching Network Element to the extent such Tandem Switch has such capability.
4.5.4	Upon SUPRA's purchase of overflow trunk groups, Tandem Switching shall provide an alternate routing pattern for SUPRA's traffic overflowing from direct end office high usage trunk groups.

4.6 Remote Call Forwarding (URCF)

- 4.6.1 As an option, BellSouth shall make available to SUPRA an unbundled port with Remote Call Forwarding capability. URCF service combines the functionality of unbundled Local Switching, Tandem Switching and common transport to forward calls from the URCF service telephone number (the number dialed by the calling party) to another telephone number selected by the URCF service subscriber. SUPRA must ensure that the following conditions are satisfied:
- 4.6.1.1 the End User of the forward-to number (service) agrees to receive calls forwarded using the URCF service (if such End User is different from the URCF service End User);
- the forward-to number (service) is equipped with sufficient capacity to receive the volume of calls that will be generated from the URCF service;
- 4.6.1.3 the URCF service will not be utilized to forward calls to another URCF or similar service; and
- 4.6.1.4 the forward-to number (service) is not a public safety number (e.g., 911, fire or police number).
- 4.6.2 In addition to the charge for the URCF service port, BellSouth shall charge SUPRA the rates set forth in Exhibit A for unbundled Local Switching, Tandem Switching, and Common Transport, including all associated usage incurred for calls from the URCF service telephone number (the number dialed by the calling party) to the forward-to number (service).
- 4.7 AIN Selective Carrier Routing for OS, DA and Repair Centers
- 4.7.1 Where BellSouth provides Local Switching to SUPRA, BellSouth will provide AIN Selective Carrier Routing (AIN SCR) at the request of SUPRA. AIN SCR will provide SUPRA with the capability of routing operator calls, 0+ and 0- and 0+ NPA Local Numbering Plan Area (LNPA), 555-1212 directory assistance, 1+411 directory assistance and 611 repair center calls to pre-selected destinations.
- 4.7.2 SUPRA shall order AIN SCR through its Account Team and/or Local Contract Manager. AIN SCR must first be established regionally and then on a per central office per state basis.
- 4.7.3 AIN SCR is not available in DMS 10 switches.
- 4.7.4 Where AIN SCR is utilized by SUPRA, the routing of SUPRA's End User calls shall be pursuant to information provided by SUPRA and stored in BellSouth's AIN SCR Service Control Point database. AIN SCR shall utilize a set of Line Class Codes (LCCs) unique to a basic class of service assigned on an "as needed"

Version: 2Q05 Standard ICA

09/02/05

basis. The same LCCs will be assigned in each central office where AIN SCR is established.

- 4.7.5 Upon ordering AIN SCR Regional Service, SUPRA shall remit to BellSouth the nonrecurring Regional Service Order charge set forth in Exhibit A. There shall be a nonrecurring End Office Establishment Charge as set forth in Exhibit A, per office, due at the addition of each central office where AIN SCR will be utilized. For each SUPRA End User activated, there shall be a nonrecurring End User Establishment charge as set forth in Exhibit A. SUPRA shall pay the AIN SCR Per Query Charge set forth in Exhibit A.
- 4.7.6 This nonrecurring Regional Service Order charge will be non-refundable and will be paid with one half due up-front with the submission of all fully completed required forms including: Regional SCR Order Request-Form A, Central Office AIN SCR Order Request Form B, AIN SCR Central Office Identification Form Form C, AIN SCR Routing Options Selection Form Form D, and Routing Combinations Table Form E. BellSouth has thirty (30) days to respond to SUPRA's fully completed firm order as a Regional Service Order. With the delivery of this firm order response to SUPRA, BellSouth considers that the delivery schedule of this service commences. The remaining half of the nonrecurring Regional Service Order payment must be paid when at least ninety percent (90%) of the Central Offices listed on the original order have been turned up for the service.
- 4.7.7 The nonrecurring End Office Establishment charge will be billed to SUPRA following BellSouth's normal monthly billing cycle for this type of order.
- 4.7.8 End-User Establishment Orders will not be turned-up until the second payment is received for the Regional Service Order. The nonrecurring End Office Establishment charges will be billed to SUPRA following BellSouth's normal monthly billing cycle for this type of order.
- 4.7.9 Additionally, the AIN SCR Per Query Charge will be billed to SUPRA following the normal billing cycle for per query charges.
- 4.7.10 All other network components needed, (i.e., unbundled switching, unbundled local transport, etc.) will be billed per contracted rates.
- 4.8 Selective Call Routing Using Line Class Codes (SCR-LCC)
- 4.8.1 Where SUPRA has purchased unbundled Local Switching from BellSouth and utilizes an operator services provider other than BellSouth, BellSouth will route SUPRA's End User calls to that provider through Selective Call Routing.

- 4.8.2 SCR-LCC provides the capability for SUPRA to have its Operator Call Processing/Directory Assistance (OCP/DA) calls routed to BellSouth's OCP/DA platform for BellSouth provided Custom Branded or Unbranded OCP/DA or to its own or an alternate OCP/DA platform for Self-Branded OCP/DA. SCR-LCC is only available if capacity is available in the requested BellSouth end office switches.
- 4.8.3 Custom Branding for DA is not available for certain classes of service, including but not limited to Hotel/Motel services, WATS service, and certain PBX services.
- Where available, SUPRA specific and unique LCCs are programmed in each BellSouth end office switch where SUPRA intends to serve End Users with customized OCP/DA branding. The LCCs specifically identify SUPRA's End Users so OCP/DA calls can be routed over the appropriate trunk group to the requested OCP/DA platform. Additional LCCs are required in each end office if the end office serves multiple NPAs (i.e., a unique LCC is required per NPA), and/or if the end office switch serves multiple rate areas and SUPRA intends to provide SUPRA -branded OCP/DA to its End Users in these multiple rate areas.
- 4.8.5 SCR-LCC supporting Custom Branding and Self Branding require SUPRA to order dedicated trunking from each BellSouth end office identified by SUPRA, either to the BellSouth TOPS for Custom Branding or to the SUPRA Operator Service Provider for Self Branding. Separate trunk groups are required for Operator Services and for DA. Rates for trunks are set forth in applicable BellSouth's FCC No. 1 Tariff.
- 4.8.6 Unbranding Unbranded DA and/or OCP calls ride common trunk groups provisioned by BellSouth from those end offices identified by SUPRA to the BellSouth TOPS.
- 4.8.7 The rates for SCR-LCC are as set forth in Exhibit A. There is a nonrecurring charge for the establishment of each LCC in each BellSouth central office. Furthermore, for Unbranded and Custom Branded OCP/DA provided by BellSouth Operator Services with unbundled ports and unbundled port/loop switch combinations, monthly recurring usage charges shall apply for the UNEs necessary to provide the service, such as end office and tandem switching and common transport. A flat rated end office switching charge shall apply to Self-Branded OCP/DA when used in conjunction with unbundled ports and unbundled port/loop switch combinations.

5 Unbundled Network Element Combinations

5.1 For purposes of this Section, references to "Currently Combined" Network Elements shall mean that the particular Network Elements requested by SUPRA are in fact already combined by BellSouth in the BellSouth network. References to

"Ordinarily Combined" Network Elements shall mean that the particular Network Elements requested by SUPRA are not already combined by BellSouth in the location requested by SUPRA but are elements that are typically combined in BellSouth's network. References to "Not Typically Combined" Network Elements shall mean that the particular Network Elements requested by SUPRA are not elements that BellSouth combines for its use in its network.

- 5.1.1 Except as otherwise set forth in this Agreement, upon request, BellSouth shall perform the functions necessary to combine Network Elements that BellSouth is required to provide under this Agreement in any manner, even if those elements are not ordinarily combined in BellSouth's network, provided that such Combination is technically feasible and will not undermine the ability of other carriers to obtain access to Network Elements or to interconnect with BellSouth's network.
- 5.1.2 To the extent SUPRA requests a Combination for which BellSouth does not have methods and procedures in place to provide such Combination, rates and/or methods or procedures for such Combination will be developed pursuant to the BFR process.
- 5.2 Rates
- 5.2.1 The rates for the Currently Combined Network Elements specifically set forth in Exhibit A shall be the rates associated with such Combinations. Where a Currently Combined Combination is not specifically set forth in Exhibit A, the rate for such Currently Combined Combination shall be the sum of the recurring rates for those individual Network Elements as set forth in Exhibit A and/or Exhibit B in addition to the applicable nonrecurring switch-as-is charge set forth in Exhibit A.
- 5.2.2 The rates for the Ordinarily Combined Network Elements specifically set forth in Exhibit A shall be the nonrecurring and recurring charges for those Combinations. Where an Ordinarily Combined Combination is not specifically set forth in Exhibit A, the rate for such Ordinarily Combined Combination shall be the sum of the recurring rates for those individual Network Elements as set forth in Exhibit A and/or Exhibit B and nonrecurring rates for those individual Network Elements as set forth in Exhibit A.
- 5.2.3 The rates for Not Typically Combined Combinations shall be developed pursuant to the BFR process upon request of SUPRA.
- 5.3 Enhanced Extended Links (EELs)
- 5.3.1 EELs are combinations of Loops and Dedicated Transport as defined in this Attachment, together with any facilities, equipment, or functions necessary to combine those Network Elements. BellSouth shall provide SUPRA with EELs

provided pursuant to this Agreement and in all instances where the requesting carrier meets the eligibility requirements, if applicable. 5.3.2 High-capacity EELs are (1) combinations of Loop and Dedicated Transport, (2) Dedicated Transport commingled with a wholesale loop, or (3) a loop commingled with wholesale transport at the DS1 and/or DS3 level as described in 47 C.F.R. § 51.318(b). 5.3.3 By placing an order for a high-capacity EEL, SUPRA thereby certifies that the service eligibility criteria set forth herein are met for access to a converted highcapacity EEL, a new high-capacity EEL, or part of a high-capacity commingled EEL as a UNE. BellSouth shall have the right to audit SUPRA's high-capacity EELs as specified below. 5.3.4 Service Eligibility Criteria 5.3.4.1 High capacity EELs must comply with the following service eligibility requirements. SUPRA must certify for each high-capacity EEL that all of the following service eligibility criteria are met: 5.3.4.1.1 SUPRA has received state certification to provide local voice service in the area being served; 5.3.4.2 For each combined circuit, including each DS1 circuit, each DS1 EEL, and each DS1-equivalent circuit on a DS3 EEL: 5.3.4.2.1 1) Each circuit to be provided to each End User will be assigned a local number prior to the provision of service over that circuit; 5.3.4.2.2 2) Each DS1-equivalent circuit on a DS3 EEL must have its own local number assignment so that each DS3 must have at least twenty-eight (28) local voice numbers assigned to it; 5.3.4.2.3 3) Each circuit to be provided to each End User will have 911 or E911 capability prior to provision of service over that circuit; 5.3.4.2.4 4) Each circuit to be provided to each End User will terminate in a collocation arrangement that meets the requirements of 47 C.F.R. § 51.318(c); 5.3.4.2.5 5) Each circuit to be provided to each End User will be served by an interconnection trunk over which SUPRA will transmit the calling party's number in connection with calls exchanged over the trunk; 5.3.4.2.6 6) For each twenty-four (24) DS1 EELs or other facilities having equivalent capacity, SUPRA will have at least one (1) active DS1 local service

where the underlying Network Element are available and are required to be

interconnection trunk over which SUPRA will transmit the calling party's number in connection with calls exchanged over the trunk; and

- 5.3.4.2.7 7) Each circuit to be provided to each End User will be served by a switch capable of switching local voice traffic.
- 5.3.4.3 BellSouth may, on an annual basis, audit SUPRA's records in order to verify compliance with the qualifying service eligibility criteria. The audit shall be conducted by a third party independent auditor, and the audit must be performed in accordance with the standards established by the American Institute for Certified Public Accountants (AICPA). To the extent the independent auditor's report concludes that SUPRA failed to comply with the service eligibility criteria, SUPRA must true-up any difference in payments, convert all noncompliant circuits to the appropriate service, and make the correct payments on a going-forward basis. In the event the auditor's report concludes that SUPRA did not comply in all material respects with the service eligibility criteria, SUPRA shall reimburse BellSouth for the cost of the independent auditor. To the extent the auditor's report concludes that SUPRA did comply in all material respects with the service eligibility criteria. BellSouth will reimburse SUPRA for its reasonable and demonstrable costs associated with the audit. SUPRA will maintain appropriate documentation to support its certifications.
- Notwithstanding the foregoing, if as of the Effective Date of this Agreement, SUPRA has in place high-capacity EELs that do not comply with the Service Eligibility Criteria set forth herein, and that will not be rearranged pursuant to Section 5.3.5 below, SUPRA shall identify such EELs and submit orders to either disconnect such EELs or convert such EELs within sixty (60) days of the Effective Date. If as of the Effective Date SUPRA has in place high-capacity EELs that do not comply with the Service Eligibility Criteria but that will be rearranged pursuant to Section 5.3.5 below, SUPRA shall have 60 days from the placement of such rearrangement orders to rearrange such non-compliant EELs, so long as the orders are placed within 30 days of the date BellSouth makes available to SUPRA the process and procedures to place such rearrangement orders. To the extent any non-compliant EELs remain in place after the time periods set forth in this Section, BellSouth shall have the right to take such action as set forth in Section 5.3.4.3 above.
- 5.3.4.4 In the event SUPRA converts special access services to UNEs, SUPRA shall be subject to the termination liability provisions in the applicable special access tariffs, if any.
- 5.3.5 Rearrangements of EELs to standalone loops:
- 5.3.5.1 SUPRA may utilize the EEL to DS0/DS1 Loop Retermination process, as described in BellSouth's guides available on its web site, to disconnect an EEL circuit and reterminate the Loop portion of the former EEL circuit to a collocation

arrangement in the End User Serving Wire Center as a standalone UNE Loop. When using this process, the existing Loop portion of the EEL will be re-used and the resulting Loop will be a standalone Loop. This process will apply only to EELs that include as a part of its combination a DS1 Loop, UVL-SL2 Loop, 4-Wire UDL Loop (64, 56 kbs) and a 2-Wire ISDN Loop

- 5.3.5.2.1 BellSouth shall charge the applicable EEL to DS0/DS1 Loop Retermination rates found in Attachment A. SUPRA shall also be charged applicable manual service order, collocation cross-connect and EEL disconnect charges as set forth in Exhibit A of this Attachment.
- 5.3.5.2.2 The EEL to UNE Loop Retermination process is not available when the Rearrangement requires a dispatch outside the Serving Wire Center where the Loop terminates. If an outside dispatch is required, or if SUPRA elects not to utilize the EEL to UNE Loop Retermination process, SUPRA must submit an LSR to disconnect the entire EEL circuit, and must submit a separate LSR for the requested standalone Loop. In such cases, SUPRA will be charged the EEL disconnect charges and the full non-recurring rates for installation of a new Loop, as set forth in Exhibit A.

5.4 <u>UNE-P</u>

- DS0 Local Switching, as defined in Section 4 above, in combination with a Loop and Common (Shared) Transport as defined in Section 4.4 above (UNE-P) provides local exchange service for the origination or termination of calls. UNE-P supports the same local calling and feature requirements as described in the Local Switching section of this Attachment and the ability to presubscribe to a primary carrier for interLATA toll service and/or to presubscribe to a primary carrier for interLATA toll service.
- Notwithstanding anything to the contrary in this Agreement, BellSouth is not required to provide UNE-P pursuant to this Agreement except as set forth in this Section 5.4.
- 5.4.3 Transition Period for UNE-P
- 5.4.3.1 For purposes of this Section 5.4, the Transition Period for UNE-P is the twelve (12) month period beginning March 11, 2005 and ending March 10, 2006.
- 5.4.3.2 For the purposes of this Section 5.4, Embedded Base shall mean UNE-P and any additional elements that are required to be provided in conjunction therewith that were in service for SUPRA as of March 10, 2005. Subsequent disconnects or loss of End Users shall be removed from the Embedded Base.
- 5.4.3.3 During the Transition Period only, BellSouth shall make UNE-P available for the Embedded Base, in addition to all elements that are required to be provided in

conjunction with UNE-P, at the rates, terms and conditions set forth in this Attachment. The Transition Period shall apply only to SUPRA's Embedded Base and SUPRA shall not place new orders for UNE-P pursuant to this Agreement.

- 5.4.3.4 Notwithstanding the Effective Date of this Agreement, the rates for SUPRA's Embedded Base of UNE-P during the Transition Period shall be as set forth in Exhibit A. BellSouth shall bill to SUPRA the amount owed for the Embedded Base of UNE-P for the period from March 11, 2005 to the Effective Date, and SUPRA shall pay such amount according to payment processes set forth in Attachment 7 of this Agreement.
- 5.4.3.5 SUPRA will provide to BellSouth via spreadsheet, no later than February 1, 2006, information regarding any remaining conversions of UNE-P to UNE-L, including but not limited to identification of UNE-P lines remaining, the time frame within which such lines are to be converted, whether the remaining lines will be disconnected or converted to alternative BellSouth services, as identified by SUPRA in the spreadsheet. To the extent SUPRA intends to convert UNE-P lines to UNE-L, SUPRA will utilize the Bulk Migration process set forth in Section 2.1.12.1.
- 5.4.3.5.1 If SUPRA fails to submit such spreadsheet as identified in Section 5.4.3.5 by February 1, 2006, BellSouth will identify SUPRA's remaining Embedded Base of UNE-P and will transition such UNE-P to resold BellSouth telecommunication services, as set forth in Attachment 1, unless otherwise mutually agreed upon by the Parties. Those circuits identified and transitioned by BellSouth shall be subject to the applicable disconnect charges as set forth in this Agreement and the full nonrecurring charges for installation of such BellSouth services as set forth in BellSouth's tariffs. The applicable recurring tariff charges shall apply as of the earlier of the date each circuit is converted or transitioned, as applicable, or March 11, 2006.
- 5.4.3.5.2 Effective March 11, 2006, UNE-P will no longer be made available pursuant to this Agreement.
- 5.4.3.5.3 BellSouth shall make 911 updates in the BellSouth 911 database for SUPRA's UNE-P. BellSouth will not bill SUPRA for 911 surcharges. SUPRA is responsible for paying all 911 surcharges to the applicable governmental agency.
- 5.5 Intercarrier Compensation
- 5.5.1 Intercarrier compensation for seven (7) or ten (10) digit dialed calls originated by SUPRA utilizing Local Switching shall apply as follows:

- 5.5.2 For calls terminating to a BellSouth End User or to an End User served by BellSouth resold services, BellSouth shall charge SUPRA for End Office Switching as set forth in Exhibit A at the terminating end office.
- 5.5.3 For calls terminating to a CLEC where such CLEC is utilizing a BellSouth switch port or port/loop combination to provide service to its End User, BellSouth shall charge SUPRA for End Office Switching as set forth in Exhibit A at the terminating end office. BellSouth will not charge the terminating CLEC for End Office Switching as set forth in Exhibit A at the terminating end office.
- 5.5.3.1 For calls terminating to third party carriers, such as CLECs, wireless carriers and independent companies, utilizing their own switches to serve their End Users, SUPRA is required to enter into interconnection or traffic exchange agreements with such third parties for the exchange of traffic through BellSouth's network. If SUPRA does not have such an agreement with a third party carrier and BellSouth is charged termination charges by a third party terminating a call originated by SUPRA, or if such third party carrier bills BellSouth for terminating such calls, despite the existence of such an agreement, then BellSouth may, at its option:
- 5.5.3.1.1 pay such charges as billed by the third party carrier and charge End Office Switching as set forth in Exhibit A to SUPRA for each such call; or
- 5.5.3.1.2 pay such charges as billed by the third party carrier and SUPRA will reimburse the full amount of such charges within thirty (30) days of BellSouth's request for reimbursement.
- 5.5.3.2 Intercarrier compensation for seven (7) or ten (10) digit dialed calls terminating to SUPRA utilizing Local Switching shall apply as follows:
- 5.5.3.2.1 For calls originated by a BellSouth End User or by an End User served by resold BellSouth services, BellSouth shall not charge SUPRA for End Office Switching at the terminating end office for use of the network component; therefore, SUPRA shall not charge BellSouth intercarrier compensation or any other charges for termination of such calls.
- 5.5.3.2.2 For calls originated by a CLEC where such CLEC is utilizing a BellSouth switch port or port/loop combination to provide service to its End User, BellSouth shall not charge SUPRA for End Office Switching at the terminating end office for use of the network component; therefore, SUPRA shall not charge the originating CLEC or BellSouth intercarrier compensation or any other charges for termination of such calls.
- 5.5.3.2.3 For calls originated by third party carriers, such as CLECs, wireless carriers and independent companies, utilizing their own switches to serve their End Users, SUPRA is required to enter into interconnection or traffic exchange agreements

with such third parties for the exchange of traffic through BellSouth's network. SUPRA may bill the third parties according to such agreements and shall not bill BellSouth for the exchange of traffic through BellSouth's network.

- 5.5.3.3 Intercarrier compensation shall apply as follows for intralata 1+ dialed calls originated by SUPRA utilizing Local Switching where SUPRA uses BellSouth's CIC for its End User's LPIC:
- 5.5.3.3.1 For calls terminating to a BellSouth End User or to an End User served by BellSouth resold services, BellSouth shall charge SUPRA for End Office Switching as set forth in Exhibit A at the terminating end office.
- 5.5.3.3.2 For calls terminating to a CLEC where such CLEC is utilizing a BellSouth switch port or port/loop combination to provide service to its End User, BellSouth shall charge SUPRA for End Office Switching as set forth in Exhibit A at the terminating end office. BellSouth will not charge the terminating CLEC for End Office Switching at the terminating end office. In the event that BellSouth is charged termination charges by the CLEC, BellSouth may pay such charges and SUPRA will reimburse BellSouth the full amount of such charges within thirty (30) days following BellSouth's request for reimbursement.
- 5.5.3.3.3 For calls terminating to third party carriers, such as CLECs, wireless carriers and independent companies, utilizing their own switches to serve their End Users, SUPRA is required to enter into interconnection or traffic exchange agreements with such third parties for the exchange of traffic through BellSouth's network. If SUPRA does not have such an agreement with a third party carrier and BellSouth is charged termination charges by a third party terminating a call originated by SUPRA, or if such third party carrier bills BellSouth for terminating such calls, despite the existence of such an agreement, then BellSouth may, at its option:
- 5.5.3.3.3.1 pay such charges as billed by the third party carrier and charge End Office Switching as set forth in Exhibit A to SUPRA for each such call; or
- 5.5.3.3.3.2 pay such charges as billed by the third party carrier and SUPRA will reimburse BellSouth the full amount of such charges within thirty (30) days following BellSouth's request for reimbursement.
- 5.5.3.4 Intercarrier compensation shall apply as follows for intralata 1+ dialed calls terminating to SUPRA utilizing Local Switching where the originating carrier uses BellSouth's CIC for its End User's LPIC:
- 5.5.3.4.1 For calls originated by a BellSouth End User or by an End User served by BellSouth resold service, BellSouth shall charge SUPRA for End Office Switching as set forth in Exhibit A at the terminating end office for use of the End Office Switching network component in terminating such calls. SUPRA may charge

BellSouth for intercarrier compensation at the End Office Switching as set forth in Exhibit A for such calls. SUPRA shall not charge originating or terminating switched access rates to BellSouth for termination of such calls.

5.5.3.5 For calls originated by or terminating to interexchange carriers through a switched access arrangement, SUPRA may bill the interexchange carrier in accordance with SUPRA's tariff and will not bill BellSouth any charges for such call. SUPRA shall pay BellSouth applicable charges for the use of BellSouth's network in accordance with the rates set forth in Exhibit A for originating and terminating such calls.

6 Dedicated Transport and Dark Fiber Transport

- 6.1 <u>Dedicated Transport.</u> Dedicated Transport is defined as BellSouth's transmission facilities between wire centers or switches owned by BellSouth, or between wire centers or switches owned by BellSouth and switches owned by SUPRA, including but not limited to DS1, DS3 and OCn level services, as well as dark fiber, dedicated to SUPRA. BellSouth shall not be required to provide access to OCn level Dedicated Transport under any circumstances pursuant to this Agreement. In addition, except as set forth in Section 6.2 below, BellSouth shall not be required to provide to SUPRA unbundled access to interoffice transmission facilities that do not connect a pair of wire centers or switches owned by BellSouth ("Entrance Facilities").
- 6.2 <u>Transition for DS1 and DS3 Dedicated Transport Including DS1 and DS3 Entrance Facilities</u>
- 6.2.1 For purposes of this Section 6.2, the Transition Period for the Embedded Base of DS1 and DS3 Dedicated Transport, Embedded Base Entrance Facilities and for Excess DS1 and DS3 Dedicated Transport, is the twelve (12) month period beginning March 11, 2005 and ending March 10, 2006.
- For purposes of this Section 6.2, Embedded Base means DS1 and DS3 Dedicated Transport that were in service for SUPRA as of March 10, 2005 in those wire centers that, as of such date, met the criteria set forth in Sections 6.2.6.1 or 6.2.6.2 below. Subsequent disconnects or loss of End Users shall be removed from the Embedded Base.
- 6.2.3 For purposes of this Section 6, Embedded Base Entrance Facilities means Entrance Facilities that were in service for SUPRA as of March 10, 2005. Subsequent disconnects or loss of customers shall be removed from the Embedded Base.
- 6.2.4 For purposes of this Section 6, Excess DS1 and DS3 Dedicated Transport means those SUPRA DS1 and DS3 Dedicated Transport facilities in service as of March 10, 2005, in excess of the caps set forth in Section 6.6 below. Subsequent

disconnects and loss of End Users shall be removed from Excess DS1 and DS3 Loops.

- 6.2.5 For purposes of this Section 6.2, a Business Line is as defined in 47 C.F.R. § 51.5.
- 6.2.6 Notwithstanding anything to the contrary in this Agreement, BellSouth shall make available Dedicated Transport as described in this Section 6.2 only for SUPRA's Embedded Base during the Transition Period:
- 6.2.6.1 DS1 Dedicated Transport where both wire centers at the end points of the route contain 38,000 or more Business Lines or four (4) or more fiber-based collocators.
- 6.2.6.2 DS3 Dedicated Transport where both wire centers at the end points of the route contain 24,000 or more Business Lines or three (3) or more fiber-based collocators.
- 6.2.6.3 A list of wire centers meeting the criteria set forth in Sections 6.2.6.1 or 6.2.6.2 above as of March 10,2005, is set forth as Exhibit C hereto or as modified by a subsequent notification via BellSouth's web site (Initial Wire Center List).
- 6.2.6.4 Notwithstanding anything to the contrary in this Agreement, BellSouth shall make available Entrance Facilities only for SUPRA's Embedded Base Entrance Facilities and only during the Transition Period.
- Notwithstanding the Effective Date of this Agreement, during the Transition Period, the rates for SUPRA's Embedded Base of DS1 and DS3 Dedicated Transport and for SUPRA's Excess DS1 and DS3 Dedicated Transport, as described in this Section 6.2, shall be as set forth in Exhibit B, and the rates for SUPRA's Embedded Base Entrance Facilities as described in this Section 6.2 shall be as set forth in Exhibit A. On or after December 1, 2005, BellSouth shall bill to SUPRA the amount owed for the Embedded Base of DS1 and DS3 Dedicated Transport, Excess DS1 and DS3 Dedicated Transport, and Embedded Base Entrance Facilities for the period from March 11, 2005 to the Effective Date, and SUPRA shall pay such amount according to payment processes set forth in Attachment 7 of this Agreement.
- 6.2.6.6 The Transition Period shall apply only to (1) SUPRA's Embedded Base and Embedded Base Entrance Facilities; and (2) SUPRA's Excess DS1 and DS3 Dedicated Transport. SUPRA shall not add new Entrance Facilities pursuant to this Agreement. Further, SUPRA shall not add new DS1 or DS3 Dedicated Transport as described in this Section 6.2 pursuant to this Agreement, except pursuant to the self-certification process as set forth in Section 1.8 above and as set forth in Section 6.2.6.10 below.

Version: 2Q05 Standard ICA 09/02/05

- 6.2.6.7 Once a wire center exceeds either of the thresholds set forth in Section 6.2.6.1 above, no future DS1 Dedicated Transport unbundling will be required in that wire center.
- Once a wire center exceeds either of the thresholds set forth in Section 6.2.6.2 above, no future DS3 Dedicated Transport will be required in that wire center.
- 6.2.6.9 No later than January 1, 2006 SUPRA shall submit spreadsheet(s) identifying all of the Embedded Base of circuits, Embedded Base Entrance Facilities, and Excess DS1 and DS3 Dedicated Transport to be either disconnected or converted pursuant to Section 1.6 above. The Parties shall negotiate a project schedule for the Conversion of the Embedded Base, Embedded Base Entrance Facilities and Excess DS1 and DS3 Dedicated Transport. For circuits for which SUPRA requests Conversion to tariffed wholesale services, BellSouth will not complete the Conversion until March 11, 2006, or later, and BellSouth will continue to bill SUPRA at the transitional rates set forth in Section 6.2.6.5 until the circuit is converted to the tariffed wholesale service, which will occur on March 11, 2006, or later.
- If SUPRA fails to submit the spreadsheet(s) specified in Section 6.2.6.9 above for all of its Embedded Base, Embedded Base Entrance Facilities and Excess DS1 and DS3 Dedicated Transport by February 10, 2006, BellSouth will identify SUPRA's remaining Embedded Base, Embedded Base Entrance Facilities and Excess DS1 and DS3 Dedicated Transport, if any, and will transition such circuits to the equivalent tariffed BellSouth service(s). Those circuits identified and transitioned by BellSouth pursuant to this Section 6.2.6.9.1 shall be subject to all applicable disconnect charges as set forth in this Agreement and the full nonrecurring charges for installation of the equivalent tariffed BellSouth service as set forth in BellSouth's tariffs.
- 6.2.6.9.2 For Embedded Base circuits, Embedded Base Entrance Facilities and Excess DS1 and DS3 Dedicated Transport converted pursuant to Section 6.2.6.9 above or transitioned pursuant to Section 6.2.6.9.1 above, the applicable recurring tariff charge shall apply to each circuit as of the date each circuit is converted or transitioned, as applicable.
- 6.2.6.9.3 If SUPRA fails to submit the spreadsheet(s) specified in Section 2.1.4.11 above for at least 95% of its Subsequent Embedded Base within sixty (60) days after the date of BellSouth's CNL identifying the Subsequent Wire Center List, BellSouth will identify SUPRA's remaining Subsequent Embedded Base, if any, and will transition such circuits to the equivalent tariffed BellSouth service(s). Those circuits identified and transitioned by BellSouth shall be subject to the applicable disconnect charges as set forth in this Agreement and the full nonrecurring charges for installation of the equivalent tariffed BellSouth service as set forth in BellSouth's tariffs. If it is determined that SUPRA submitted spreadsheets to

convert at least 95% of its Subsequent Embedded Base, BellSouth will not convert such 5% or less of SUPRA's Subsequent Embedded Base, but will alert SUPRA of the 5% or less of its Subsequent Embedded Base that was not converted by SUPRA and allow SUPRA thirty (30) days to convert such 5% or less of its Subsequent Embedded Base. To the extent SUPRA fails to convert the remaining Subsequent Embedded Base within such thirty (30) day period, BellSouth will identify and transition such circuits as described in this paragraph.

- 6.2.6.10 <u>Modifications and Updates to the Wire Center List and Subsequent Transition Periods</u>
- 6.2.6.10.1 In the event BellSouth identifies additional wire centers that meet the criteria set forth in Sections 6.2.6.1 or 6.2.6.2 above, but that were not included in the Initial Wire Center List, BellSouth shall include such additional wire centers in CNL. Each such list of additional wire centers shall be considered a Subsequent Wire Center List.
- 6.2.6.10.2 Effective fourteen (14) business days after the date of a BellSouth CNL providing a Subsequent Wire Center List, BellSouth shall not be required to provide DS1 and DS3 Dedicated Transport, as applicable, in such additional wire center(s), except pursuant to the self-certification process as set forth in Section 1.8 above.
- 6.2.6.10.3 For purposes of Section 6.2.6.10 above, BellSouth shall make available DS1 and DS3 Dedicated Transport that was in service for SUPRA in a wire center on the Subsequent Wire Center List as of the fourteenth (14th) business day after the date of BellSouth's CNL identifying the Subsequent Wire Center List (Subsequent Embedded Base) until one hundred twenty (120) days after the fourteenth (14th) business day from the date of BellSouth's CNL identifying the Subsequent Wire Center List (Subsequent Transition Period).
- 6.2.6.10.4 Subsequent disconnects or loss of End Users shall be removed from the Subsequent Embedded Base.
- 6.2.6.10.5 The rates set forth in Exhibit B shall apply to the Subsequent Embedded Base during the Subsequent Transition Period.
- 6.2.6.10.6 No later than sixty (60) days from BellSouth's CNL identifying the Subsequent Wire Center List SUPRA shall submit a spreadsheet(s) identifying the Subsequent Embedded Base of circuits to be disconnected or converted to other BellSouth services. The Parties shall negotiate a project schedule for the Conversion of the Subsequent Embedded Base.
- 6.2.6.10.6.1 If SUPRA fails to submit the spreadsheet(s) specified in Section 6.2.6.10.6 above for all of its Subsequent Embedded Base within sixty (60) days after the date of BellSouth's CNL identifying the Subsequent Wire Center List, BellSouth will

identify SUPRA's remaining Subsequent Embedded Base, if any, and will transition such circuits to the equivalent tariffed BellSouth service(s). Those circuits identified and transitioned by BellSouth shall be subject to the applicable disconnect charges as set forth in this Agreement and the full nonrecurring charges for installation of the equivalent tariffed BellSouth service as set forth in BellSouth's tariffs.

- 6.2.6.10.7 For Subsequent Embedded Base circuits converted pursuant to Section 6.2.6.10.6 above or transitioned pursuant to Section 6.2.6.10.6.1 above, the applicable recurring tariff charges shall apply as of the earlier of the date each circuit is converted or transitioned, as applicable, or the first day after the end of the Subsequent Transition Period.
- 6.2.6.10.8 If SUPRA fails to submit the spreadsheet(s) specified in Section 2.1.4.11 above for at least 95% of its Subsequent Embedded Base within sixty (60) days after the date of BellSouth's CNL identifying the Subsequent Wire Center List, BellSouth will identify SUPRA's remaining Subsequent Embedded Base, if any, and will transition such circuits to the equivalent tariffed BellSouth service(s). Those circuits identified and transitioned by BellSouth shall be subject to the applicable disconnect charges as set forth in this Agreement and the full nonrecurring charges for installation of the equivalent tariffed BellSouth service as set forth in BellSouth's tariffs. If it is determined that SUPRA submitted spreadsheets to convert at least 95% of its Subsequent Embedded Base, BellSouth will not convert such 5% or less of SUPRA's Subsequent Embedded Base, but will alert SUPRA of the 5% or less of its Subsequent Embedded Base that was not converted by SUPRA and allow SUPRA thirty (30) days to convert such 5% or less of its Subsequent Embedded Base. To the extent SUPRA fails to convert the remaining Subsequent Embedded Base within such thirty (30) day period, BellSouth will identify and transition such circuits as described in this paragraph.
- 6.3 BellSouth shall:
- 6.3.1 Provide SUPRA exclusive use of Dedicated Transport to a particular customer or carrier or shared use of the feature, functions and capabilities of interoffice transmission facilities shared by more than one customer or carrier;
- 6.3.2 Provide all technically feasible features, functions, and capabilities of Dedicated Transport as outlined within the technical requirements of this section and at parity with retail.
- 6.3.3 Permit, to the extent technically feasible, SUPRA to connect Dedicated Transport to equipment designated by SUPRA, including but not limited to, SUPRA's collocated facilities; and
- 6.3.4 Permit, to the extent technically feasible, SUPRA to obtain the functionality provided by BellSouth's digital cross-connect systems.

6.4	BellSouth shall offer Dedicated Transport:
6.4.1	As capacity on a shared facility; and
6.4.2	As a circuit (i.e., DS0, DS1, DS3, STS-1) dedicated to SUPRA.
6.4.3	As a system (i.e., the equipment and facilities used to provide Dedicated Transport) dedicated to SUPRA.
6.4.3.1	When Dedicated Transport is provided as a circuit or as capacity on a high facility system, it shall be operated in parity with the BellSouth's normal operations practices and shall include (as appropriate):
6.4.3.1.1	Multiplexing functionality;
6.4.3.1.2	Grooming functionality; and
6.4.3.1.3	Redundant equipment and facilities necessary to support protection and restoration.
6.4.4	When Dedicated Transport is provided as a system it shall include suitable transmission facilities and equipment, operated in parity with the BellSouth's normal operations practices as required, which shall include:
6.4.4.1	Transmission equipment such as multiplexers, line terminating equipment, amplifiers, and regenerators;
6.4.4.2	Inter-office transmission facilities such as optical fiber, copper twisted pair, and coaxial cable;
6.4.4.3	Redundant equipment and facilities necessary to support protection and restoration; and
6.4.5.1	Dark Fiber transport provides a fiber optic interface at each end of an unlit fiber cable. When providing dark fiber cable BellSouth will provide the manufacturers cable characteristics such as multi-mode or single mode and fiber length.
6.4.5.2	Dedicated Transport includes the Digital Cross-Connect System (DCS) functionality as an option.
6.4.5.3	Dedicated Transport may be provided over facilities such as optical fiber, copper twisted pair, and coaxial cable, and shall include transmission equipment such as line terminating equipment, amplifiers, and regenerators.

- Dedicated Transport may be provided over facilities such as optical fiber, copper twisted pair, and coaxial cable, and shall include transmission equipment such as line terminating equipment, amplifiers, and regenerators.
- SUPRA may obtain a maximum of (10) unbundled DS1 Dedicated Transport circuits, or their equivalent, on each route where DS3 Dedicated Transport is not available as a Network Element and DS1 Dedicated Transport is available. SUPRA may obtain a maximum of twelve (12) unbundled DS3 Dedicated Transport circuits, or their equivalent, on each route where DS3 Dedicated Transport is available as a Network Element. A route is defined as a transmission path between one (1) of BellSouth's wire centers or switches and another of BellSouth's wire centers or switches. A route between two (2) points may pass through one (1) or more intermediate wire centers or switches. Transmission paths between identical end points are the same "route", irrespective of whether they pass through the same intermediate wire centers or switches, if any.

6.7 <u>Technical Requirements</u>

- 6.7.3 BellSouth shall offer DS0 equivalent interface transmission rates for DS0 or voice grade Dedicated Transport. For DS1 or DS3 circuits, Dedicated Transport shall at a minimum meet the performance, availability, jitter, and delay requirements specified for Customer Interface to Central Office (CI to CO) connections in the applicable industry standards.
- 6.7.4 BellSouth shall offer the following interface transmission rates for Dedicated Transport:
- 6.7.4.1 DS0 Equivalent;
- 6.7.4.2 DS1;
- 6.7.4.3 DS3;
- 6.7.4.4 STS-1; and
- 6.7.4.5 SDH (Synchronous Digital Hierarchy) Standard interface rates are in accordance with International Telecommunications Union (ITU) Recommendation G.707 and Plesiochronous Digital Hierarchy (PDH) rates per ITU Recommendation G.704.
- 6.7.5 BellSouth shall design Dedicated Transport according to its network infrastructure. SUPRA shall specify the termination points for Dedicated Transport.
- 6.7.6 At a minimum, Dedicated Transport shall meet each of the requirements set forth in the applicable industry technical references and BellSouth Technical References;

- 6.7.6.1 Telcordia TR-TSY-000191 Alarm Indication Signals Requirements and Objectives, Issue 1, May 1986.
- 6.7.6.2 BellSouth's TR 73501 LightGate® Service Interface and Performance Specifications, Issue D, June 1995.
- 6.7.6.3 BellSouth's TR 73525 MegaLink®Service, MegaLink Channel Service and MegaLink Plus Service Interface and Performance Specifications, Issue C, May 1996.
- 6.8 <u>Unbundled Channelization (Multiplexing)</u>
- 6.8.3 To the extent SUPRA is purchasing DS1 or DS3 or STS-1 Dedicated Transport pursuant to this Agreement, Unbundled Channelization (UC) provides the optional multiplexing capability that will allow a DS1 (1.544 Mbps) or DS3 (44.736 Mbps) or STS-1 (51.84 Mbps) Network Elements to be multiplexed or channelized at a BellSouth central office. Channelization can be accomplished through the use of a multiplexer or a digital cross-connect system at the discretion of BellSouth. Once UC has been installed, SUPRA may request channel activation on a channelized facility and BellSouth shall connect the requested facilities via COCIs. The COCI must be compatible with the lower capacity facility and ordered with the lower capacity facility. This service is available as defined in NECA 4.
- 6.8.4 BellSouth shall make available the following channelization systems and interfaces:
- 6.8.4.1 DS1 Channelization System: channelizes a DS1 signal into a maximum of twenty-four (24) DS0s. The following COCI are available: Voice Grade, Digital Data and ISDN.
- DS3 Channelization System: channelizes a DS3 signal into a maximum of twenty-eight (28) DS1s. A DS1 COCI is available with this system.
- 6.8.4.3 STS-1 Channelization System: channelizes a STS-1 signal into a maximum of twenty-eight (28) DS1s. A DS1 COCI is available with this system.
- 6.8.5 <u>Technical Requirements.</u> In order to assure proper operation with BellSouth provided central office multiplexing functionality, SUPRA's channelization equipment must adhere strictly to form and protocol standards. SUPRA must also adhere to such applicable industry standards for the multiplex channel bank, for voice frequency encoding, for various signaling schemes, and for sub rate digital access.
- 6.9 <u>Dark Fiber Transport.</u> Dark Fiber Transport is defined as Dedicated Transport that consists of unactivated optical interoffice transmission facilities without attached signal regeneration, multiplexing, aggregation or other electronics.

Except as set forth in Section 6.9.1 below, BellSouth shall not be required to provide access to Dark Fiber Transport Entrance Facilities pursuant to this Agreement.

- 6.9.1 <u>Transition for Dark Fiber Transport and Dark Fiber Transport Entrance Facilities</u>
- 6.9.1.1 For purposes of this Section 6.9, the Transition Period for the Embedded Base of Dark Fiber Transport is the eighteen (18) month period beginning March 11, 2005 and ending September 10, 2006.
- 6.9.1.2 For purposes of this Section 6.9, Embedded Base means Dark Fiber Transport that was in service for SUPRA as of March 10, 2005 in those wire centers that, as of such date, met the criteria set forth in 6.9.1.4.1 below. Subsequent disconnects or loss of End Users shall be removed from the Embedded Base.
- 6.9.1.3 For purposes of this Section 6.9, a Business Line is as defined in 47 C.F.R. § 51.5.
- 6.9.1.4 Notwithstanding anything to the contrary in this Agreement, BellSouth shall make available Dark Fiber Transport as described in this Section 6.9 only for SUPRA's Embedded Base during the Transition Period:
- 6.9.1.4.1 Dark Fiber Transport where both wire centers at the end points of the route contain twenty-four thousand (24,000) or more Business Lines or three (3) or more fiber-based collocators.
- 6.9.1.5 A list of wire centers meeting the criteria set forth in Section 6.9.1.4 above as of March 10, 2005, Initial Wire Center List is set forth in Exhibit C hereto or as modified by a subsequent notification via BellSouth's web site.
- Notwithstanding the Effective Date of this Agreement, during the Transition Period, the rates for SUPRA's Embedded Base of Dark Fiber Transport as described in Section 6.9.1.2 above shall be as set forth in Exhibit B and the rates for SUPRA's Embedded Base of Dark Fiber Transport Entrance Facilities as described in Section 6.9.1 above shall be as set forth in Exhibit A. On or after December 1, 2005, BellSouth shall bill to SUPRA the amount owed for the Embedded Base of Dark Fiber Transport and the Embedded Base of Dark Fiber Transport Entrance Facilities for the period from March 11, 2005 to the Effective Date, and SUPRA shall pay such amount according to payment processes set forth in Attachment 7 of this Agreement.
- 6.9.1.7 The Transition Period shall apply only to SUPRA's Embedded Base of Dark Fiber Transport and Dark Fiber Entrance Facilities. SUPRA shall not add new Dark Fiber Transport as described in this Section 6.9 except pursuant to the self-certification process as set forth in Section 1.8 above and as set forth in Section

Version: 2Q05 Standard ICA

09/02/05

- 6.9.1.10 below. Further, SUPRA shall not add new Dark Fiber Entrance Facilities pursuant to this Agreement.
- 6.9.1.8 Once a wire center exceeds either of the thresholds set forth in this Section 6.9.1.4 above, no future Dark Fiber Transport unbundling will be required in that wire center.
- No later than June 10, 2006 SUPRA shall submit spreadsheet(s) identifying all of the Embedded Base of Dark Fiber Transport and Dark Fiber Entrance Facilities to be either disconnected or converted to other BellSouth services as Conversions pursuant to Section 1.6 above. The Parties shall negotiate a project schedule for the Conversion of the Embedded Base.
- If SUPRA fails to submit the spreadsheet(s) specified in Section 6.9.1.9 above for all of its Embedded Base prior to June 10, 2006, BellSouth will identify SUPRA's remaining Embedded Base, if any, and will transition such circuits to the equivalent tariffed BellSouth service(s). Those circuits identified and transitioned by BellSouth pursuant to this Section 6.9.1.9.1 shall be subject to all applicable disconnect charges as set forth in this Agreement and the full nonrecurring charges for installation of the equivalent tariffed BellSouth service as set forth in BellSouth's tariffs.
- 6.9.1.9.2 For Embedded Base circuits converted pursuant to Section 6.9.1.9 above or transitioned pursuant to Section 6.9.1.9.1 above, the applicable recurring tariff charge shall apply to each circuit as of the earlier of the date each circuit is converted or transitioned, as applicable, or September 11, 2006.
- If SUPRA fails to submit the spreadsheet(s) specified in Section 2.1.4.11 above for 6.9.1.9.3 at least 95% of its Subsequent Embedded Base within sixty (60) days after the date of BellSouth's CNL identifying the Subsequent Wire Center List, BellSouth will identify SUPRA's remaining Subsequent Embedded Base, if any and will transition such circuits to the equivalent tariffed BellSouth service(s). Those circuits identified and transitioned by BellSouth shall be subject to the applicable disconnect charges as set forth in this Agreement and the full nonrecurring charges for installation of the equivalent tariffed BellSouth service as set forth in BellSouth's tariffs. If it is determined that SUPRA submitted spreadsheets to convert at least 95% of its Subsequent Embedded Base, BellSouth will not convert such 5% or less of SUPRA's Subsequent Embedded Base, but will alert SUPRA of the 5% or less of its Subsequent Embedded Base that was not converted by SUPRA and allow SUPRA thirty (30) days to convert such 5% or less of its Subsequent Embedded Base. To the extent SUPRA fails to convert the remaining Subsequent Embedded Base within such thirty (30) day period, BellSouth will identify and transition such circuits as described in this paragraph.

Version: 2Q05 Standard ICA

09/02/05

- 6.9.1.10 <u>Modifications and Updates to the Wire Center List and Subsequent Transition</u>
 Periods
- 6.9.1.10.1 In the event BellSouth identifies additional wire centers that meet the criteria set forth in Section 6.9.1.4.1 above, but that were not included in the Initial Wire Center List, BellSouth shall include such additional wire centers in a CNL. Each such list of additional wire centers shall be considered a "Subsequent Wire Center List".
- 6.9.1.10.2 Effective fourteen (14) business days after the date of a BellSouth CNL providing a Subsequent Wire Center List, BellSouth shall not be required to provide unbundled access to Dark Fiber Transport, as applicable, in such additional wire center(s), except pursuant to the self-certification process as set forth in Section 1.8 above.
- 6.9.1.10.3 For purposes of Section 6.9.1.10, BellSouth shall make available Dark Fiber Transport that was in service for SUPRA in a wire center on the Subsequent Wire Center List as of the fourteenth (14th) business day after the date of BellSouth's CNL identifying the Subsequent Wire Center List (Subsequent Embedded Base) until one hundred twenty (120) days after the fourteenth (14th) business day from the date of BellSouth's CNL identifying the Subsequent Wire Center List (Subsequent Transition Period).
- 6.9.1.10.4 Subsequent disconnects or loss of End Users shall be removed from the Subsequent Embedded Base.
- 6.9.1.10.5 The rates set forth in Exhibit B shall apply to the Subsequent Embedded Base during the Subsequent Transition Period.
- No later than sixty (60) days from BellSouth's CNL identifying the Subsequent Wire Center List SUPRA shall submit a spreadsheet(s) identifying the Subsequent Embedded Base of circuits to be disconnected or converted to other BellSouth services. The Parties shall negotiate a project schedule for the Conversion of the Subsequent Embedded Base.
- 6.9.1.10.6.1 If SUPRA fails to submit the spreadsheet(s) specified in Section 6.9.1.10.6 above for all of its Subsequent Embedded Base within sixty (60) days after the date of BellSouth's CNL identifying the Subsequent Wire Center List, BellSouth will identify SUPRA's remaining Subsequent Embedded Base, if any, and will transition such circuits to the equivalent tariffed BellSouth service(s). Those circuits identified and transitioned by BellSouth shall be subject to the applicable disconnect charges as set forth in this Agreement and the full nonrecurring charges for installation of the equivalent tariffed BellSouth service as set forth in BellSouth's tariffs.

- 6.9.1.10.6.2 For Subsequent Embedded Base circuits converted pursuant to Section 6.9.1.10.6 above or transitioned pursuant to Section 6.9.1.10.6.1 above, the applicable recurring tariff charges shall apply as of the earlier of the date each circuit is converted or transitioned, as applicable, or the first day after the end of the Subsequent Transition Period.
- 6.9.1.10.6.2.1 If SUPRA fails to submit the spreadsheet(s) specified in Section 2.1.4.11 above for at least 95% of its Subsequent Embedded Base within sixty (60) days after the date of BellSouth's CNL identifying the Subsequent Wire Center List, BellSouth will identify SUPRA's remaining Subsequent Embedded Base, if any, and will transition such circuits to the equivalent tariffed BellSouth service(s). Those circuits identified and transitioned by BellSouth shall be subject to the applicable disconnect charges as set forth in this Agreement and the full nonrecurring charges for installation of the equivalent tariffed BellSouth service as set forth in BellSouth's tariffs. If it is determined that SUPRA submitted spreadsheets to convert at least 95% of its Subsequent Embedded Base, BellSouth will not convert such 5% or less of SUPRA's Subsequent Embedded Base, but will alert SUPRA of the 5% or less of its Subsequent Embedded Base that was not converted by SUPRA and allow SUPRA thirty (30) days to convert such 5% or less of its Subsequent Embedded Base. To the extent SUPRA fails to convert the remaining Subsequent Embedded Base within such thirty (30) day period, BellSouth will identify and transition such circuits as described in this paragraph.

6.10 Rearrangements

- 6.10.1 A request to move a working SUPRA CFA to another SUPRA CFA, where both CFAs terminate in the same BellSouth Central Office (Change in CFA), shall not constitute the establishment of new service. The applicable rates set forth in Exhibit A.
- 6.10.2 Requests to re-terminate one end of a facility that is not a Change in CFA constitute the establishment of new service and require disconnection of existing service and the applicable rates set forth in Exhibit A shall apply.
- 6.10.3 Upon request of SUPRA, BellSouth shall project manage the Change in CFA or re-termination of a facility as described in Sections 6.10.1 and 6.10.2 above and SUPRA may request OC-TS for such orders.
- BellSouth shall accept an LOA between SUPRA and another carrier that will allow SUPRA to connect a Dedicated Transport Facility or a Combination that includes Dedicated Transport, to another carrier's collocation space or to another carrier's CFA associated with compatible bandwidth transport.
- To the extent SUPRA elects to rearrange a BellSouth multiplexer purchased pursuant to this Agreement to a BellSouth special access multiplexer terminating

to an SUPRA collocation space, BellSouth will charge the applicable DS3 multiplexing and circuit charges (e.g., the multiplexer installation charge and DS3 cross connect charge) as set forth in the BellSouth FCC tariff. For circuits purchased pursuant to this Agreement that may be attached to the multiplexer being rearranged, charges shall be assessed pursuant to this Agreement where no physical rearrangement of such circuits is required. Where a physical rearrangement of such circuits is required, charges shall be pursuant to BellSouth's FCC tariff, Section 23.5.2.17, Reconfiguration Charges – Nonrecurring.

7 Call Related Databases and Signaling

- Call Related Databases are the databases other than OSS, that are used in signaling networks, for billing and collection, or the transmission, routing or other provision of a Telecommunications Service. Notwithstanding anything to the contrary herein, BellSouth shall only provide unbundled access to call related databases and signaling including but not limited to, BellSouth Switched Access 8XX Toll Free Dialing Ten Digit Screening Service, LIDB, Signaling, Signaling Link Transport, STP, SS7 AIN Access, Service Control Point(SCP\Databases, Local Number Portability (LNP) Databases and Calling Name (CNAM) Database Service pursuant to this Agreement where BellSouth is required to provide and is providing Local Switching or UNE-P to SUPRA pursuant to this Agreement.
- 7.2 <u>BellSouth Switched Access (SWA) 8XX Toll Free Dialing Ten Digit Screening</u>
 Service
- 7.2.1 The BellSouth SWA 8XX Toll Free Dialing Ten Digit Screening Service database (8XX SCP Database) is a SCP that contains customer record information and the functionality to provide call-handling instructions for 8XX calls. The 8XX SCP IN software stores data downloaded from the national SMS/8XX database and provides the routing instructions in response to queries from the SSP or tandem. The BellSouth SWA 8XX Toll Free Dialing Ten Digit Screening Service (8XX TFD Service) utilizes the 8XX SCP Database to provide identification and routing of the 8XX calls, based on the ten digits dialed. At SUPRA's option, 8XX TFD Service is provided with or without POTS number delivery, dialing number delivery, and other optional complex features as selected by SUPRA.
- 7.2.2 The 8XX SCP Database is designated to receive and respond to queries using the ANSI Specification of SS7 protocol.
- 7.3 LIDB
- 7.3.1 LIDB is a transaction-oriented database accessible through Common Channel Signaling (CCS) networks. For access to LIDB, SUPRA must purchase appropriate signaling links pursuant to Section 7.4 below. LIDB contains records associated with End User Line Numbers and Special Billing Numbers. LIDB

accepts queries from other Network Elements and provides appropriate responses. The query originator need not be the owner of LIDB data. LIDB queries include functions such as screening billed numbers that provides the ability to accept Collect or Third Number Billing calls and validation of Telephone Line Number based non-proprietary calling cards. The interface for the LIDB functionality is the interface between BellSouth's CCS network and other CCS networks. LIDB also interfaces to administrative systems.

7.3.2 <u>Technical Requirements</u>

- 7.3.2.1 BellSouth will offer to SUPRA any additional capabilities that are developed for LIDB during the life of this Agreement.
- 7.3.2.2 BellSouth shall process SUPRA's customer records in LIDB at least at parity with BellSouth customer records, with respect to other LIDB functions. BellSouth shall indicate to SUPRA what additional functions (if any) are performed by LIDB in the BellSouth network.
- 7.3.2.3 Within two (2) weeks after a request by SUPRA, BellSouth shall provide SUPRA with a list of the customer data items, which SUPRA would have to provide in order to support each required LIDB function. The list shall indicate which data items are essential to LIDB function and which are required only to support certain services. For each data item, the list shall show the data formats, the acceptable values of the data item and the meaning of those values.
- 7.3.2.4 BellSouth shall provide LIDB systems for which operating deficiencies that would result in calls being blocked shall not exceed thirty (30) minutes per year.
- 7.3.2.5 BellSouth shall provide LIDB systems for which operating deficiencies that would not result in calls being blocked shall not exceed twelve (12) hours per year.
- 7.3.2.6 BellSouth shall provide LIDB systems for which the LIDB function shall be in overload no more than twelve (12) hours per year.
- 7.3.2.7 All additions, updates and deletions of SUPRA data to the LIDB shall be solely at the direction of SUPRA. Such direction from SUPRA will not be required where the addition, update or deletion is necessary to perform standard fraud control measures (e.g., calling card auto-deactivation).
- 7.3.2.8 BellSouth shall provide priority updates to LIDB for SUPRA data upon SUPRA's request (e.g., to support fraud detection), via password-protected telephone card, facsimile, or electronic mail within one (1) hour of notice from the established BellSouth contact.

- 7.3.2.9 BellSouth shall provide LIDB systems such that no more than 0.01% of SUPRA customer records will be missing from LIDB, as measured by SUPRA audits. BellSouth will audit SUPRA records in LIDB against Data Base Administration System (DBAS) to identify record mismatches and provide this data to a designated SUPRA contact person to resolve the status of the records and BellSouth will update system appropriately. BellSouth will refer record of mismatches to SUPRA within one (1) business day of audit. Once reconciled records are received back from SUPRA, BellSouth will update LIDB the same business day if less than five hundred (500) records are received before 1:00 p.m. Central Time. If more than five hundred (500) records are received, BellSouth will contact SUPRA to negotiate a time frame for the updates, not to exceed three (3) business days.
- 7.3.2.10 BellSouth shall perform backup and recovery of all of SUPRA's data in LIDB including sending to LIDB all changes made since the date of the most recent backup copy, in at least the same time frame BellSouth performs backup and recovery of BellSouth data in LIDB for itself. Currently, BellSouth performs backups of the LIDB for itself on a weekly basis; and when a new software release is scheduled, a backup is performed prior to loading the new release.
- 7.3.2.11 BellSouth shall provide SUPRA with LIDB reports of data which are missing or contain errors, as well as any misrouted errors, within a reasonable time period as negotiated between SUPRA and BellSouth.
- 7.3.2.12 BellSouth shall prevent any access to or use of SUPRA data in LIDB by BellSouth personnel that are outside of established administrative and fraud control personnel, or by any other Party that is not authorized by SUPRA in writing.
- 7.3.2.13 BellSouth shall provide SUPRA performance of the LIDB Data Screening function, which allows a LIDB to completely or partially deny specific query originators access to LIDB data owned by specific data owners, for Customer Data that is part of an NPA-NXX or RAO-0/1XX wholly or partially owned by SUPRA at least at parity with BellSouth Customer Data. BellSouth shall obtain from SUPRA the screening information associated with LIDB Data Screening of SUPRA data in accordance with this requirement. BellSouth currently does not have LIDB Data Screening capabilities. When such capability is available, BellSouth shall offer it to SUPRA under the BFR/NBR Process as set forth in Attachment 11.
- 7.3.2.14 BellSouth shall accept queries to LIDB associated with SUPRA customer records and shall return responses in accordance with industry standards.
- 7.3.2.15 BellSouth shall provide mean processing time at the LIDB within 0.50 seconds under normal conditions as defined in industry standards.

- 7.3.2.16 BellSouth shall provide processing time at the LIDB within one (1) second for ninety-nine percent (99%) of all messages under normal conditions as defined in industry standards.
- 7.3.3 <u>Interface Requirements</u>
- 7.3.3.1 BellSouth shall offer LIDB in accordance with the requirements of this subsection.
- 7.3.3.2 The interface to LIDB shall be in accordance with the technical references contained within.
- 7.3.3.3 The CCS interface to LIDB shall be the standard interface described herein.
- 7.3.3.4 The LIDB Data Base interpretation of the ANSI-TCAP messages shall comply with the technical reference herein. Global Title Translation (GTT) shall be maintained in the signaling network in order to support signaling network routing to the LIDB.
- 7.3.3.5 The application of the LIDB rates contained in Exhibit A will be based on a Percent CLEC LIDB Usage (PCLU) factor. SUPRA shall provide BellSouth a PCLU. The PCLU will be applied to determine the percentage of total LIDB usage to be billed to the other Party at local rates. SUPRA shall update its PCLU on the first of January, April, July and October and shall send it to BellSouth to be received no later than thirty (30) calendar days after the first of each such month based on local usage for the past three months ending the last day of December, March, June and September, respectively. Requirements associated with PCLU calculation and reporting shall be as set forth in BellSouth's Jurisdictional Factors Reporting Guide.
- Signaling. BellSouth shall offer access to signaling and access to BellSouth's signaling databases subject to compatibility testing and at the terms and conditions set forth in Attachment 3 and at the rates set forth in Exhibit A. BellSouth may provide mediated access to BellSouth signaling systems and databases. Available signaling elements include signaling links, STPs and SCPs. Signaling functionality will be available with both A-link and B-link connectivity.
- 7.4.1 Signaling Link Transport. Signaling Link Transport is a set of two (2) or four (4) dedicated 56 kbps transmission paths between SUPRA designated SPOI that provide appropriate physical diversity.
- 7.4.1.1 <u>Technical Requirements</u>
- 7.4.1.1.1 Signaling Link Transport shall consist of full duplex mode fifty-six (56) kbps transmission paths and shall perform in the following two (2) ways:

- 7.4.1.1.1 As an "A-link" Signaling Link Transport is a connection between a switch or SCP and a home STP switch pair; and
- 7.4.1.1.2 As a "B-link" Signaling Link Transport is a connection between two (2) STP switch pairs in different company networks (e.g., between two (2) STP switch pairs for two (2) CLECs).
- 7.4.1.2 Signaling Link Transport shall consist of two (2) or more signaling link layers as follows:
- 7.4.1.2.1 An A-link layer shall consist of two (2) links; and
- 7.4.1.2.2 A B-link layer shall consist of four (4) links.
- 7.4.1.3 A signaling link layer shall satisfy interoffice and intraoffice diversity of facilities and equipment, such that:
- 7.4.1.3.1 No single failure of facilities or equipment causes the failure of both links in an Alink layer (i.e., the links should be provided on a minimum of two (2) separate physical paths end-to-end); and
- 7.4.1.3.2 No two (2) concurrent failures of facilities or equipment shall cause the failure of all four (4) links in a B-link layer (i.e., the links should be provided on a minimum of three (3) separate physical paths end-to-end).
- 7.4.2 <u>Interface Requirements.</u> There shall be a DS1 (1.544 Mbps) interface at SUPRA's designated SPOIs. Each fifty-six (56) kbps transmission path shall appear as a DS0 channel within the DS1 interface.
- 7.4.3 <u>STP.</u> An STP is a signaling network function that includes all of the capabilities provided by the signaling transfer point switches and their associated signaling links that enables the exchange of SS7 messages among and between switching elements, database elements and signaling transfer point switches.
- 7.4.3.1 Technical Requirements
- 7.4.3.1.1 STPs shall provide access to BellSouth Local Switching or Tandem Switching and to BellSouth SCPs/Databases connected to BellSouth SS7 network. STPs also provide access to third party local or tandem switching and third party provided STPs.
- 7.4.3.1.2 The connectivity provided by STPs shall fully support the functions of all other Network Elements connected to the BellSouth SS7 network. This includes the use of the BellSouth SS7 network to convey messages that neither originate nor terminate at a signaling end point directly connected to the BellSouth SS7 network (i.e., transit messages). When the BellSouth SS7 network is used to convey transit

messages, there shall be no alteration of the Integrated Services Digital Network User Part (ISDNUP) or Transaction Capabilities Application Part (TCAP) user data that constitutes the content of the message. Rates for ISDNUP and TCAP messages are as set forth in Exhibit A.

- 7.4.3.1.3 If a BellSouth tandem switch routes traffic, based on dialed or translated digits, on SS7 trunks between a SUPRA local switch and third party local switch, the BellSouth SS7 network shall convey the TCAP messages that are necessary to provide Call Management features (Automatic Callback, Automatic Recall, and Screening List Editing) between SUPRA local STPs and the STPs that provide connectivity with the third party local switch, even if the third party local switch is not directly connected to BellSouth STPs.
- 7.4.3.1.4 STPs shall provide all functions of the SCCP necessary for Class 0 (basic connectionless) service as defined in Telcordia ANSI Interconnection Requirements. This includes GTT and SCCP Management procedures, as specified in ANSI T1.112.4. Where the destination signaling point is a SUPRA or third party local or tandem switching system directly connected to BellSouth SS7 network, BellSouth shall perform final GTT of messages to the destination and SCCP Subsystem Management of the destination. In all other cases, BellSouth shall perform intermediate GTT of messages to a gateway pair of STPs in an SS7 network connected with BellSouth SS7 network and shall not perform SCCP Subsystem Management of the destination. If BellSouth performs final GTT to a SUPRA database, then SUPRA agrees to provide BellSouth with the Destination Point Code for SUPRA database.
- 7.4.3.1.5 STPs shall provide all functions of the Operations, Maintenance and Administration Part (OMAP) as specified in applicable industry standard technical references, which may include, where available in BellSouth's network, MTP Routing Verification Test (MRVT) and SCCP Routing Verification Test (SRVT).
- 7.4.3.1.6 Where the destination signaling point is a BellSouth local or tandem switching system or database, or is a SUPRA or third party local or tandem switching system directly connected to the BellSouth SS7 network, STPs shall perform MRVT and SRVT to the destination signaling point. In all other cases, STPs shall perform MRVT and SRVT to a gateway pair of STPs in an SS7 network connected with the BellSouth SS7 network. This requirement may be superseded by the specifications for Internetwork MRVT and SRVT when these become approved ANSI standards and available capabilities of BellSouth STPs.
- 7.4.4 SS7
- 7.4.4.1 When technically feasible and upon request by SUPRA, SS7 AIN Access shall be made available in association with switching. SS7 AIN Access is the provisioning of AIN 0.1 triggers in an equipped BellSouth local switch and interconnection of

the BellSouth SS7 network with SUPRA's SS7 network to exchange TCAP queries and responses with a SUPRA SCP.

- 7.4.4.2 SS7 AIN Access shall provide SUPRA SCP access to an equipped BellSouth local switch via interconnection of BellSouth's SS7 and SUPRA SS7 Networks. BellSouth shall offer SS7 AIN Access through its STPs. If BellSouth requires a mediation device on any part of its network specific to this form of access, BellSouth must route its messages in the same manner. The interconnection arrangement shall result in the BellSouth local switch recognizing the SUPRA SCP as at least at parity with BellSouth's SCPs in terms of interfaces, performance and capabilities.
- 7.4.4.3 <u>Interface Requirements</u>
- 7.4.4.3.1 BellSouth shall provide the following STP options to connect SUPRA or SUPRA-designated Local Switching systems to the BellSouth SS7 network:
- 7.4.4.3.1.1 An A-link interface from SUPRA Local Switching systems; and
- 7.4.4.3.1.2 A B-link interface from SUPRA local STPs.
- 7.4.4.3.2 Each type of interface shall be provided by one (1) or more layers of signaling links.
- 7.4.4.3.3 The SPOI for each link shall be located at a cross-connect element in the CO where the BellSouth STP is located. There shall be a DS1 or higher rate transport interface at each of the SPOIs. Each signaling link shall appear as a DS0 channel within the DS1 or higher rate interface.
- 7.4.4.3.4 BellSouth shall provide intraoffice diversity between the SPOI and BellSouth STPs so that no single failure of intraoffice facilities or equipment shall cause the failure of both B-links in a layer connecting to a BellSouth STP.
- 7.4.4.3.5 STPs shall provide all functions of the MTP as defined in the applicable industry standard technical references.
- 7.4.4.4 Message Screening
- 7.4.4.4.1 BellSouth shall set message screening parameters so as to accept valid messages from SUPRA local or tandem switching systems destined to any signaling point within BellSouth's SS7 network where the SUPRA switching system has a valid signaling relationship.
- 7.4.4.4.2 BellSouth shall set message screening parameters so as to pass valid messages from SUPRA local or tandem switching systems destined to any signaling point or

Version: 2Q05 Standard ICA

network accessed through BellSouth's SS7 network where the SUPRA switching system has a valid signaling relationship.

7.4.4.4.3 BellSouth shall set message screening parameters so as to accept and pass/send valid messages destined to and from SUPRA from any signaling point or network interconnected through BellSouth's SS7 network where the SUPRA SCP has a valid signaling relationship.

7.4.5 SCP/Databases

- 7.4.5.1 Call Related Databases provide the storage of, access to, and manipulation of information required to offer a particular service and/or capability. BellSouth shall provide access to the following Databases: LNP, LIDB, Toll Free Number Database, ALI/DMS, and CNAM Database. BellSouth also provides access to SCE/SMS application databases and DA.
- 7.4.5.2 A SCP is deployed in a SS7 network that executes service application logic in response to SS7 queries sent to it by a switching system also connected to the SS7 network. SMS provides operational interfaces to allow for provisioning, administration and maintenance of subscriber data and service application data stored in SCPs.
- 7.4.5.3 Technical Requirements for SCPs/Databases
- 7.4.5.3.1 BellSouth shall provide physical access to SCPs through the SS7 network and protocols with TCAP as the application layer protocol.
- 7.4.5.3.2 BellSouth shall provide physical interconnection to databases via industry standard interfaces and protocols (e.g., SS7, ISDN and X.25).
- 7.4.5.3.3 The reliability of interconnection options shall be consistent with requirements for diversity and survivability.
- 7.5 <u>LNP Database.</u> The Permanent Number Portability (PNP) database supplies routing numbers for calls involving numbers that have been ported from one local service provider to another. BellSouth agrees to provide access to the PNP database at rates, terms and conditions as set forth by BellSouth and in accordance with an effective FCC or Commission directive.
- 7.6 CNAM Database Service
- 7.6.1 CNAM is the ability to associate a name with the calling party number, allowing the End User (to which a call is being terminated) to view the calling party's name before the call is answered. The calling party's information is accessed by queries launched to the CNAM database. This service also provides SUPRA the opportunity to load and store its subscriber names in the BellSouth CNAM SCPs.

Version: 2Q05 Standard ICA

- 7.6.2 SUPRA shall submit to BellSouth a notice of its intent to access and utilize BellSouth CNAM Database Services. Said notice shall be in writing no less than sixty (60) days prior to SUPRA's access to BellSouth's CNAM Database Services and shall be addressed to SUPRA's Local Contract Manager.
- 7.6.2.1 SUPRA's End Users' names and numbers related to UNE-P Services and shall be stored in the BellSouth CNAM database, and shall be available, on a per query basis only, to all entities that launch queries to the BellSouth CNAM database. BellSouth, at its sole discretion, may opt to interconnect with and query other calling name databases. In the event BellSouth does not query a third party calling name database that stores the calling party's information, BellSouth cannot deliver the calling party's information to a called End User. In addition, BellSouth cannot deliver the calling party's information where the calling party subscribes to any service that would block or otherwise cause the information to be unavailable.
- 7.6.2.2 For each SUPRA End User that subscribes to a switch based vertical feature providing calling name information to that End User for calls received, BellSouth will launch a query on a per call basis to the BellSouth CNAM database, or, subject to Section 7.6.2.1 above, to a third party calling name database, to provide calling name information, if available, to SUPRA's End User. SUPRA shall pay the rates set forth in Exhibit A, on a per query basis, for each query to the BellSouth CNAM database made on behalf of an SUPRA End User that subscribes to the appropriate vertical features that support Caller ID or a variation thereof. In addition, SUPRA shall reimburse BellSouth for any charges BellSouth pays to third party calling name database providers for queries launched to such database providers for the benefit of SUPRA's End Users.
- 7.6.3 BellSouth shall bill for CNAM queries the rate set forth in Exhibit A. In the event BellSouth is unable to bill per query, BellSouth shall bill SUPRA at the applicable rates set forth in Exhibit A based on a surrogate of two hundred and fifty-six (256) database queries per month per SUPRA's End Users with the Caller ID feature.

7.7 SCE/SMS AIN Access

- 7.7.1 BellSouth's SCE/SMS AIN Access shall provide SUPRA the capability to create service applications in a BellSouth SCE and deploy those applications in a BellSouth SMS to a BellSouth SCP.
- 7.7.2 BellSouth's SCE/SMS AIN Access shall provide access to SCE hardware, software, testing and technical support (e.g., help desk, system administrator) resources available to SUPRA. Training, documentation, and technical support will address use of SCE and SMS access and administrative functions but will not include support for the creation of a specific service application.

- 7.7.3 BellSouth SCP shall partition and protect SUPRA service logic and data from unauthorized access.
- 7.7.4 When SUPRA selects SCE/SMS AIN Access, BellSouth shall provide training, documentation, and technical support to enable SUPRA to use BellSouth's SCE/SMS AIN Access to create and administer applications.
- 7.7.5 SUPRA access will be provided via remote data connection (e.g., dial-in, ISDN).
- 7.7.6 BellSouth shall allow SUPRA to download data forms and/or tables to BellSouth SCP via BellSouth SMS without intervention from BellSouth.

8 Automatic Location Identification/Data Management System

- 8.1 911 and E911 Databases
- 8.1.1 BellSouth shall provide SUPRA with nondiscriminatory access to 911 and E911 databases on an unbundled basis, in accordance with 47 C.F.R. § 51.319 (f).
- 8.1.2 The ALI/DMS database contains End User information (including name, address, telephone information, and sometimes special information from the local service provider or End User) used to determine to which PSAP to route the call. The ALI/DMS database is used to provide enhanced routing flexibility for E911. SUPRA will be required to provide the BellSouth 911 database vendor daily service order updates to E911 database in accordance with Section 8.2.1 below.
- 8.2 Technical Requirements
- 8.2.1 BellSouth's 911 database vendor shall provide SUPRA the capability of providing updates to the ALI/DMS database through a specified electronic interface. SUPRA shall contact BellSouth's 911 database vendor directly to request interface. SUPRA shall provide updates directly to BellSouth's 911 database vendor on a daily basis. Updates shall be the responsibility of SUPRA and BellSouth shall not be liable for the transactions between SUPRA and BellSouth's 911 database vendor.
- 8.2.2 It is SUPRA's responsibility to retrieve and confirm statistical data and to correct errors obtained from BellSouth's 911 database vendor on a daily basis. All errors will be assigned a unique error code and the description of the error and the corrective action is described in the CLEC Users Guide for Facility Based Providers that is found on the BellSouth Interconnection Web site.
- 8.2.3 SUPRA shall conform to the BellSouth standards as described in the CLEC Users Guide to E911 for Facilities Based Providers that is located on the BellSouth's Interconnection Web site: www.interconnection.bellsouth.com/guides.

- 8.2.4 Stranded Unlocks are defined as End User records in BellSouth's ALI/DMS database that have not been migrated for over ninety (90) days to SUPRA, as a new provider of local service to the End User. Stranded Unlocks are those End User records that have been "unlocked" by the previous local exchange carrier that provided service to the End User and are open for SUPRA to assume responsibility for such records.
- 8.2.5 Based upon End User record ownership information available in the NPAC database, BellSouth shall provide a Stranded Unlock annual report to SUPRA that reflects all Stranded Unlocks that remain in the ALI/DMS database for over ninety (90) days. SUPRA shall review the Stranded Unlock report, identify its End User records and request to either delete such records or migrate the records to SUPRA within two (2) months following the date of the Stranded Unlock report provided by BellSouth. SUPRA shall reimburse BellSouth for any charges BellSouth's database vendor imposes on BellSouth for the deletion of SUPRA's records.
- 8.3 <u>911 PBX Locate Service®</u>. 911 PBX Locate Service is comprised of a database capability and a separate transport component.
- 8.3.1 <u>Description of Product.</u> The transport component provides a dedicated trunk path from a Private Branch Exchange (PBX) switch to the appropriate BellSouth 911 tandem.
- 8.3.1.1 The database capability allows SUPRA to offer an E911 service to its PBX End Users that identifies to the PSAP the physical location of the SUPRA PBX 911 End User station telephone number for the 911 call that is placed by the End User.
- 8.3.2 SUPRA may order either the database capability or the transport component as desired or SUPRA may order both components of the service.
- 8.3.3 <u>911 PBX Locate Database Capability.</u> SUPRA's End User or SUPRA's End User's database management agent (DMA) must provide the End User PBX station telephone numbers and corresponding address and location data to BellSouth's 911 database vendor. The data will be loaded and maintained in BellSouth's ALI database.
- 8.3.4 Ordering, provisioning, testing and maintenance shall be provided by SUPRA pursuant to the 911 PBX Locate Marketing Service Description (MSD) that is located on the BellSouth Interconnection Web site.
- 8.3.5 SUPRA's End User, or SUPRA's End User DMA must provide ongoing updates to BellSouth's 911 database vendor within a commercially reasonable timeframe of all PBX station telephone number adds, moves and deletions. It will be the responsibility of SUPRA to ensure that the End User or DMA maintain the data

pertaining to each End User's extension managed by the 911 PBX Locate Service product. SUPRA should not submit telephone number updates for specific PBX station telephone numbers that are submitted by SUPRA's End User, or SUPRA's End User DMA under the terms of 911 PBX Locate product.

- 8.3.5.1 SUPRA must provision all PBX station numbers in the same LATA as the E911 tandem.
- 8.3.6 SUPRA agrees to release, indemnify, defend and hold harmless BellSouth from any and all loss, claims, demands, suits, or other action, or any liability whatsoever, whether suffered, made, instituted or asserted by SUPRA's End User or by any other party or person, for any personal injury to or death of any person or persons, or for any loss, damage or destruction of any property, whether owned by SUPRA or others, or for any infringement or invasion of the right of privacy of any person or persons, caused or claimed to have been caused, directly or indirectly, by the installation, operation, failure to operate, maintenance, removal, presence, condition, location or use of PBX Locate Service features or by any services which are or may be furnished by BellSouth in connection therewith, including but not limited to the identification of the telephone number, address or name associated with the telephone used by the party or parties accessing 911 services using 911 PBX Locate Service hereunder, except to the extent caused by BellSouth's gross negligence or wilful misconduct. SUPRA is responsible for assuring that its authorized End Users comply with the provisions of these terms and that unauthorized persons do not gain access to or use the 911 PBX Locate Service through user names, passwords, or other identifiers assigned to SUPRA's End User or DMA pursuant to these terms. Specifically, SUPRA's End User or DMA must keep and protect from use by any unauthorized individual identifiers, passwords, and any other security token(s) and devices that are provided for access to this product.
- 8.3.7 SUPRA may only use BellSouth PBX Locate Service solely for the purpose of validating and correcting 911 related data for SUPRA's End Users' telephone numbers for which it has direct management authority.
- 8.3.8 <u>911 PBX Locate Transport Component.</u> The 911 PBX Locate Service transport component requires SUPRA to order a CAMA type dedicated trunk from SUPRA's End User premise to the appropriate BellSouth 911 tandem pursuant to the following provisions.
- 8.3.8.1 Except as otherwise set forth below, a minimum of two (2) End User specific, dedicated 911 trunks are required between the SUPRA's End User premise and the BellSouth 911 tandem as described in BellSouth's TR 73576 and in accordance with the 911 PBX Locate Marketing Service Description located on the BellSouth Interconnection Web site. SUPRA is responsible for connectivity between the End User's PBX and SUPRA's switch or POP location. SUPRA will

Version: 2Q05 Standard ICA

then order 911 trunks from their switch or POP location to the BellSouth 911 tandem. The dedicated trunks shall be, at a minimum, DS0 level trunks configured as part of a digital interface (delivered over a SUPRA purchased DS1 facility that hands off at a DS1 or higher level digital or optical interface). SUPRA is responsible for ensuring that the PBX switch is capable of sending the calling station's Direct Inward Dial (DID) telephone number to the BellSouth 911 tandem in a specified Multi-frequency (MF) Address Signaling Protocol. If the PBX switch supports Primary Rate ISDN (PRI) and the calling stations are DID numbers, then the 911call can be transmitted using PRI, and there will be no requirement for the PBX Locate Transport component.

- 8.3.9 Ordering and Provisioning. SUPRA will submit an Access Service Request (ASR) to BellSouth to order a minimum of two (2) End User specific 911 trunks from its switch or POP location to the BellSouth 911 tandem.
- 8.3.9.1 Testing and maintenance shall be provided by SUPRA pursuant to the 911 PBX Locate Marketing Service description that is located on the BellSouth Interconnection Web site.
- 8.3.10 <u>Rates.</u> Rates for the 911 PBX Locate Service database component are set forth in Exhibit A. Trunks and facilities for 911 PBX Locate transport component may be ordered by SUPRA pursuant to the terms and conditions set forth in Attachment 3.

Attachment 2 Exhibit 1-Form Page 77

◆ 800 1

Exhibit C

Wire Center List

Version: 2Q05 Standard ICA

IBUND	LED	NETWORK ELEMENTS - Florida												Attachment: 2	Exh. A			
	T						1					Svc Order	Svc Order	Incremental	Incremental	Incremental	Incremental	T
						1	İ					Submitted	Submitted	Charge -	Charge -	Charge -	Charge -	
	-						1					Elec	Manually	Manual Svc	Manual Svc	Manual Svc	Manual Svc	
TEGORY	′	RATE ELEMENTS	Interim	Zone	BCS	USOC	1		RATES(\$)			perLSR	perLSR	Order vs.	Order vs.	Order vs.	Order vs.	
			1			1								Electronic-	Electronic-	Electronic-	Electronic-	
			1											1st	I'bbA	Disc 1st	Disc Add'l	
							1							l '* 1	2001	5.50 .50	2.00 .400.	-
		· · · · · · · · · · · · · · · · · · ·					Rec	Nonrec		Nonrecurring					Rates(\$)			
			 				1,00	First	Add'i	First	Add'l	SOMEC	SOMAN	SOMAN	SOMAN	SOMAN	SOMAN	\Box
The	"70"	on" shown in the spations for stand plane leave or loops as as	T 01 0 0		de la Caracia	L	1//1/5					L		L		l		ـــ
httn	· //www	ne" shown in the sections for stand-alone loops or loops as pa www.lnterconnection.bellsouth.com/become_a_clec/html/interco	nnoction	angina. Shtm	tion reters to Geograp	pnically Deav	eraged UNE Zo	nes. To view G	eographically (Deaveraged UN	E Zone Design	ations by C	entral Office,	, refer to intern	et Website:			
		UPPORT SYSTEMS (OSS) - "STATE SPECIFIC RATES"	THECTO	1.11(11)		Υ												ـــ
		2007 01111201001111100		I		L		L		L	L	L	L	l				┼
NO.	re. /4	I) CLEC about a control to control to the state of the st																
etat	0.000	CLEC should contact its contract negotiator if it prefers the 'spitial Commission extered rates for the service ordering phase.	regiona	FC	cnarges as onered b	y BellSouth.	The OSS charg	es currently co	tained in this	rate exhibit are	the PSC state	ordered "sta	ite specifici"	service orderi	ng charges. C	CLEC may elec	t either the	1
		cific Commission ordered rates for the service ordering charge																┼
NO.	ľE: (2	2) Any element that can be ordered electronically will be billed	accordir	g to th	e SOMEC rate listed i	in this catego	ry. Please refe	r to BellSouth's	Local Ordering	Handbook (LC)H) to determin	e if a produc	t can be ore	lered electroni	cally For thos	se eiements th	at cannot be	1
Ordi	3180 6	electronically at present per the LOH, the listed SOMEC rate in	this cate	gory re	eflects the charge tha	twould be b	illed to a CLEC	once electronic	ordering capat	pilities come on	-line for that ele	ment. Othe	rwise, the m	nanual ordering	charge. SOM	IAN. will be an	plied to a	1
CLE	CSD	ill when it submits an LSH to BellSouth.													,	, up		1
		DSS - Electronic Service Order Charge, Per Local Service	1								<u> </u>							1-
		Request (LSR) - UNE Only	L	L		SOMEC		1.52	0.00	0.20	0.00							
1	Įč	OSS - Manual Service Order Charge, Per Local Service Request																T
		LSR) - UNE Only		ļ		SOMAN		11.90	0.00	1.83	0.00							
		ATE ADVANCEMENT CHARGE		لييا		L	L				L							
NO.	E: T	he Expedite charge will be maintained commensurate with Be	IS outh	s FCC I		as applicable	e				,							
l	Į		Į.	(UAL, UEANL, UCL.	Į.	(1				[
			1		UEF, UDF, UEQ,									1		1		1
			1		UDL, UENTW, UDN.						1							1
					UEA, UHL, ULC,		1											
					USL, U1T12, U1T48, U1TD1, U1TD3,			i										1
					U1TDX, U1TO3,						1							
- 1	ļ		1		U1TS1, U1TVX.		1				l							
1	ı		1		UC1BC, UC1BL,		1	İ										1
1					UC1CC, UC1CL,		1				1	i						1
1	- 1		1		UC1DC, UC1DL.			ì										1
1					UC1EC, UC1EL.													1
1			1		UC1FC, UC1FL.			•					1					1
	i				UC1GC, UC1GL.						İ	1	-					1
					UC1HC, UC1HL.	1						İ	1					1
1	į		1] :	UDL12, UDL48.		1				İ	i	1					
	- 1		1		UDLO3, UDLSX,						Į.		1					1
i i	- 1				UE3, ULD12,								ļ					
			İ	1	ULD48, ULDD1,						ł	ļ	ł					ı
- 1					ULDD3, ULDDX,	1		1			•			ļ .				
Ì	1			j	ULDO3, ULDS1,							1	1					1
			1		ULDVX, UNC1X,							1	1					1
			1		UNC3X, UNCDX,						1	l		1				1
					UNCNX, UNCSX,							1]				1
			1		UNCVX, UNLD1,							l]				
					UNLD3, UXTD1,		1					F	1					
1					UXTD3, UXT\$1,						1			ļ				
- 1			i		UITUC, UITUD,													
			ì		UITUB,					l	1	ì	ì	1		1		1
		JNE Expedite Charge per Circuit or Line Assignable USOC, per			U1TUA.NTČVG.		i i	ĺ			ĺ	ı						İ
		Day	ļ		NTCUD, NTCD1	SDASP		200.00	200.00			<u> </u>						\perp
ER MO		ATION CHARGE	1			<u> </u>												1
		Order Modification Charge (OMC)	ļ	-	<u></u>			26.21	0.00	0.00								4-
INDIE		Order Modification Additional Dispatch Charge (OMCAD)	ļ	 		ļ		150.00	0.00	0.00	0.00		ļ					+
						ļ					ļ			L		ļ	L	+
2-W		ANALOG VOICE GRADE LOOPWire Analog Voice Grade Loop - Service Level 1- Zone 1	 	1	UEANL	UEAL2	10.69	38.00	40.00	15.00		ļ	 	-				+
			 						18.00				 					+-
		P-Wire Analog Voice Grade Loop - Service Level 1- Zone 2 -Wire Analog Voice Grade Loop - Service Level 1- Zone 3	 	3	UEANL UEANL	UEAL2 UEAL2	15.20 26.97	38.00 38.00	18.00	15.00 15.00				 				+
		-Wire Analog Voice Grade Loop - Service Level 1- Zone 3 -Wire Analog Voice Grade Loop - Service Level 1- Zone 1	 	1	UEANL	UEASL	10.69	38.00	18.00	15.00	5.00							+
-+-		-Wire Analog Voice Grade Loop - Service Level 1- Zone 1 -Wire Analog Voice Grade Loop - Service Level 1- Zone 2			UEANL	UEASL	15.20	38.00	18.00 18.00	15.00	5.00 5.00		 					+
		!-Wire Analog Voice Grade Loop - Service Level 1- Zone 3	 		UEANL.	UEASL	26.97	38.00	18.00	15.00	5.00	 	 	 		<u> </u>		+
		Unbundled Miscellaneous Rate Element, Tag Loop at End User	 		OLANE	CEAGL	20.97	36.00	16.00	15.00	5.00							+
\dashv	1			ı	I	1	1				1	ŀ	1	1 1		1		1
				I	LIFANI	IIIRETI		ຊດງ	U 00									1
	F	Premise .oop Testing - Basic 1st Half Hour	ļ		UEANL UEANL	URETL URET1		8.93 48.65	0.88		 		 					+

, O. IDEL	D NETWORK ELEMENTS - Florida				T							Svc Order	Attachment: 2	Incremental	Incremental	Incremental	+
GORY	RATE ELEMENTS	Interim	Zone	BCS	USOC			RATES(\$)			Submitted Elec per LSR	Submitted Manually per LSR	Charge - Manual Svc Order vs. Electronic- 1st	Charge - Manual Svc Order vs. Electronic- Add'l	Charge - Manual Svc Order vs. Electronic- Disc 1st	Charge - Manual Svc Order vs. Electronic- Disc Add'i	
							Nonreci	irring	Nonrecurring	Disconnect		·	OSS	Rates(\$)	<u> </u>	1	+
						Rec	First	Add'l	First	Add'l	SOMEC	SOMAN	SOMAN	SOMAN	SOMAN	SOMAN	+
	CLEC to CLEC Conversion Charge Without Outside Dispatch																-
	(UVL-SL1)			UEANL	UREWO		15.78	8.94			ŀ					1	Į
1	Unbundled Voice Loop, Non-Design Voice Loop, billing for BST										1						+
	providing make-up (Engineering Information - E.I.)			UEANL	UEANM	1	13.49									1	
	Manual Order Coordination for UVL-SL1s (per loop)			UEANL	UEAMC		9.00	9.00									+
	Unbundled Miscellaneous Rate Element, Bulk Migration Mass	1	1		i												T
	Market rate, per Loop			UEANL	UREPN		31.50	25.00								(Ţ
ì	Unbundled Miscellaneous Rate Element, Bulk Migration Mass Market Order Coordination Bate, per Loop	1	1								İ	Į.					Т
2-W/IRE	Unbundled COPPER LOOP			UEANL	UREPM		9.00	9.00								L	
2-1111	2-Wire Unbundled Copper Loop - Non-Designed Zone 1	 		LIEO	UEOOV	7.00	11.00										_
	2 Wire Unbundled Copper Loop - Non-Designed - Zone 2	 		UEQ	UEQ2X UEQ2X	7.69	44.98 44.98	20.90	24.88	6.45	ļ	 	ļ				4
1	2 Wire Unbundled Copper Loop - Non-Designed - Zone 3	 		NEO	UEQ2X	19.38	44.98	20.90 20.90	24.88 24.88	6.45 6.45						 	4-
	Unbundled Miscellaneous Rate Element, Tag Loop at End User	 	 		- Journ	13.30	44,36	20.90	24.88	p.45	 	 	 		ļ	 	+-
\perp	Premise	1		UEQ	URETL		8.93	0.88				l				1	1
	Manual Order Coordination 2 Wire Unbundled Copper Loop - Non-	1		·			9.55	0.00				 	·				+
	Designed (per loop)	L . :		UEQ	USBMC		9.00				1					1	1
	Unbundled Copper Loop, Non-Design Cooper Loop, billing for		\								 						+
	BST providing make-up (Engineering Information - E.I.)			UEQ	UEQMU		13.49				}	l .	1		1	f .	1
	Loop Testing - Basic 1st Half Hour			UEQ	URET1		48.65	0.00									十
	Loop Testing - Basic Additional Half Hour			UEQ	URETA		23.95	23.95						······································			+
	CLEC to CLEC Conversion Charge Without Outside Dispatch	1]													[+
	(UCL-ND)	<u> </u>	1	UEO	UREWO		14.27	7.43			<u> </u>	<u>L</u> .				1	-
	XCHANGE ACCESS LOOP		ļ														I
2-WIRE	ANALOG VOICE GRADE LOOP																I
	2-Wire Analog Voice Grade Loop - Service Level 2 w/Loop or Ground Start Signaling - Zone 1		1	UEA, NTCVG	UEAL2	12.24	102.00	62.00	35.00	15.00						İ	
	2-Wire Analog Voice Grade Loop - Service Level 2 w/Loop or Ground Start Signaling - Zone 2	<u> </u>	2_	UEA, NTCVG	UEAL2	17.40	102.00	62.00	35.00	15.00							T
	2-Wire Analog Voice Grade Loop - Service Level 2 w/Loop or Ground Start Signaling - Zone 3		3	UEA, NTCVG	UEAL2	30.87	102.00	62.00	35.00	15.00							T
	2-Wire Analog Voice Grade Loop - Service Level 2 w/Reverse Battery Signaling - Zone 1			UEA, NTCVG	UEAR2	12.24	102.00	62.00								·	+
	2-Wire Analog Voice Grade Loop - Service Level 2 w/Reverse Battery Signaling - Zono 2			UEA, NTCVG					35.00	15.00							+
+	2-Wire Analog Voice Grade Loop - Service Level 2 w/Reverse	 	1		UEAR2	17.40	102.00	62.00	35.00	15.00					<u> </u>	 	+
_	Battery Signaling - Zone 3 Switch-As-Is Conversion rate per UNE Loop, Single LSR, (per	 	3	UEA, NTCVG	UEAR2	30.87	102.00	62.00	35.00	15.00	ļ						+
	DS0) Switch-As-Is Conversion rate per UNE Loop, Spreadsheet, (per	 		UEA, NTCVG	URESL		24.97	3.52									4
1	DS0)		1	UEA, NTCVG	URESP		26.46	5.01					Ì			1	
1	CLEC to CLEC Conversion Charge without outside dispatch	 	†	UEA, NTCVG	UREWO	·	87.71	36.35			 	 			 -		+
	Loop Tagging - Service Level 2 (SL2)			UEA, NTCVG	URETL		11.21	1.10			1	 					+
	Unbundled Miscellaneous Rate Element, Bulk Migration Mass Market rate, per Loop			UEA	UREPN		97.00	59.00									Ť
	Unbundled Miscellaneous Rate Element, Bulk Migration Mass			•	1		<u> </u>	20.00			 	 			 		十
	Market Order Coordination Rate, per Loop			UEA	UREPM		0.00	0.00			į	1	l		1	1	1
4-WIRE	ANALOG VOICE GRADE LOOP			1.									<u> </u>		T	<u></u>	+
	4-Wire Analog Voice Grade Loop - Zone 1	1		UEA, NTCVĠ	UEAL4	18.89	167.86	115,‡5	67.08	15.56							I
	4-Wire Analog Voice Grade Loop - Zone 2			UEA, NTCVG	UEAL4	26.84	167.86	115.15	67.08	15.56							Ι
	4-Wire Analog Voice Grade Loop - Zone 3		3	UEA, NTCVG	UEAL4	47.62	167.86	115.15	67.08	15.56							1
	Switch-As-Is Conversion rate per UNE Loop, Single LSR, (per DS0)			UEA, NTCVG	URESL		24.97	3.52		L							
	Switch-As-Is Conversion rate per UNE Loop, Spreadsheet, (per DS0)			UEA, NTCVG	URESP		26.46	5.01									T
	CLEC to CLEC Conversion Charge without outside dispatch			UEA, NTCVG	UREWO		87.71	36.35			1	1				[+
2-WIRE	ISDN DIGITAL GRADE LOOP				L.							T			,,,,,,,,,,,,,,,,,,,,,,,,,,,,,,,,,,,,,,,		十
	2-Wire ISDN Digital Grade Loop - Zone 1			UDN	U1L2X	19,28	147.69	94.41	62.23	10.71							†
	2-Wire ISDN Digital Grade Loop - Zone 2			UDN	U1L2X	27.40	147.69	94.41	62.23	10.71							Ι
	2-Wire ISDN Digital Grade Loop - Zone 3		3	UDN	U1L2X	48.62	147.69	94.41	62.23	10.71							Ι
	CLEC to CLEC Conversion Charge without outside dispatch			UDN	UREWO		91.61	44.15									I
	ISDN DIGITAL GRADE LOOP																7.7

REGINN RATE REMERTS 1966 250 1965 19	RUNDLE	D NETWORK ELEMENTS - Florida			r	γ	·							Attachment: 2				_
New Description Companies Long Companies Long Companies Long Companies Long Companies Long Companies Long Companies Long Companies Long Companies Long Companies Long	TEGORY	RATE ELEMENTS	Interim	Zone	BCS	USOC						Submitted Elec	Submitted Manually	Charge - Manual Svo Order vs. Electronic-	Charge - Manual Svc Order vs. Electronic-	Charge - Manual Svc Order vs. Electronic-	Charge - Manual Svc Order vs. Electronic-	
Per Apr Per Apr Apr Per Apr Apr Per Apr Apr Per Apr			<u> </u>				Rec											
Common C			ļ			 		First	Add'l	First	Add'I	SOMEC	SOMAN	SOMAN	SOMAN	SOMAN	SOMAN	
CLES O ACT Comments Course a retror occasion allegand DOC MERROY 11,00 14,15 11,00		2-Wire Universal Digital Channel (UDC) Compatible Loop - Zone 2		2	NDC	UDG2X	27.40	147.69	94.41	62.23	10.71		11.90					
CLES O ACT Comments Course a retror occasion allegand DOC MERROY 11,00 14,15 11,00		2-Wire Universal Digital Channel (UDC) Compatible Loop - Zone 3		3	lupc	UDCSX	48.62	147.69	94.41	62.22	10.71	ŀ	14.00					ŀ
2		CLEC to CLEC Conversion Charge without outside dispatch					10.00			02.20	10.77				 	 		-
Design Security Accordance 1 DAC DALEX E.89 11200 77.00 30.00 13.00	2-WIRE		TIBLE L	OOP											†	 		+
Part Company		facility reservation - Zone 1		1	UAL	UAL2X	8.30	112.00	77.00	30.00	13.00							
March Marc		facility reservation - Zone 2		2	UAL	UAL2X	11.80	112.00	77.00	30.00	13.00							
Control Cont		facility reservation - Zone 3		3	UAL	UAL2X	20.94	112.00	77.00	30.00	13.00							
Provided Food of the Committed ADS Logo willout minual service insury 6 2 VAM.		facility reservaton - Zone 1		11	UAL	UAL2W	8.30	112.00	77.00	30.00	13.00							
No. No.		facility reservaton - Zone 2		2	UAL	UAL2W	11.80	112.00	77.00	30.00	13.00							
2-Wine Unbranded HOSE Loop including manual services integrally 2 MH,		facility reservaton - Zone 3		3			20.94			30.00	13.00							
2 Wine Unbranched HOSE, Loop including manual service impays 4 1 URB, UNIL/X 722 156.09 113.41 30.00 13.00 13.00	2 14/125	CLEC to CLEC Conversion Charge without outside dispatch			UAL	UREWO		86.19	40.39									
2 Wire Unknowled HDSL Loop including manual service inquity & 1 UHL UHLZX 1026 15000 11341 3000 1300 10	Z-WIFE	2 Wire Unbundled HDSL Loop including manual service inquiry &	BLELC	,	L THI	LILLIAV	7.00	150.00	440.44	22.22								F
2 Wine Unbarded HOSL Loop including manual service inquity & 1 UHL		2 Wire Unbundled HDSL Loop including manual service inquiry &		2														-
2 Wire Unknufsed HDSL Loop without manual service inquiry and facility reservation. Zenic Service 1		2 Wire Unbundled HDSL Loop including manual service inquiry &		3														<u> </u>
2 Wire Urburshed HDSL Loop without manual service inquiry and facility reservation. 2 mg 2 mg 2 mg 2 mg 2 mg 2 mg 2 mg 2 m		facility reservation - Zone 1		,	UHL													
2 Wire Unburdled HDSL Loop without manual service inquiry and facility reservation. Zone 2 4 Wile I LIGHT Varied HDSL Loop without manual service inquiry and facility reservation. Zone 2 4 Wire Unburdled HDSL Loop without manual service inquiry and facility reservation. Zone 2 4 Wire Unburdled HDSL Loop without manual service inquiry and facility reservation. Zone 2 4 Wire Unburdled HDSL Loop without manual service inquiry and facility reservation. Zone 2 4 Wire Unburdled HDSL Loop without manual service inquiry and facility reservation. Zone 2 4 Wire Unburdled HDSL Loop without manual service inquiry and facility reservation. Zone 2 4 Wire Unburdled HDSL Loop without manual service inquiry and facility reservation. Zone 2 4 Wire Unburdled HDSL Loop without manual service inquiry and facility reservation. Zone 2 4 Wire Unburdled HDSL Loop without manual service inquiry and facility reservation. Zone 2 4 Wire Unburdled HDSL Loop without manual service inquiry and facility reservation. Zone 2 4 Wire Unburdled HDSL Loop without manual service inquiry and facility reservation. Zone 2 4 Wire Unburdled HDSL Loop without manual service inquiry and facility reservation. Zone 2 4 Wire Unburdled HDSL Loop without manual service inquiry and facility reservation. Zone 2 4 Wire Unburdled HDSL Loop without manual service inquiry and facility reservation. Zone 2 4 Wire DSL Digital Loop Zone 1 1 UHL UHLAW 739 16862 115.47 30.00 13.		facility reservation - Zone 2		2	UHL	UHL2W	10.26	134.40	80.69									
4 Winc Unburdled HDS, Loop including manual service inquiry and facility reservation - Zone 1 UHL		facility reservation - Zone 3		3			18.21	134.40	80.69	30.00								
4 Wire Unburded HDSL Loop including manual service inquiry and facility reservation - 2 core 2 and 4 wire Unburded HDSL Loop including manual service inquiry and facility reservation - 2 core 3 and 4 wire Unburded HDSL Loop including manual service inquiry and facility reservation - 2 core 3 and 4 wire Unburded HDSL Loop including manual service inquiry and facility reservation - 2 core 3 and 4 wire Unburded HDSL Loop without manual service inquiry and facility reservation - 2 core 1 and 4 wire Unburded HDSL Loop without manual service inquiry and facility reservation - 2 core 1 and 4 wire Unburded HDSL Loop without manual service inquiry and facility reservation - 2 core 1 and 4 wire Unburded HDSL Loop without manual service inquiry and facility reservation - 2 core 2 and 4 wire Unburded HDSL Loop without manual service inquiry and facility reservation - 2 core 2 and 4 wire Unburded HDSL Loop without manual service inquiry and facility reservation - 2 core 2 and 4 wire Unburded HDSL Loop without manual service inquiry and facility reservation - 2 core 3 and 4 wire Unburded HDSL Loop without manual service inquiry and and the properties of the p	4 MIDE	CLEC to CLEC Conversion Charge without outside dispatch	101 = 1 4	-	UHL	UREWO		86,12	40.39									
4-Wire Unburded HDSL Loop including manual service inquiry and facility reservation. 2 none 2 2 UHL	4-WIRE	4 Wire Unbundled HDSL Loop including manual service inquiry and		OP	61WI	1 11-1 47	10.00	107.24	420.00	00.00								
4-Wire Urbunded HDSL Loop including manual service inquiry and lacility reservation. Zone 3 UHL UHL4W 10.86 118.62 115.47 30.00 13.00	-	4-Wire Unbundled HDSL Loop including manual service inquiry and		2														-
4-Wire Unburdled HDSL Loop without manual service inquiry and facility reservation - Zone 1		4-Wire Unbundled HDSL Loop including manual service inquiry and				1												-
4-Wire Unburdled HDSL Loop without manual service inquiry and facility reservation - Zone 2		4-Wire Unbundled HDSL Loop without manual service inquiry and	1			ļ .			l									-
### A Wire Unbundled HDSL Loop without manual service inquiry and facility reservation - Zone 3 ### Unl		4-Wire Unbundled HDSL Loop without manual service inquiry and																\vdash
CLEC to CLEC Conversion Charge without outside dispatch UHL UREWO 86.12 40.39		4-Wire Unbundled HDSL Loop without manual service inquiry and				1												-
4-Wire DS1 Digital Loop - Zone 1							27.33			30.00	13.00				 	ļ		₩
4-Wire DS1 Digital Loop - Zone 2 2 USL. NTCD1 USLXX 100.54 240.50 145.18 35.00 15.00 4-Wire DS1 Digital Loop - Zone 3 3 USL. NTCD1 USLXX 178.39 240.50 145.18 35.00 15.00 Switch-As-Is Conversion rate per UNE Loop, Single LSR, (per USL, NTCD1 URESL 24.97 3.52 USL, NTCD1 URESL 24.97 3.52 USL, NTCD1 URESP 26.46 5.01 USL URESP 26.46 5.01 USL UREWO 101.07 43.04 EEL to UNE-L Retermination, per 2 Wire Unbundled Voice Loop UEA UREEL 75.06 36.41 EEL to UNE-L Retermination, per 4 Wire Unbundled Voice Loop UDN UREEL 91.77 44.22 14.22 USL UREWO 10.77 44.22 14.22 UREWO UREWO 10.77 44.22 14.22 UREWO UREWO 10.77 44.22 UREWO UREWO UREWO 10.77 44.22 UREWO UREWO UREWO 10.77 44.22 UREWO UR			1				 		10.02							 	 	-
4-Wire DS1 Digital Loop - Zone 3 3 USL, NTCD1 USLXX 178.39 240.50 145.18 35.00 15.00										35.00	15.00				1			
Switch-As-Is Conversion rate per UNE Loop, Single LSR, (per DS1)																		\Box
DS1 USL, NTCD1 URESL 24.97 3.52				3	USL, NTCD1	USLXX	178.39	240.50	145.18	35.00	15.00							<u> </u>
DS1 URE CLEC to CLEC Conversion Charge without outside dispatch USL UREWO 101.07 43.04		DS1)			USL, NTCD1	URESL		24.97	3.52									L
EEL to UNE-L Retermination, per 2 Wire Unbundled Voice Loop UEA		DS1)																<u> </u>
EEL to UNE-L Retermination, per 4 Wire Unbundled Voice Loop UEA UREEL 75.06, 36.41 EEL to UNE-L Retermination, per 2 Wire ISDN Loop UDN UREEL 91.77 44.22		EEL to UNE-L Retermination, per 2 Wire Unbundled Voice Loop-	4 - 18	Creation of the control of the contr						1			s=A-St	- Grand				<u> </u>
EEL to UNE-L Retermination; per 2 Wire ISDN Coop. UDN UREEL 91,77 44,22		EEL to UNE-L Retermination, per 4 Wire Unbundled Voice Loop		ja tur					112						Orthog.	gja Vsejdine		
		EEL to UNE-L Retermination, per 2 Wire ISDN Loop													Gen Ja	Congress of Colorador	geg Todaya Basa Persa	F

	D NETWORK ELEMENTS - Florida	Υ		7									Attachment: 3	Exh. A	1		T
EGORY	RATE ELEMENTS	interim	Zone	BCS	USOC			RATES(\$)			Svc Order Submitted Elec per LSR		Incremental Charge - Manual Svc Order vs, Electronic- 1st	Incremental Charge - Manual Svc Order vs. Electronic- Add'l	Incremental Charge - Manual Svc Order vs. Electronic- Disc 1st	Incremental Charge - Manual Svc Order vs. Electronic- Disc Add'l	c
		ļ	ļ			Rec	Nonrec	urring	Nonrecurring	Disconnect			OSS	Rates(\$)	<u> </u>		-
-		ļ				nec	First	Add'I	First	Add'l	SOMEC	SOMAN	SOMAN	SOMAN	SOMAN	SOMAN	+
		1	l							1,445,	COMICO	JONAN	JOWAN	SUMAN	SUMAN	SOWAN	+
	EEL MAINEL COLOR	1														1	. [
	EEL to UNE-L Retermination, per DS1 Loop			USL	UREEL	i	128.00	77.00							[1	- 1
	19.2, 56 OR 64 KBPS DIGITAL GRADE LOOP	1						17.00							·	1	
	4 Wire Unbundled Digital 19.2 Kbps	1	1	UDL, NTCUD	UDL19	22,20	161,56								1		T
	4 Wire Unbundled Digital 19.2 Kbps			UDL, NTCUD				108.85	67.08	15.56							Т
	4 Wire Unbundled Digital 19.2 Kbps	 		UDL, NTCUD	UDL19	31.56	161.56	108.85	67.08	15.56							+
	4 Wire Unbundled Digital Loop 56 Kbps - Zone 1				UDL19	55.99	161.56	108.85	67.08	15.56							+
	A Wise Method and District Program Loop 36 Kbps - Zone 1			UDL, NTCUD	UDL56	22.20	161.56	108.85	67.08	15.56							+
	4 Wire Unbundled Digital Loop 56 Kbps - Zone 2			UDL, NTCUD	UDL56	31.56	161.56	108.85	67.08	15.56					 		4
	4 Wire Unbundled Digital Loop 56 Kbps - Zone 3		3	UDL, NTCUD	UDL56	55.99	161.56	108.85	67.08						<u> </u>		_
	4 Wire Unbundled Digital Loop 64 Kbps - Zone 1			UDL, NTCUD	UDL64	22.20	161.56			15.56					L 1	į	
	4 Wire Unbundled Digital Loop 64 Kbps - Zone 2			UDL, NTCUD	UDL64	31.56		108.85	67.08	15.56						1	Т
	4 Wire Unbundled Digital Loop 64 Kbps - Zone 3	<u> </u>		UDL NITCUD			161.56	108.85	67.08	15.56							\top
T	Switch-As-Is Conversion rate per UNE Loop, Single LSR, (per	 	ļ	UDL, NTCUD	UDL64	55.99	161.56	108.85	67.08	15.56							+
1	DS0)	1	l	l													+
				UDL, NTCUD	URESL		24.97	3.52			1	- 1		i	. 1	i	
	Switch-As-Is Conversion rate per UNE Loop, Spreadsheet, (per	l															4
	(DS0)	1	l	UDL, NTCUD	URESP		26.46	5.01			I	- 1	ļ		, ,	i	-
	CLEC to CLEC Conversion Charge without outside dispatch	-		UDL, NTCUD	UREWO												
2-WIRE	Unbundled COPPER LOOP			ODE, NYCOD	UNEWO		102.11	49.74									\top
1																	十
- 1	2-Wire Unbundled Copper Loop-Designed including manual	1		1	1												+
	service inquiry & facility reservation - Zone 1	L	1	UCL	UCLPB	8.30	148.50	102.82	30.00	13.00	ŀ			ŀ		1	
	2-Wire Unbundled Copper Loop-Designed including manual					9,00		102.02	30.00	13.00							_
	service inquiry & facility reservation - Zone 2		2	UCL	UCLPB	11.80	440.50					i				1	-
	2 Wire Unbundled Copper Loop-Designed including manual service			UUL	UCLFB	11.80	148.50	102.82	30.00	13.00		ľ				1	- [
1			_														+
	inquiry & facility reservation - Zone 3		3	UCL_	UCLPB	20.94	148.50	102.82	30.00	13.00						ı	1
l i	2-Wire Unbundled Copper Loop-Designed without manual service	1															+
	inquiry and facility reservation - Zone 1	ł I	1	UCL	UCLPW	8.30	123.81	70.09	30.00		1			i		1	
	2-Wire Unbundled Copper Loop-Designed without manual service				1000. 11	0.50	120.01	70.09	30.00	13.00							_1.
	inquiry and facility reservation - Zone 2		2	UCL			i	-					I				Т
	2-Wire Unbundled Copper Loop-Designed without manual service			UCL	UCLPW	11.80	123.81	70.09	30.00	13.00		- 1	1				1
i	2-Ville dribondied Copper Loop-Designed without manual service				1 1												+
	inquiry and facility reservation - Zone 3		3	UCL	UCLPW	20.94	123.81	70.09	30.00	13.00	1						
1	CLEC to CLEC Conversion Charge without outside dispatch (UCL								- 00.00	10.00							4
	-Des)			UCL	UREWO		97.21	42.47			1	1	1	i			1
4-WIRE	COPPER LOOP				OTILLTIO		37.21	42.47									. [
	4-Wire Copper Loop-Designed including manual service inquiry				 												Т
1 1	and facility reservation - Zone 1		١ .					l l									+
			11	UCL	UCL4S	11.83	177.87	132.76	30.00	13.00		İ				l l	
	4-Wire Copper Loop-Designed including manual service inquiry				1 !												+
	and facility reservation - Zone 2		2	UCL	UCL4S	16.81	177.87	132.76	30.00	13.00	- 1					l l	
1 1	4-Wire Copper Loop-Designed including manual service inquiry							102.70	30.00	13.00							1
	and facility reservation - Zone 3		3	UCL	UCL4S	20.00	477.00			į.	- 1	1	l	1		1	
1	4-Wire Copper Loop-Designed without manual service inquiry and			OCL	UCL43	29.82	177.87	132.76	30.00	13.00			_ 1			4	1
1 1	facility reservation - Zone 1				1		į.	1									T
		L	1	UCL	UCL4W	11.83	153.18	100.03	30.00	13.00	- 1	1	i		j	ŀ	1
	4-Wire Copper Loop-Designed without manual service inquiry and		1		-									+			+
+	facility reservation - Zone 2		_2	UCL	UCL4W	16.81	153.18	100.03	30.00	13.00	i	I	ı				1
	4-Wire Copper Loop-Designed without manual service inquiry and							.00.03	30.00	13.00							+
	facility reservation - Zone 3		3	UCL .	UCL4W	29.82	152.40	100.00	22.00		J	- 1	ļ	1	1		1
	CLEC to CLEC Conversion Charge without outside dispatch			UCL		29.82	153.18	100.03	30.00	13.00						!	
					UREWO		97.21	42.47									T
+	Order Coordination for Unburkfled Copper Loops (per loop)			UCL (UCLMC		9.00	9.00									+
		.]		UEA, UDN, UAL,													+
		.		UHL, UDL, NTCVG,	1	1				1	1	- 1	1		1	,	1
1 1		1		NTCUD, USL,		ļ		1	i			- 1	ľ	1	ř	ļ	1
1 1	Order Coordination for Specified Conversion Time (per LSR)	i		NTCD1, UEANL	OCOSL		20.00	ļ	ļ				ļ	1	1	ļ	
MODIFICA	ATION			NI COI, CEANL	UUUSL		23.02								1	ļ	1
1 100					ļl												\top
	University of the second second	j		UAL, UHL, UCL.		T											+
	Unbundled Loop Modification, Removal of Load Coils - 2 Wire	ŀ		UEQ. ULS, UEPSR,	1 .							1	!		İ		
	pair less than or equal to 18k ft, per Unbundled Loop			UEPSB	ULM2L	1	0.00	0.00	1	1		j	ŀ	Į			
1	Unbundled Loop Modification Removal of Load Coils - 4 Wire less				 	· · · · · · · · · · · · · · · · · · ·	0.00	0.00									4
1 1	than or equal to 18K ft, per Unbundled Loop		- 1	DUL DOL	1.11.44	1		1	1	1	1		1	- 1			ſ
				UHL, UCL	ULM4L		0.00	0.00			1					ļ	1
	Hobourdland Land Market Co. Ph. 1997	- 1	i	UAL,UHL, UCL.	1												+
	Unbundled Loop Modification Removal of Bridged Tap Removal,	ŀ	ŀ	UEQ, ULS, UEPSR,	1 1		- 1	ļ	ł	İ	l	1	i		- 1		1
			- 1	LIEBOR	ULMBT	1						- 1	- 1				1
	per unbundled loop		- 1	UEPSB	IULMBI I												
OOPS	per unbundied loop			UEPSB	OFWRI		10.52	10.52									1
OOPS				UEPSB	OFWRI		10.52	10.52									t
LOOPS Sub-Loc	per unnuncied cop pp Distribution Sub-Loop - Per Cross Box Location - CLEC Feeder Facility Set-			UEPSB	OLMBI		10.52	10.52									ŧ

	D NETWORK ELEMENTS - Florida		 _										Attachment: 2	Exh, A			1
GORY	RATE ELEMENTS	Interim	Zone	BCS	usoc			RATES(\$)				Svc Order Submitted Manually per LSR	Incremental Charge - Manual Svc Order vs. Electronic- 1st	Incremental Charge - Manual Svc Order vs. Electronic- Add'l	Incremental Charge - Manual Svc Order vs. Electronic- Disc 1st	Incremental Charge - Manual Svc Order vs. Electronic- Disc Add'l	ı
 			 			Rec	Nonrec		Nonrecurring					Rates(\$)			I
_		 	 	 		 	First	Add'i	First	Add'l	SOMEC	SOMAN	SOMAN	SOMAN	SOMAN	SOMAN	T
<u> </u>	Sub-Loop - Per Cross Box Location - Per 25 Pair Panel Set-Up	1	1	UEANL, UEF	USBSB	1	6.25		l '		}	1					
	Sub-Loop - Per Building Equipment Room - CLEC Feeder Facility Set-Up		Ī	UEANL													+
	Sub-Loop - Per Building Equipment Room - Per 25 Pair Panel Set-	 	 	DEANL	USBSC	 	169.25										ł
ļ	Up			UEANL	USBSD		38.65	i				ĺ					
	Sub-Loop Distribution Per 2-Wire Analog Voice Grade Loop - Zone 1	1	١,	UEANL	USBN2	6.46	60.19	21.78	47.50								†
1	Sub-Loop Distribution Per 2-Wire Analog Voice Grade Loop		1		1000.12	0.40	00.19	21.76	47.50	5.26		ļ					1
	Zone 2		2	UEANL	USBN2	9.18	60.19	21.78	47.50	5.26							
	Sub-Loop Distribution Per 2-Wire Analog Voice Grade Loop - Zone 3		3	UEANL	USBN2	16.29	60.19	21.78	47.50	5.26							1
								21.70	47.50	5.20							╀
 	Order Coordination for Unbundled Sub-Loops, per sub-loop pair		ļ	UEANL	USBMC		9.00	9.00						[
	Sub-Loop Distribution Per 4-Wire Analog Voice Grade Loop - Zone 1	ł	١,	UEANL	USBN4	7.07											1
	Sub-Loop Distribution Per 4-Wire Analog Voice Grade Loop -		 	OLANE	USBN4	7.37	68.83	30.42	49.71	6.60							\perp
ļ	Zone 2		2	UEANL.	USBN4	10.47	68.83	30.42	49.71	6.60				ļ			1
i	Sub-Loop Distribution Per 4-Wire Analog Voice Grade Loop - Zone 3		3	UEANL	USBN4	18,58	68.83	30.42	49.71								+
						10,30	00.03	30.42	49.71	6.60							+
<u> </u>	Order Coordination for Unbundled Sub-Loops, per sub-loop pair		-	UEANL	USBMC		9.00	9.00				Ì					1
	Sub-Loop 2-Wire Intrabuilding Network Cable (INC)		<u> </u>	UEANL	USBA2	3.96	51.84	13.44	47.50	5.26							T
1	Order Coordination for Unbundled Sub-Loops, per sub-loop pair	i	1	UEANL	USBMC		9.00	0.00									Γ
	Sub-Loop 4-Wire Intrabuilding Network Cable (INC)	-	 	UEANL	USBR4	9.37	55.91	9.00	49.71	6.60							+
									43.71	0.00							╁
	Order Coordination for Unbundled Sub-Loops, per sub-loop pair			UEANL	USBMC		9.00	9.00									1
	Loop Testing - Basic 1st Half Hour Loop Testing - Basic Additional Half Hour	 	ļ	UEANL	URET1		48.65	0.00									T
+	2 Wire Copper Unbundled Sub-Loop Distribution - Zone 1		 	UEANL	URETA		23.95	23.95									
+	2 Wire Copper Unbundled Sub-Loop Distribution - Zone 2			UEF	UCS2X	5.15	60,19	21.78	47.50	5.26							Г
+	2 Wire Copper Unbundled Sub-Loop Distribution - Zone 3			UEF	UCS2X UCS2X	7.31 12.98	60.19 60.19	21.78	47.50	5.26							L
+	2 Wild Copper Orbanded Otto-Coop Distribution - 20/18 3		-3-	UEF	UCSZX	12.98	60.19	21.78	47.50	5.26							Ļ
	Order Coordination for Unbundled Sub-Loops, per sub-loop pair	l	1	UEF	USBMC	[9.00	9.00						1	ļ		1
	4 Wire Copper Unbundled Sub-Loop Distribution - Zone 1		1	UEF	UCS4X	5.36	68.83	30.42	49.71	6.60							╁
	4 Wire Copper Unbundled Sub-Loop Distribution - Zone 2			UEF	UCS4X	7.61	68.83	30.42	49.71	6.60							+
	4 Wire Copper Unbundled Sub-Loop Distribution - Zone 3		3	UEF	UCS4X	13.51	68.83	30.42	49.71	6.60							t
1	Order Coordination for Unbundled Sub-Loops, per sub-loop pair		1		LIGHT												
+	Loop Tagging Service Level 1, Unbundled Copper Loop, Non-		 	UEF	USBMC		9.00	9.00									L
	Designed and Distribution Subloops		1	UEF, UEANL	URETL	[8.93	0.88	i				l l				1
	Loop Testing - Basic 1st Half Hour		-	UEF	URETI		48.65	0.00									╀
	Loop Testing - Basic Additional Half Hour			UEF	URETA		23.95	23.95									╄
Unbund	led Sub-Loop Modification						20.00	20.00									╁
}	Unbundled Sub-Loop Modification - 2-W Copper Dist Load			•													+
	Coil/Equip Removal per 2-W PR			UEF	ULM2X		10.11	10.11					1	,			
	Unbundled Sub-loop Modification - 4-W Copper Dist Load																Г
	Coil/Equip Removal per 4-W PR Unbundled Loop Modification, Removal of Bridge Tap, per			UEF	ULM4X		10.11	10,11									L
	Unbundled Loop Modification, Removal of Bridge Tap, per unbundled loop			UEF	ULMBT		15.58	45.50									ľ
Unbung	led Network Terminating Wire (UNTW)			001	OCIVID I		15.58	15.58									+
	Unbundled Network Terminating Wire (UNTW) per Pair		 	UENTW	UENPP	0.4572	18.02										+
Networ	cinterface Device (NID)				1	0.4372	10.02										+
	Network Interface Device (NID) - 1-2 lines			UENTW	UND12		71.49	48.87									+
	Network Interface Device (NID) - 1-6 lines			UENTW	UND16		113.89	89.07									+
1 "1	Network Interface Device Cross Connect - 2 W			UENTW	UNDC2		7.63	7.63									T
	Network Interface Device Cross Connect - 4W			UENTW	UNDC4		7.63	7.63									

ADDIADE	ED NETWORK ELEMENTS - Florida												Attachment: 2	Exh. A			1
EGORY	RATE ELEMENTS	interim	Zone	BCS	USOC		Nonrec	RATES(\$)	- No.		Svc Order Submitted Elec per LSR	Svc Order Submitted Manually per LSR	Incremental Charge - Manual Svc Order vs. Electronic- 1st	Charge - Manual Svc Order vs. Electronic- Add'i	Incremental Charge - Manual Svc Order vs. Electronic- Disc 1st	Incremental Charge - Manual Svc Order vs. Electronic- Disc Add'l	;
			 		 	Rec	First	Add'l	Nonrecurring First	Add'I	CONTO	COLLEN		Rates(\$)			4
	Unbundled Contact Name, Provisioning Only - no rate			UAL, UCL, UDC, UDL, UDN, UEA, UHL, UEANL, UEF, UEQ, UENTW, NTCVG, NTCUD, NTCD1, USL	IUNECN	0.00		Audi	Filst	Adul	SOMEC	SOMAN	SOMAN	SOMAN	SOMAN	SOMAN	
	Unbundled DS1 Loop - Superframe Format Option - no rate	 -	 	USL USL	CCOSF	0.00	0.00					l					\perp
\neg	Unbundled DS1 Loop - Expanded Superframe Format option - no			OGC	OCCUSE	0.00	0.00	ļ									
	rate	1	1	USL	CCOEF	0.00	0.00					1					1
	NID - Dispatch and Service Order for NID installation			UENTW	UNDBX	0.00	0.00		 								1
	UNTW Circuit Establishment, Provisioning Only - No Rate			UENTW	UENCE	0.00	0.00				ļ	 					1
H CAPACI	TY UNBUNDLED LOCAL LOOP				1				 				<u> </u>				+
NOTE	: minimum billing period of three months for DS3/STS-1 Local Lo	ор							احــــــا		·	L	L				+
	High Capacity Unbundled Local Loop - DS3 - Per Mile per month			UE3	1L5ND	10.92									· · · · · · · · · · · · · · · · · · ·		+
	High Capacity Unbundled Local Loop - DS3 - Facility Termination				1						 	<u> </u>					+
+	per month			UE3	UE3PX	386.88	556.37	343.01	139.13	96.84							ļ
	High Capacity Unbundled Local Loop - STS-1 - Per Mile per month	i i)	UDLSX	1L5ND	10.92											
	High Capacity Unbundled Local Loop - STS-1 - Facility				1.00.00	10.32	 		 		 						+
	Termination per month			UDLSX	UDLS1	426.60	556.37	343.01	139.13	96.84	}			Ī			
OP MAKE-U								040.07	133.13	30.64							+
	Loop Makeup - Preordering Without Reservation, per working or spare facility queried (Manual).			UMK	UMKLW		52.17	52.17									\dagger
	Loop Makeup - Preordering With Reservation, per spare facility							OE. ()									+
	queried (Manual).		L	UMK	UMKLP		55.07	55.07]					ļ			
	Loop MakeupWith or Without Reservation, per working or spare																+
	facility queried (Mechanized)			UMK	UMKMQ		0.6784	0.6784									1
E SPLITTI																	1
END	DSER ORDERING-CENTRAL OFFICE BASED																+
	Line Splitting - per line activation DLEC owned splitter			UEPSR UEPSB	UREOS	0.61											+
	Line Splitting - per line activation BST owned - physical Line Splitting - per line activation BST owned - virtual			UEPSR UEPSB	UREBP	0.61	29.68	21.28	19.57	9.61							\top
LINDI	NDLED EXCHANGE ACCESS LOOP			UEPSR UEPSB	UREBV	1.134	29.68	21.28	19.57	9.61							T
	E ANALOG VOICE GRADE LOOP				ļ												Γ
- 2 10 11 1	2 Wire Analog Voice Grade Loop-Service Level 1-Line Splitting-				 												Γ
-	Zone 1 2 Wire Analog Voice Grade Loop-Service Level 1-Line Splitting-		1	UEPSR UEPSB	UEALS	10.69	49.57	22.83	25.62	6.57							
<u> </u>	Zone 1		1	UEPSR UEPSB	UEABS	10.69	49.57	22.83	25.62	6.57							Γ
-	2 Wire Analog Voice Grade Loop- Service Level 1-Line Splitting- Zone 2		١	USDOD USDOD		'											\top
	2 Wire Analog Voice Grade Loop- Service Level 1-Line Splitting-		2	UEPSR UEPSB	UEALS	15.20	49.57	22.83	25.62	6.57							Ļ
	Zone 2 2 Wire Analog Voice Grade Loop-Service Level 1-Line Splitting-		2	UEPSR UEPSB	UEABS	15.20	49.57	22.83	25.62	6.57							
	Zone 3		3	UEPSR UEPS8	UEALS	26.97	49.57	22.83	25.62	6.57							
	Wire Analog Voice Grade Loop-Service Level 1-Line Splitting- Zone 3		3	UEPSR UEPSB	UEABS	26.97	49,57	22.83	25.62	6.57							T
PHYS	CAL COLLOCATION							52.00	20.02	0.57							+
	Physical Coflocation-2 Wire Cross Connects (Loop) for Line			т. т.													+
VIDTI	Splitting AL COLLOCATION			UEPSR UEPSB	PEILS	0.0276	8.22	7.22	5.74	4.58							
TVIN 1 U	AL COLLOCATION																Γ
	Virtual Collocation-2 Wire Cross Connects (Loop) for Line Splitting	'	1	UEPSR UEPSB	VEILS												1
UNDLED	DEDICATED TRANSPORT			OEF AN UEP SB	VEILS	0.0502	11.57	11.57	0.00	0.00							1
	OFFICE CHANNEL - DEDICATED TRANSPORT			······································	 				·								+
1	Interoffice Channel - Dedicated Transport - 2-Wire Voice Grade -									·							+
L	Per Mile per month	.		U1TVX	1L5XX	0.0091			1				J				
	Interoffice Channel - Dedicated Transport- 2- Wire Voice Grade -					0.0001											+
	Facility Termination		1	U1TVX	U1TV2	25.32	47.35	31.78	18.31	7.03	j	1	ł				
	Interoffice Channel - Dedicated Transpor t- 2-Wire Voice Grade					25.02	.,.55	3.78	10.31	7.00							\vdash
	Rev Bat Per Mile per month			U1TVX	1L5XX	0.0091						ł			ļ		
	Interoffice Channel - Dedicated Transport- 2- Wire VG Rev Bat	7	7								·····						1-
1	Facility Termination			U1TVX	U1TR2	25.32	47.35	31.78	18.31	7.03	i i	i		1			

JNBUNDLE	D NETWORK ELEMENTS - Florida												Attachment:	Exh. A			
ATEGORY	RATE ELEMENTS	Interim	Zone	BCS	usoc			RATES(\$)			Svc Order Submitted Elec per LSR	Svc Order Submitted Manually per LSR		incremental Charge - Manual Svc Order vs. Electronic- Add'i	Incremental Charge - Manual Svc Order vs. Electronic- Disc 1st	Incremental Charge - Manual Svc Order vs. Electronic- Disc Add'i	
		1			1		Nonre	curring	Nonrecurring	Disconnect	 		OSS	Rates(\$)	L		
						Rec	First	Add'i	First	Add'I	SOMEC	SOMAN		SOMAN	SOMAN	SOMAN	
	Interoffice Channel - Dedicated Transport - 4-Wire Voice Grade - Per Mile per month			U1TVX	1L5XX	0.0091											
	Interoffice Channel - Dedicated Transport - 4- Wire Voice Grade - Facility Termination			U1TVX	U1TV4	22.58	47.35	31.78	18.31	7.03							
	Interoffice Channel - Dedicated Transport - 56 kbps - per mile per month			U1TDX	1L5XX	0.0091											
	Interoffice Channel - Dedicated Transport - 56 kbps - Facility Termination			U1TDX	U1TD5	18.44	47.35	31.78	18.31	7.03							
	Interoffice Channel - Dedicated Transport - 64 kbps - per mile per month			U1TDX	1L5XX	0.0091											
	Interoffice Channel - Dedicated Transport - 64 kbps - Facility Termination			U1TDX	U1TD6	18.44	47.35	31.78	18.31	7.03							
	Interoffice Channel - Dedicated Channel - DS1 - Per Mile per month			U1TD1	1L5XX	0.1856								-			
	Interoffice Channel - Dedicated Tranport - DS1 - Facility Termination			UITDI	U1TF1	88.44	105.54	98.47	21.47	19.05							
	Interoffice Channel - Dedicated Transport - DS3 - Per Mile per month			U1TD3	1L5XX	3.87											
	Interoffice Channel - Dedicated Transport - DS3 - Facility Termination per month			U1TĐ3	U1TF3	1,071.00	335.46	219.28	72.03	70.56							
	Interoffice Channel - Dedicated Transport - STS-1 - Per Mile per month			U1TS1	1L5XX	3.87											
	Interoffice Channel - Dedicated Transport - STS-1 - Facility Termination			U1TS1	UITES	1,056.00	335.46	219.28	72.03	70.56						····	
	Local Channel - Dedicated - 4-Wire Voice Grade - Zone 1		1	ULDVX, UNCVX	ULDV4	23.52											_
	Local Channel - Dedicated - 4-Wire Voice Grade - Zone 2			ULDVX, UNCVX	ULDV4	33.42							1				
	Local Channel - Dedicated - 4-Wire Voice Grade - Zone 3			ULDVX, UNCVX	ULDV4	59.29											
	Local Channel - Dedicated - DS1 - Zone 1			ULDD1, UNC1X	ULDF1	41.96											
	Local Channel - Dedicated - DS1 - Zone 2			ULDD1, UNC1X	ULDF1	59.63							<u> </u>				
	Local Channel - Dedicated - DS1 - Zone 3		3	ULDD1, UNC1X	ULDF1	105.80				l							_
	Local Channel - Dedicated - DS3 - Per Mile per month	ļ		ULDD3, UNC3X	1L5NC	9.78											L
	Local Channel - Dedicated - DS3 - Facility Termination			ULDD3, UNC3X	ULDF3	611,70											
	Local Channel - Dedicated - STS-1- Per Mile per month			ULDS1, UNCSX	1L5NC	9.78											1
	Local Channel - Dedicated - STS-1 - Facility Termination			ULDS1, UNCSX	ULDFS	621.79											
UNBU	Dark Fiber, Per Four Fiber Strands, Per Roule Mile Or Fraction	<u> </u>			-												\vdash
RK FIBER	Thereof - Interoffice Transport			UDF, UDFCX	1L5DF	26.85	751.34	193.88	ļ				ļ				<u> </u>
	Dark Fiber, Four Fiber Strands, Per Route Mile or Fraction Thereol per month - Local Channel			UDF, UDFCX	1L5DC	53.87											
	Dark Fiber, Four Fiber Strands, Per Route Mile or Fraction Thereof per month - Local Loop			UDF, UDFCX	1L5DL	53.87											_
X ACCESS	EN DIGIT SCREENING	 		ODP, ODPCX	ILBUL	53.87				 	 		 				┼
11100200	8XX Access Ten Digit Screening, Per Call				 	0.0006252				 			<u> </u>				├
					†							İ					
	8XX Access Ten Digit Screening, w/ 8FL No. Delivery, per query 8XX Access Ten Digit Screening, w/ POTS No. Delivery, per				 	0.0006252							-				-
E INCODA	query TION DATA BASE ACCESS (LIDB)				1	0.0006252				 							
L IN ORIVIA	LIDB Common Transport Per Query				+	0.0000000											₩
	LIDB Validation Per Query					0.0000203							 				
	LIDB Originating Point Code Establishment or Change			OQU	MODEY	0.0136959	F.F. (0)	55.10									
LLING NAM	E (CNAM) SERVICE			000	NRBPX	ļ	55.13	55,13	55.13	55.13			ļ			····	₩
1	CNAM for DB Owners, Per Query					0,001024											+
1	CNAM for Non DB Owners, Per Query				1	0.001024			 		<u> </u>		 				<u> </u>
P Query Ser	vice									-	 		 				
	LNP Charge Per query					0.000852		*****	I			 					
	LNP Service Establishment Manual				1		13.83	13.83	12.71	12.71							
	LNP Service Provisioning with Point Code Establishment				1	T	655.50	334.88	297.03	218.40	· · · · · · · · · · · · · · · · · · ·						
LECTIVE R	DUTING			·····	1	 				2.3.10							\vdash
	Selective Routing Per Unique Line Class Code Per Request Per Switch						93.55	93.55	12.71	12.71							
SELECTIV	E CARRIER ROUTING																
1	Regional Service Establishment	1				<u> </u>	193,444.00	L i	7,737.00			L	L	l			1

INBUNDLE	D NETWORK ELEMENTS - Florida												Attachment: 2	Exh. A			
ATEGORY	RATE ELEMENTS	Interim	Zone	BCS	USOC			RATES(\$)			Svc Order Submitted Elec per LSR	Svc Order Submitted Manually per LSR	Incremental Charge - Manual Svc Order vs. Electronic- 1st	Incremental Charge - Manual Svc Order vs. Electronic- Add'l	Incremental Charge - Manual Svc Order vs. Electronic- Disc 1st	Incremental Charge - Manual Svc Order vs. Electronic- Disc Add'l	
			 				Nonrect	ırring	Nonrecurring I	Disconnect		<u> </u>	oss	Rates(\$)			
						Rec	First	Add'l	First	Add'I	SOMEC	SOMAN	SOMAN	SOMAN	SOMAN	SOMAN	
	End Office Establishment		T				187.36	187.36	0.69	0.69							<u> </u>
	Query NRC, per query					0.0031868						<u> </u>					ļ
N - BELLSO	UTH AIN SMS ACCESS SERVICE	ļ	ļ											ļ			
- 1	AIN SMS Access Service - Service Establishment, Per State,		1				40.50	10.50		44.00			t				
	Initial Setup		 	A1N	CAMSE	 	43.56	43.56	44.93	44.93		 					1-
	AIN SMS Access Service - Port Connection - Dia/Shared Access			A1N	CAMDP		8.64	8.64	10.03	10.03	ļ	1		•			1
	AIN SMS Access Service - Port Connection - ISDN Access		<u> </u>	A1N	CAM1P		8.64	8.64		10.03	· · · · · · · · · · · · · · · · · · ·	†					
	AIN SMS Access Service - User Identification Codes - Per User		1								<u> </u>						
	ID Code			A1N	CAMAU		38.66	38.66	29.88	29.88			<u> </u>				ļ
	AIN SMS Access Service - Security Card, Per User ID Code,]	
	Initial or Replacement	ļ	ļ	A1N_	CAMRC	0.0000	75.10	75.10	12.93	12.93	<u> </u>	 		 	ļ		\vdash
	AIN SMS Access Service - Storage, Per Unit (100 Kilobytes)			 		0.0028			 		 	 	 	 	·	 	+-
	AIN SMS Access Service - Session, Per Minute AIN SMS Access Service - Company Performed Session, Per		 	 		0.7809			1		 	 	 	 		 	
	Minute					0.4609			1			1	1			1	
GNALING (C		 	 	 		0,4000					 	T					L^-
	: "bk" beside a rate indicates that the Parties have agreed to bill	and kee	p for th	at element.		1					l						
	CCS7 Signaling Usage, Per TCAP Message	Т	T	1		0.0000607bk											
	CCS7 Signaling Usage, Per ISUP Message		T			0.0000152bk											1
PBX LOC	ATE																1
911 P	BX LOCATE DATABASE CAPABILITY																╄-
	Service Establishment per CLEC per End User Account		<u> </u>	9PBDC	9PBEU		1,820.00				<u> </u>	<u> </u>					<u> </u>
	Changes to TN Range or Customer Profile			9PBDC	9PBTN	1	182.14		ļ			<u> </u>		}	<u> </u>		
	Per Telephone Number (Monthly)		L	9PBDC	9РВММ	0.07					ļ		ļ				+
	Change Company (Service Provider) ID	ļ	1	9PBDC	9PBPC		534.66				1	 				 	┼
	PBX Locate Service Support per CLEC (MonthIt)	<u> </u>	ļ	9PBDC	9PBMR	178.80							ļ	ļ	 		┼
	Service Order Charge	ļ	4	9PBDC	9PBSC	ļ	11.90		 		 		 	ļ	 		╁
	BX LOCATE TRANSPORT COMPONENT		-			ļ			 			 		 	 	 	1
See A	IT 3 EXTENDED LINK (EELs)	 	+									 	 	 			+
NOTE	: The monthly recurring and non-recurring charges below will ap	nly and	the Sw	itch-As-is Charge	will not apply fo	r UNE combinat	ions provisione	d as ' Ordinari	ly Combined' Ne	twork Elemen	ts.	·					
NOTE	The monthly recurring and the Switch-As-Is Charge and not the	non-re	currina	charges below w	ill apply for UNE	combinations p	rovisioned as '	Currently Com	bined' Network	Elements.							
FXTE	NTED 2-WIRE VOICE GRADE EXTENDED LOOP WITH DEDICA	TED DS	1 INTE	ROFFICE TRANS	PORT		i I										
	First 2-Wire VG Loop (SL2) in Combination - Zone 1	1	1	UNCVX	UEAL2	12.24	127.59	60.54		2.81							4
	First 2-Wire VG Loop (SL2) in Combination - Zone 2		2	UNCVX	UEAL2	17.40	127.59	60.54		2.81							
	First 2-Wire VG Loop (SL2) in Combination - Zone 3		3	UNCVX	UEAL2	30.87	127.59	60.54	42.79	2.81	ļ <u></u>				ļ	ļ	+-
	Interoffice Transport - Dedicated - DS1 combination - Per Mile per											1	1	1	1	1	
	month		1	UNC1X	1L5XX	0.1856			1			ļ		-	 	 	+-
	Interoffice Transport - Dedicated - DS1 combination - Facility	1	-	1	1	1						1	1		1	1	
	Termination per month	ļ	-	UNC1X	U1TF1	88.44	174.46	122.46		17.95		+	 	 	-		+
	1/0 Channelization System in combination Per Month	<u> </u>	+	UNC1X	MQ1	146.77	51.83	10.75 8.77		4,84	 			 	+	+	+
	Voice Grade COCI - Per Month	 		UNCVX	1D1VG	1.38	12.16	8.77	6.71	4.84	+	+		 	+	 	+-
	E LANGE LANGE NO LONG CONTRACTOR OF THE CONTRACT	1	1.	UNCVX	UEAL2	12.24	127.59	60.54	42.79	2.81		1		1	1		
	Each Additional 2-Wire VG Loop (SL 2) in Combination - Zone 1	+-	+ 1	ONCAX	UEALZ	12.24	127.59	60.54	12.79	2.01	+	+	+	 	 	1	+-
			1	UNCVX	UEAL2	17.40	127.59	60.54	42.79	2.81						1	1
	Fig. 4 Additional O Mary 1/O Lag. 1/O L		1 0			17.40	127.09	60.34	42.73		+	+	+	 		1	1
	Each Additional 2-Wire VG Loop (SL 2) in Combination - Zone 2	ļ	2	DINCAN	UEALZ				42.79	2.81			1		1	1	\perp
			T -	T		30.87	127.59	60.54	47.79								Т
	Each Additional 2-Wire VG Loop (SL 2) in Combination - Zone 3		3	UNCVX	UEAL2	30.87	127.59 12.16	60.54 8.77									_
EYTI	Each Additional 2-Wire VG Loop (SL 2) in Combination - Zone 3 Voice Grade COCI - Per Month	TED D	3	UNCVX	UEAL2 1D1VG												
EXT	Each Additional 2-Wire VG Loop (SL 2) in Combination - Zone 3	TED D	3	UNCVX	UEAL2 1D1VG				6.71	4.84	-	-					+
EXT	Each Additional 2-Wire VG Loop (SL 2) in Combination - Zone 3 Voice Grade COCI - Per Month NDED 4-WIRE VOICE GRADE EXTENDED LOOP WITH DEDICA	TED D	3	UNCVX	UEAL2 1D1VG				6.71		-						
ЕХТЕ	Each Additional 2-Wire VG Loop (SL 2) in Combination - Zone 3 Voice Grade COCI - Per Month NDED 4-WIRE VOICE GRADE EXTENDED LOOP WITH DEDICA First 4-Wire Analog Voice Grade Loop in Combination - Zone 1	TED D	3 31 INTE	UNCVX UNCVX EROFFICE TRANS	UEAL2 1D1VG SPORT UEAL4	1.38	12.16	8.77 60.54	6.71	2.81							
EXTE	Each Additional 2-Wire VG Loop (SL 2) in Combination - Zone 3 Voice Grade COCI - Per Month NDED 4-WIRE VOICE GRADE EXTENDED LOOP WITH DEDICA	TED D	3	UNCVX UNCVX EROFFICE TRANS	UEAL2 1D1VG SPORT	1.38	12.16	8.77	6.71	4.84							
EXTE	Each Additional 2-Wire VG Loop (SL 2) in Combination - Zone 3 Voice Grade COCI - Per Month NDED 4-WIRE VOICE GRADE EXTENDED LOOP WITH DEDICA First 4-Wire Analog Voice Grade Loop in Combination - Zone 1 First 4-Wire Analog Voice Grade Loop in Combination - Zone 2	TED D	3 31 INTE	UNCVX UNCVX UNCVX UNCVX	UEAL2 1D1VG SPORT UEAL4 UEAL4	1.38 18.89 26.84	12.16 127.59 127.59	60.54 60.54	6.71 42.79 42.79	2.81 2.81							
EXTE	Each Additional 2-Wire VG Loop (SL 2) in Combination - Zone 3 Voice Grade COCI - Per Month NDED 4-WIRE VOICE GRADE EXTENDED LOOP WITH DEDICA First 4-Wire Analog Voice Grade Loop in Combination - Zone 1 First 4-Wire Analog Voice Grade Loop in Combination - Zone 2 First 4-Wire Analog Voice Grade Loop in Combination - Zone 3	TED DS	3 31 INTE	UNCVX UNCVX EROFFICE TRANS	UEAL2 1D1VG SPORT UEAL4	1.38	12.16	8.77 60.54	6.71 42.79 42.79	2.81							
EXT	Each Additional 2-Wire VG Loop (SL 2) in Combination - Zone 3 Voice Grade COCI - Per Month NDED 4-WIRE VOICE GRADE EXTENDED LOOP WITH DEDICA First 4-Wire Analog Voice Grade Loop in Combination - Zone 1 First 4-Wire Analog Voice Grade Loop in Combination - Zone 2 First 4-Wire Analog Voice Grade Loop in Combination - Zone 3 Interoffice Transport - Dedicated - DS1 combination - Per Mile	TED DS	3 31 INTE	UNCVX UNCVX UNCVX UNCVX UNCVX	UEAL2 1D1VG SPORT UEAL4 UEAL4 UEAL4	1.38 18.89 26.84 47.62	12.16 127.59 127.59	60.54 60.54	6.71 42.79 42.79	2.81 2.81							
EXTE	Each Additional 2-Wire VG Loop (SL 2) in Combination - Zone 3 Voice Grade COCI - Per Month NDED 4-WIRE VOICE GRADE EXTENDED LOOP WITH DEDICA First 4-Wire Analog Voice Grade Loop in Combination - Zone 1 First 4-Wire Analog Voice Grade Loop in Combination - Zone 2 First 4-Wire Analog Voice Grade Loop in Combination - Zone 3 Interoffice Transport - Dedicated - DS1 combination - Per Mille Per Month	TED DS	3 31 INTE	UNCVX UNCVX UNCVX UNCVX	UEAL2 1D1VG SPORT UEAL4 UEAL4	1.38 18.89 26.84	12.16 127.59 127.59	60.54 60.54	6.71 42.79 42.79	2.81 2.81							
EXT	Each Additional 2-Wire VG Loop (SL 2) in Combination - Zone 3 Voice Grade COCI - Per Month NDED 4-WIRE VOICE GRADE EXTENDED LOOP WITH DEDICA First 4-Wire Analog Voice Grade Loop in Combination - Zone 1 First 4-Wire Analog Voice Grade Loop in Combination - Zone 2 First 4-Wire Analog Voice Grade Loop in Combination - Zone 3 Interoffice Transport - Dedicated - DS1 - combination - Per Mile Per Month Interoffice Transport - Dedicated - DS1 - Facility Termination Per	TED DS	3 31 INTE	UNCVX UNCVX UNCVX UNCVX UNCVX UNCVX UNCVX UNCVX	UEAL2 UEAL4 UEAL4 UEAL4 UEAL4 1L5XX	1.38 18.89 26.84 47.62 0.1856	12.16 127.59 127.59 127.59	60.54 60.54	6.71 42.79 42.79 42.79	2.81 2.81							
EXTE	Each Additional 2-Wire VG Loop (SL 2) in Combination - Zone 3 Voice Grade COCI - Per Month NDED 4-WIRE VOICE GRADE EXTENDED LOOP WITH DEDICA First 4-Wire Analog Voice Grade Loop in Combination - Zone 1 First 4-Wire Analog Voice Grade Loop in Combination - Zone 2 First 4-Wire Analog Voice Grade Loop in Combination - Zone 3 Interoffice Transport - Dedicated - DS1 - Combination - Per Mile Per Month Interoffice Transport - Dedicated - DS1 - Facility Termination Per Month	TED DS	3 31 INTE	UNCVX UNCVX ROFFICE TRANS UNCVX UNCVX UNCVX UNCVX UNCVX UNCIX	UEAL2 101VG SPORT UEAL4 UEAL4 UEAL4 1L5XX U1TF1	1.38 18.89 26.84 47.62 0.1856 88.44	12.16 127.59 127.59 127.59	8.77 60.54 60.54	6.71 42.79 42.79 42.79	2.81 2.81							
EXTE	Each Additional 2-Wire VG Loop (SL 2) in Combination - Zone 3 Voice Grade COCI - Per Month NDED 4-WIRE VOICE GRADE EXTENDED LOOP WITH DEDICA First 4-Wire Analog Voice Grade Loop in Combination - Zone 1 First 4-Wire Analog Voice Grade Loop in Combination - Zone 2 First 4-Wire Analog Voice Grade Loop in Combination - Zone 3 Interoffice Transport - Dedicated - DS1 - combination - Per Mile Per Month Interoffice Transport - Dedicated - DS1 - Facility Termination Per	TED DS	3 31 INTE	UNCVX UNCVX UNCVX UNCVX UNCVX UNCVX UNCVX UNCVX	UEAL2 UEAL4 UEAL4 UEAL4 UEAL4 1L5XX	1.38 18.89 26.84 47.62 0.1856	12.16 127.59 127.59 127.59 174.46 51.83	60.54 60.54	6.71 42.79 42.79 42.79 42.79	2.81 2.81 2.81							

	D NETWORK ELEMENTS - Florida												Attachment: 2	Exh. A	<u> </u>		L
GORY	RATE ELEMENTS	Interim	Zone	BCS	USOC			RATES(\$)			Svc Order Submitted Elec per LSR	Svc Order Submitted Manually per LSR	Incremental Charge - Manual Svc Order vs. Electronic- 1st	Incremental Charge - Manual Svc Order vs. Electronic- Add'l	Order vs.	Incremental Charge - Manual Svc Order vs. Electronic- Disc Add'l	
			-			 	Nonrec	urring	Nonrecurring	Disconnect		L	086	Rates(\$)	L		₩
						Rec	First	Add'i	First	Add'l	COMEC	SOMAN	SOMAN		SOMAN	SOMAN	┼─
	Additional 4-Wire Analog Voice Grade Loop in same DS1				+		rist	Augi	FIISL	Add I	SUMEC	SUMAN	SUMAN	SOMAN	SOWAN	SUMAN	┼
	Interoffice Transport Combination - Zone 1	ļ		UNCVX	UEAL4	18.89	127.59	00.54	40.70						1 1		1
+	Additional 4-Wire Analog Voice Grade Loop in same DS1			UNCVX	UEAL4	18.69	127.59	60.54	42.79	2.81							↓_
Į.			١ ,	1,0,0,0					1	\	· '	l		1	1 1		ì
	Interoffice Transport Combination - Zone 2		2	UNCVX	UEAL4	26.84	127.59	60.54	42.79	2.81							L
	Additional 4-Wire Analog Voice Grade Loop in same DS1																Г
-	Interoffice Transport Combination - Zone 3		3	UNCVX	UEAL4	47.62	127.59	60.54	42.79	2.81							
-	Additional Voice Grade COCI in combination - per month	L	L	UNCVX	1D1VG	1.38	12.16	8.77	6.71	4.84							Г
EXTE	NDED 4-WIRE 56 KBPS EXTENDED DIGITAL LOOP WITH DEDIC	CATED	OS1 IN	TEROFFICE TRANS	SPORT												T
1						,											+
	First 4-Wire 56Kbps Digital Grade Loop in Combination - Zone 1		_1	UNCDX	UDL56	22.20	127.59	60.54	42.79	2.81	1			1	1 1		ŀ
															 		+
	First 4-Wire 56Kbps Digital Grade Loop in Combination - Zone 2		2	UNCDX	UDL56	31.56	127.59	60.54	42.79	2.81							1
				1					1	1							+
	First 4-Wire 56Kbps Digital Grade Loop in Combination - Zone 3		3	UNCDX	UDL56	55.99	127.59	60.54	42.79	2.81					1 1		1
1	Interoffice Transport - Dedicated - DS1 combination - Per Mile Per			1	T			00.04	72.13	10.3		·			 		+
-	Month		l	UNC1X	ILSXX	0.1856			Į į	ļ				ļ	(1
1	Interoffice Transport - Dedicated - DS1 - combination Facility		1	T		0.1000									 		+
	Termination Per Month	1		UNC1X	U1TF1	88.44	174.46	122.46	45.04	47.05							1
	1/0 Channel System in combination Per Month	 		UNC1X	MQ1	146,77			45.61	17.95							╄
	OCU-DP COCI (data) per month (2.4-64kbs)			UNCDX			51.83	10.75									╄
-				UNCDX	1D1DD	2.10	10.07	8.77	6.71	4.84							L
	Additional 4-Wire 56Kbps Digital Grade Loop in same DS1	· ·		1		i i											
	Interoffice Transport Combination - Zone 1		1	UNCDX	UDL56	22.20	127.59	60.54	42.79	2.81				l	·		
1	Additional 4-Wire 56Kbps Digital Grade Loop in same DS1			İ	1	'			Ī								Г
	Interoffice Transport Combination - Zone 2		2	UNCDX	UDL56	31.56	127.59	60.54	42.79	2.81							İ
	Additional 4-Wire 56Kbps Digital Grade Loop in same DS1																T
	Interoffice Transport Combination - Zone 3		3	UNCDX	UDL56	55.99	127.59	60.54	42.79	2.81							
	Additional OCU-DP COCI (data) - in combination per month (2.4-																+
	64kbs)		ŀ	UNCDX	1D1DD	2.10	10.07	8.77	6.71	4.84							
EXTE	IDED 4-WIRE 64 KBPS EXTENDED DIGITAL LOOP WITH DEDIC	CATED	S1 IN	TEROFFICE TRANS													+
	T	T	Γ		1	·											+-
1	First 4-Wire 64Kbps Digital Grade Loop in Combination - Zone 1		1	UNCDX	UDL64	22.20	127.59	60.54	42.79	2.81					l i		1
+	1 113 1 1110 0410bg Digital Glade Coop III ooliibiilaabii - Zolio 1			ONODA	OULU4	22.20	127.38	60.54	42.79	2.01							+-
	First 4-Wire 64Kbps Digital Grade Loop in Combination - Zone 2	,	2	UNCDX	UDL64	31.56	127.59	60.54	40.70						1 1		
	i list 4- Wife 64 Robs Orgital Grade Coop in Combination - Zone 2			ONCOX	UDL64	31.50	127.59	60.54	42.79	2.81							+-
											ı	ı					l
			١.	l					1		!	,			1 1		
	First 4-Wire 64Kbps Digital Grade Loop in Combination - Zone 3		3_	UNCDX	UDL64	55.99	127.59	60.54	42.79	2.81						,	+
	Interoffice Transport - Dedicated - DS1 combination - Per Mile Per		3				127.59	60.54	42.79	2.81							+
	Interoffice Transport - Dedicated - DS1 combination - Per Mile Per Month		3	UNCDX UNC1X	UDL64 1L5XX	55.99 0.1856	127.59	60.54	42.79	2.81							İ
	Interoffice Transport - Dedicated - DS1 combination - Per Mile Per Month interoffice Transport - Dedicated - DS1 combination - Facility		3	UNC1X	1L5XX	0.1856											F
	Interoffice Transport - Dedicated - DS1 combination - Per Mile Per Morth interoffice Transport - Dedicated - DS1 combination - Facility Termination Per Month		3	UNC1X UNC1X			127.59 174.46	60.54	42.79	2.81							T
	Interoffice Transport - Dedicated - DS1 combination - Per Mile Per Month interoffice Transport - Dedicated - DS1 combination - Facility Termination Per Month 1/0 Channel System in combination Per Month		3	UNC1X	1L5XX	0.1856											-
	Interoffice Transport - Dedicated - DS1 combination - Per Mile Per Morth interoffice Transport - Dedicated - DS1 combination - Facility Termination Per Month		3	UNC1X UNC1X	1L5XX U1TF1	0.1856 88.44	174.46	122.46	45.61	17.95							
	Interoffice Transport - Dedicated - DS1 combination - Per Mile Per Month interoffice Transport - Dedicated - DS1 combination - Facility Termination Per Month 1/0 Channel System in combination Per Month OCU-DP COCI (data) - in combination - per month (2.4-64kbs)		3	UNC1X UNC1X UNC1X	1L5XX U1TF1 MQ1	0.1856 88.44 146.77	174.46 51.83	122.46 10.75									
	Interoffice Transport - Dedicated - DS1 combination - Per Mile Per Month interoffice Transport - Dedicated - DS1 combination - Facility Termination Per Month 1/0 Channel System in combination Per Month		3	UNC1X UNC1X UNC1X	1L5XX U1TF1 MQ1	0.1856 88.44 146.77 2.10	174.46 51.83 10.07	122.46 10.75 8.77	45.61 6.71	17.95 4.84							
	Interoffice Transport - Dedicated - DS1 combination - Per Mile Per Month interoffice Transport - Dedicated - DS1 combination - Facility Termination Per Month 1/0 Channel System in combination Per Month 1/0 Channel System in combination Per Month CCU-DP COCI (data) - in combination - per month (2.4-64kbs) Additional 4-Wire 64kbps Digital Grade Loop in same DS1 Interoffice Transport Combination - Zone 1		1	UNC1X UNC1X UNC1X UNCDX	1L5XX U1TF1 MQ1 1D1DD	0.1856 88.44 146.77	174.46 51.83	122.46 10.75	45.61	17.95							
	Interoffice Transport - Dedicated - DS1 combination - Per Mile Per Month interoffice Transport - Dedicated - DS1 combination - Facility Termination Per Month 1/0 Channel System in combination Per Month OCU-DP COCI (data) - in combination - per month (2.4-64kbs) Additional 4-Wire 64Kbps Digital Grade Loop in same DS1 interoffice Transport Combination - Zone 1 Additional 4-Wire 64Kbps Digital Grade Loop in same DS1		1	UNC1X UNC1X UNC1X UNC1X UNCDX	1L5XX U1TF1 MO1 1D1DD UDL64	0.1856 88.44 146.77 2.10	174.46 51.83 10.07	122.46 10.75 8.77 60.54	45.61 6.71 42.79	17.95 4.84 2.81							
	Interoffice Transport - Dedicated - DS1 combination - Per Mile Per Month interoffice Transport - Dedicated - DS1 combination - Facility Termination Per Month 1/0 Channel System in combination Per Month COU-DP COCI (data) - in combination - per month (2.4-64kbs) Additional 4-Wire 64Kbps Digital Grade Loop in same DS1 Interoffice Transport Combination - Zone 1 Additional 4-Wire 64Kbps Digital Grade Loop in same DS1 Interoffice Transport Combination - Zone 2 Interoffice Transport Combination - Zone 2		1 2	UNC1X UNC1X UNC1X UNCDX	1L5XX U1TF1 MQ1 1D1DD	0.1856 88.44 146.77 2.10	174.46 51.83 10.07	122.46 10.75 8.77	45.61 6.71	17.95 4.84							
	Interoffice Transport - Dedicated - DS1 combination - Per Mile Per Month interoffice Transport - Dedicated - DS1 combination - Facility Termination Per Month 1/0 Channel System in combination Per Month OCU-DP COCI (data) - in combination - per month (2.4-64kbs) Additional 4-Wire 64k/bps Digital Grade Loop in same DS1 Interoffice Transport Combination - Zone 1 Additional 4-Wire 64k/bps Digital Grade Loop in same DS1 Interoffice Transport Combination - Zone 2 Additional 4-Wire 64k/bps Digital Grade Loop in same DS1		1 2	UNC1X UNC1X UNC1X UNC1X UNCDX UNCDX UNCDX	1L5XX U1TF1 MO1 1D1DD UDL64 UDL64	0.1856 88.44 146.77 2.10 22.20 31.56	174,46 51,83 10.07 127.59	122.46 10.75 8.77 60.54	45.61 6.71 42.79 42.79	17.95 4.84 2.81							
	Interoffice Transport - Dedicated - DS1 combination - Per Mile Per Month interoffice Transport - Dedicated - DS1 combination - Facility Termination Per Month 1/0 Channel System in combination Per Month OCU-DP COCI (data) - in combination - per month (2.4-64kbs) Additional 4-Wire 64Kbps Digital Grade Loop in same DS1 interoffice Transport Combination - Zone 1 Additional 4-Wire 64Kbps Digital Grade Loop in same DS1 interoffice Transport Combination - Zone 2 Additional 4-Wire 64Kbps Digital Grade Loop in same DS1 interoffice Transport Combination - Zone 3		1	UNC1X UNC1X UNC1X UNC1X UNCDX	1L5XX U1TF1 MO1 1D1DD UDL64	0.1856 88.44 146.77 2.10	174.46 51.83 10.07	122.46 10.75 8.77 60.54	45.61 6.71 42.79	17.95 4.84 2.81							
	Interoffice Transport - Dedicated - DS1 combination - Per Mile Per Month interoffice Transport - Dedicated - DS1 combination - Facility Termination Per Month 1/0 Channel System in combination Per Month 0/CU-DP COCI (data) - in combination - per month (2.4-64kbs) Additional 4-Wire 64Kbps Digital Grade Loop in same DS1 Interoffice Transport Combination - Zone 1 Additional 4-Wire 64Kbps Digital Grade Loop in same DS1 Interoffice Transport Combination - Zone 2 Additional 4-Wire 64Kbps Digital Grade Loop in same DS1 Interoffice Transport Combination - Zone 2 Additional 4-Wire 64Kbps Digital Grade Loop in same DS1 Interoffice Transport Combination - Zone 3 Additional 4-Wire 64Kbps Digital Grade Loop in Same DS1 Interoffice Transport Combination - Zone 3 Additional OCU-DP COCI (data) - in combination - per month (2.4-		1 2	UNC1X UNC1X UNC1X UNC1X UNCDX UNCDX UNCDX UNCDX	1L5XX U1TF1 MQ1 1D1DD UDL64 UDL64 UDL64	0.1856 88.44 146.77 2.10 22.20 31.56 55.99	174.46 51.83 10.07 127.59 127.59	122.46 10.75 8.77 60.54 60.54	45.61 6.71 42.79 42.79 42.79	17.95 4.84 2.81 2.81							
	Interoffice Transport - Dedicated - DS1 combination - Per Mile Per Month Interoffice Transport - Dedicated - DS1 combination - Facility Termination Per Month I/O Charnell System in combination Per Month OCU-DP COCI (data) - in combination - per month (2.4-64kbs) Additional 4-Wire 64kbps Digital Grade Loop in same DS1 Interoffice Transport Combination - Zone 1 Additional 4-Wire 64kbps Digital Grade Loop in same DS1 Interoffice Transport Combination - Zone 2 Additional 4-Wire 64kbps Digital Grade Loop in same DS1 Interoffice Transport Combination - Zone 2 Additional 4-Wire 64kbps Digital Grade Loop in same DS1 Interoffice Transport Combination - Zone 3 Additional OCU-DP COCI (data) - in combination - per month (2.4-64kbs)		1 2 3	UNC1X UNC1X UNC1X UNCDX UNCDX UNCDX UNCDX UNCDX UNCDX	1L5XX U1TF1 MO1 1D1DD UDL64 UDL64 UDL64 1D1DD	0.1856 88.44 146.77 2.10 22.20 31.56	174,46 51,83 10.07 127.59	122.46 10.75 8.77 60.54	45.61 6.71 42.79 42.79	17.95 4.84 2.81							
EXTE	Interoffice Transport - Dedicated - DS1 combination - Per Mile Per Month interoffice Transport - Dedicated - DS1 combination - Facility Termination Per Month 1/0 Channel System in combination Per Month OCU-DP COCI (data) - in combination - per month (2.4-64kbs) Additional 4-Wire 64Kbps Digital Grade Loop in same DS1 interoffice Transport Combination - Zone 1 Additional 4-Wire 64Kbps Digital Grade Loop in same DS1 interoffice Transport Combination - Zone 2 Additional 4-Wire 64Kbps Digital Grade Loop in same DS1 interoffice Transport Combination - Zone 3 Additional 4-Wire 64Kbps Digital Grade Loop in same DS1 interoffice Transport Combination - Zone 3 Additional OCU-DP COCI (data) - in combination - per month (2.4-64kbs) UDED 4-WIRE DS1 DIGITAL EXTENDED LOOP WITH DEDICATI		1 2 3	UNC1X UNC1X UNC1X UNCDX UNCDX UNCDX UNCDX UNCDX UNCDX UNCDX UNCDX UNCDX	1L5XX U1TF1 MQ1 1D1DD UDL64 UDL64 UDL64 1D1DD RT	0.1856 88.44 146.77 2.10 22.20 31.56 55.99 2.10	174.46 51.83 10.07 127.59 127.59 127.59	122.46 10.75 8.77 60.54 60.54 8.77	45.61 6.71 42.79 42.79 42.79 6.71	17.95 4.84 2.81 2.81 2.81 4.84							
EXTE	Interoffice Transport - Dedicated - DS1 combination - Per Mile Per Month interoffice Transport - Dedicated - DS1 combination - Facility Termination Per Month 1/0 Channel System in combination Per Month 1/0 Channel System in combination Per Month 0CU-DP COCI (data) - in combination - per month (2.4-64kbs) Additional 4-Wire 64kbps Digital Grade Loop in same DS1 Interoffice Transport Combination - Zone 1 Additional 4-Wire 64kbps Digital Grade Loop in same DS1 Interoffice Transport Combination - Zone 2 Additional 4-Wire 64kbps Digital Grade Loop in same DS1 Interoffice Transport Combination - Zone 3 Additional 4-Wire 64kbps Digital Grade Loop in same DS1 Interoffice Transport Combination - Zone 3 Additional CU-DP COCI (data) - in combination - per month (2.4-64kbs) UDED 4-WiRE DS1 DigiTAL EXTENDED LOOP WITH DEDICATI 14-Wire DS1 Digital Loop in Combination - Zone 1		1 2 3 INTER	UNC1X UNC1X UNC1X UNCDX UNCDX UNCDX UNCDX UNCDX UNCDX UNCDX UNCDX UNCDX UNCDX OFFICE TRANSPO	1L5XX U1TF1 MG1 1D1DD UDL64 UDL64 UDL64 UDL64 ID1DD RT USLXX	0.1856 88.44 146.77 2.10 22.20 31.56 55.99 2.10	174.46 51.83 10.07 127.59 127.59 127.59 10.07	122.46 10.75 8.77 60.54 60.54 8.77	45.61 6.71 42.79 42.79 42.79 6.71	17.95 4.84 2.81 2.81 2.81 4.84							
EXTE	Interoffice Transport - Dedicated - DS1 combination - Per Mile Per Month Interoffice Transport - Dedicated - DS1 combination - Facility Termination Per Month I/O Channel System in combination Per Month OCU-DP COCI (data) - in combination - per month (2.4-64kbs) Additional 4-Wire 64kbps Digital Grade Loop in same DS1 Interoffice Transport Combination - Zone 1 Additional 4-Wire 64kbps Digital Grade Loop in same DS1 Interoffice Transport Combination - Zone 2 Additional 4-Wire 64kbps Digital Grade Loop in same DS1 Interoffice Transport Combination - Zone 3 Additional CU-DP COCI (data) - in combination - per month (2.4-64kbs) NDED 4-WIRE DS1 DIGIT AL EXTENDED LOOP WITH DEDICAT: 4-Wire DS1 Digital Loop in Combination - Zone 2		1 2 3 INTER 1 2	UNC1X UNC1X UNCDX UNCDX UNCDX UNCDX UNCDX UNCDX UNCDX UNCDX UNCDX UNCDX UNCDX UNCDX UNCDX UNCDX UNCDX UNCDX	1L5XX U1TF1 MQ1 1D1DD UDL64 UDL64 UDL64 1D1DD RT USLXX USLXX	0.1856 88.44 146.77 2.10 22.20 31.56 55.99 2.10 70.74 100.54	174.46 51.83 10.07 127.59 127.59 127.59 10.07 217.75	122.46 10.75 8.77 60.54 60.54 60.54 8.77 121.62	45.61 6.71 42.79 42.79 42.79 6.71 51.44 51.44	17.95 4.84 2.81 2.81 2.81 4.84 14.45 14.45							
EXTE	Interoffice Transport - Dedicated - DS1 combination - Per Mile Per Month interoffice Transport - Dedicated - DS1 combination - Facility Termination Per Month 1/0 Channel System in combination Per Month OCU-DP COCI (data) - in combination - per month (2.4-64kbs) Additional 4-Wire 64Kbps Digital Grade Loop in same DS1 interoffice Transport Combination - Zone 1 Additional 4-Wire 64Kbps Digital Grade Loop in same DS1 interoffice Transport Combination - Zone 2 Additional 4-Wire 64Kbps Digital Grade Loop in same DS1 interoffice Transport Combination - Zone 3 Additional GCU-DP COCI (data) - in combination - per month (2.4-64kbs) UDED 4-WIRE DS1 DIGITAL EXTENDED LOOP WITH DEDICATI 4-Wire DS1 Digital Loop in Combination - Zone 2 4-Wire DS1 Digital Loop in Combination - Zone 2	ED DS1	1 2 3 INTER 1 2	UNC1X UNC1X UNC1X UNCDX UNCDX UNCDX UNCDX UNCDX UNCDX UNCDX UNCDX UNCDX UNCDX OFFICE TRANSPO	1L5XX U1TF1 MG1 1D1DD UDL64 UDL64 UDL64 UDL64 ID1DD RT USLXX	0.1856 88.44 146.77 2.10 22.20 31.56 55.99 2.10	174.46 51.83 10.07 127.59 127.59 127.59 10.07	122.46 10.75 8.77 60.54 60.54 8.77	45.61 6.71 42.79 42.79 42.79 6.71	17.95 4.84 2.81 2.81 2.81 4.84							
EXTER	Interoffice Transport - Dedicated - DS1 combination - Per Mile Per Month interoffice Transport - Dedicated - DS1 combination - Facility Termination Per Month 1/0 Channel System in combination Per Month OCU-DP COCI (data) - in combination - per month (2.4-64kbs) Additional 4-Wire 64kbps Digital Grade Loop in same DS1 Interoffice Transport Combination - Zone 1 Additional 4-Wire 64kbps Digital Grade Loop in same DS1 Interoffice Transport Combination - Zone 2 Additional 4-Wire 64kbps Digital Grade Loop in same DS1 Interoffice Transport Combination - Zone 3 Additional 4-Wire 64kbps Digital Grade Loop in same DS1 Interoffice Transport Combination - Zone 3 Additional CU-DP COCI (data) - in combination - per month (2.4-64kbs) UDED 4-WiRE DS1 Digital Loop in Combination - Zone 1 4-Wire DS1 Digital Loop in Combination - Zone 2 4-Wire DS1 Digital Loop in Combination - Zone 3 Interoffice Transport - Dedicated - DS1 combination - Per Mile Por	ED DS1	1 2 3 INTER 1 2	UNC1X UNC1X UNCDX UNCDX UNCDX UNCDX UNCDX UNCDX UNCDX UNCDX UNCDX UNCDX UNCDX UNC1X UNC1X UNC1X UNC1X	1L5XX U1TF1 M01 1D1DD UDL64 UDL64 UDL64 1D1DD ID1DD ID1DD ID1DD IUSLXX USLXX USLXX	0.1856 88.44 146.77 2.10 22.20 31.56 55.99 2.10 70.74 100.54 178.39	174.46 51.83 10.07 127.59 127.59 127.59 10.07 217.75	122.46 10.75 8.77 60.54 60.54 60.54 8.77 121.62	45.61 6.71 42.79 42.79 42.79 6.71 51.44 51.44	17.95 4.84 2.81 2.81 2.81 4.84 14.45 14.45							
EXTER	Interoffice Transport - Dedicated - DS1 combination - Per Mile Per Month interoffice Transport - Dedicated - DS1 combination - Facility Termination Per Month I/O Channel System in combination Per Month OCU-DP COCI (data) - in combination - per month (2.4-64kbs) Additional 4-Wire 64kbps Digital Grade Loop in same DS1 Interoffice Transport Combination - Zone 1 Additional 4-Wire 64kbps Digital Grade Loop in same DS1 Interoffice Transport Combination - Zone 2 Additional 4-Wire 64kbps Digital Grade Loop in same DS1 Interoffice Transport Combination - Zone 2 Additional 4-Wire 64kbps Digital Grade Loop in same DS1 Interoffice Transport Combination - Zone 3 Additional CU-DP COCI (data) - in combination - per month (2.4-64kbs) NDED 4-Wire DS1 Digital Loop in Combination - Zone 1 4-Wire DS1 Digital Loop in Combination - Zone 3 Interoffice Transport - Dedicated - DS1 combination - Per Mile Per Month	ED DS1	1 2 3 INTER 1 2	UNC1X UNC1X UNCDX UNCDX UNCDX UNCDX UNCDX UNCDX UNCDX UNCDX UNCDX UNCDX UNCDX UNCDX UNCDX UNCDX UNCDX UNCDX	1L5XX U1TF1 MQ1 1D1DD UDL64 UDL64 UDL64 1D1DD RT USLXX USLXX	0.1856 88.44 146.77 2.10 22.20 31.56 55.99 2.10 70.74 100.54	174.46 51.83 10.07 127.59 127.59 127.59 10.07 217.75	122.46 10.75 8.77 60.54 60.54 60.54 8.77 121.62	45.61 6.71 42.79 42.79 42.79 6.71 51.44 51.44	17.95 4.84 2.81 2.81 2.81 4.84 14.45 14.45							
EXTER	Interoffice Transport - Dedicated - DS1 combination - Per Mile Per Month interoffice Transport - Dedicated - DS1 combination - Facility Termination Per Month 1/0 Channel System in combination Per Month OCU-DP COCI (data) - in combination - per month (2.4-64kbs) Additional 4-Wire 64kbps Digital Grade Loop in same DS1 Interoffice Transport Combination - Zone 1 Additional 4-Wire 64kbps Digital Grade Loop in same DS1 Interoffice Transport Combination - Zone 2 Additional 4-Wire 64kbps Digital Grade Loop in same DS1 Interoffice Transport Combination - Zone 2 Additional COU-DP COCI (data) - in combination - per month (2.4-64kbs) WDED 4-WIRE DS1 DIGITAL EXTENDED LOOP WITH DEDICATI 4-Wire DS5 Digital Loop in Combination - Zone 1 4-Wire DS1 Digital Loop in Combination - Zone 3 Interoffice Transport - Dedicated - DS1 combination - Per Mile Por Month Interoffice Transport - Dedicated - DS1 combination - Facility	ED DS1	1 2 3 INTER 1 2	UNC1X UNC1X UNC1X UNCDX UNCDX UNCDX UNCDX UNCDX UNCDX UNCDX UNCDX UNCDX UNC1X UNC1X UNC1X UNC1X UNC1X UNC1X	1L5XX U1TF1 MO1 1D1DD UDL64 UDL64 UDL64 1D1DD RT USLXX USLXX USLXX 1L5XX	0.1856 88.44 146.77 2.10 22.20 31.56 55.99 2.10 70.74 100.54 178.39	174.46 51.83 10.07 127.59 127.59 127.59 10.07 217.75	122.46 10.75 8.77 60.54 60.54 60.54 8.77 121.62	45.61 6.71 42.79 42.79 42.79 6.71 51.44 51.44	17.95 4.84 2.81 2.81 4.84 4.84 14.45 14.45							
EXTE	Interoffice Transport - Dedicated - DS1 combination - Per Mile Per Month interoffice Transport - Dedicated - DS1 combination - Facility Termination Per Month I/O Channel System in combination Per Month OCU-DP COCI (data) - in combination - per month (2.4-64kbs) Additional 4-Wire 64kbps Digital Grade Loop in same DS1 Interoffice Transport Combination - Zone 1 Additional 4-Wire 64kbps Digital Grade Loop in same DS1 Interoffice Transport Combination - Zone 2 Additional 4-Wire 64kbps Digital Grade Loop in same DS1 Interoffice Transport Combination - Zone 2 Additional 4-Wire 64kbps Digital Grade Loop in same DS1 Interoffice Transport Combination - Zone 3 Additional CU-DP COCI (data) - in combination - per month (2.4-64kbs) NDED 4-Wire DS1 Digital Loop in Combination - Zone 1 4-Wire DS1 Digital Loop in Combination - Zone 3 Interoffice Transport - Dedicated - DS1 combination - Per Mile Per Month	ED DS1	1 2 3 INTER 1 2	UNC1X UNC1X UNCDX UNCDX UNCDX UNCDX UNCDX UNCDX UNCDX UNCDX UNCDX UNCDX UNCDX UNC1X UNC1X UNC1X UNC1X	1L5XX U1TF1 M01 1D1DD UDL64 UDL64 UDL64 1D1DD ID1DD ID1DD ID1DD IUSLXX USLXX USLXX	0.1856 88.44 146.77 2.10 22.20 31.56 55.99 2.10 70.74 100.54 178.39	174.46 51.83 10.07 127.59 127.59 127.59 10.07 217.75	122.46 10.75 8.77 60.54 60.54 60.54 8.77 121.62	45.61 6.71 42.79 42.79 42.79 6.71 51.44 51.44	17.95 4.84 2.81 2.81 2.81 4.84 14.45 14.45							
	Interoffice Transport - Dedicated - DS1 combination - Per Mile Per Month interoffice Transport - Dedicated - DS1 combination - Facility Termination Per Month 1/0 Channel System in combination Per Month OCU-DP COCI (data) - in combination - per month (2.4-64kbs) Additional 4-Wire 64Kbps Digital Grade Loop in same DS1 Interoffice Transport Combination - Zone 1 Additional 4-Wire 64Kbps Digital Grade Loop in same DS1 Interoffice Transport Combination - Zone 1 Additional 4-Wire 64Kbps Digital Grade Loop in same DS1 Interoffice Transport Combination - Zone 3 Additional OCU-DP COCI (data) - in combination - per month (2.4-64kbs) NDED 4-WIRE DS1 Digital Loop in Combination - Zone 1 4-Wire DS1 Digital Loop in Combination - Zone 2 4-Wire DS1 Digital Loop in Combination - Zone 3 Interoffice Transport - Dedicated - DS1 combination - Per Mile Por Month Interoffice Transport - Dedicated - DS1 combination - Facility Termination Per Month	ED DS1	1 2 3 INTER 1 2 3 3	UNC1X UNC1X UNCDX UNCDX UNCDX UNCDX UNCDX UNCDX UNCDX UNCDX UNC1X UNC1X UNC1X UNC1X UNC1X UNC1X UNC1X	1L5XX U1TF1 MQ1 1D1DD UDL64 UDL64 UDL64 1D1DD IST USLXX USLXX ULTF1	0.1856 88.44 146.77 2.10 22.20 31.56 55.99 2.10 70.74 100.54 178.39 0.1856	174.46 51.83 10.07 127.59 127.59 10.07 217.75 217.75	122.46 10.75 8.77 60.54 60.54 60.54 8.77 121.62 121.62 121.62	45.61 6.71 42.79 42.79 42.79 6.71 51.44 51.44	17.95 4.84 2.81 2.81 4.84 4.84 14.45 14.45							
	Interoffice Transport - Dedicated - DS1 combination - Per Mile Per Month interoffice Transport - Dedicated - DS1 combination - Facility Termination Per Month 1/0 Channel System in combination Per Month OCU-DP COCI (data) - in combination - per month (2.4-64kbs) Additional 4-Wire 64kbps Digital Grade Loop in same DS1 Interoffice Transport Combination - Zone 1 Additional 4-Wire 64kbps Digital Grade Loop in same DS1 Interoffice Transport Combination - Zone 2 Additional 4-Wire 64kbps Digital Grade Loop in same DS1 Interoffice Transport Combination - Zone 2 Additional 4-Wire 64kbps Digital Grade Loop in same DS1 Interoffice Transport Combination - Zone 3 Additional OCU-DP COCI (data) - in combination - per month (2.4-64kbs) NDED 4-Wire DS1 Digital Loop in Combination - Zone 1 4-Wire DS1 Digital Loop in Combination - Zone 3 Interoffice Transport - Dedicated - DS1 combination - Per Mile Per Month Interoffice Transport - Dedicated - DS1 combination - Facility Termination Per Month NDED 4-WIRE DS1 Digital Loop in Combination - Facility Termination Per Month	ED DS1	1 2 3 INTER 1 2 3 3	UNC1X UNC1X UNCDX UNCDX UNCDX UNCDX UNCDX UNCDX UNCDX UNCDX UNC1X UNC1X UNC1X UNC1X UNC1X UNC1X UNC1X UNC1X UNC1X UNC1X UNC1X UNC1X UNC1X UNC1X UNC1X	1L5XX U1TF1 MG1 1D1DD UDL64 UDL64 UDL64 1D1DD RT USLXX USLXX USLXX USLXX USLXX	0.1856 88.44 146.77 2.10 22.20 31.56 55.99 2.10 70.74 100.54 178.39 0.1856 88.44	174 46 51.83 10.07 127.59 127.59 127.59 10.07 217.75 217.75	122.46 10.75 8.77 60.54 60.54 60.54 8.77 121.62 121.62	45.61 6.71 42.79 42.79 42.79 6.71 51.44 51.44 45.61	17.95 4.84 2.81 2.81 2.81 4.84 14.45 14.45							
	Interoffice Transport - Dedicated - DS1 combination - Per Mile Per Month interoffice Transport - Dedicated - DS1 combination - Facility Termination Per Month 1/0 Channel System in combination Per Month 1/0 Channel System in combination Per Month 1/0 Channel System in combination - per month (2.4-64kbs) Additional 4-Wire 64kbps Digital Grade Loop in same DS1 Interoffice Transport Combination - Zone 1 Additional 4-Wire 64kbps Digital Grade Loop in same DS1 Interoffice Transport Combination - Zone 2 Additional 4-Wire 64kbps Digital Grade Loop in same DS1 Interoffice Transport Combination - Zone 3 Additional 4-Wire 64kbps Digital Grade Loop in same DS1 Interoffice Transport Combination - Zone 3 Additional CU-DP COCI (data) - in combination - per month (2.4-64kbs) UDED 4-WiRE DS1 Digital Loop in Combination - Zone 1 4-Wire DS1 Digital Loop in Combination - Zone 3 Interoffice Transport - Dedicated - DS1 combination - Per Mile Por Month Interoffice Transport - Dedicated - DS1 combination - Facility Termination Per Month UDED 4-WIRE DS1 DigITAL EXTENDED LOOP WITH DEDICAT First DS1Loop in Combination - Zone 1	ED DS1	1 2 3 NTER 1 2 3 NITER 1 1 2 1 1 1 2 1 1 1 1 1 1 1 1 1 1 1 1	UNC1X UNC1X UNCDX UNCDX UNCDX UNCDX UNCDX UNCDX UNCDX UNCDX UNC1X	1L5XX U1TF1 MO1 1D1DD UDL64 UDL64 UDL64 UDL64 UDL64 UDL64 USLXX USLXX USLXX USLXX USLXX USLXX USLXX USLXX	0.1856 88.44 146.77 2.10 22.20 31.56 55.99 2.10 70.74 100.54 178.39 0.1856 88.44	174.46 51.83 10.07 127.59 127.59 10.07 217.75 217.75 217.75 174.46	122.46 10.75 8.77 60.54 60.54 60.54 8.77 121.62 121.62 121.62	45.61 6.71 42.79 42.79 42.79 6.71 51.44 51.44 51.44 51.44	17.95 4.84 2.81 2.81 4.84 14.45 14.45 17.95							
	Interoffice Transport - Dedicated - DS1 combination - Per Mile Per Month Interoffice Transport - Dedicated - DS1 combination - Facility Termination Per Month I/O Channel System in combination Per Month OCU-DP COCI (data) - in combination - per month (2.4-64kbs) Additional 4-Wire 64kbps Digital Grade Loop in same DS1 Interoffice Transport Combination - Zone 1 Additional 4-Wire 64kbps Digital Grade Loop in same DS1 Interoffice Transport Combination - Zone 2 Additional 4-Wire 64kbps Digital Grade Loop in same DS1 Interoffice Transport Combination - Zone 3 Additional 4-Wire 64kbps Digital Grade Loop in same DS1 Interoffice Transport Combination - Zone 3 Additional OCU-DP COCI (data) - in combination - per month (2.4-64kbs) NDED 4-WIRE DS1 Digital Loop in Combination - Zone 1 4-Wire DS1 Digital Loop in Combination - Zone 3 Interoffice Transport - Dedicated - DS1 combination - Per Mile Por Month Interoffice Transport - Dedicated - DS1 combination - Facility Termination Per Month NDED 4-WIRE DS1 DigITAL EXTENDED LOOP WITH DEDICAT First DS1Loop in Combination - Zone 1	ED DS1	1 2 3 NYTER 1 2 3 NYTER 1 1 2 2 3 NYTER 1 1 2 2 3 NYTER 1 1 2 1 2 1 2 1 2 1 2 1 2 1 2 1 2 1 2	UNC1X UNC1X UNCDX UNCDX UNCDX UNCDX UNCDX UNCDX UNCDX UNCDX UNC1X	1L5XX U1TF1 MQ1 1D1DD UDL64 UDL64 UDL64 1D1DD RT USLXX USLXX USLXX USLXX USLXX USLXX USLXX USLXX USLXX USLXX USLXX USLXX USLXX USLXX USLXX USLXX	0.1856 88.44 146.77 2.10 22.20 31.56 55.99 2.10 70.74 100.54 178.39 0.1856 88.44 70.74 100.54	174.46 51.83 10.07 127.59 127.59 127.59 217.75 217.75 217.75 217.75	122.46 10.75 8.77 60.54 60.54 60.54 8.77 121.62 121.62 121.62	45.61 6.71 42.79 42.79 42.79 6.71 51.44 51.44 51.44 51.44	17.95 4.84 2.81 2.81 4.84 14.45 14.45 17.95 14.45							
	Interoffice Transport - Dedicated - DS1 combination - Per Mile Per Month interoffice Transport - Dedicated - DS1 combination - Facility Termination Per Month 1/0 Channel System in combination Per Month 1/0 Channel System in combination Per Month 1/0 Channel System in combination - per month (2.4-64kbs) Additional 4-Wire 64kbps Digital Grade Loop in same DS1 Interoffice Transport Combination - Zone 1 Additional 4-Wire 64kbps Digital Grade Loop in same DS1 Interoffice Transport Combination - Zone 2 Additional 4-Wire 64kbps Digital Grade Loop in same DS1 Interoffice Transport Combination - Zone 3 Additional 4-Wire 64kbps Digital Grade Loop in same DS1 Interoffice Transport Combination - Zone 3 Additional CU-DP COCI (data) - in combination - per month (2.4-64kbs) UDED 4-WiRE DS1 Digital Loop in Combination - Zone 1 4-Wire DS1 Digital Loop in Combination - Zone 3 Interoffice Transport - Dedicated - DS1 combination - Per Mile Por Month Interoffice Transport - Dedicated - DS1 combination - Facility Termination Per Month UDED 4-WIRE DS1 DigITAL EXTENDED LOOP WITH DEDICAT First DS1Loop in Combination - Zone 1	ED DS1	1 2 3 NTER 1 2 3 NITER 1 1 2 1 1 1 2 1 1 1 1 1 1 1 1 1 1 1 1	UNC1X UNC1X UNCDX UNCDX UNCDX UNCDX UNCDX UNCDX UNCDX UNCDX UNC1X	1L5XX U1TF1 MO1 1D1DD UDL64 UDL64 UDL64 UDL64 UDL64 UDL64 USLXX USLXX USLXX USLXX USLXX USLXX USLXX USLXX	0.1856 88.44 146.77 2.10 22.20 31.56 55.99 2.10 70.74 100.54 178.39 0.1856 88.44	174.46 51.83 10.07 127.59 127.59 10.07 217.75 217.75 217.75 174.46	122.46 10.75 8.77 60.54 60.54 60.54 8.77 121.62 121.62 121.62	45.61 6.71 42.79 42.79 42.79 6.71 51.44 51.44 51.44 51.44	17.95 4.84 2.81 2.81 4.84 14.45 14.45 17.95							

- J.10 LL	ED NETWORK ELEMENTS - Florida	T		γ	т								Attachment: 2				1
GORY	RATE ELEMENTS	Interim	Zone	BCS	usoc			RATES(\$)				Svc Order Submitted Manually per LSR	Incremental Charge - Manual Svc Order vs. Electronic- 1st	Incremental Charge - Manual Svc Order vs. Electronic- Add'I	Incremental Charge - Manual Svc Order vs. Electronic- Disc 1st	Incremental Charge - Manual Svc Order vs. Electronic- Disc Add'l	
						Rec	Nonrec	urring	Nonrecurring	Disconnect			OSS	Rates(\$)			+
↓						Nec .	First	Add'l	First	Add'l	SOMEC	SOMAN	SOMAN	SOMAN	SOMAN	SOMAN	+
1	Interoffice Transport - Dedicated - DS3 - Facility Termination per				1												T
		 		UNC3X	U1TF3	1,071.00	314.45	130.88	38.60	18.23	l						1
	3/1Channel System in combination per month DS1 COCI in combination per month			UNC3X	MQ3	211.19	115.60	59.93	5.45	0.00							T
	Additional DS1Loop in DS3 Interoffice Transport Combination -	 	-	UNC1X	UC1D1	13.76	10.07	7.08	0.00	0.00							T
	Zone 1		1 .	UNC1X	USLXX	70.74	0										Т
	Additional DS1Loop in DS3 Interoffice Transport Combination -			ONCIA	USLAX	70.74	217.75	121.62	51.44	14.45							Ţ
!	Zone 2	l	2	UNC1X	USLXX	100.54	217.75	121.62	51.44								1
	Additional DS1Loop in DS3 Interoffice Transport Combination -				U U L	700.54	217.73	121,02	31.44	14.45							+
	Zone 3	1	3	UNCIX	USLXX	178.39	217.75	121.62	51.44	14.45	}						
	Additoinal DS1 COCI in combination per month			UNC1X	UC1D1	13.76	10.07	7.08	0.00	0.00							+
EXTE	NDED 2-WIRE VOICE GRADE EXTENDED LOOP/2 WIRE VOICE	GRADE								3.00							+
	2-WireVG Loop in combination - Zone 1	<u> </u>		UNCVX	UEAL2	12.24	127.59	60.54	42.79	2.81	l						+
	2-WireVG Loop in combination - Zone 2	 	2	UNCVX	UEAL2	17.40	127.59	60.54	42.79	2.81							1
	2-WireVG Loop in combination - Zone 3	ļ	3	UNCVX	UEAL2	30.87	127.59	60.54	42.79	2.81							Ι
	Interoffice Transport - 2-wire VG - Dedicated- Per Mile Per Month	1		UNCVX	11.500	6 000	Ī										Γ
	Interoffice Transport - 2-wire VG - Dedicated - Facility Termination	 		DIVCVX	1L5XX	0.0091											1
	per month	1	1	UNCVX	U1TV2	25.32	94.70	50.50	50.0		ŀ						1
EXTER	NDED 4-WIRE VOICE GRADE EXTENDED LOOP/ 4 WIRE VOICE	GRADE	INTER	POFFICE TRANSPO	PT PT	25.32	94.70	52.59	50.49	21.53							1
	4-WireVG Loop in combination - Zone 1	- Grande	1	UNCVX	UEAL4	18.89	127.59	60.54	42.79	201							1
	4-WireVG Loop in combination - Zone 2	 	2	UNCVX	UEAL4	26.84	127.59	60.54	42.79	2.81	-					·	1
	4-WireVG Loop in combination - Zone 3		3	UNCVX	UEAL4	47.62	127.59	60.54	42.79	2.81							+
			<u> </u>	0.101.1	102.7.0.7	47.02	127.33	60.54	42.79	2.01							╀
	Interoffice Transport - 4-wire VG - Dedicated - Per Mile Per Month			UNCVX	1L5XX	0.0091	- 1										
	Interoffice Transport - 4-wire VG - Dedicated - Facility				1								 				╁
	Termination per month			UNCVX	U1TV4	22.58	94.70	52.59	50.49	21.53							1
EXTE	NDED DS3 DIGITAL EXTENDED LOOP WITH DEDICATED DS3	INTERO	FFICE	TRANSPORT													+
	DS3 Local Loop in combination - per mile per month			UNC3X	1L5ND	10.92											+
					1												+
	DS3 Local Loop in combination - Facility Termination per month			UNC3X	UE3PX	386.88	249.97	162.05	67.10	26.82							1
	Interoffice Transport - Dedicated - DS3 - Per Mile per month		<u> </u>	UNC3X	1L5XX	3.87											T
	Interoffice Transport - Dedicated - DS3 combination - Facility Termination per month	l	[1		- 1			-							Τ
CYTER	NDED STS-1 DIGITAL EXTENDED LOOP WITH DEDICATED ST	0.4.15/7		UNC3X	U1TF3	1,071.00	314,45	130.88	38.60	18.23							
EATE	STS-1 Local Lolp in combination - per mile per month	5-1 INT	CHOFF	UNCSX	1L5ND	10.00											\perp
	GTG-1 Cocal colp in comolination - per mine per month		·	UNCSX	TLSNU	10.92											1
	STS-1 Local Loop in combination - Facility Termination per month			UNCSX	UDLS1	426.60	249.97	460.05	67.40	00.00							1
	Interoffice Transport - Dedicated - STS-1 combination - per mile		 	01100X	UDLUI	+20.00	249.97	162.05	67.10	26.82							+
	per month	1		uncsx	1L5XX	3.87							l				1
	Interoffice Transport - Dedicated - STS-1 combination - Facility	T			1.50///	5.6/								- 			+
	Termination per month]		UNCSX	UITES	1,056.00	314.45	130.88	38.60	18.23							1
EXTE	NDED 2-WIRE ISDN EXTENDED LOOP WITH DS1 INTEROFFICE	TRANS								.0.20						~	+
	First 2-Wire ISDN Loop in Combination - Zone 1			UNCNX	U1L2X	19.28	127.59	60.60	42.79	2.81							+
	First 2-Wire ISDN Loop in Combination - Zone 2			UNCNX	U1L2X	27.40	127.59	60.60	42.79	2,81							1
	First 2-Wire ISDN Loop in Combination - Zone 3	ļ	3	UNCNX	U1L2X	48.62	127.59	60.60	42.79	2.81							T
	Interoffice Transport - Dedicated - DS1 combination - per mile per]		3	1												Г
	month	<u> </u>		UNC1X *	1L5XX	0.1856											L
1	Interoffice Transport - Dedicated - DS1 combination - Facility Termination per month	1		LINICAY	1,,,,,,,,,,,,,,,,,,,,,,,,,,,,,,,,,,,,,,												1
	1/0 Channel System in combination - per month			UNC1X	U1TF1	88.44	174.46	122.46	45.61	17.95							1
	2-wire ISDN COCI (BRITE) - in combination - per month		 	UNC1X UNCNX	MQ1 UC1CA	146.77 3.66	51.83	10.75									1
	Additional 2-wire ISDN Loop in same DS1Interoffice Transport			0.10IVA	JUDIUM	3.00	12.16	8,77	6.71	4.84							+
	Combination - Zone 1		1	UNCNX	U1L2X	19.28	127.59	60.60	42.79	2.81				'			
	Additional 2-wire ISDN Loop in same DS1Interoffice Transport				1-1-1-1	10.20	121.33	170.00	42.73	2.81							+-
L	Combination - Zone 2	l	2	UNCNX	U1L2X	27.40	127.59	60.60	42.79	2.81			1	- 1			1
	Additional 2-wire ISDN Loop in same DS1Interoffice Transport	[55.1.0		2.01							+
	Combination - Zone 3	L	3	UNCNX	U1L2X	48.62	127.59	60.60	42.79	2.81							1
_							***					*****					t
ļ	Additional 2-wire ISDN COCI (BRITE) - in combination- per month	L	L	UNCNX	UCtCA	3.66	12.16	8.77	6.71	4.84							
EXTE	NDED 4-WIRE DS1 DIGITAL EXTENDED LOOP WITH DEDICAT	ED STS															T
	First DS1 Loop Combination - Zone 1			UNC1X	USLXX	70.74	217.75	121.62	51.44	14.45							T
1	First DS1 Loop Combination - Zone 2		2	UNC1X	USLXX	100.54	217.75	121.62	51,44	14,45							
+	First DS1 Loop Combination - Zone 3			UNC1X	USLXX	178.39	217.75	121.62	51.44	14,45							

	D NETWORK ELEMENTS - Florida	γ											Attachment: 2	Exh. A		J
EGORY	RATE ELEMENTS	Interim	Zone	BCS	USOC		Nonre	RATES(\$)	Nonrecurring	Disconnect	Svc Order Submitted Elec per LSR	Svc Order Submitted Manually per LSR	Incremental Charge - Manual Svc Order vs. Electronic- 1st	Incremental Charge - Manual Svc Order vs. Electronic- Add'i	Incremental Charge - Manual Syc Order vs. Electronic- Disc 1st	Charge -
	Interesting Transport Dadies at STO	1				Rec	First	Add'l	First	Add'I	SOMEC	SOMAN	SOMAN	Rates(\$) SOMAN	SOMAN	
	Interoffice Transport - Dedicated - STS-1 combination - Per Mile Per Month										COMEC	JONAN	SOMAN	SOWAN	SUMAN	SOMAN
	Interoffice Transport - Dedicated - STS-1 combination - Facility			UNCSX	1L5XX	3.87							1			1
-	Termination per month			UNCSX											· · · · · · · · · · · · · · · · · · ·	
	3/1 Channel System in combination per month			UNCSX	MQ3	1,056.00	314.45	130.88	38.60	18.23						1
	DS1 COCI in combination per month	 		UNC1X	UC1D1	211.19	115,60 10.07	59.93	5.45	0.00						
1	Additional DS1Loop in the same STS-1 Interoffice Transport				- CO1D1	15.76	10.07	7.08	0.00	0.00						
	Combination - Zone 1		1	UNC1X	USLXX	70.74	217.75	121.62	51.44							
	Additional DS1Loop in the same STS-1 Interoffice Transport						217.73	121.02	31.44	14.45						
	Combination - Zone 2		_ 2	UNC1X	USLXX	100.54	217.75	121.62	51.44	14,45						
	Additional DS1Loop in the same STS-1 Interoffice Transport Combination - Zone 3								VI.11	14.45						
	DS1 COCI in combination per month			UNC1X	USLXX	178.39	217.75	121.62	51.44	14.45		ļ				
EXTEN	DED 4-WIRE 56 KBPS DIGITAL EXTENDED LOOP WITH 56 KB	DO 11/7		UNC1X	UC1D1	13.76	10.07	7.08	0.00	0.00						
	4-wire 56 kbps Local Loop in combination - Zone 1	PSINTE														
	4-wire 56 kbps Local Loop in combination - Zone 2	 		UNCDX	UDL56	22.20	127.59	60.54	42.79	2.81						
	4-wire 56 kbps Local Loop in combination - Zone 3			UNCDX	UDL56	31.56	127.59	60.54	42.79	2.81						
	Interoffice Transport - Dedicated - 4-wire 56 kbps combination -	 		UNOUA	UDL56	55.99	127.59	60.54	42.79	2.81						
	Per Mile per month			UNCDX	1L5XX	0.0091		i								
	Interoffice Transport - Dedicated - 4-wire 56 kbps combination -			JJDA	1153^^	0.0091	I									
1 1	Facility Termination per month			UNCDX	U1TD5	18.44	94.70	52.59			ļ					
EXTEN	DED 4-WIRE 64 KBPS DIGITAL EXTENDED LOOP WITH 64 KB	PS INTE	ROFFI	CE TRANSPORT	01103	10.44	94.70	52.59	50.49	21.53						
	4-wire 64 kbps Lcoal Loop in Combination - Zone 1			UNCDX	UDL64	22.20	127.59	60.54	42.79	2.81						
	4-wire 64 kbps Lcoal Loop in Combination - Zone 2		2	UNCDX	UDL64	31.56	127.59	60.54	42.79	2.81						
	4-wire 64 kbps Lcoal Loop in Combination - Zone 3		3	UNCDX	UDL64	55.99	127.59	60.54	42.79	2.81						
- 1 - 1	Interoffice Transport - Dedicated - 4-wire 64 kbps combination -							00.01	72.10	2.01						
	Per Mile per month			UNCDX	1L5XX	0.0091	ı		i		i		ŀ			
	Interoffice Transport - Dedicated - 4-wire 64 kbps combination -															
EYTEN	Facility Termination per month DED 2-WIRE VOICE GRADE LOOP WITH DS1 INTEROFFICE TR			UNCDX	U1TD6	18.44	94.70	52.59	50.49	21.53			i			
CATEN	First 2-wire VG Loop (SL2) in Combination - Zone 1	RANSPO														
	First 2-wire VG Loop (SL2) in Combination - Zone 2			UNCVX	UEAL2	12.24	127.59	60.54	42.79	2.81						·
	First 2-wire VG Loop (SL2) in Combination - Zone 3			UNCVX	UEAL2	17,40	127.59	60.54	42.79	2.81						
	First Interoffice Transport - Dedicated - DS1 combination - Per		3	UNCVX	UEAL2	30.87	127.59	60.54	42.79	2.81						
	Mile	- 1	1	UNC1X	1L5XX	0.4050		ŀ	l							
	First Interoffice Transport - Dedicated - DS1 combination - Facility			DINCIA	ILSAX	0.1856										
	Termination per month		- 1	JNC1X	UITFI	88.44	174,46	122.46				1				
	Per each DS1 Channelization System Per Month			JNC1X	MQ1	146.77	51.83	10.75	45.61	17.95						
	Per each Voice Grade COCI - Per Month per month			JNCVX	1D1VG	1.38	12.16	8.77	6.71	4.84						
	3/1 Channel System in combination per month		1	JNC3X	MQ3	211.19	115.60	59.93	5,45	0.00						
	Per each DS1 COCI in combination per month			JNC1X	UC1D1	13.76	10.07	7.08	0.00	0.00						
	Each Additional 2-Wire VG Loop(SL 2) in the same DS1								0.00	0.00						
	nteroffice Transport Combination - Zone 1		1 (JNCVX	UEAL2	12.24	127.59	60.54	42.79	2.81	1		1			
	Each Additional 2-Wire VG Loop(SL2) in the same DS1 nteroffice Transport Combination - Zone 2	- 1														
 	ach Additional 2-Mire VG Loop/CLOV - 45-		2 1	JNCVX	UEAL2	17.40	127.59	60.54	42.79	2.81		-	1			
	Each Additional 2-Wire VG Loop(SL2) in the same DS1 Interoffice Fransport Combination - Zone 3		_	NIGHAY (1	1										
1	Each Additional Voice Grade COCI in combination - per month			JNCVX	UEAL2	30.87	127.59	60.54	42.79	2.81			J			
	Each Additional DS1 Interoffice Channel per mile in same 3/1			NCAX .	1D1VG	1.38	12.16	8.77	6.71	4.84			——————————————————————————————————————			
/	Channel System per month		١.	JNC1X	1L5XX		T									
	Each Additional DS1 Interoffice Channel Facility Termination in			NIOIX	TILDAX	0.1856							1			
	ame 3/1 Channel System per month	- 1	١,	JNC1X	U1TF1	88.44	17	400 .5					7			
E	ach Additional DS1 COCI combination per month		1	MC1V	UCIDI	13.76	174.46	122,46	45.61	17.95						
EXTEND	ED 4-WIRE VOICE GRADE LOOP WITH DEDICATED DS1 INTE	ROFFIC	ÉTRA	NSPORT w/ 3/1 M	ux I	19.70	10.07	7.08	0.00	0.00						
_	rirst 4-Wire Analog Voice Grade Local Loop in Combination -				T											
	Zone 1		1 (JNCVX	UEAL4	18.89	127.59	60.54	42.79	2.81		l	,	1		
1 15	irst 4-Wire Analog Voice Grade Local Loop in Combination -							55.54	42.73	4,01						
- 2	one 2		2 (JNCVX	UEAL4	26.84	127.59	60.54	42.79	2.81			1			
	First 4-Wire Analog Voice Grade Local Loop in Combination -	ſ								2.01				 +-		
			3 L	JNCVX	UEAL4	47.62	127.59	60.54	42.79	2.81	- 1	İ			1	ı
1 1.	irst Interoffice Transport - Dedicated - DS1_combination - Per // Ide Per Month	- 1			T										+	
	AND LOUIS MOUTHIE	i i	I L	JNC1X	1L5XX	0.1856			1				1		- 1	ŀ
	irst Interoffice Transport - Dedicated - DS1 - Facility Termination															

,		T	T	1	т								Attachment: 2	Exh. A		1
TEGORY	RATE ELEMENTS	Interim	Zone	BCS	USOC		Nonre	RATES(\$)	Nonrecurring	Disconnect		Svc Order Submitted Manually per LSR	Incremental Charge - Manual Svc Order vs. Electronic- 1st	Incremental Charge - Manual Svo Order vs. Electronic- Add'l	Incremental Charge - Manual Svc Order vs. Electronic- Disc 1st	Charge -
$-\!\!+\!\!-\!\!\!-\!\!\!-$	Parah 4/0 Cl					Rec	First	Add'l	First	Add'I	SOMEC	SOMAN	oss	Rates(\$)		
	Per each 1/0 Channel System in combination Per Month	L		UNC1X	MQ1	146.77	51.83	10.75	7 #31	Addi	SOMEC	SUMAN	SOMAN	SOMAN	SOMAN	SOMAN
	Per each Voice Grade COCI in combination - per month			UNCVX	1D1VG	1.38	12.16	8.77	6.71	4.84						
	3/1 Channel System in combination per month Per each DS1 COCI in combination per month		<u> </u>	UNC3X	MQ3	211.19	115.60	59.93	5.45	0.00						
	Additional 4-Wire Analog Voice Grade Loop in same DS1			UNC1X	UC1D1	13.76	10.07	7.08	0.00	0.00					·	
	Interoffice Transport Combination - Zone 1		l						0.00	0.00						
	Additional 4-Wire Analog Voice Grade Loop in same DS1		1-1-	UNCVX	UEAL4	18.89	127.59	60.54	42.79	2.81	1 :		l	i		i
	Interoffice Transport Combination - Zone 2	ì	2							2.07						
	Additional 4-Wire Analog Voice Grade Loop in same DS1		-2	UNCVX	UEAL4	26.84	127.59	60.54	42.79	2.81		İ	1	İ		
- 1 - 1	Interoffice Transport Combination - Zone 3		3	UNCVX			·									
	Each Additional DS1 Interoffice Channel per mile in same 3/1	 		UNCVX	UEAL4	47.62	127.59	60.54	42.79	2.81				1		
	Channel System per month		1	UNC1X												
	Each Additional DS1 Interoffice Channel Facility Termination in		 	UNCIX	1L5XX	0.1856						- 1	i			
	same 3/1 Channel System per month			UNC1X	U1TF1											
1 1	Additional Voice Grade COCL, in combination, nor month		—~·-	LINION		88.44	174.46	122.46	45.61	17.95						
EXTEND	DED 4-WIRE 56 KBPS DIGITAL LOOP WITH DEDICATED DS1.	NTERO	FFICE	TRANSPORT W/3/1	MILY	1.38	12.16	8.77	6.71	4.84						
1 1	First 4-Wire 56Kbps Digital Grade Local Loop in Combination -			THE TOT CITY WY OF	1											
	Zone 1		1	UNCDX	UDL56	22.20	127.59	60.54	42.79							
	First 4-Wire 56Kbps Digital Grade Local Loop in Combination -				177000	2120	127.55	50.54	42.79	2.81						
	Zone 2	L	_2	UNCDX	UDL56	31.56	127.59	60.54	42.79	2.04	1	i	i i	1		
	First 4-Wire 56Kbps Digital Grade Local Loop in Combination -					01.00	127.00	00.54	42.79	2.81						
	Zone 3		3	UNCDX	UDL56	55.99	127.59	60.54	42.79	2.81		l				-
l i'	First Interoffice Transport - Dedicated - DS1 combination - Per							00.54	42.73	2.01						
	Mile Per Month			UNC1X	1L5XX	0.1856			ì	ļ		l l		1	1	
-	First Interoffice Transport - Dedicated - DS1 - combination Facility															
	Termination Per Month			UNC1X	U1TF1	88.44	174.46	122.46	45.61	17.95		1		1	-	
	Per each 1/0 Channel System in combination Per Month			UNC1X	MQ1	146,77	51.83	10.75		.,,,,,,,,						
 ;	Per each OCU-DP COCI (data) COCI per month (2.4-64kbs) 3/1 Channel System in combination per month			UNÇDX	1D1DD	2.10	10.07	8.77	6.71	4.84						
- 1	Per each DS1 COCI in combination per month			UNC3X	MQ3	211.19	115.60	59.93	5.45	0.00						
	Additional 4-Wire 56Kbps Digital Grade Loop in same DS1			UNC1X	UC1D1	13.76	10.07	7.08	0.00	0.00						
1 1	nteroffice Transport Combination - Zone 1			LINGSY	l											
1	Additional 4-Wire 56Kbps Digital Grade Loop in same DS1			UNCDX	UDL56	22.20	127.59	60.54	42.79	2.81		- 1				
	nteroffice Transport Combination - Zone 2	l	2	UNCDX	1151.50											
1	Additional 4-Wire 56Kbps Digital Grade Loop in same DS1			ONCDA	UDL56	31.56	127.59	60.54	42.79	2.81						
1	nteroffice Transport Combination - Zone 3		3	UNCDX	UDL56											
1 1			<u> </u>	ONODA	ODES	55.99	127.59	60.54	42.79	2.81					- 1	ļ
	OCU-DP COCI (data) COCI in combination per month (2.4-64kbs)	i		UNCDX	1D1DD	2.10	40.07				1					
F	Each Additional DS1 Interoffice Channel per mile in same 3/1			OHODA	10100	2.10	10.07	8.77	6.71	4.84						,
	Channel System per month		- 1	UNC1X	1L5XX	0.1856	ł	i	i i			1				
E	ach Additional DS1 Interoffice Channel Facility Termination in				TICSAA	0.1656										
s	same 3/1 Channel System per month	- 1		UNC1X	U1TF1	88,44	174.46	122.46	45.04		ŀ		1			
E	ach Additional DS1 COCI in the same 3/1 channel system					00.44	174.46	122.46	45.61	17.95						
c	ombination per month	1	- 1	UNC1X	UC1D1	13.76	10.07	7.08	0.00		- 1	ł	ļ			
EXTEND	ED 4-WIRE 64 KBPS DIGITAL LOOP WITH DEDICATED DS1 IF	TEROF	FICE T	RANSPORT w/ 3/1	MUX	10.70	10.07	7.00	0.00	0.00						
-	rrst 4-Wire 64Kbps Digital Grade Loop in a DS1 Interoffice															
	ransport Combination - Zone 1		1	UNCDX 3	UDL64	22.20	127.59	60.54	42.79	2.04	- 1	ľ	1	1	ľ	1
1 15	irst 4-Wire 64Kbps Digital Grade Loop in a DS1 Interoffice						127.55	00.54	42.73	2.81						
I	ransport Combination - Zone 2		2	UNCDX	UDL64	31.56	127.59	60.54	42.79	2.81		1			ŀ	
	irst 4-Wire 64Kbps Digital Grade Loop in a DS1 Interoffice							00.04	42.73	2.01						
	ransport Combination - Zone 3		3	UNCDX	UDL64	55.99	127.59	60.54	42.79	2.81						
	irst Interoffice Transport - Dedicated - DS1 combination - Per file Per Month	i	- 1							2.01						
				UNCIX	1L5XX	0.1856		1	1					ļ		
	irst Interoffice Transport - Dedicated - DS1 combination - Facility ermination Per Month		I.		[T	T										
	er each Channel System 1/0 in combination Per Month		!	UNC1X	U1TF1	88.44	174.46	122,46	45.61	17.95	İ			1		1
P	er each OCU-DP COCI (data) in combination - per month (2.4-			JNC1X	MQ1	146.77	51.83	10.75								
6	4kbs)		I.	MODY			T									
	/1 Channel System in combination per month			JNCDX	1D1DD	2.10	10.07	8.77	6.71	4.84		1	į		[1
P	er each DS1 COCI in combination per month				MQ3	211.19	115.60	59,93	5.45	0.00						
I IA	dditional 4-Wire 64Kbps Digital Grade Loop in same DS1			JINOIX	UC1D1	13.76	10.07	7.08	0.00	0.00						
l lir	nteroffice Transport Combination - Zone 1	- 1	. l.	JNCDX	lupi sa											
	dditional 4-Wire 64Kbps Digital Grade Loop in same DS1			JINCUX	UDL64	22.20	127.59	60.54	42.79	2.81			İ	i	ľ	[
TA.	dditional 4-Wire 64Kbps Digital Grade Loop in same DC1															

DUNDLE	D NETWORK ELEMENTS - Florida	1			η						0.0		Attachment: 2				+
EGORY	RATE ELEMENTS	Interim	Zone	BCS	usoc			RATES(\$)			Svc Order Submitted Elec per LSR	Svc Order Submitted Manually per LSR	Incremental Charge - Manual Svc Order vs. Electronic- 1st	Incremental Charge - Manual Svc Order vs. Electronic- Add'l	incremental Charge - Manual Svc Order vs. Electronic- Disc 1st	Incremental Charge - Manual Svc Order vs. Electronic- Disc Add'l	
		1				5	Nonrec	urring	Nonrecurring I	Disconnect		L	OSS	Rates(\$)			+
					 	Rec	First	Add'I	First	Add't	SOMEC	SOMAN	SOMAN	SOMAN	SOMAN	SOMAN	+
	Additional 4-Wire 64Kbps Digital Grade Loop in same DS1 Interoffice Transport Combination - Zone 3		3	UNCDX	UDL64	55,99	127.59	60.54	42.79	2.81							T
	Additional OCU-DP COCI (data) - DS1 to DS0 Channel System combination - per month (2.4-64kbs)			UNCDX	1D1DD	2.10	10.07	8.77	6.71	4.84							
	Each Additional DS1 Interoffice Channel per mile in same 3/1 Channel System per month			UNC1X	1L5XX	0.1856											Τ
	Each Additional DS1 Interoffice Channel Facility Termination in same 3/1 Channel System per month			UNC1X	U1TF1	88.44	174.46	122.46	45.61	17.95							Ť
	Each Additional DS1 COCI in the same 3/1 channel system combination per month			UNC1X	UC1D1	13.76	10.07	7.08	0.00	0.00							T
EXTEN	DED 2-WIRE ISDN LOOP WITH DS1 INTEROFFICE TRANSPORT	RT w/ 3/1	MUX		100.01	10.70	10.01	7.00	0.00	0.00							+
	First 2-Wire ISDN Loop in a DS1 Interoffice Combination Transport - Zone 1			UNCNX	U1L2X	19.28	127.59	60.60	42.79	2.81							t
	First 2-Wire ISDN Loop in a DS1 Interoffice Combination Transport - Zone 2		_2	UNCNX	U1L2X	27.40	127.59	60.60	42.79	2.81	·						T
	First 2-Wire ISDN Loop in a DS1 Interoffice Combination Transport - Zone 3		3	UNCNX	U1L2X	48.62	127.59	60.60	42.79	2.81							T
	First Interoffice Transport - Dedicated - DS1 combination - Per Mile per month			UNC1X	1L5XX	0.1856											T
	First Interoffice Transport - Dedicated - DS1 combination - Facility Termination per month			UNC1X	U1TF1	88.44	174.46	122.46	45.61	17.95						····	T
	Per each Channel System 1/0 in combination - per month			UNC1X	MQ1	146.77	51.83	10.75									İ
	Per each 2-wire ISDN COCI (BRITE) in combination - per month			UNCNX	UC1CA	3.66	12.16	8.77	6.71	4.84							\int
	3/1 Channel System in combination per month	↓		UNC3X	MQ3	211.19	115.60	59.93	5.45	0.00							Ţ
	Per each DS1 COCI in combination per month			UNC1X	UC1D1	13.76	10.07	7.08	0.00	0.00							1
	Additional 2-wire ISDN Loop in same DS1Interoffice Transport Combination - Zone 1		1	UNCNX	U1L2X	19.28	127.59	60.60	42.79	2.81							
ļ	Additional 2-wire ISDN Loop in same DS1Interoffice Transport Combination - Zone 2		2	UNCNX	U1L2X	27.40	127.59	60.60	42.79	2.81			.,		····		
ļ	Additional 2-wire ISDN Loop in same DS1Interoffice Transport Combination - Zone 3		3	UNCNX	U1L2X	48.62	127.59	60.60	42.79	2.81							1
	Additional 2-wire ISDN COCI (BRITE) in same 1/0 channel system combination- per month			UNCNX	UC1CA	3.66	12.16	8.77	6.71	4.84							
	Each Additional DS1 Interoffice Channel per mile in same 3/1 Channel System per month			UNC1X	1L5XX	0.1856		**************************************									1
	Each Additional DS1 Interoffice Channel Facility Termination in same 3/1 Channel System per month			UNC1X	U1TF1	88.44	174.46	122.46	45.61	17.95							1
	Each Additional DS1 COCI in the same 3/1 channel system combination per month			UNC1X	UC1D1	13.76	10.07	7.08	0.00	0.00							
EXTEN	DED 4-WIRE DS1 LOOP WITH DEDICATED DS1 INTEROFFICE	TRANS			4												1
	First 4-wire DS1 Digital Local Loop in Combination - Zone 1	1		UNC1X_	USLXX	70.74	217.75	121.62	51.44	14.45		ļ					4
	First 4-wire DS1 Digital Local Loop in Combination - Zone 2			UNC1X	USLXX	100.54 178.39	217.75	121.62	51.44	14.45							+
	First 4-wire DS1 Digital Lcoal Loop in Combination - Zone 3 First Interoffice Transport - Dedicated - DS1 combination - Per Mile Per Month		<u>d</u>	UNC1X UNC1X	USLXX 1L5XX	0.1856	217.75	121.62	51.44	14.45							\dagger
1	First Interoffice Transport - Dedicated - DS1 combination - Facility Termination Per Month			UNC1X	U1TF1	88.44	174.46	122.46	45.61	17.95							+
	3/1 Channel System in combination per month	t	$\neg \neg$	UNC3X	MQ3	211.19	115.60	59.93	5.45	0.00							+
	Per each DS1 COCI combination per month Each Additional DS1 Interoffice Channel per mile in same 3/1			UNC1X	UC1D1	13.76	10.07	7.08	0.00	0.00							#
	Channel System per month Each Additional DS1 Interoffice Channel Facility Termination in			UNC1X	1L5XX	0.1856											1
	Each Additional OS1 COCI in the same 3/1 channel system Each Additional DS1 COCI in the same 3/1 channel system	<u> </u>		UNC1X	U1TF1	88.44	174.46	122.46	45.61	17.95							+
	combination per month			UNC1X	UC1D1	13.76	10.07	7.08	0.00	0.00							\downarrow
	Additional 4-Wire DS1 Digital Local Loop in Combination - Zone 1		1	UNC1X	USLXX	70.74	217.75	121.62	51.44	14.45							\downarrow
	Additional 4-Wire DS1 Digital Local Loop in Combination - Zone 2		2	UNC1X	USLXX	100.54	217.75	121.62	51.44	14.45					· · · · · · · · · · · · · · · · · · ·	w	1
EVTE	Additional 4-Wire DS1 Digital Local Loop in Combination - Zone 3 DED 4-WIRE 56 KBPS DIGITAL EXTENDED LOOP WITH DS01	NTERC		UNC1X_	USLXX	178.39	217.75	121.62	51.44	14.45							1
1EXIEN	IDED 4-WIRE 30 KBPS DIGITAL EXTENDED LOOP WITH DSUI	IN I EMOR	TICE	HANSPURI	1						3						- 1

No. Column Section Column Col	NEONDE	D NETWORK ELEMENTS - Florida												Attachment: 2	Exh. A			1.
Part April Part Part April Part April Part April Part April Part Part April Part April Part Part April Part P	EGORY	RATE ELEMENTS	Interim	Zone	всѕ	usoc		Naprae				Submitted Elec	Submitted Manually	Charge - Manual Svc Order vs. Electronic- 1st	Charge - Manual Svc Order vs. Electronic- Add'I	Charge - Manual Svc Order vs. Electronic-	Charge - Manual Svc Order vs. Electronic-	
Pill Latan is large Local Loop Processing Process 7 (BECK) 75.65 75.75 75.15 Pill Latan is large Local Loop Process 7 (BECK) 75.55 75.75 75.15 Pill Latan is large Local Loop Process 7 (BECK) 75.55 75.75 75.15 Pill Latan is Latan I Loop Process 7 (BECK) 75.55 75.75 75.15 Pill Latan I Loop Process 7 (BECK) 7 7 7 7 7 7 7 7 7				 		 	Rec					SOMEC	SOMAN			FOMAN	COMANI	+-
MCDIC 1.00		First 4-wire 56 kbps Local Loop in combination - Zone 2		2	UNCDX	UDL56	31.56					JOINEC	SOMAN	JOWAN	SUMAN	SOWAN	SOWAIN	+
Mint Among Side Registros Continues														-				+-
Persistant of light National's Tringent - Declarate Florings 1920							1			- ILIT								+-
Terrends ye work					UNCDX	1L5XX	0.0091	_		,			1	}	1			1
Part Sept 10 Part	1		i			1												T
First demin for light in Cold dependent and control (1900) 1	EVYE	Termination per month			UNCDX	U1TD5	18.44	94.70	52.59	50.49	21.53							L
Pine 4-wine Childy County and Street County County (1997) 2 2 2 2 2 2 2 2 2	EXIE	First 4-wire 64 kbps Local Loop in combination. Zong 1	VIERO			Libica												I
First 6-wine to degree Local Young in commitment of 2007 2007		First 4-wire 64 kbps Local Loop in combination - Zone 2																4
Pire II where its Sapes transport - Decidation - Feet Year Pire II where its Sapes transport - Decidation - Feet Year Pire II where its Sapes transport - Decidation - Feeting			ļ														ļ	1-
Pict Name Pict Age Pict Name Pict Age Pict Name Pict Age Pict Name Pict Age Pict Name Pict Age Pict Name Pict Age Pict Name Pict Age Pict Name				<u> </u>	OHODA	OCCU-	33.33	127.35	60.54	42.19								+-
Pinck desire of Algor Indepotincs Transport - Devicated - Facility Decided - Facility D					UNCDX	1L5XX	0.0091							i l	1			-
Termination page month		First 4-wire 64 kbps Interoffice Transport - Dedicated - Facility																+
When used as a part of a correctly continued positive, the non-excurring strategy and part of a correctly continued positive, shorted particles and the strategy and the strat		Termination per month			UNCOX	U1TD6	18.44	94.70	52.59	50.49	21.53							
When used the collected returned features is all States, the non-recurring thereted apply and the Sortich Ass Charge does not																		+
Color Charmer Capability Franced France Option - per DS1	When	used as a part of a currently combined facility, the non-recurring	charges	do not	apply, but a Switch	As is charge	does apply.									_		T
Clear Channel Capability Extended Frame Option - per DS1 UVFD1, UCDD MCTX CODEF 0.00	Wnen	used as ordinarily combined network elements in All States, the r	ion-recu	irring c	harges apply and the	Switch As Is	S Charge does no	ot.						·				I
Color Charred Capability Extended Prame Option - per DS1			large															1
Clear Charmed Capability Control Capability C	Option	arreatures & Functions.			LITE	 	 											+
Clear Charried Capability Steps Pramichydon.per 051 UTTO, UDDI UNION, COOSE 0.00	1	Clear Channel Capability Extended Frame Ontion - per DS1	1	1		CCOFE	1	أمم	0.00	ا مما	0.00	}						
Clear Charrod Capability (Signer Frame/Clinton - per OS1 U.DD) LINICIX CCOSF 0.00 0						OOOL.	† -	0.00	0.00	0.00	0.00							┿
Clear Charmed Capability (SPESP) Option - Subsequent Activity - per 053 UNITS UDDS UNITS U		Clear Channel Capability Super FrameOption - per DS1	1			CCOSF] [0.00	0.00	0.00	0.00							1
Deptition Dept		Clear Channel Capability (SF/ESF) Option - Subsequent Activity -								- 0.00	5.00						~	+
Cut Parry Option - Subsequent Activity - per DS3			1			NRCCC		184.92	23.82	2.07	0.80			[ļ			ļ
New York Chick Col. New York Chick Col. New York Chick Col. New York Chick Col. New York Chick Col. New York Chick Col. New York Chick Col. New York Chick Col. New York Chick Col. New York Chick Col. New York Chick Col. New York Chick Col. New York Chick C			1															+
Wholesale to LINE, Switch As is Conversion Clurge		C-bit Parity Option - Subsequent Activity - per DS3	i			NRCC3		219.09	7.67	0.773	0.00				[
Whoksale to URLS, Switch As is Conversion Charge UNCSX U				l														Т
Urburdied Misc Rale Element, SNE SAI, Single Network Element Urbur, Urbur, Urbur, Switch As Is Non-recurring Charge, per circuit (LSR) Urburdied Misc Rale Element, SNE SAI, Single Network Element Urbur, U		Wholesala to UNIS Switch As is Commission Of																1
Unburded Misc Rate Element, SNE SAI, Single Network Element UTTS1, UDF, UB3 URESL 40.28 13.52 Urburded Misc Rate Element, SNE SAI, Single Network Element UTTS1, UDF, UB3 URESL 40.28 13.52 Urburded Misc Rate Element, SNE SAI, Single Network Element UTTS1, UDF, UB3 URESP 64.09 25.64 UTTS1, UDF, UB3 URESP 64.09 25.64 UTTS1, UDF, UB3 URESP 64.09 25.64 UTTS1, UDF, UB3 URESP 64.09 25.64 UTTS1, UDF, UB3 URESP 64.09 25.64 UTTS1, UDF, UB3 URESP 64.09 25.64 UTTS1, UDF, UB3 URESP 64.09 25.64 UTTS1, UDF, UB3 URESP 64.09 25.64 UTTS1, UDF, UB3 URESP 64.09 25.64 UTTS1, UDF, UB3 URESP 64.09 25.64 UTTS1, UDF, UB3 URESP 64.09 25.64 UTTS1, UDF, UB3 URESP CTTS1, UDF, UB3 URS2P UTTS1, UDF, UB3 URS2P UTTS1, UDF, UB3 URS2P UTTS1, UDF, UB3 URS2P UTTS1, UDF, UB3 URS2P UTTS1, UDF, UB3 URS2P UTTS1, UDF, UB3 URS2P UTTS1, UDF, UB3 URS2P UTTS1, UDF, UB3 UR		Wholesale to UNE, Switch-As-is Conversion Charge				UNCCC	 	8.98	8.98	8.98	8.98							+
Switch As Is Non-recurring Charge, per circuit (LSR)	1		Ì			i	1						1					1
Unburstlert Misc Falle Element, SNE SAI, Single Network Element SNE SAI, Single Network Element SNE SAI, Single Network Element SNE SAI, Single Network Element SNE SAI, Single Network Element SNE SNE SAI, Single Network Element SNE SNE SAI, Single Network Element SNE SNE SNE SNE SNE SNE SNE SNE SNE SNE			1.	[İ	i				ı
Urbundled Misc Rate Element, SNE SAI, Single Network Element U1TD1, U1TD3, U1TESP 0.4 0.4 0.4 0.4 0.4 0.4 0.5 0.		Switch As is Normecorning Charge, per circuit (LSR)		<u></u>		UHESL		40.28	13.52					ļ				+
Switch As Is Non-recurring Charge, per cricuit (Spreadsheer) 1 UTS1, UDF, UE3 URESP 64,09 25,64		l						1										1
MULTIPLEXER Interfaces			١.					(\	\ \			1
DS1 to DS0 Channel System per month OCUP P COCI (about - DS1 to DS0 Channel System - per month C2-4644bs) used for a Local Loop UDL ID1DD 2.10 10.07 7.08 UDL ID1DD 2.10 10.07 7.08 UDL ID1DD 2.10	MILIT Y	SWICH AS IS Non-recurring Charge, per circuit (Spreadsheet)		-	U1181, UDF, UE3	URESP		64.09	25.64						ļ		~~ ~ ~	\perp
OCU-OP COCI (data) - DST to DSG Channel System-per month (2.4-64ks) used for connection to a donalized DST Local Channel in the same SWC as collocation UTTUC 1D1VG 1.38 10.07 7.08 0.00	WOLI				LINCIV	1401	146.77	F1 02	10.75									4
C2-4648bs) used for a Local Loop					ONOTA	INICS:	140.77	31.63	10.75									+
COUU-DP COCI (data) - DSI to DSO Charnel System - per month (2.4-64ks), used for convenction to a charnelized DSI Local Charnel in the same SWC as collocation U1TUD 1D1DD 2.10 10.07 7.08 0.00 0.00	- 1		!		upi	10100	2 10	10.07	7.08									1
Ca-4-44ks used for connection to a charmelized DST Local Charmel in the same SWC as collocation Charmel System - per month of a Local Loop Charmel System - per month of a Local Loop Charmel System - per month used for connection to a charmelized DST Local Channel in the same SWC as collocation UITUB UC1CA 3.66 10.07 7.08 0.00						1.5.55	1	10.01										+
2-wire ISDN COCI (BHTF) - DS1 to DS0 Channel System - per month for a Local Loop UDN				1			l i											
Imports for a Local Loop UDN UC1CA 3.66 10.07 7.08					U1TUD	1D100	2.10	10.07	7.08	0.00	0.00							
2-wire ISDN COCI (IBHTE) - DS1 to DS0 Channel System - per month used for connection to a channelized DS1 Local Channel in the same SWC as collocation U1TUB UC1CA 3.66 10.07 7.08 0.00 0.00																		T
month used for connection to a channelized DS1 Local Channel in the same SWC as collocation U1TUB UC1CA 3.66 10.07 7.08 0.00 0.00					UDN	UC1CA	3.66	10.07	7.08									L
The same SWC as collocation	- 1		 	}	1	}	}	i i		1								1
Voice Grade COCI - DS1 to DS0 Channel System - per month UEA 1D1VG 1.38 10.07 7.08					*		1			l			}					
Used for a Local Loop					U1TUB ·	UC1CA	3.66	10.07	7.08	0.00	0.00							1
Voice Grade COCI - DS1 to DS0 Channel System - per month used for connection to a channelized DS1 Local Channel in the same SWC as collocation U1TUC 1D1VG 1.38 10.07 7.08 0.00 0.00	1				LIE A	101110		40.07	7.00									
Used for connection to a channelized DS1 Local Channel in the same SWC as collocation					UEA	10170	1.38	10.07	7.08									+
Same SWC as collocation	- }		1	1		1	1	ì]	,]	}]			
DS3 to DS1 Channel System per month		same SWC as collocation	ľ	1	UITUC	1D1VG	1 38	10.07	7.08	0.00	0.00							ı
STS-1 to DS1 Channel System per month		DS3 to DS1 Channel System per month											 					+
DS1 COCI used with Loop per month		STS-1 to DS1 Channel System per month																+
DS1 COCI (used for connection to a channelized DS1 Local Channel in the same SWC as collocation) per month		DS1 COCI used with Loop per month																+
DS1 COCI used with Interoffice Channel per month		DS1 COCI (used for connection to a channelized DS1 Local												1				T
DS3 Interface Unit (DS1 COCI) used with Local Channel per month ULDD1 UC1D1 13.76 10.07 7.08 0.00 0.00																		\perp
Access to DCS - Customer Reconfiguration (FlexServ) Customer Reconfiguration Establishment 1.63 1.63		DS1 COCI used with Interoffice Channel per month			U1TD1	UC1D1	13.76	10.07	7.08	0.00	0.00							Ţ
Access to DCS - Customer Reconfiguration (FlexServ) Customer Reconfiguration Establishment 1.63 1.63	1		1			l	""											Τ
Customer Reconfiguration Establishment 1.63 1.63					ULDD1	UC1D1	13.76	10.07	7.08	0.00	0.00							1
	Acces					 	1			100			 					+
		DS1 DSC Termination with DS0 Switching	 			 	27.39	32.89	23.58	1.63	12.77						L	+

	ED NETWORK ELEMENTS - Florida					,							Attachment: 2				
TEGORY	RATE ELEMENTS	Interim	Zone	BCS	USOC			RATES(\$)			Svc Order Submitted Elec per LSR		Incremental Charge - Manual Svc Order vs. Electronic- 1st	Incremental Charge - Manual Svc Order vs. Electronic- Add'l	Incremental Charge - Manual Svc Order vs, Electronic- Disc 1st	Incremental Charge - Manual Svc Order vs. Electronic- Disc Add'l	
						Rec	Nonred First		Nonrecurring		001150			Rates(\$)			
	DS1 DSC Termination with DS1 Switching	·	 			11.70		Add'l	First	Add'l	SOMEC	SOMAN	SOMAN	SOMAN	SOMAN	SOMAN	
	DS3 DSC Termination with DS1 Switching					11.70	25.07	15.76	13.05	8.86							
Camila						146.81	32.89	23.58	16.96	12.77							
Servic	e Rearrangements					·			1							1	
	NRC - Change in Facility Assignment per circuit Service Rearrangement	ı		U1TVX, U1TDX, UEA, UDL, U1TUC, U1TUD, U1TUB, ULDVX, ULDDX, UNCVX, UNCDX	URETD		270.08	47.13									
	NRC - Change in Facility Assignment per circuit Project Management (added to CFA per circuit if project managed)		ľ	U1TVX, U1TDX, UEA, UDL, U1TUC, U1TUD, U1TUB, ULDVX, ULDDX, UNCVX, UNCDX	URETB		1.28	1.28									
	Commingling Authorization			UNCVX, UNCDX, UNC1X, UNC3X, UNCSX, U1TD1, U1TD3, U1TS1, UE3, UDLSX, U1TVX, U1TDX, U1TUB	CMGAU	0.00	0.00	0.00	0.00	0.00							
	CONTINUE OF CONTINUE AND THE CONTINUE OF C			01108	CMGAO	0.00	0.00	0,00	0.00	0.00							+
	UNE Multiplexer Reconfiguration Change Charge per DS1 Circuit			UNC1X	URERC_		35.00	35.00	:								
Miscel	laneous	1															
	NRC - Order Coordination Specific Time - Dedicated Transport	1 1		UNC1X	OCOSR		18.90	18.90									1
UNDLED	LOCAL EXCHANGE SWITCHING(PORTS)																1
The Ex	xchange Switching Port Rates Reflected Here Apply to Embedde	d Base S	Switchi	ng Ports as of March	10, 2005 and	Consist of the	TELRIC Cost B	ased Rates Pl	us \$1.00 in Acc	ordance with th	e TRRO.			.,			T
Excha	nge Ports	1	1		1	1											T
NOTE	: Although the Port Rate includes all available features in GA, KY	LA&T	N, the	desired features will r	need to be or	dered using reta	il USOCs										T
2-WIRI	E VOICE GRADE LINE PORT RATES (RES)																
	Exchange Ports - 2-Wire Analog Line Port- Res.			UEPSR	UEPRL	2.40	3.74	3.63	1.88	1.80							
									1				· · · · · · · · · · · · · · · · · · ·				\top
	Exchange Ports - 2-Wire Analog Line Port with Caller ID - Res.	1		UEPSR	UEPRC	2.40	3.74	3.63	1.88	1.80							
																	-
	1	i .		i												l .	1
1	Exchange Ports - 2-Wire Analog Line Port outgoing only - Res.		Į	UEPSR	UEPRO	2.40	3.74	3.63	1.88	1.80		'	\	1			
	Exchange Ports - 2-Wire Analog Line Port outgoing only - Res. Exchange Ports - 2-Wire VG unbundled Florida area calling with		_	UEPSR	UEPRO	2.40	3.74	3.63	1.88	1.80							1
	Exchange Ports - 2-Wire VG unbundled Florida area calling with Caller ID - Res.			UEPSR UEPSR	UEPRO UEPAF	2.40	3.74 3.74	3.63							***************************************		
-	Exchange Ports - 2-Wire VG unbundled Florida area calling with Caller ID - Res. Exchange Ports - 2-Wire VG unbundled Florida Residence Area			UEPSR	UEPAF	2.40											_
	Exchange Ports - 2-Wire VG unbundled Florida area calling with Caller ID - Res. Exchange Ports - 2-Wire VG unbundled Florida Residence Area Calling Plan, without Caller ID capability									1.80							
	Exchange Ports - 2-Wire VG unbundled Florida area calling with Caller ID - Res. Exchange Ports - 2-Wire VG unbundled Florida Residence Area Calling Plan, without Caller ID capability Exchange Ports - 2-Wire VG unbundled Florida extended dialing			UEPSR	UEPAF UEPA9	2.40	3.74 3.74	3.63 3.63	1.88	1.80							-
	Exchange Ports - 2-Wire VG unbundled Florida area calling with Caller ID - Res. Exchange Ports - 2-Wire VG unbundled Florida Residence Area Calling Plan, without Caller ID capability Exchange Ports - 2-Wire VG unbundled Florida extended dialing port for use with CREX7 and Caller ID			UEPSR	UEPAF	2.40	3.74	3.63	1.88	1.80							
	Exchange Ports - 2-Wire VG unbundled Florida area calling with Caller ID - Res. Exchange Ports - 2-Wire VG unbundled Florida Residence Area Calling Plan, without Caller ID capability Exchange Ports - 2-Wire VG unbundled Florida extended dialing port for use with CREX7 and Caller ID Exchange Ports - 2-Wire VG unbundled Florida extended dialing			UEPSR UEPSR UEPSR	UEPAF UEPA9 UEPA1	2,40 2,40 2,40	3.74 3.74 3.74	3.63 3.63 3.63	1.88 1.88	1.80 1.80							
	Exchange Ports - 2-Wire VG unbundled Florida area calling with Caller ID - Res Exchange Ports - 2-Wire VG unbundled Florida Residence Area Calling Plan, without Caller ID capability Exchange Ports - 2-Wire VG unbundled Florida extended dialing port for use with CREX7 and Caller ID Exchange Ports - 2-Wire VG unbundled Florida extended dialing port for use with CREX7, without Caller ID capability			UEPSR	UEPAF UEPA9	2.40	3.74 3.74	3.63 3.63	1.88 1.88	1.80 1.80							
	Exchange Ports - 2-Wire VG unbundled Florida area calling with Caller ID - Res. Exchange Ports - 2-Wire VG unbundled Florida Residence Area Calling Plan, without Caller ID capability Exchange Ports - 2-Wire VG unbundled Florida extended dialing port for use with CREX7 and Caller ID Exchange Ports - 2-Wire VG unbundled Florida extended dialing port for use with CREX7, without Caller ID capability Exchange Ports - 2-Wire VG unbundled res, low usage line port with Caller ID (LUM)			UEPSR UEPSR UEPSR UEPSR	UEPAF UEPA9 UEPA1	2,40 2,40 2,40	3.74 3.74 3.74	3.63 3.63 3.63	1.88 1.88	1.80 1.80							
	Exchange Ports - 2-Wire VG unbundled Florida area calling with Caller ID - Res. Exchange Ports - 2-Wire VG unbundled Florida Residence Area Calling Plan, without Caller ID capability Exchange Ports - 2-Wire VG unbundled Florida extended dialing port for use with CREX7 and Caller ID Exchange Ports - 2-Wire VG unbundled Florida extended dialing port for use with CREX7, without Caller ID capability Exchange Ports - 2-Wire VG unbundled res, low usage line port with Caller ID (LUM) 2-Wire voice unbundled Low Usage Line Port without Caller ID			UEPSR UEPSR UEPSR UEPSR	UEPA9 UEPA1 UEPA8 UEPAP	2.40 2.40 2.40 2.40 2.40	3.74 3.74 3.74 3.74 3.74	3.63 3.63 3.63 3.63 3.63	1.88 1.88 1.88 1.88	1.80 1.80 1.80 1.80							
	Exchange Ports - 2-Wire VG unbundled Florida area calling with Caller ID - Res. Exchange Ports - 2-Wire VG unbundled Florida Residence Area Calling Plan, without Caller ID capability Exchange Ports - 2-Wire VG unbundled Florida extended dialing port for use with CREX7 and Caller ID Exchange Ports - 2-Wire VG unbundled Florida extended dialing port for use with CREX7, without Caller ID capability Exchange Ports - 2-Wire VG unbundled res, low usage line port with Caller ID (LUM) 2-Wire voice unbundled Low Usage Line Port without Caller ID Capability			UEPSR UEPSR UEPSR UEPSR UEPSR UEPSR UEPSR	UEPA9 UEPA1 UEPA8 UEPAP UEPAP	2.40 2.40 2.40 2.40 2.40 2.40	3.74 3.74 3.74 3.74 3.74	3.63 3.63 3.63 3.63 3.63 3.63	1.88 1.88 1.88	1.80 1.80 1.80 1.80							
CEAVI	Exchange Ports - 2-Wire VG unbundled Florida area calling with Caller ID - Res. Exchange Ports - 2-Wire VG unbundled Florida Residence Area Calling Plan, without Caller ID capability Exchange Ports - 2-Wire VG unbundled Florida extended dialing port for use with CREX7 and Caller ID Exchange Ports - 2-Wire VG unbundled Florida extended dialing port for use with CREX7, without Caller ID capability Exchange Ports - 2-Wire VG unbundled res, low usage line port with Caller ID (LUM) 2-Wire voice unbundled Low Usage Line Port without Caller ID Capability Subsequent Activity			UEPSR UEPSR UEPSR UEPSR	UEPA9 UEPA1 UEPA8 UEPAP	2.40 2.40 2.40 2.40 2.40	3.74 3.74 3.74 3.74 3.74	3.63 3.63 3.63 3.63 3.63	1.88 1.88 1.88 1.88	1.80 1.80 1.80 1.80							
FEAT	Exchange Ports - 2-Wire VG unbundled Florida area calling with Caller ID - Res. Exchange Ports - 2-Wire VG unbundled Florida Residence Area Calling Plan, without Caller ID capability Exchange Ports - 2-Wire VG unbundled Florida extended dialing port for use with CREX7 and Caller ID Exchange Ports - 2-Wire VG unbundled Florida extended dialing port for use with CREX7 and Caller ID Exchange Ports - 2-Wire VG unbundled Florida extended dialing port for use with CREX7, without Caller ID capability Exchange Ports - 2-Wire VG unbundled res, low usage line port with Caller ID (LUM) 2-Wire voice unbundled Low Usage Line Port without Caller ID Capability Subsequent Activity URES			UEPSR UEPSR UEPSR UEPSR UEPSR UEPSR UEPSR UEPSR	UEPA9 UEPA1 UEPA8 UEPAR UEPAR UEPAR UEPAT USASC	2.40 2.40 2.40 2.40 2.40 2.40 0.00	3.74 3.74 3.74 3.74 3.74 3.74 0.00	3.63 3.63 3.63 3.63 3.63 3.63 0.00	1.88 1.88 1.88 1.88 1.88	1.80 1.80 1.80 1.80							
	Exchange Ports - 2-Wire VG unbundled Florida area calling with Caller ID - Res. Exchange Ports - 2-Wire VG unbundled Florida Residence Area Calling Plan, without Caller ID capability Exchange Ports - 2-Wire VG unbundled Florida extended dialing port for use with CREX7 and Caller ID Exchange Ports - 2-Wire VG unbundled Florida extended dialing port for use with CREX7, without Caller ID capability Exchange Ports - 2-Wire VG unbundled res, low usage line port with Caller ID (LUM) 2-Wire voice unbundled Low Usage Line Port without Caller ID Capability Subsequent Activity JRES All Available Vertical Features			UEPSR UEPSR UEPSR UEPSR UEPSR UEPSR UEPSR	UEPA9 UEPA1 UEPA8 UEPAP UEPAP	2.40 2.40 2.40 2.40 2.40 2.40	3.74 3.74 3.74 3.74 3.74	3.63 3.63 3.63 3.63 3.63 3.63	1.88 1.88 1.88 1.88 1.88	1.80 1.80 1.80 1.80							
	Exchange Ports - 2-Wire VG unbundled Florida area calling with Caller ID - Res. Exchange Ports - 2-Wire VG unbundled Florida Residence Area Calling Plan, without Caller ID capability Exchange Ports - 2-Wire VG unbundled Florida extended dialing port for use with CREX7 and Caller ID Exchange Ports - 2-Wire VG unbundled Florida extended dialing port for use with CREX7, without Caller ID capability Exchange Ports - 2-Wire VG unbundled res, low usage line port with Caller ID (LUM) 2-Wire voice unbundled Low Usage Line Port without Caller ID capability Subsequent Activity URES All Available Vertical Features E VOICE GRADE LINE PORT RATES (BUS) Exchange Ports - 2-Wire Analog Line Port without Caller ID - Bus			UEPSR UEPSR UEPSR UEPSR UEPSR UEPSR UEPSR UEPSR	UEPA9 UEPA1 UEPA8 UEPAR UEPAR UEPAR UEPAT USASC	2.40 2.40 2.40 2.40 2.40 2.40 0.00	3.74 3.74 3.74 3.74 3.74 3.74 0.00	3.63 3.63 3.63 3.63 3.63 3.63	1.88 1.88 1.88 1.88 1.88	1.80 1.80 1.80 1.80							
	Exchange Ports - 2-Wire VG unbundled Florida area calling with Caller ID - Res. Exchange Ports - 2-Wire VG unbundled Florida Residence Area Calling Plan, without Caller ID capability Exchange Ports - 2-Wire VG unbundled Florida extended dialing port for use with CREX7 and Caller ID Exchange Ports - 2-Wire VG unbundled Florida extended dialing port for use with CREX7 and Caller ID Exchange Ports - 2-Wire VG unbundled Florida extended dialing port for use with CREX7, without Caller ID capability Exchange Ports - 2-Wire VG unbundled res, low usage line port with Caller ID (LUM) 2-Wire voice unbundled Low Usage Line Port without Caller ID Capability Subsequent Activity URES All Available Vertical Features E VOICE GRADE LINE PORT RATES (BUS)			UEPSR UEPSR UEPSR UEPSR UEPSR UEPSR UEPSR UEPSR	UEPAF UEPA1 UEPA1 UEPA8 UEPAP UEPRT USASC UEPVF	2.40 2.40 2.40 2.40 2.40 2.40 0.00	3.74 3.74 3.74 3.74 3.74 0.00	3.63 3.63 3.63 3.63 3.63 0.00	1.88 1.88 1.88 1.88 1.88	1.80 1.80 1.80 1.80							
	Exchange Ports - 2-Wire VG unbundled Florida area calling with Caller ID - Res. Exchange Ports - 2-Wire VG unbundled Florida Residence Area Calling Plan, without Caller ID capability Exchange Ports - 2-Wire VG unbundled Florida extended dialing port for use with CREX7 and Caller ID Exchange Ports - 2-Wire VG unbundled Florida extended dialing port for use with CREX7, without Caller ID capability Exchange Ports - 2-Wire VG unbundled res, low usage line port with Caller ID (LUM) 2-Wire voice unbundled Low Usage Line Port without Caller ID Capability Subsequent Activity URES All Available Vertical Features E VOICE GRADE LINE PORT RATES (BUS) Exchange Ports - 2-Wire VG unbundled Line Port with unbundled port with Caller ID - Bus Exchange Ports - 2-Wire VG unbundled Line Port with unbundled port with Caller E484 ID - Bus.			UEPSR UEPSR UEPSR UEPSR UEPSR UEPSR UEPSR UEPSR UEPSR	UEPAF UEPA8 UEPA8 UEPAB UEPAP UEPAT USASC UEPVF	2.40 2.40 2.40 2.40 2.40 0.00 2.26	3,74 3,74 3,74 3,74 3,74 0,00 0,00	3.63 3.63 3.63 3.63 3.63 0.00 0.00	1.88 1.88 1.88 1.88 1.88	1.80 1.80 1.80 1.80 1.80							
	Exchange Ports - 2-Wire VG unbundled Florida area calling with Caller ID - Res. Exchange Ports - 2-Wire VG unbundled Florida Residence Area Calling Plan, without Caller ID capability Exchange Ports - 2-Wire VG unbundled Florida extended dialing port for use with CREX7 and Caller ID Exchange Ports - 2-Wire VG unbundled Florida extended dialing port for use with CREX7, without Caller ID capability Exchange Ports - 2-Wire VG unbundled res, low usage line port with Caller ID (LUM) 2-Wire voice unbundled Low Usage Line Port without Caller ID Capability Subsequent Activity URES All Available Vertical Features EVOICE GRADE LINE PORT RATES (BUS) Exchange Ports - 2-Wire Analog Line Port without Caller ID - Bus Exchange Ports - 2-Wire Analog Line Port outgoing only - Bus. Exchange Ports - 2-Wire Analog Line Port outgoing only - Bus. Exchange Ports - 2-Wire Analog Line Port outgoing only - Bus. Exchange Ports - 2-Wire Analog Line Port outgoing only - Bus. Exchange Ports - 2-Wire Analog Line Port outgoing only - Bus. Exchange Ports - 2-Wire VG unbundled incoming only port with Caller ID - Bus			UEPSR UEPSR UEPSR UEPSR UEPSR UEPSR UEPSR UEPSR UEPSR UEPSR UEPSR	UEPAF UEPAB UEPAB UEPAB UEPAB UEPAP UEPAT USASC UEPVF UEPBL	2.40 2.40 2.40 2.40 2.40 2.40 2.26 2.26	3.74 3.74 3.74 3.74 3.74 0.00 0.00 3.74 3.74	3.63 3.63 3.63 3.63 3.63 0.00 0.00 3.63 3.63	1.88 1.88 1.88 1.88 1.88 1.88	1.80 1.80 1.80 1.80 1.80							
	Exchange Ports - 2-Wire VG unbundled Florida area calling with Caller ID - Res. Exchange Ports - 2-Wire VG unbundled Florida Residence Area Calling Plan, without Caller ID capability Exchange Ports - 2-Wire VG unbundled Florida extended dialing port for use with CREX7 and Caller ID Exchange Ports - 2-Wire VG unbundled Florida extended dialing port for use with CREX7, without Caller ID capability Exchange Ports - 2-Wire VG unbundled res, low usage line port with Caller ID (LUM) 2-Wire voice unbundled Low Usage Line Port without Caller ID Capability Subsequent Activity JRES All Available Vertical Features E VOICE GRADE LINE PORT RATES (BUS) Exchange Ports - 2-Wire Analog Line Port without Caller ID - Bus Exchange Ports - 2-Wire VG unbundled Line Port with unbundled port with Caller+E484 ID - Bus. Exchange Ports - 2-Wire Analog Line Port outgoing only - Bus. Exhange Ports - 2-Wire VG unbundled incoming only port with Caller ID - Bus Exhange Ports - 2-Wire Analog Line Port outgoing only - Bus. Exhange Ports - 2-Wire VG unbundled incoming only port with Caller ID - Bus Exhange Ports - 2-Wire VG unbundled incoming only port with Caller ID - Bus Exhange Ports - 2-Wire Analog Line Port outgoing only - Bus. Exhange Ports - 2-Wire VG unbundled incoming only port with Caller ID - Bus Port outgoing only - Bus. Exhange Ports - 2-Wire VG unbundled incoming only Port without Caller ID			UEPSR UEPSR UEPSR UEPSR UEPSR UEPSR UEPSR UEPSR UEPSR UEPSB UEPSB UEPSB	UEPAF UEPAB UEPAB UEPAB UEPAB UEPAB UEPAB UEPAB UEPAB UEPBT USASC UEPVF UEPBL UEPBC UEPBO UEPB1	2.40 2.40 2.40 2.40 2.40 0.00 2.26 2.40 2.40 2.40	3.74 3.74 3.74 3.74 3.74 0.00 0.00 3.74 3.74 3.74	3.63 3.63 3.63 3.63 3.63 0.00 0.00 3.63 3.63	1.88 1.88 1.88 1.88 1.88 1.88 1.88	1.80 1.80 1.80 1.80 1.80 1.80 1.80							
	Exchange Ports - 2-Wire VG unbundled Florida area calling with Caller ID - Res. Exchange Ports - 2-Wire VG unbundled Florida Residence Area Calling Plan, without Caller ID capability Exchange Ports - 2-Wire VG unbundled Florida extended dialing port for use with CREX7 and Caller ID Exchange Ports - 2-Wire VG unbundled Florida extended dialing port for use with CREX7, without Caller ID capability Exchange Ports - 2-Wire VG unbundled Florida extended dialing port for use with CREX7, without Caller ID capability Exchange Ports - 2-Wire VG unbundled res, low usage line port with Caller ID (LUM) 2-Wire voice unbundled Low Usage Line Port without Caller ID Capability Subsequent Activity DRES All Available Vertical Features EVOICE GRADE LINE PORT RATES (BUS) Exchange Ports - 2-Wire Analog Line Port without Caller ID - Bus Exchange Ports - 2-Wire VG unbundled Line Port with unbundled port with Caller-E484 ID - Bus. Exchange Ports - 2-Wire Analog Line Port outgoing only - Bus. Exchange Ports - 2-Wire VG unbundled incoming only port with Caller ID - Bus Exchange Ports - 2-Wire VG unbundled incoming only port with Caller ID - Bus Exchange Ports - 2-Wire VG unbundled incoming only Port without Caller ID - Gapability			UEPSR UEPSR UEPSR UEPSR UEPSR UEPSR UEPSR UEPSR UEPSR UEPSR UEPSR UEPSB UEPSB UEPSB	UEPAF UEPA9 UEPA1 UEPA8 UEPAP UEPA7 UEPA7 UEPA7 UEPB0 UEPB0 UEPB0 UEPB1 UEPBE	2.40 2.40 2.40 2.40 2.40 0.00 2.26 2.40 2.40 2.40 2.40	3.74 3.74 3.74 3.74 3.74 3.74 0.00 0.00 3.74 3.74 3.74 3.74	3.63 3.63 3.63 3.63 3.63 0.00 0.00 3.63 3.63	1.88 1.88 1.88 1.88 1.88 1.88 1.88 1.88	1.80 1.80 1.80 1.80 1.80 1.80							
	Exchange Ports - 2-Wire VG unbundled Florida area calling with Caller ID - Res. Exchange Ports - 2-Wire VG unbundled Florida Residence Area Calling Plan, without Caller ID capability Exchange Ports - 2-Wire VG unbundled Florida extended dialing port for use with CREX7 and Caller ID Exchange Ports - 2-Wire VG unbundled Florida extended dialing port for use with CREX7, without Caller ID capability Exchange Ports - 2-Wire VG unbundled Florida extended dialing port for use with CREX7, without Caller ID capability Exchange Ports - 2-Wire VG unbundled res, low usage line port with Caller ID Capability Subsequent Activity URES All Available Vertical Features EVOICE GRADE LINE PORT RATES (BUS) Exchange Ports - 2-Wire Analog Line Port without Caller ID - Bus Exchange Ports - 2-Wire VG unbundled Line Port with unbundled port with Caller E484 ID - Bus. Exchange Ports - 2-Wire Analog Line Port outgoing only - Bus. Exchange Ports - 2-Wire Analog Line Port outgoing only - Bus. Exchange Ports - 2-Wire Analog Line Port outgoing only - Bus. Exchange Ports - 2-Wire Analog Line Port outgoing only - Bus. Exchange Ports - 2-Wire Analog Line Port outgoing only - Bus. Exchange Ports - 2-Wire Analog Line Port outgoing only - Bus. Exchange Ports - 2-Wire VG unbundled incoming only Port with Caller ID - Bus 2-Wire voice unbundled Incoming Only Port without Caller ID Capability Subsequent Activity			UEPSR UEPSR UEPSR UEPSR UEPSR UEPSR UEPSR UEPSR UEPSR UEPSB UEPSB UEPSB	UEPAF UEPAB UEPAB UEPAB UEPAB UEPAB UEPAB UEPAB UEPAB UEPBT USASC UEPVF UEPBL UEPBC UEPBO UEPB1	2.40 2.40 2.40 2.40 2.40 0.00 2.26 2.40 2.40 2.40	3.74 3.74 3.74 3.74 3.74 3.74 0.00 0.00 3.74 3.74 3.74 3.74	3.63 3.63 3.63 3.63 3.63 0.00 0.00 3.63 3.63	1.88 1.88 1.88 1.88 1.88 1.88 1.88 1.88	1.80 1.80 1.80 1.80 1.80 1.80 1.80							

					,				1	· · · · · · · · · · · · · · · · · · ·						/wante costs to many left and the left and	
										ļ	1010000					Witching (Port Usage) (Local or Access Tandem)	abneT
										 	191000.0					End Office Trunk Port - Shared, Per MOU	
										 	S997000.0					End Office Switching Function, Per MOU	
				ļ <u> </u>			ļ			ļ						Mice Switching (Port Usage)	
																LOCAL SWITCHING, PORT USAGE	NBUNDLED
					1 1				0.102	0.102		DSACC	UEPVB	-		allowed change (PIC and LPIC)	
			L		1					1					1	Unbundled Remote Call Forwarding Service - Conversion with	l
									S01.0	0.102		NSACS	UEPVB			SI-SE	
				ŀ					1		1				1	Unbundled Remote Call Forwarding Service - Conversion - Switch-	
																Buimus	M-noN
							08.1	1.88	£9.£	3.74	5.40	UERVJ	UEPVB			Exception Local Calling	
				1												Unbundled Remote Call Forwarding Service Expanded and	
					 		1.80	88.1	59.6	3.74	2.40	UERTR	UEPVB			Unbundled Remote Call Forwarding Service, IntraLATA - Bus	
							08.1	88.1	£9.£	3.74	S 40	JERTE	BV93U			Unbundled Remote Call Forwarding Service, InterLATA - Bus	
					1		1.80	88.1	3.63	3.74	2.40	DERLC	UEPVB		_	Unbundled Remote Call Forwarding Service, Local Calling - Bus	
				i		l	100,	00 7	656	12.0	0,0	710311	and an		li	and polled innel colland pollucing line of the deliberated li	1
							08.1	88.1	€9.€	3.74	2,40	DERAC	UEPVB			Unbundled Remote Call Forwarding Service, Area Calling - Bus	
						ŀ	00 1	00 1	63.6	1 1 2 6	000	Jydaili	avani.			and - poilled costs, pointed pointers of lied atomost holbandal I	1
										 							
										ļ						VDLED REMOTE CALL FORWARDING - Bus	IUBNU
	i			ł	1	1			201.0	0.102	ł	DOARU	AV93U			allowed change (PIC and LPIC)	
						L	ļ		L	L	L				L l	Unbundled Remote Call Forwarding Service - Conversion with	
T		!	1	1	1 7]			0.102	0.102	1	NSACS	AVSBU			Si-S6	
			L	L		L	L	L	L	1	L	L				Unbundled Remote Call Forwarding Service - Conversion - Switch	1
											I					Вијипов	A-noN
			I	T			08.1	88.1	89.6	3.74	2.40	ATA3U	AVABU			Unbundled Remote Call Forwarding Service, IntraLATA - Res	
				·			08.1	88.1	£9.£	147.E	04.5	этяал	UEPVR			Unburdled Remote Call Forwarding Service, InterLATA - Res	
				t	1		1.80	88.1	69.6	17 E	2.40	NEBLC	DEPVR		 	Unbundled Remote Call Forwarding Service, Local Calling - Res	
				1	1		1	1	1 ~~ ~	1720	1	0 103311	G/10311				
					 		08.1	88.1	59.5	DT.E	2.40	DARIEU	AV93U			Unbundled Remote Call Forwarding Service, Area Calling, Res	
			 	·	 		001	00 1	3 63	147 6	Ur C	JVBIII	@/\d=I1				logue -
					<u> </u>											ADLED REMOTE CALL FORWARDING SERVICE - RESIDENCE	
			L	 	L				L		1	L		اا	L	VDLED PORT with REMOTE CALL FORWARDING CAPABILITY	เบลหน
			Process.	ress Reguest	izu8 w9M\ta	Fide Regue	enog att siv be	ill be determine	w egitilidedes y	a tor the packet	Process, Rate	ress Reduest	ieud wsWATE hpuor	nt yino	əldslisv	Access to 8 Channel or 0 Channel Packet capabilities will be a	:3TON
					M ports.	h 2-wire ISD	If w betsiooses	by B-Channels						w age	tched us	Transmission/usage charges associated with POTS circuit sw	NOTE
						l			00.0	00.0	00.0	AMULU	VEPTX, UEPSX			Exchange Ports - 2-Wire ISDN Port Channel Profiles	
									00.0	00.0	2.26	UEPVF	XS93U,XT93U			All Features Offered	
							11.93	27.64	89.02	£8.84	£8.8	AMGIU	X243U ,XT43U			Exchange Ports - 2-Wire ISON Port (See Notes below.)	
																VOICE GRADE LINE PORT RATES (ISDN-BRI)	S-WIHE
							4.26	16.14	15.82	14.87	67.9	UEPP2	NEPEX			Exchange Ports - 2-Wire DID Port	
									-				7,202.11			VOICE GRADE LINE PORT RATES (DID)	ZUIAA-Z
			Process.	senbou ssau	ISDA MONAS	anbay apı-	BROOK SIN BIV D	in de determine	w saminasoso i	layard au Joi Si	TIOCESS, NAU	sanhau ssa	OUGH DENVIOUS DUST	nn Kur	AMPIRA	Access to B Channel or D Channel Packet capabilities will be a	: TION
					suod M	U 2-WIRE ISU	SESOCISIED WILL	SIBUURU 7 EI AN	บดเรรามรบยา	EIED DANSING I	nous nomine as	OA DRUMS	in arso apply to care in	M afin	en naum	Transmission/usage charges associated with POTS circuit swi	HOLE
 			·		1	I .	T	1	00.0	00.0	2.26	UEPVF.	וו סובר סו טבו סבר	, O.J.C.	on podot	All Available Vertical Features Transmission/usage agested with POTS givenit guest	·aton
					 		 		1000	000	36.6	3/4311	UEPSP UEPSE				
 		ļ			ļ				00.0	00:0	00:0	00,400	10.170				UTA34
 						 	101.1.0	60,31		00.0	00.0	DSASU	4843U		ļ	Subsequent Activity	
							7817.0	12,35	81.81	90.68	2.40	SX93U	UEPSP			Port Poice Unburdled 1-Way Outgoing PBX Measured Port	
ŀ]	İ		1	7817.0	12.35	81.81	90.66	2.40	OEPXO	929∃U			Discount Room Calling Port	1
																2-Wire Voice Unbundled 1-Way Outgoing PBX Hote/Hospital	
Į			1	1		!	7817.0	12.35	81.81	90.66	2.40	NEPXM	₽S₽∃U			Room Calling Port	
			ļ	L	L	L		L	<u> </u>		L	1				2-Wire Voice Unbundled 2-Way PBX Hotel/Hospital Economy	
						I	7817.0	15.35	18.18	30.06	2.40	UEPXL	UEPSP			Administrative Calling Port	
\			l	1		}	i	}	}	}	1	}		i '	1	S-Wire Voice Unbundled 2-Way PBX Hotel/Hospital Economy	ì
					1	I	7817.0	12.35	81.81	90.66	2.40	3X43U	UEPSP			Capable Port	
l			1	1	1	1	1	1			1 .				1	S-Wire Voice Unbundled PBX LD Terminal Switchboard IDD	ĺ
				 			7817.0	12.35	18.18	30.6£	2.40	axa∃u	UEPSP	-		S-Wire Voice Unbundled PBX LD Terminal Switchboard Port	
			 	 		 	7817.0	35.21	81.81	90.66	2.40				ļ		
			 	 	 	 	7817.0	12.35	81.81			DEPXC	UEPSP U		 	S-Wire Voice Unbundled PBX LD DDD Terminals Port	
			 	 	 					90.66	2.40	UEPXB	4843U			2-Wire Voice Unburdled PBX Toll Terminal Hotel Ports	
		L	 		 		7817.0	15.35	18.18	90.68	5.40	AX93U	4843U			2-Wire Vice Unbundled 2-Way PBX Usage Port	
			ļ	ļ		ļ	7817.0	12.35	81.81	90.66	2.40	GJ93U	9293U			2-Wire Voice Unbundled PBX LD Terminal Ports	
			ļ	ļ	ļ	1	7817.0	12.35	81.81	90.66	2.40	UEPLD	UEPSP	L		au8 - Mint X89 IsnimaT eonstaid gnoJ golsnA eniW-S	
		L	ļ	ļ	ļ		781T.0	12.35	81.81	90.66	2.40	ragan	UEPSP			2-Wire VG Line Side Unbundled Incoming PBX Trink - Bus	
			L	<u></u>	L	L	7817.0	15.35	81.81	90.6E	2.40	UEPPO	9293U			2-Wire VG Line Side Unbundled Outward PBX Trunk - Bus	
			L				7817.0	15.35	81.81	90.6€	2.40	DEPPC	UEPSP			2-Wire VG Line Side Unbundled 2-Way PBX Trink - Bus	
				I		l	7817.0	12.35	18.18	90.66	2.40	QRABU	as4au			S-Mire VG Unbundled 2-Way PBX Trunk - Res	
			T		T		1					1-3				NIGE PORT RATES (DID & PBX)	THOY3
	NAMOS	NAMOS	NAMOS	NAMOS	NAMOR	SOMEC	I'bbA	First	I'bbA	12117	——	 	·····	— —		/VGC 9 QIQ/ 331VG EDD4/	
			Rates(\$)					Nonrecurring		Nonrecu	Gec Fee			<u> </u>			
	Charge - Manual Svc Order vs. Electronic- Disc Add'l	Charge - Manual Svc Order vs. Electronic- Disc 1st	Charge - Manual Svc Order vs. Electronic-	Charge - Manual Syc Order vs. Electronic-	Submitted Manually per LSR	Submitted Elec per LSR			(\$)S∃TAR			neoc	BCS	auoz	minetini	STE ELEMENTS	YROĐĐIA
			Incremental		Svc Order			· · · · · · · · · · · · · · · · · · ·				<u> </u>		L		D NETWORK ELEMENTS - Florida	NRONDEE
																ANIACID STRUME ID NOOMITHIN O	

NBUNDLE	D NETWORK ELEMENTS - Florida												Attachment: 2				<u> </u>
ATEGORY	RATE ELEMENTS	Interim	Zone	всѕ	usoc			RATES(\$)			Svc Order Submitted Elec per LSR	Svc Order Submitted Manually per LSR	Incremental Charge - Manual Svc Order vs. Electronic- 1st	Incremental Charge - Manual Svc Order vs. Electronic- Add'l	Incremental Charge - Manual Svc Order vs. Electronic- Disc 1st	Incremental Charge - Manual Svc Order vs. Electronic- Disc Add'l	
						Rec	Nonrec		Nonrecurring					Rates(\$)			
	Tandem Switching Function Per MOU				ļ		First	Add'l	First	Add'l	SOMEC	SOMAN	SOMAN	SOMAN	SOMAN	SOMAN	↓
	Tandem Trunk Port - Shared, Per MOU	 			+	0.0001319											
	Tandem Switching Function Per MOU (Melded)				 	0.000027185											+
	Tandem Trunk Port - Shared, Per MOU (Melded)					0.000048434								<u> </u>			┼─
	Factor: 20.61% of the Tandem Rate																t
Comm	on Transport	<u> </u>															
	Common Transport - Per Mile, Per MOU Common Transport - Facilities Termination Per MOU					0.0000035											
BUNDLED	PORT/LOOP COMBINATIONS - COST BASED RATES	 			+	0.0004372											+
	Based Rates are applied where BellSouth is required by FCC and	d/or State	e Comr	mission rule to provi	de Unbundie	Local Switchin	a or Switch Po	rts		·		L		l	L		+
>The U	JNE-P Switching Port Rates Reflected in the Cost Based Section	1 Apply to	o Embe	dded Base UNE-Ps	as of March 1	10, 2005 and Cor	nsist of the TEL	RIC Cost Base	d Rates Plus \$	1.00 in Accorda	nce with the	TRRO.					_
>Featu	res shall apply to the Unbundled Port/Loop Combination - Cost E	Based Ra	ate sect	tion in the same mar	nner as they a	re applied to the	Stand-Alone U	nbundled Port	section of this	Rate Exhibit.							
>End C	Office and Tandem Switching Usage and Common Transport Us	age rates	s in the	Port section of this	rate exhibit s	hall apply to all o	ombinations of	loop/port netw	rork elements e	xcept for UNE	Coin Port/L	oop Combin	ations.				
2-WIDE	irst and additional Port nonrecurring charges apply to Not Currer EVOICE GRADE LOOP WITH 2-WIRE LINE PORT (RES)	ury Com	oined C	ombos. For Current	y Combined	Combos the no	nrecurring char	ges shall be the	ose identified in	the Nonrecurr	ng - Current	ly Combine	sections.				₩.
	ort/Loop Combination Rates				1	ļ								ļ			+
	2-Wire VG Loop/Port Combo - Zone 1					11.94								-			
	2-Wire VG Loop/Port Combo - Zone 2					16.05											
	2-Wire VG Loop/Port Combo - Zone 3				<u> </u>	26.80						ļ					
UNEL	oop Rates 2-Wire Voice Grade Loop (SL1) - Zone 1	ļ	1	ÜÉPRX	UEDLY							<u></u>					
	2-Wire Voice Grade Loop (SL1) - Zone 1 2-Wire Voice Grade Loop (SL1) - Zone 2		2	UEPRX	UEPLX	9.77					ļ	<u> </u>					+
	2-Wire Voice Grade Loop (SL1) - Zone 3	1	3	UEPRX	UEPLX	24.63								-			+
2-Wire	Voice Grade Line Port Rates (Res)		ř		- V	2											+
	2-Wire voice unbundled port - residence			UEPRX	UEPAL	2,17	53.31	26.46	27.50	8.37							1
	2-Wire voice unbundled port with Caller ID - res	ļ		UEPRX	UEPRC	2.17	53.31	26.46	27.50	8.37							
	2-Wire voice unbundled port outgoing only - res			UEPRX	UEPRO	2.17	53.31	26.46	27.50	8.37							1
	2-Wire voice unbundled Florida Area Calling with Caller ID - res			UEPRX	UEPAF	2.17	53.31	26.46	27.50	8.37							
	2-Wire voice unburides res, low usage line port with Caller ID	 		OC! IIX	OCI AI	2.17	33.31	20.40	27.30	6.37				ļ			+
	(LUM)	ł		UEPRX	UEPAP	2.17	53.31	26.46	27.50	8.37						, ,	
	2-Wire voice unbundled Florida extended dialing with Caller ID			UEPRX	UEPA1	2.17	53.31	26.46	27.50	8.37							
1	2-Wire voice unbundled Florida extended dialing port without Caller	1	1		1]										1	
	ID capability	ļ		UEPRX	UEPA8	2.17	53.31	26.46	27.50	8.37						 _	
	2-Wire voice unbundled Florida Area Calling Port without Caller ID Capability			UEPRX	UEPA9	2.17	53.31	26.46	27.50	8,37						, !	
	2-Wire voice unbundled Low Usage Line Port without Caller ID	 		<u> </u>	92170	2.17	30.01	20.40	27.30	0,37	 		·	 ~			+
	Capability	1		UEPRX	UEPRT	2.17	53.31	26.46	27.50	8.37						, !	
FEAT																	
	All Features Offered	ļ		UEPRX	UEPVF	2.26	0.00	0.00									ـــــ
NONR	ECURRING CHARGES (NRCs) - CURRENTLY COMBINED 2-Wire Voice Grade Loop / Line Port Combination - Conversion -	-		<u> </u>		 					ļ				ļ <u>-</u>	l	+
	Switch-as-is			UEPRX	USAC2		0.102	0.102								, !	
1	2-Wire Voice Grade Loop / Line Port Combination - Conversion -	1			1			5.752			 			 			1
	Switch with change	ļ		UEPRX	USACC		0.102	0.102									
- {	0.46-14-1	\		•							\			1		, 7	1
	2-Wire Voice Grade Loop / Line Port Platform - Installation Charge at QuickService location - Not Conversion of Existing Service	'l		UEPRX	URECC		0.102]					. !	1
ADDIT	IONAL NRCs	 		UCFRA	UNECC		0.102							<u> </u>			+
1	2-Wire Voice Grade Loop/Line Port Combination - Subsequent	1			 									 			1
	Activity	<u> </u>		UEPRX	U\$AS2	0.00	0.00	0.00									<u> </u>
	Unbundled Miscellaneous Rate Element, Tag Loop at End User																
OFE/O	Premise N PREMISES EXTENSION CHANNELS	 		UEPRX	URETL	 	8.33	0.83		 							+
JUFF/U	2 Wire Analog Voice Grade Extension Loop – Non-Design	 	1	UEPRX	UEAEN	10.69	49.57	22.83	25.62	6.57				 			+
	2 Wire Analog Voice Grade Extension Loop - Non-Design	† • • •	2	UEPRX	UEAEN	15.20	49.57	22.83	25.62	6.57							+
	2 Wire Analog Voice Grade Extension Loop - Non-Design		3	UEPRX	UEAEN	26.97	49.57	22.83	25.62	6.57							
	2 Wire Analog Voice Grade Extension Loop - Design	L	1	UEPRX	UEAED	12.24	135.75	82.47	63.53	12.01							
	2 Wire Analog Voice Grade Extension Loop - Design		2	UEPRX	UEAED	17.40	135.75	82.47	63.53	12.01	<u> </u>						
	O Miles Analog Major Conda Francis																,
INTER	2 Wire Analog Voice Grade Extension Loop – Design	 	3	UEPRX	UEAED	30.87	135.75	82.47	63.53	12.01		 		ļ		١	+
INTER	2 Wire Analog Voice Grade Extension Loop – Design OFFICE TRANSPORT Interoffice Transport - Dedicated - 2 Wire Voice Grade - Facility		3	UEPRX	UEAED	30.87	135.75	82.47	63.53	12.01						l	

TEGORY	O NETWORK ELEMENTS - Florida RATE ELEMENTS	Interim	Zone	BCS	usoc			RATES(\$)				Svc Order Submitted Manually per LSR	Attachment: 2 Incremental Charge - Manual Svc Order vs. Electronic- 1st	Incremental Charge - Manual Svc Order vs. Electronic- Add'i	Incremental Charge - Manual Svc Order vs. Electronic- Disc 1st	Incremental Charge - Manual Svc Order vs. Electronic- Disc Add'i	
						Rec	Nonrec		Nonrecurring					Rates(\$)			
	Interoffice Transport - Dedicated - 2 Wire Voice Grade - Per Mile or Fraction Mile			UEPRX	U1TVM	0.0091	First 0.00	Add'I 0.00	First	Add'1	SOMEC	SOMAN	SOMAN	SOMAN	SOMAN	SOMAN	
2-WIRE	VOICE GRADE LOOP WITH 2-WIRE LINE PORT (BUS)	+		UEFRA	UTIVIVI	0.0091	0.00	0.00									₩-
	rt/Loop Combination Rates	+									 						+-
	2-Wire VG Loop/Port Combo - Zone 1					11.94							 				+-
	2-Wire VG Loop/Port Combo - Zone 2					16.05					1						1
	2-Wire VG Loop/Port Combo - Zone 3		\vdash			26.80											
	op Rates 2-Wire Voice Grade Loop (SL1) - Zone 1		1	HEDDY	UEDLY	0.77											₩
	2-Wire Voice Grade Loop (SL1) - Zone 1 2-Wire Voice Grade Loop (SL1) - Zone 2	 	2	UEPBX UEPBX	UEPLX	9.77											╁
	2-Wire Voice Grade Loop (SL1) - Zone 3	 	3	UEPBX	UEPLX	24.63				ļ							+-
2-Wire \	/oice Grade Line Port (Bus)	T	اٽ ا	02.07	- CET EX	24.00											+
	2-Wire voice unbundled port without Caller ID - bus	1		UEPBX	UEPBL	2.17	53.31	26.46	27.50	8.37	t						+
	2-Wire voice unbundled port with Caller + E484 ID - bus			UEPBX	UEPBC	2.17	53.31	26.46	27.50	8.37							
	2-Wire voice unbundled port outgoing only - bus			UEPBX	UEPBO	2.17	53.31	26.46	27.50	8.37							L
	2-Wire voice unbundled incoming only port with Caller ID - Bus	1	L]	UEPBX	UEPB1	2.17	53.31	26.46	27.50	8.37							\Box
	2-Wire voice unbundled Incoming Only Port without Caller ID	1		HERRY	LIEBBE												
FEATU	Capability	 	 -	UEPBX	UEPBE	2.17	53.31	26.46	27.50	8.37	 						+-
	All Features Offered	1		UEPBX	UEPVF	2.26	0.00	0.00						 	·		+-
	CURRING CHARGES (NRCs) - CURRENTLY COMBINED	1		OLFBA	OCE VE	2.26	0.00	0.00			1						+-
1101111	2-Wire Voice Grade Loop / Line Port Combination - Conversion -	†									 						+-
	Switch-as-is			UEPBX	USAC2		0.102	0.102									
	2-Wire Voice Grade Loop / Line Port Combination - Conversion -			HEDDY	110400	i		0.400									
ADDITI	Switch with change DNAL NRCs			UEPBX	USACC		0.102	0.102									╁
ADDITIO	2-Wire Voice Grade Loop/Line Port Combination - Subsequent		 		+												╆
	Activity			UEPBX	USAS2		0.00	0.00									1
	Unbundled Miscellaneous Rate Element, Tag Loop at End User				00/102			0.00									+
	Premise			UEPBX	URETL	l	8.33	0.83									
OFF/ON	PREMISES EXTENSION CHANNELS																
	2 Wire Analog Voice Grade Extension Loop - Non-Design		1	UEPBX	UEAEN	10.69	49.57	22.83	25.62	6.57							1
	Wire Analog Voice Grade Extension Loop – Non-Design Wire Analog Voice Grade Extension Loop – Non-Design		3	UEPBX UEPBX	UEAEN	15.20 26.97	49.57 49.57	22.83	25.62	6.57							╀
	2 Wire Analog Voice Grade Extension Loop – Non-Design 2 Wire Analog Voice Grade Extension Loop – Design	 	3	UEPBX	UEAEN	12.24	135.75	22.83 82.47	25.62 63.53	6.57 12.01							+
	2 Wire Analog Voice Grade Extension Loop - Design	 	2	UEPBX	UEAED	17.40	135.75	82.47	63.53	12.01				-			+
	2 Wire Analog Voice Grade Extension Loop – Design		3	UEPBX	UEAED	30.87	135.75	82.47	63.53	12.01	 						+
	FFICE TRANSPORT				1												+
	Interoffice Transport - Dedicated - 2 Wire Voice Grade - Facility Termination			UEPBX	U1TV2	25.32	47.35	31.78									Г
	Interoffice Transport - Dedicated - 2 Wire Voice Grade - Per Mile	1											- · · · · · · · · · · · · · · · · · · ·				\top
	or Fraction Mile	L		UEPBX	U1TVM	0.0091	0.00	0.00									1
	VOICE GRADE LOOP WITH 2-WIRE LINE PORT (RES - PBX)	-	 			ļ <u> </u>											+
UNE PO	rt/Loop Combination Rates 2-Wire VG Loop/Port Combo - Zone 1	 				11.94				 -				ļ			+
	2-Wire VG Loop/Port Combo - Zone 2	+	 	·····	1	16.05											+-
	2-Wire VG Loop/Port Combo - Zone 3	1		3	 	26.80											+
	op Rates		\Box	· · · · · · · · · · · · · · · · · · ·	1												T
	2-Wire Voice Grade Loop (SL 1) - Zone 1		1	UEPRG	UEPLX	9.77											I
	2-Wire Voice Grade Loop (SL 1) - Zone 2	1	2	UEPRG	UEPLX	13.88											\perp
	2-Wire Voice Grade Loop (SL 1) - Zone 3	 	3	UEPRG	UEPLX	24.63					ļ						4
2-Wire	/oice Grade Line Port Rates (RES - PBX)	 									ļ						+-
	2-Wire VG Unbundled Combination 2-Way PBX Trunk Port - Res	ł		UEPRG	UEPRO	2.17	174.81	100.65	75.88	12.73							1
FEATU	RES	1		our na	OLI IIO		174.01	100.03	75.86	12.73	 						+
	All Features Offered	1		UEPRG	UEPVF	2.26	0.00	0.00		· · · · · · · · · · · · · · · · · · ·	 	l					1
	CURRING CHARGES (NRCs) - CURRENTLY COMBINED										I						
	2-Wire Voice Grade Loop/ Line Port Combination (PBX) - Conversion - Switch-As-Is			UEPRG	USAC2		8.45	1.91									
	2-Wire Voice Grade Loop/ Line Port Combination (PBX) - Conversion - Switch with Change			UEPRG	USACC		8.45	1,91									Γ
					+		0,40										+
ADDITIO	DNAL NRCs 2-Wire Volce Grade Loop/ Line Port Combination (PBX) -	1					ļ		· '	1		i					

			T				10.54	00.26	43.56	120.38	18.36	SDDSX	NEPPX	5	T	Non-Wire Direct Serve Channel Voice Grade	
									43.56	120.38	12.92	SDDSX	VEPPX	J.		Non-Wire Direct Serve Channel Voice Grade	
									74.S8	135.75	78.0£	XHLS9	X443U	3		Local Channel Voice grade, per termination	
									74.S8	135.75	04.71	XHLS9	X443U	2		Local Channel Voice grade, per termination	
							12.01	63.53	74.S8	135.75	12.24	P2JHX	X443U	ı,		Local Channel Voice grade, per termination	
														L		ON PREMISES EXTENSION CHANNELS	0/440
			ŀ						€8.0	££.8	1	าราสยา	NEPPX) [Premise	
																Unbundled Miscellaneous Rate Element, Tag Loop at End User	
									98.7	98.7					ľ	PBX Subsequent Activity - Change/Rearrange Multilline Hunt Group	
									00.0	00.0	00.0	SSASU	VEPPX			2-Wire Voice Grade Loop/ Line Port Combination (PBX) - Subsequent Activity	
										 				+		IONAL NRCs	HUUA
									16.1	St/8		navcc	NEPPX	1		Conversion - Switch with Change	
1	i								,,,,	150		000011	7610211	ł	- 1	2-Wire Voice Grade Loop/ Line Port Combination (PBX) -	- 1
									16.1	St/8		navcs	X993U	-		Conversion - Switch-As-Is	
- 1	l.									1		1 00.0	, , , , , , , , , , , , , , , , , , , ,	1		2-Wire Voice Grade Loop/ Line Port Combination (PBX) -	- 1
									· · · · · · · · · · · · · · · · · · ·	 	- 	 		1		ЕСПЕВІМО СНАВОЕЗ (МЯСЯ) - СПЕВЕЙТГУ COMBINED	HNON
									00.0	00.0	5.26	HVABU	Kaaan	++	+	All Features Offered	uno.
									000	1000	36.6	3/4311	Kaaaii	1			FEATL
							12.73	88.27	100.65	18.471	71.5	NEPXS	NEPPX	+		2-Wire Voice Unburstled 1-Way Outgoing PBX Measured Port	17877
														+		Discount Room Calling Port	
- 1	l						12,73	88.2T	100.65	18.471	21.5	OX93U	XAABN		- 1		- 1
														1 1		2-Wire Voice Unbundled 1-Way Outgoing PBX HoteVHospital	
		- 1			1		12.73	88.87	100.65	174.81	71.5	MX43U	xaa∋u			Room Calling Port	
																2-Wire Voice Unburdled 2-Way PBX HoteVHospital Economy	
1	i						12.73	88.87	39.001	18.471	21.5	UEPXL	XA43U			Administrative Calling Port	
																2-Wire Voice Unbundled 2-Way PBX Hotel/Hospital Economy	
			i				12,73	88.27	100.65	18.471	71.5	UEPXE	VEPPX	1 1	l	Сараріе Роп	
														1		C-Wire Voice Unbundled PBX LD Terminal Switchboard IDD	
							12.73	88.27	100.65	18.471	21.5	OX4∃U	NEPPX			2-Wire Voice Unbundled PBX LD Terminal Switchboard Port	
							12.73	88.27	100.65	18.471	21.5	DEPXC	VEPPX	1		2-Wire Voice Unbundled PBX LD DDD Terminals Port	
							12.73	75.88	100.65	18.471	71.5	8x43U	ЛЕРРХ			2-Wire Voice Unbundled PBX Toll Terminal Hotel Ports	
									39.001	18.471	21.2	AX93U	VEPPX			2-Wire Voice Unbundled 2-Way Combination PBX Usage Port	
									39.001	18.471	217	QJ43U	X993U			2-Wire Voice Unbundled PBX LD Terminal Ports	
							12.73	88.27	100.65	18.471	71.2	rad3U	X993U			Line Side Unbundled Incoming PBX Trunk Port - Bus	
							12.73	88.27	100.65	18.471	2.17	OGGEDO	X993U			Line Side Unbundled Outward PBX Trunk Port - Bus	
							12.73	88.27	100.65	18.471	21.2	UEPPC	VEPPX			Line Side Unbundled Combination 2-Way PBX Trunk Port - Bus	
	ì										1	1 1		1 1			- 1
										1				1		Voice Grade Line Port Rates (BUS - PBX)	S-Wire
											24.63	XJ43U	ИЕРРХ	3		2-Wire Voice Grade Loop (SL 1) - Zone 3	
											13.88	NEPLX	NEPPX	5		S-Wire Voice Grade Loop (SL 1) - Zone 2	
											77.6	NEPLX	VEPPX	1		2-Wire Voice Grade Loop (SL 1) - Zone 1	
												1.7.15211	,,,,,,,,,,,,,,,,,,,,,,,,,,,,,,,,,,,,,,,	 		sates qoo.	ONE C
									-	 	26.80			-		S-Wire VG Loop/Port Combo - Zone 3	
										 	16.05			+		S-Wire VG Loop/Port Combo - Zone 2	
											16.11			+		S-Wire VG Loop/Port Combo - Zone 1	
					<u> </u>									+		on/Loop Combination Rates	IN SMIC
										+	·- 					E VOICE GRADE LOOP WITH 2-WIRE LINE PORT (BUS - PBX)	
									00.0	00.0	1600.0	MVTFU	DEPRG			Of Fraction Mile	Jaim C
									000	1000	10000	10,42711	300311		- 1	Interoffice Transport - Dedicated - 2 Wire Voice Grade - Per Mile	
									31.78	98.74	S5.32	SVT1U	DEPRG	+		Termination	+
									02.70	30.27	00 30	1 671	Judani	1 1	ŀ	Interoffice Transport - Dedicated - 2 Wire Voice Grade - Facility	ĺ
					· · · · · · · · · · · · · · · · · · ·									+		IDEFICE TRANSPORT	W2 IN
							10.54	00.86	43.56	120.38	32.58	SDDSX	סבועמ	1-0-		Non-Wire Direct Serve Channel Voice Grade	MITER
					ļ		PS 01	00.86	93.5h				DEPRG	3			
-+					 	 	10.54	00.36	92.EA	120.38	36.31	SDDSX	UEPRG	- 5		Non-Wire Direct Serve Channel Voice Grade	
					 	 	10.51	£8.69			12.92	SDD2X	DEPRG	1		Non-Wire Direct Serve Channel Voice Grade	
					 		10.51	£2.53 £3.53	74.58	135,75	78.06	P2JHX	DEPRG	3		Local Channel Voice grade, per termination	
						 	10.51		74.58	27.261	04.71	XHCS4	ÐH4∃U	2		Local Channel Voice grade, per termination	
					ļ	 	1001	63.53	74.58	27.251	12.24	XHLS9	ÐH4∃U	Į.		Local Channel Voice grade, per termination	
				·			ļ 	ļ	60.0	90.0		1-5,5.5	P11	4		N PREMISES EXTENSION CHANNELS	OFF/OI
l	l				1		i	·	68.0	EE.8	1	JTBRU	อศฯสบ	1		Premise	
						 			98.7	98.7						PBX Subsequent Activity - Change/Rearrange Multiline Hunt Group Unbundled Miscellaneous Rate Element, Tag Loop at End User	
																PRX Subsequent Activity Change Maintaine Manager	
	NAMOS	NAMOS	(\$)zətsA NAMOS	NAMOS	I MAMOR	SOMEC	l'bbA	Nonrecurring First	l'bbA	Nonrecu texi=	ემ <u>ყ</u>			+			
1	Manual Svo Order va. Electronic- Disc Add'i	Manual Svc Order va. Electronic- Disc 1st	Manual Svc Order va. Electronic- l'bbA	Manual Svc Order va, Electronic- 1 at	Manually per LSR	Elec per LSR			(\$)S∃IAA		-	neoc	BCS	auo <u>z</u>	mitetril	STNEMENTS	уяо
	Charge -	- agrado	Charge -	- еблачО		Submitted	i					1		1			
1	Incrementa	Incremental	Incremental	S :tnemdosttA Istnamatori	Svc Order	Svc Order	L								L	ED NETWORK ELEMENTS - Florida	

NOUNDLE	D NETWORK ELEMENTS - Florida	,								···			Altachment: 2				₩
TEGORY	RATE ELEMENTS	Interim	Zone	BCS	usoc			RATES(\$)			Svc Order Submitted Elec per LSR	Svc Order Submitted Manually per LSR	Incremental Charge - Manual Svc Order vs. Electronic- 1 st	Incremental Charge - Manual Svc Order vs. Electronic- Add'l	Incremental Charge - Manual Svc Order vs. Electronic- Disc 1st	Incremental Charge - Manual Svo Order vs. Electronic- Disc Add'I	
						Rec	Nonrec		Nonrecurring					Rates(\$)			
	No. West District Co. 10	ļ					First	Add'l	First	Add'l	SOMEC	SOMAN	SOMAN	SOMAN	SOMAN	SOMAN	
INTER	Non-Wire Direct Serve Channel Voice Grade OFFICE TRANSPORT		3	UEPPX	SDD2X	32.58	120.38	43.56	95.00	10.54							L
INTERN	Interoffice Transport - Dedicated - 2 Wire Voice Grade - Facility																↓
	Termination]	UEPPX	U1TV2	25.32	47.35	04.70]		1	!					1
	Interoffice Transport - Dedicated - 2 Wire Voice Grade - Per Mile			UEFFA	GIIVZ	25.32	47.35	31.78									+
İ	or Fraction Mile		i	UEPPX	UITVM	0.0091	0.00	0.00	i i								
2-WIRE	VOICE GRADE LOOP WITH 2-WIRE ANALOG LINE COIN POR	†		01.17	1	0.0001	0.00	0.00			 					··	+
UNE P	ort/Loop Combination Rates	T			<u> </u>							ļ <u>-</u>					+
	2-Wire VG Coin Port/Loop Combo – Zone 1				1	11.94					 			·			
	2-Wire VG Coin Port/Loop Combo – Zone 2					16.05					·	 					+
	2-Wire VG Coin Port/Loop Combo – Zone 3					26.80											†
UNE Lo	pop Rates		L														
	2-Wire Voice Grade Loop (SL1) - Zone 1	ļ	1	UEPCO	UEPLX	9.77											
	2-Wire Voice Grade Loop (SL1) - Zone 2	 	2	UEPCO	UEPLX	13.88											
2 /4/:	2-Wire Voice Grade Loop (SL1) - Zone 3	-	3	UEPCO	UEPLX	24.63											\Box
Z-Wire	Voice Grade Line Ports (COIN) 2-Wire Coin 2-Way with Operator Screening and Blocking: 011,										ļ						1
	900/976, 1+DDD (FL)			UEPCO	UEP2F	2.17	53.31	26.46	37.50	0.0~							
-		 		OLFOU	ULFZF	2.1/	53.31	∠6.46	27.50	8.37	 	ļ	ļ				+
	2-Wire Coin 2-Way with Operator Screening and 011 Blocking (FL)	1		UEPCO	UEPFA	2.17	53.31	26.46	27.50	8.37	1	1	1				ľ.
	2-Wire Coin 2-Way with Operator Screening and Blocking:	1	-	02.00	- OEITA	2.17	33.31	20.40	27.30	0.37	 					• • • • • • • • • • • • • • • • • • • •	+
	900/976, 1+DDD, 011+, and Local (FL)			UEPCO	UEPCG	2.17	53.31	26.46	27.50	8.37	1						
	2-Wire Coin Outward with Operator Screening and 011 Blocking	 					- 50.01	20.40	27.50	0.07	 	·					+-
1	(AL, FL)	1		UEPCO	UEPRK	2.17	53,31	26.46	27.50	8.37	1						l
	2-Wire Coin Outward with Operator Screening and Blocking:	1			1						 					· · · · · · · · · · · · · · · · · · ·	+
	900/976, 1+DDD, 011+ (FL)	1		UEPCO	UEPOF	2.17	53.31	26.46	27.50	8.37			-				
	2-Wire Coin Outward with Operator Screening and Blocking:				T						1						1
	900/976, 1+DDD, 011+, and Local (FL, GA)			UEPCO	UEPCQ	2.17	53.31	26.46	27.50	8.37							1
	2-Wire 2-Way Smartline with 900/976 (all states except LA)			UEPCO	UEPCK	2.17	53.31	26.46	27.50	8.37							
							· I										
	2-Wire Coin Outward Smartline with 900/976 (all states except LA)			UEPCO	UEPCR	2.17	53.31	26.46	27.50	8.37							
ADDIT	ONAL UNE COIN PORT/LOOP (RC)	ļ															
NOND	UNE Coin Port/Loop Combo Usage (Flat Rate) ECURRING CHARGES - CURRENTLY COMBINED			UEPCO	URECU	1.86	0.00	0.00	0.00	0.00							
NONE	2-Wire Voice Grade Loop / Line Port Combination - Conversion -		1		-												┿
	Switch-as-is	-		UEPCO	USAC2		0.102	0.400									
	2-Wire Voice Grade Loop / Line Port Combination - Conversion -	 		UEFCC	USACZ		0.102	0.102									+
İ	Switch with change			UEPCO	USACC		0.102	0.102									1
ADDIT	ONAL NRCs	 		02,00	CUACO	 	0.102	0.102			 	 			·		+
	2-Wire Voice Grade Loop/Line Port Combination - Subsequent	1	· ·								 		-				+
	Activity			UEPCO	USAS2		0.00	0.00			ļ	i					
	Unburndled Miscellaneous Rate Element, Tag Loop at End User	T			1	···	2.00					t					+
	Premise	L	L	UEPCO	URETL		8.33	0.83				l					1
	VOICE LOOP/ 2WIRE VOICE GRADE IO TRANSPORT/ 2-WIRE	LINE PO	ORT (R	ES)			-										1
UNE P	ort/Loop Combination Rates	T	T														\top
	2-Wire VG Loop/IO Tranport/Port Combo - Zone 1			•		14.64											\Box
	2-Wire VG Loop/IO Tranport/Port Combo - Zone 2					19.80											$oldsymbol{\Box}$
	2-Wire VG Loop/IO Tranport/Port Combo - Zone 3					33.27											
UNE L	pop Rates	1	L														1_
	2-Wire Voice Grade Loop (SL2) - Zone 1	ļ	1	UEPFR	UECF2	12.24											
	2-Wire Voice Grade Loop (SL2) - Zone 2	}	2	UEPFR	UECF2	17.40			ļ			ļ					4
2 1865	2-Wire Voice Grade Loop (SL2) - Zone 3	 -	3	UEPFR	UECF2	30.87					 			ļ. <u>.</u>		L	+
∠-wire	Voice Grade Line Port Rates (Res) 2-Wire voice unbundled port - residence	 		UEPFR	UEPRL	2.40	174.81	100.65	75.88	10 70	 	ļ					+
	2-Wire voice unbundled port with Caller ID - res	 	 	UEPFR	UEPRC	2.40	174.81	100.65	75.88	12.73 12.73	 	 	ļ	 		 	+-
	2-Wire voice unburidled port outgoing only - res	1	 -	UEPFR	UEPRO	2.40	174.81	100.65	75.88	12.73		 		 			+
	e ma toros arbaixinos port otilgoring only - 168	+	 	001111	1 021110	4.40	174.01	100.65	13.66	12./3	 			 			+
- 1	2-Wire voice unbundled Florida Area Calling with Caller ID - res	1		UEPFR	UEPAF	2.40	174.81	100.65	75.88	12.73		1		l			1
	2-Wire voice unbundles res, low usage line port with Caller ID	$\overline{}$	<u> </u>	~=':!!	1 21 73	2.70	1,7.01	100.00	75.00	14.73	 	 					1
	(LUM)			UEPFR	UEPAP	2.40	174.81	100.65	75.88	12.73			j l				1
INTER	OFFICE TRANSPORT	t		T	1	1		.00.00		12.70		 	l				1
	Interoffice Transport - Dedicated - 2 Wire Voice Grade - Facility	1				<u> </u>					 	l	 	<u> </u>			1-
t	Termination	1	1	UEPFR	U1TV2	25.32	47.35	31.78			1	[Į į	1			1

NDUN	ULE	NETWORK ELEMENTS - Florida	γ		· · · · · · · · · · · · · · · · · · ·							····		Attachment: 2	,		ļ <u> </u>	4-
TEGOI	RY	RATE ELEMENTS	Interim	Zone	BCS	usoc			RATES(\$)			Svc Order Submitted Elec per LSR	Svc Order Submitted Manually per LSR	Incremental Charge - Manual Svc Order vs. Electronic- 1st	Charge - Manual Svc Order vs. Electronic- Add'l	Incremental Charge - Manual Svc Order vs. Electronic- Disc 1st	Incremental Charge - Manual Svc Order vs. Electronic- Disc Add'l	
			 -			-	Rec	Nonred First		Nonrecurring			T = 2		Rates(\$)		,	4
		Interoffice Transport - Dedicated - 2 Wire Voice Grade - Per Mile				 		FRSL	Add'I_	First	Addʻl	SOMEC	SOMAN	SOMAN	SOMAN	SOMAN	SOMAN	┯
		or Fraction Mile			UEPFR	1L5XX	0.0091					Ì]	
FE	ATU	RES					0.0001					 	 					+-
		All Features Offered	1		UEPFR	UEPVF	2.26	0.00	0.00	 		 	 	·			 	+-
N		CURRING CHARGES (NRCs) - CURRENTLY COMBINED								 		 	 	 	·		 	+-
- 1		2-Wire Loop / Dedicated IO Transport / 2 Wire Line Port																+
		Combination - Conversion - Switch-as-is	ļ		UEPFR	USAC2		16.97	3.73									1
		2-Wire Loop / Dedicated IO Transport / 2 Wire Line Port	1	l i								1						Т
		Combination - Conversion - Switch-With-Change	 -	-	UEPFR	USACC		16.97	3.73									L
		Unbundled Miscellaneous Rate Element, Tag Designed Loop at End User Premise			LIEDED						i i							T
-		VOICE LOOP/ 2WIRE VOICE GRADE IO TRANSPORT/ 2-WIRE	LINE D	DT (D	UEPFR	URETN		11.21	1.10			ļ	ļ					┸
		rt/Loop Combination Rates	LINE PO	JRT (B	08)					ļ		ļ <u> </u>	}					1
		2-Wire VG Loop/IO Tranport/Port Combo - Zone 1	 -		 	 	14.64			 		 	 				ļ	+
-		2-Wire VG Loop/IO Tranport/Port Combo - Zone 2	 			 	19.80			 	 		 				 	+
		2-Wire VG Loop/IO Tranport/Port Combo - Zone 3	 		 	 	33.27					 	 	<u> </u>				+
Ū		op Rates	1			1	55.27			 	l	 	 				 	+
		2-Wire Voice Grade Loop (SL2) - Zone 1	<u> </u>	1	UEPFB	UECF2	12.24					 	 -					+
$oldsymbol{oldsymbol{oldsymbol{oldsymbol{\Box}}}$		2-Wire Voice Grade Loop (SL2) - Zone 2		2	UEPFB	UECF2	17.40					 	 					t
\perp		2-Wire Voice Grade Loop (SL2) - Zone 3		3	UEPFB	UECF2	30.87											†
2-		oice Grade Line Port (Bus)	1									T	1					+
		2-Wire voice unbundled port without Caller ID - bus			UEPFB	UEPBL	2.40	174.81	100.65	75.88	12.73		1				İ	+
		2-Wire voice unbundled port with Caller + E484 ID - bus			UEPFB	UEPBC	2.40	174.81	100.65	75.88	12.73							Т
_		2-Wire voice unbundled port outgoing only - bus			UEPFB	UEPBO	2.40	174.81	100.65	75.88	12.73		Ī					T
\bot		2-Wire voice unbundled incoming only port with Caller ID - Bus	<u> </u>		UEPFB	UEPB1	2.40	174.81	100.65	75.88	12.73							Ι
_ IN	TERO	FFICE TRANSPORT	ļ															Г
ı		Interoffice Transport - Dedicated - 2 Wire Voice Grade - Facility	1															
		Termination	4		UEPFB	U1TV2	25.32	47.35	31.78			l	<u> </u>					L
- (ļ	Interoffice Transport - Dedicated - 2 Wire Voice Grade - Per Mile or Fraction Mile	1		UEPFB						1	İ	1	}	`	}	}	1
	EATUR		├	├	UEPFB	1L5XX	0.0091					ļ					ļ	+
		All Features Offered	 	 	UEPFB	UEPVF	2.26	0.00	0.00			<u> </u>	 					4-
- N		CURRING CHARGES (NRCs) - CURRENTLY COMBINED	 		UCFFB	UEFVF	2.26	0.00	0.00	ļ			ļ				ļ	+-
+		2-Wire Loop / Dedicated IO Transport / 2 Wire Line Port	 	 		+				 		 	 				 	+
		Combination - Conversion - Switch-as-is	1	1	UEPFB	USAC2		16.97	3.73			1	1					
\neg		2-Wire Loop / Dedicated IO Transport / 2 Wire Line Port	 	 	55.115	1 00/102		10.07	3.70	 		 	 				 	+
		Combination - Conversion - Switch with change			UEPFB	USACC		16.97	3.73			1	1		1			
		Unbundled Miscellaneous Rate Element, Tag Designed Loop at	1			1			0110	t							<u> </u>	+
.	!	End User Premise			UEPFB	URETN		11.21	1.10		1	1	1				ĺ	1
		VOICE LOOP/ 2WIRE VOICE GRADE IO TRANSPORT/ 2-WIRE	LINE P	ORT (P	BX)					I				1				T
U		rt/Loop Combination Rates	1															Γ
1		2-Wire VG Loop/IO Tranport/Port Combo - Zone 1	1				14.64						1		L			\perp
-		2-Wire VG Loop/IO Tranport/Port Combo - Zone 2	ļ	ļ			19.80											1
		2-Wire VG Loop/IO Tranport/Port Combo - Zone 3	-				33.27						<u> </u>					Ŧ
lu		op Rates	 	 		 			L	ļ	ļ	<u> </u>	ļ	 	ļ			1
+		2-Wire Volce Grade Loop (SL2) - Zone 1	 	1	UEPFR	UECF2	12.24	L		 	<u> </u>	<u> </u>	ļ		ļ	ļ	ļ	+
		2-Wire Voice Grade Loop (SL2) - Zone 2	+	2	UEPFP	UECF2	17.40						<u> </u>	ļ				+
+		2-Wire Voice Grade Loop (SL2) - Zone 3	 	3	UEPFP	UECF2	30.87			-		ļ			ļ		 	+
12-	wite /	oice Grade Line Port Rates (BUS - PBX)	+			+	 						 	ļ	 	ļ	 	+
		Line Side Unbundled Combination 2-Way PBX Trunk Port - Bus		i	UEPEP	UEPPC	2.40	174.81	100.65	75.88	12.73	1	1		1		1	1
+		Line Side Unbundled Combination 2-way PBX Trunk Port - Bus	 	 	UEPFP	UEPPO	2.40	174.81	100.65	75.88	12.73	 	 	 	 		 	+
-+-		Line Side Unbundled Incoming PBX Trunk Port - Bus	+	 	UEPFP	UEPP1	2.40	174.81	100.65	75.88	12.73	 	 	 	 		 	+
+		2-Wire Voice Unbundled PBX LD Terminal Ports	1	†	UEPFP	UEPLD	2.40	174.81	100.65	75.88	12.73	 	 		 		t	+
+		2-Wire Voice Unbundled 2-Way Combination PBX Usage Port	1	 	UEPFP	UEPXA	2.40		100.65	75.88	12.73	 	†	t	t	 	 	+
+		2-Wire Voice Unbundled PBX Toll Terminal Hotel Ports	1		UEPFP	UEPXB	2.40		100.65	75.88	12.73		 	· · · · · · · · · · · · · · · · · · ·	l		l	†
		2-Wire Voice Unbundled PBX LD DDD Terminals Port		1	UEPFP	UEPXC	2.40		100.65	75.88	12.73		 					十
-		2-Wire Voice Unbundled PBX LD Terminal Switchboard Port		1	UEPFP	UEPXD	2.40		100.65	75.88	12.73		1	<u> </u>			<u> </u>	1
		2-Wire Voice Unbundled PBX LD Terminal Switchboard IDD		T	l	1	1	I		1	1	1	T	1	T	1	l	Τ
		Capable Port			UEPFP	UEPXE	2.40	174.81	100.65	75.88	12.73			I	L		L	\perp
\top		2-Wire Voice Unbundled 2-Way PBX Hotel/Hospital Economy				1												Т
		Administrative Calling Port			UEPFP	UEPXL	2.40	174.81	100.65	75.88	12.73	L	L		L		<u> </u>	\perp
T		2-Wire Voice Unbundled 2-Way PBX Hotel/Hospital Economy	1										1					1
- 1	- 1	Room Calling Port	1	1	UEPFP	UEPXM	2.40	174.81	100.65	75.88	12.73	1	1	1	1)	1	1

POWDER	D NETWORK ELEMENTS - Florida		,			,							Attachment: 2				1-
EGORY	RATE ELEMENTS	Interim	Zone	BCS	USOC			RATES(\$)			Svc Order Submitted Elec per LSR	Svc Order Submitted Manually per LSR	Incremental Charge - Manual Svc Order vs. Electronic- 1st	Incremental Charge - Manual Svc Order vs. Electronic- Add'l	Incremental Charge - Manual Svc Order vs, Electronic- Disc 1st	Incremental Charge - Manual Svc Order vs. Electronic- Disc Add'l	1
			<u> </u>			Rec	Nonrec First	Add'i	Nonrecurring First	Add'l	SOMEC	SOMAN	SOMAN	Rates(\$)	SOMAN	SOMAN	+
	2-Wire Voice Unbundled 1-Way Outgoing PBX Hotel/Hospital						11131	Audi	11130	Addi	SOMEC	SCIVIAIN	SOWIAIN	SUMAN	SOMAIN	SOWAN	+-
	Discount Room Calling Port			UEPFP	UEPXO	2.40	174.81	100.65	75.88	12.73	l						
	2-Wire Voice Unbundled 1-Way Outgoing PBX Measured Port			UEPFP	UEPXS	2.40	174.81	100.65	75.88	12.73							+-
INTERC	FFICE TRANSPORT	i				2.40	174.01	100.03	75.00	12.73	· · · · · · · · · · · · · · · · · · ·				·		+
	Interoffice Transport - Dedicated - 2 Wire Voice Grade - Facility																+-
	Termination	1	1	UEPFP	U1TV2	25.32	47.35	31.78		1							1
	Interoffice Transport - Dedicated - 2 Wire Voice Grade - Per Mile							0.1170			 						+
	or Fraction Mile		l	UEPFP	1L5XX	0.0091						l .					
FEATUR	RES										 						+-
	All Features Offered			UEPFP	UEPVF	2.26	0.00	0.00			 						+-
NONRE	CURRING CHARGES (NRCs) - CURRENTLY COMBINED							0.00									+-
	2-Wire Loop / Dedicated IO Transport / 2 Wire Line Port											-			*		+
	Combination - Conversion - Switch-as-is		l	UEPFP	USAC2		16.97	3.73				į					
	2-Wire Loop / Dedicated IO Transport / 2 Wire Line Port	I															+-
	Combination - Conversion - Switch with change	L	l	UEPFP	USACC		16.97	3.73	l	l	1	1					1
	Unbundled Miscellaneous Rate Element, Tag Designed Loop at							30		l							+
.	End User Premise	l	l	UEPFP	URETN		11.21	1.10		1	1						
2-WIRE	VOICE GRADE LOOP- BUS ONLY - WITH 2-WIRE DID TRUNK	PORT						0		l	·						+
UNE Po	rt/Loop Combination Rates	·															+-
	2-Wire VG Loop/2-Wire DID Trunk Port Combo - UNE Zone 1					21.95					 					· · · · · · · · · · · · · · · · · · ·	+-
	2-Wire VG Loop/2-Wire DID Trunk Port Combo - UNE Zone 2				***************************************	27.11					 						+-
	2-Wire VG Loop/2-Wire DID Trunk Port Combo - UNE Zone 3	1	1			40.58					 						+-
	op Rates					10.00					 						+
	2-Wire Analog Voice Grade Loop - (SL2) - UNE Zone 1		1	UEPPX	UECD1	12.24											+-
	2-Wire Analog Voice Grade Loop - (SL2) - UNE Zone 2		2	UEPPX	UECD1	17.40					 						+
	2-Wire Analog Voice Grade Loop - (SL2) - UNE Zone 3		3	UEPPX	UECD1	30.87					ļ						+-
UNE Po											 						+-
	Exchange Ports - 2-Wire DID Port		· · · · · · · · · · · · · · · · · · ·	UEPPX	UEPD1	9.71	214.16	98.29			· · · · · · · · · · · · · · · · · · ·						+-
	CURRING CHARGES - CURRENTLY COMBINED		i	<u> </u>			211.10	00.23			 						+
	2-Wire Voice Grade Loop / 2-Wire DID Trunk Port Combination -		· · · · · ·							 	 						+
	Switch-as-is		1	UEPPX	USAC1		7.85	1.87				1					1
	2-Wire Voice Grade Loop / 2-Wire DID Trunk Port Conversion with						7.00										+-
	BellSouth Allowable Changes)	ì	UEPPX	USA1C	ì	7.85	1.87	ì)						
	DNAL NRCs		 	3-7777	00/1/0		7.00	1.07		†	 						+-
	2-Wire DID Subsequent Activity - Add Trunks, Per Trunk		 	UEPPX	USAS1		32.26	32.26		 	 						+
	Unbundled Miscellaneous Rate Element, Tag Designed Loop at		 								 						+
	End User Premise		l	UEPPX	URETN	1	11.21	1.10	1								1
	one Number/Trunk Group Establisment Charges	· · · · · ·					11.21			 	 						+-
	DID Trunk Termination (One Per Port)	 		UEPPX	NDT	0.00	0.00	0.00		 	 						+
	DID Numbers, Establish Trunk Group and Provide First Group of		 			1	J.00	0.00			 	-					+
	20 DID Numbers			UEPPX	NDZ	0.00	0.00	0.00	1	1		İ					1
	Additional DID Numbers for each Group of 20 DID Numbers	†		UEPPX	ND4	0.00	0.00	0.00		 		 					+
	DID Numbers, Non-consecutive DID Numbers , Per Number			UEPPX	ND5	0.00	0.00	0.00	 	<u> </u>	 	 					+-
	Reserve Non-Consecutive DID numbers	 	 	UEPPX	ND6	0.00	0.00	0.00		 	 						+-
	Reserve DID Numbers	!	 	UEPPX	NDV	0.00	0.00	0.00		1	 						+-
	ISDN DIGITAL GRADE LOOP WITH 2-WIRE ISDN DIGITAL LINI	E SIDE E	TRO	V	1404	0.00	0.00	0.00	 	 		 		_			+-
	ort/Loop Combination Rates	SIDE F	7.11			 			l	 	 		 		ļ		+
	2W ISDN Digital Grade Loop/2W ISDN Digital Line Side Port -	 							 			 					+
	UNE Zone 1	1		,		23.63					1	1					
	2W ISDN Digital Grade Loop/2W ISDN Digital Line Side Port -	 				23.03			 	 	 						+
1 !	2W ISDN Digital Grade Loop/2W ISDN Digital Line Side Port -	1				30.05			1	1					i		
-+	2W ISDN Digital Grade Loop/2W ISDN Digital Line Side Port -		-			30.05				 	 						+
	UNE Zone 3	1				46.84						1	1				
	op Rates	 	 			40.04				 							+-
D.45 FO	2-Wire ISDN Digital Grade Loop - UNE Zone 1	 	1	UEPPB UEPPR	USL2X	15.25				 	 						+-
-++	2. THIS TODIT DIGITAL GLADE COOP - ONE ZONE I	 	 '- -	OLIFE OEFFR	UOLZA	15.23					 	 					+
	2-Wire ISDN Digital Grade Loop - UNE Zone 2		2	UEPP8 UEPPR	USL2X	21.67					1	l					1
		 									ļ						+-
	2-Wire ISDN Digital Grade Loop - UNE Zone 3	 	3	UEPPB UEPPR	USL2X	38.46						 					+
			 	UEPPR	UEPPR	8.38	194.52	1.000		1	}						+-
UNE Po							1 194 52	145.09	1	I	i .	1	1				1
UNE Po	Exchange Port - 2-Wire ISDN Line Side Port		 							 	 	·					-
UNE Po	Exchange Port - 2-Wire ISDN Line Side Port			UEPPB	UEPPB	8.38	194.52	145.09									I
UNE Po																	E

NARONDE	ED NETWORK ELEMENTS - Florida		т										Attachment: 2				
ATEGORY	RATE ELEMENTS	Interim	Zone	BCS	usoc		Nonre	RATES(\$)	Noneousia	Diagonace	Svc Order Submitted Elec per LSR	Svc Order Submitted Manually per LSR	Incremental Charge - Manual Svc Order vs. Electronic- 1st	Incremental Charge - Manual Svc Order vs. Electronic- Add'l	Incremental Charge - Manual Svc Order vs. Electronic- Disc 1st	incremental Charge - Manual Svc Order vs. Electronic- Disc Add'l	
		-	 	<u> </u>		Rec	First	Add'l	Nonrecurring First	Add'l	SOMEC	SOMAN	SOMAN	Rates(\$) SOMAN	SOMAN	SOMAN	├
ADDI	TIONAL NRCs	 					1 1150	Adui	FIISL	Addi	SUMEC	SUMAIN	SUMAN	SUMAN	SUMAN	SUMAN	
	Unbundled Miscellaneous Rate Element, Tag Designed Loop at	 	 														₩
	End User Premise		ļ	UEPPB UEPPR	URETN		11.21	1.10									i
	Unbundled Miscellaneous Rate Element, Tag Loop at End User		 	OLITO OLITA	OHETIN		11.21	1.10									
	Premise		1	UEPPB UEPPR	URETL		8.33	0.83									1
в-сн	ANNEL USER PROFILE ACCESS:		-	GCTTO GCTTT	OITETE		0.00	0.03			···						—
	CVS/CSD (DMS/5ESS)	-		UEPPB UEPPR	U1UCA	0.00	0.00	0.00									┼
	CVS (EWSD)	 	 	UEPPB UEPPR	U1UCB	0.00	0.00	0.00									┼—
	CSD	 		UEPPB UEPPR	UIUCC	0.00	0.00	0.00									
В-СН.	ANNEL AREA PLUS USER PROFILE ACCESS: (AL,KY,LA,MS SC	.MS. &	TN)	GENTE GENTA	.0.000	0.00	0.00	0.00									-
	TERMINAL PROFILE	1	1														
	User Terminal Profile (EWSD only)	T		UEPPB UEPPR	U1UMA	0.00	0.00	0.00			 			-			+
VERT	ICAL FEATURES	· · · · ·				5.50	3.30	V.V0			 						
	All Vertical Features - One per Channel B User Profile	T		UEPPB UEPPR	UEPVF	2.26	0.00	0.00			 						
INTER	ROFFICE CHANNEL MILEAGE		Τ				2.20					i	·				1-
	Interoffice Channel mileage each, including first mile and facilities	1	[· · · · · · · · · · · · · · · · · · ·	·					1
	termination		L :	UEPPB UEPPR	M1GNC	25.3291	47.35	31.78	18.31	7.03							1
	Interoffice Channel mileage each, additional mile		T	UEPPB UEPPR	M1GNM	0.0091	0.00	0.00									\vdash
IBUNDLED	CENTREX PORT/LOOP COMBINATIONS - COST BASED RATE	S						•								-	_
UNE-	P CENTREX - 1AESS - (Valid in AL,FL,GA,KY,LA,MS,&TN only)																
2-Wire	e VG Loop/2-Wire Voice Grade Port (Centrex) Combo																-
UNE	Port/Loop Combination Rates (Non-Design)													****			
	2-Wire VG Loop/2-Wire Voice Grade Port (Centrex) Port Combo -																
	Non-Design					11.94	i										i
	2-Wire VG Loop/2-Wire Voice Grade Port (Centrex)Port Combo -		1							• • • • • • • • • • • • • • • • • • • •							\vdash
1	Non-Design					16.05					ł						
	2-Wire VG Loop/2-Wire Voice Grade Port (Centrex)Port Combo -																
- 1	Non-Design					26.80					1	1					
UNE	Port/Loop Combination Rates (Design)	ļ —															
	2-Wire VG Loop/2-Wire Voice Grade Port (Centrex) Port Combo -																
	Design	1				14.41											
	2-Wire VG Loop/2-Wire Voice Grade Port (Centrex)Port Combo -																
	Design		i i			19.57					1						1
	2-Wire VG Loop/2-Wire Voice Grade Port (Centrex)Port Combo -																
	Design	1				33.04					1						
UNE	Loop Rate		ļ —														
	2-Wire Voice Grade Loop (SL 1) - Zone 1		1	UEP91	UECS1	9.77					·····						
	2-Wire Voice Grade Loop (SL 1) - Zone 2		2	UEP91	UECS1	13.88											<u> </u>
	2-Wire Voice Grade Loop (SL 1) - Zone 3		3	UEP91	UECS1	24.63											
	2-Wire Voice Grade Loop (SL 2) - Zone 1		1	UEP91	UECS2	12.24		·									
	2-Wire Voice Grade Loop (SL 2) - Zone 2	T	2	UEP91	UECS2	17.40											
	2-Wire Voice Grade Loop (SL 2) - Zone 3		. 3	UEP91	UECS2	30.87											
UNE F	Ports																
All Sta	ates (Except North Carolina and Sout Carolina)							*								·····	
	2-Wire Voice Grade Port (Centrex) Basic Local Area	I		UEP91	UEPYA	2.17	53.31	26.46	27.50	8.37							
	2-Wire Voice Grade Port (Centrex 800 termination)Basic Local	Ī —	[•													
	Area	1	1	U # P91	UEPYB	2.17	53.31	26.46	27.50	8.37	1				ļ		1
	2-Wire Voice Grade Port (Centrex with Caller ID)Note1 Basic		1														
	Local Area	1		UEP91	UEPYH	2.17	53.31	26.46	27.50	8.37				j			1
	2-Wire Voice Grade Port (Centrex from diff Serving Wire Center)																
	Note 2, 3 Basic Local Area	1		UEP91	UEPYM	2.17	139.49	86.10	65.41	13.81			I				1
	2-Wire Voice Grade Port, Diff Serving Wire Center - 800 Service	1														******	
	Term - Basic Local Area		L :	UEP91	UEPYZ	2.17	139.49	86.10	65.41	13.81							1
	2-Wire Voice Grade Port terminated in on Megalink or equivalent -																
	Basic Local Area		L	UEP91	UEPY9	2.17	53.31	26.46	27.50	8.37							1
	2-Wire Voice Grade Port Terminated on 800 Service Term - Basic																
	Local Area	L		UEP91	UEPY2	2.17	53.31	26.46	27.50	8.37				j			1
Georg	jia and Florida Only					2.17											
	2-Wire Voice Grade Port (Centrex)			UEP91	UEPHA	2.17	53.31	26.46	27.50	8.37							
	2-Wire Voice Grade Port (Centrex 800 termination)			UEP91	UEPHB	2.17	53.31	26.46	27.50	8.37							
	2-Wire Voice Grade Port (Centrex with Caller ID)1			UEP91	UEPHH	2.17	53.31	26.46	27.50	8.37							
	2-Wire Voice Grade Port (Centrex from diff Serving Wire																
i	Center)2,3			UEP91	UEPHM	2.17	139.49	86.10	65.41	13.81				i			

BONDE	ED NETWORK ELEMENTS - Florida												Attachment: 2				丄
GORY	RATE ELEMENTS	Interim	Zone	BCS	usoc			RATES(\$)			Svc Order Submitted Elec per LSR	Svc Order Submitted Manually per LSR	Incremental Charge - Manual Svc Order vs. Electronic- 1st	Charge - Manual Svc Order vs. Electronic- Add'l	Incremental Charge - Manual Svc Order vs. Electronic- Disc 1st	Incremental Charge - Manual Svc Order vs. Electronic- Disc Add'l	
		<u> </u>			+	Rec	Nonre	aurring Add'l	Nonrecurring First	Disconnect Add'I	SOMEC	SOMAN	SOMAN	Rates(\$) SOMAN	SOMAN	SOMAN	+
	2-Wire Voice Grade Port, Diff Serving Wire Center 2,3 - 800						First	Addi	First	Addi	SOMEC	SUMAN	SUMAN	SUMAIN	SUMAN	SOWAN	+
1	Service Term	1	,	UEP91	UEPHZ	2.17	139.49	86.10	65.41	13.81							1
							100776			10.01							十
	2-Wire Voice Grade Port terminated in on Megalink or equivalent			UEP91	UEPH9	2.17	53.31	26 46	27.50	8.37	1						
	2-Wire Voice Grade Port Terminated on 800 Service Term			UEP91	UEPH2	2.17	53.31	26.46	27.50	8 37							T
Local	Switching																I
	Centrex Intercom Funtionality, per port			UEP91	URECS	0.7384											1
Featur										L							+
	All Standard Features Offered, per port			UEP91	UEPVF	2.26				ļ	ļ						+
+	All Select Features Offered, per port All Centrex Control Features Offered, per port		-	UEP91 UEP91	UEPVS	0.00 2.26	3/0 /0				 					L	+
NARS				OEF 51	- OLI VO	6.60			 		 						+
1	Unbundled Network Access Register - Combination	 		UEP91	UARCX	0.00	0.00	0.00	0.00	0.00	 						十
	Unbundled Network Access Register - Indial			UEP91	UAR1X	0.00	0.00	0.00	0.00	0.00							+
	Unbundled Network Access Register - Outdial			UEP91	UAROX	0.00	0.00	0.00	0.00	0.00							I
	laneous Terminations																T
2-Wire	Trunk Side																
	Trunk Side Terminations, each			UEP91	CENA6	8.73											_
Interof	tice Channel Mileage - 2-Wire	!									ļ						4
	Interoffice Channel Facilities Termination - Voice Grade		-	UEP91	MIGBC	25.32	ļ										+
Easter	Interoffice Channel mileage, per mile or fraction of mile e Activations (DS0) Centrex Loops on Channelized DS1 Service	ļ		UEP91	M1GBM	0.0091					 						+
	annel Bank Feature Activations								 				ļ			<u> </u>	+
D# C11	Feature Activation on D-4 Channel Bank Centrex Loop Slot			UEP91	1PQWS	0.66			 							L	+
	Teathie Activation on D-4 Chamiler Bank Centrex Coop Sict			OLF 51	11 0443	0.00				 	-		· · · · · · · · · · · · · · · · · · ·				+
	Feature Activation on D-4 Channel Bank FX line Side Loop Slot			UEP91	1PQW6	0.66					<u> </u>						1
	Frankrit Addition of D. A. Channel Book EV. X. only Cide Lang Class			HEBO	4DOW7	0.55			Ì								
	Feature Activation on D-4 Channel Bank FX Trunk Side Loop Slot Feature Activation on D-4 Channel Bank Centrex Loop Slot -	├		UEP91	1PQW7	0.66											+
	Different Wire Center			UEP91	1PQWP	0.66											
1	Feature Activation on D-4 Channel Bank Private Line Loop Slot			UEP91	1PQWV	0.66											
1											1						Ť
	Feature Activation on D-4 Channel Bank Tijle Line/Trunk Loop Slot	<u> </u>		UEP91	1PQWQ	0.66											4
	Feature Activation on D-4 Channel Bank WATS Loop Slot		-	UEP91	1PQWA	0.66			ļ <u> </u>	\			 			<u> </u>	+
Non-H	ecurring Charges (NRC) Associated with UNE-P Centrex																+
	Conversion - Currently Combined Switch-As-Is with allowed changes, per port			UEP91	USAC2		21.50	8.42	1								ł
	Conversion of Existing Centrex Common Block			UEP91	USACN		5.17	8.32			 						+
	New Centrex Standard Common Block			UEP91	MIACS	0.00		G.OL	 								$^{+}$
1	New Centrex Customized Common Block			UEP91	MIACC	0.00			1		 	 	l				†
	Secondary Block, per Block	 		UEP91	M2CC1	0.00			†				1				T
	NAR Establishment Charge, Per Occasion			UEP91	URECA	0.00					L						Ι
UNE-F	CENTREX - 5ESS (Valid in All States)								ļ								Ţ
	VG Loop/2-Wire Voice Grade Port (Centrex) Combo												ļ				1
UNE P	ort/Loop Combination Rates (Non-Design)	ļ	ļ	•													4
	2-Wire VG Loop/2-Wire Voice Grade Port (Centrex) Port Combo -	l		>			l					1					1
+	Non-Design 2-Wire VG Loop/2-Wire Voice Grade Port (Centrex)Port Combo -	 				11.94			ļ		 						+
-	2-Wire VG Loop/2-Wire Voice Grade Port (Centrex)Port Combo - Non-Design					16.05				1							
	2-Wire VG Loop/2-Wire Voice Grade Port (Centrex)Port Combo -	l			+	10.03	<u> </u>		 	 	 	 	l				+
	Non-Design	l			1	26.80				1			l				1
UNE P	ort/Loop Combination Rates (Design)				1		<u> </u>	,			†		l				T
7	2-Wire VG Loop/2-Wire Voice Grade Port (Centrex) Port Combo -				1	1											T
	Design Park Control Co					14.41											4
	2-Wire VG Loop/2-Wire Voice Grade Port (Centrex)Port Combo - Design					19.57											
	2-Wire VG Loop/2-Wire Voice Grade Port (Centrex)Port Combo -																T
UNE	Design Oop Rate		-		+	33.04		l	 	 	 	 		_			+
UNE L	2-Wire Voice Grade Loop (SL 1) - Zone 1		1	UEP95	UECS1	9.77			 	 	 	 					+
+	2-Wire Voice Grade Loop (SL 1) - Zone 2		2	UEP95	UECS1	13.88			l	 		 					+
	2-Wire Voice Grade Loop (SL 1) - Zone 3	—	3	UEP95	UECS1	24.63			t	 	 	 	t				+
	2-Wire Voice Grade Loop (SL 2) - Zone 1	1	1	UEP95	UECS2	12.24			 		†****** *		1				+

DOND	DLED NETWORK ELEMENTS - Florida													Attachment: 2	Exh, A			L
												Svc Order Submitted	Svc Order Submitted	Incremental Charge -	Incremental Charge -	Incremental Charge -	incremental Charge -	
GOR	RATE ELEMENTS		Interim	Zone	BCS	usoc			RATES(\$)			Elec per LSR	Manually per LSR	Manual Svc Order vs. Electronic-	Manual Svc Order vs. Electronic-	Manual Svc Order vs. Electronic-	Manual Svc Order vs. Electronic-	
			1	1								1		1st	Add'I	Disc 1st	Disc Add'l	
T							Rec	Nonrec		Nonrecurring				oss	Rates(\$)			
-	2-Wire Voice Grade Loop (SL 2) - Zone 2	·		2	UEP95	UECS2	17.40	First	Add'I	First	Add'l	SOMEC	SOMAN	SOMAN	SOMAN	SOMAN	SOMAN	_
+	2-Wire Voice Grade Loop (SL 2) - Zone 3			3	UEP95	UECS2	30.87											 -
UN	NE Port Rate		-			0000	50.07											+-
All	l States																	+
_	2-Wire Voice Grade Port (Centrex) Basic Local Area				UEP95	UEPYA	2.17	53.31	26.46	27.50	8.37							_
	2-Wire Voice Grade Port (Centrex 800 termination)				UEP95	UEPYB	2.17	53.31	26.46	27.50	8.37							
	2-Wire Voice Grade Port (Centrex with Caller ID)1Basic				UEP95	UEPYH	2.17	53.31	26.46	27.50	8.37							
ì	2-Wire Voice Grade Port (Centrex from diff Serving Wi Center)2,3 Basic Local Area	are	1	. }	UEP95	UEPYM	2.17	139.49	86.10	65.41	13.81							
_	2-Wire Voice Grade Port, Diff Serving Wire Center 2,3	3 - 800	-		02100	OLFIN	2.17	135.45	86.10	63.41	13.81							⊢
	Service Term - Basic Local Area		!	ļ	UEP95	UEPYZ	2.17	139.49	86.10	65.41	13.81	,			. [1
	2-Wire Voice Grade Port terminated in on Megalink or Basic Local Area	equivalent -			UEP95	UEPY9	2.17	53.31	26.46	27.50	8.37							
_	2-Wire Voice Grade Port Terminated on 800 Service T	erm - Basic	1					30.01	20.40	27.30	0.37							H
	Local Area				UEP95	UEPY2	2.17	53.31	26.46	27.50	8.37							ļ
	L, KY, LA, MS, SC, & TN Only L& GA Only						2.17											
1,5	2-Wire Voice Grade Port (Centrex.)		 		UEP95	UEPHA	2.17	52.24	20.40	27.50	0.07							+
+-	2-Wire Voice Grade Port (Centrex 800 termination)				UEP95	UEPHA	2.17	53.31	26.46 26.46	27.50 27.50	8.37 8.37			ļ				-
1	2-Wire Voice Grade Port (Centrex with Caller ID)1		-		UEP95	UEPHH	2.17	53.31	26.46	27.50	8.37							╌
1	2-Wire Voice Grade Port (Centrex from diff Serving Wi Center)2.3	ire			UEP95	UEPHM	2.17	139.49			13.81							1
7	2-Wire Voice Grade Port, Diff Serving Wire Center - 80	00 Service							86.10	65.41								\vdash
+	(Term 2,3		h		UEP95	UEPHZ	2.17	139.49	86.10	65.41	13.81							-
+	2-Wire Voice Grade Port terminated in on Megalink or e				UEP95	UEPH9	2,17	53.31	26.46	27.50	8.37							L
100	2-Wire Voice Grade Port Terminated on 800 Service T ocal Switching	erm	-		UEP95	UEPH2	2.17	53.31	26.46	27.50	8.37							├-
- 1	Centrex Intercom Funtionality, per port				UEP95	URECS	0.7384						ļ					┼
Fea	eatures		1		02.00	UNLOG	0.7054											┢╾
	All Standard Features Offered, per port				UEP95	UEPVF	2.26											-
	All Select Features Offered, per port				UEP95	UEPVS	0.00	370.70										
	All Centrex Control Features Offered, per port		-		UEP95	UEPVC	2.26											
NA	ARS					1												L
	Unbundled Network Access Register - Combination Unbundled Network Access Register - India?		1		UEP95 UEP95	UARCX UAR1X	0.00	0.00	0.00	0.00	0.00			<u> </u>				⊢
	Unbundled Network Access Register - Outdial		 		UEP95	UAROX	0.00	0.00	0.00	0.00	0.00							⊢
Mis	scellaneous Terminations		1		01.33	+ OAHOA	0.00	0.00	0.00	0.00	0.00							-
	Wire Trunk Side		1															-
	Trunk Side Terminations, each				UEP95	CEND6	8.73											
4-W	Wire Digital (1.544 Megabits)																	
	DS1 Circuit Terminations, each				UEP95	M1HD1	54.95				-							\Box
Into	DS0 Channels Activated, each		 		UEP95	M1HDO	0.00	15.69										1
inte	leroffice Channel Mileage - 2-Wire Interoffice Channel Facilities Termination				LIEBOE	MICEC	0F 00					ļ						ـ
-	Interoffice Channel Facilities Termination Interoffice Channel mileage, per mile or fraction of mile				UEP95 UEP95	M1GBC M1GBM	25.32 0.0091											+
Fea	eature Activations (DS0) Centrex Loops on Channelized DS	S1 Service		+		WIGON	0.0031											-
04	4 Channel Bank Feature Activations		1	-														1
	Feature Activation on D-4 Channel Bank Centrex Loop	Slot			UEP95	1PQWS	0.66											
	Feature Activation on D-4 Channel Bank FX line Side Lo				UEP95	1PQW6	0.66											
	Feature Activation on D-4 Channel Bank FX Trunk Side				UEP95	1PQW7	0.66											
	Feature Activation on D-4 Channel Bank Centrex Loop Different Wire Center	Slot -			UEP95	1PQWP	0.66											-
	Feature Activation on 0-4 Channel Bank Private Line Lo	oop Slot			UEP95	1PQWV	0.66											
-[Total Ashada a Dida a D)]	1														1
-	Feature Activation on D-4 Channel Bank Tije Line/Trunk Feature Activation on D-4 Channel Bank WATS Loop S				UEP95 UEP95	1PQWQ	0.66											<u> </u>
Nor	on-Recurring Charges (NRC) Associated with UNE-P Cent		 		UEP95	1PQWA	0.66											-
- 1	NRC Conversion Currently Combined Switch-As-Is with		1			 												-

BUNDL	.ED NETWORK ELEMENTS - Florida												Attachment: 2	P Exh Δ			T
EGORY	RATE ELEMENTS	Interim	Zone	BCS	USOC		N	RATES(\$)				Svc Order Submitted Manually per LSR	Incremental Charge - Manual Svc Order vs. Electronic- 1st	Incremental Charge - Manual Svc Order vs. Electronic- Add'l	Incremental Charge - Manual Svc Order vs. Electronic- Disc 1st	Incremental Charge - Manual Svc Order vs. Electronic- Disc Add'l	
			┪	 	 	Rec	Nonred First	Add'l	Nonrecurring First	Disconnect Add'I	001450	SOMAN		Rates(\$)			╁
	Conversion of Existing Centrex Common Block, each	_	 	UEP95	USACN		5.17	8.32	First	Addi	SOMEC	SOMAN	SOMAN	SOMAN	SOMAN	SOMAN	4_
	New Centrex Standard Common Block		1	UEP95	MIACS	0.00	618.82	0.32		 	 	ļ					╀
	New Centrex Customized Common Block		1	UEP95	MIACC	0.00	618.82			·							_
	NAR Establishment Charge, Per Occasion		1	UEP95	UREÇA	0.00	66,48		ļ								1
Addit	ional Non-Recurring Charges (NRC)		1	· · · · · · · · · · · · · · · · · · ·	1	0.00	00.40			 							+
	Unbundled Miscellaneous Rate Element, Tag Loop at End Use Premise			UEP95	URETL		8.33	0.83			†						-
	Unbundled Miscellaneous Rate Element, Tag Design Loop at End Use Premise	,		UEP95	URETN		11.21	1,10									-
	P CENTREX - DMS100 (Valid in All States)		1	T			17.21	1,10		 	 						╄-
	e VG Loop/2-Wire Voice Grade Port (Centrex) Combo				1					 							+
UNE	Port/Loop Combination Rates (Non-Design)				1_					 	 	 					+
	2-Wire VG Loop/2-Wire Voice Grade Port (Centrex) Port Combo Non-Design					11.94											+
	2-Wire VG Loop/2-Wire Voice Grade Port (Centrex)Port Combo Non-Design	1				16.05				1							+
	2-Wire VG Loop/2-Wire Voice Grade Port (Centrex)Port Combo Non-Design					26.80				1							-
UNE	Port/Loop Combination Rates (Design)		Ι.			1				 							+-
	2-Wire VG Loop/2-Wire Voice Grade Port (Centrex) Port Combo Design					14,41				<u> </u>							t
	2-Wire VG Loop/2-Wire Voice Grade Port (Centrex)Port Combo Design	-			1	19.57		-									-
	2-Wire VG Loop/2-Wire Voice Grade Port (Centrex)Port Combo Design	•				33.04				 							H
UNE	Loop Rate		 		 	33.04				 							╄
	2-Wire Voice Grade Loop (SL 1) - Zone 1	1	1	UEP9D	UECS1	9.77				 							↓_
	2-Wire Voice Grade Loop (SL 1) - Zone 2		2	UEP9D	UECS1	13.88				 							┼
	2-Wire Voice Grade Loop (SL 1) - Zone 3	1	3	UEP9D	UECS1	24.63				 	· · · · · · · · · · · · · · · · · · ·						╄
	2-Wire Voice Grade Loop (SL 2) - Zone 1		1	UEP9D	UECS2	12.24											₩
	2-Wire Voice Grade Loop (SL 2) - Zone 2		2	UEP9D	UECS2	17,40											+
	2-Wire Voice Grade Loop (SL 2) - Zone 3		3	UEP9D	UECS2	30.87						· · · · · · · · · · · · · · · · · · ·					⊢
	Port Rate										t						-
ALL S	STATES										-						+-
	2-Wire Voice Grade Port (Centrex) Basic Local Area			UEP9D	UEPYA	2.17											\vdash
	2-Wire Voice Grade Port (Centrex 800 termination)Basic Local	1								T							1
+-	Area		├	UEP9D	UEPYB	2.17	53.31	26.46	27.50	8.37	ļ						1
	2-Wire Voice Grade Port (Centrex / EBS-PSET)3Basic Local Are 2-Wire Voice Grade Port (Centrex / EBS-M5009)3Basic Local	a		UEP9D	UEPYC	2.17	53.31	26.46	27.50	8.37							1
	Area 2-Wire Voice Grade Port (Centrex / EBS-M5209))3 Basic Local			UEP9D	UEPYD	2.17	53.31	26.46	27.50	8.37							
-	2-Wire Voice Grade Port (Centrex / EBS-M5112))3 Basic Local	<u> </u>		UEP9D	UEPYE	2.17	53.31	26,46	27.50	8.37							
	Area		<u> </u>	UEP9D	UEPYF	2.17	53.31	26.46	27.50	8.37							
_	2-Wire Voice Grade Port (Centrex / EBS-M5312))3Basic Local Area			SUEP9D	UEPYG	2.17	53.31	26.46	27.50	8.37							
	2-Wire Voice Grade Port (Centrex / EBS-M5008))3 Basic Local Area			UEP9D	UEPYT	2.17	53.31	26.46	27.50	8.37							Γ
	2-Wire Voice Grade Port (Centrex / EBS-M5208))3 Basic Local Area		L	UEP9D	UEPYU	2.17	53.31	26.46	27.50	8.37					***************************************		Γ
	2-Wire Voice Grade Port (Centrex / EBS-M5216))3 Basic Local Area			UEP9D	UEPYV	2.17	53.31	26.46	27.50	8.37							Γ
	2-Wire Voice Grade Port (Centrex / EBS-M5316))3 Basic Local Area			UEP9D	UEPY3	2.17	53.31	26.46	27.50	8.37							Γ
	2-Wire Voice Grade Port (Centrex with Caller ID) Basic Local Are	a		UEP9D	UEPYH	2.17	53.31	26.46	27.50	8.37							Γ
	2-Wire Voice Grade Port (Centrex/Caller ID/Msg Wtg Lamp Indication))4 Basic Local Area		L	UEP9D	UEPYW	2.17	53.31	26.46	27.50	8.37							Γ
	2-Wire Voice Grade Port (Centrex/Msg Wtg Lamp Indication))4 Basic Local Area			UEP9D	UEPYJ	2.17	53.31	26.46	27.50	8.37							Γ
	2-Wire Voice Grade Port (Centrex from diff Serving Wire Center) 2,3-Basic Local Area	T	-	UEP9D	UEPYM	2.17	53.31	26.46	27.50	8.37							Γ

NBUNDLE	D NETWORK ELEMENTS - Florida												Attachment: 2				
TEGORY	RATE ELEMENTS	Interim	Zone	BCS	usoc			RATES(\$)			Svc Order Submitted Elec per LSR	Svc Order Submitted Manually per LSR	Incremental Charge - Manual Svc Order vs. Electronic- 1st	Incremental Charge - Manual Svc Order vs. Electronic- Add'l	Incremental Charge - Manual Svc Order vs. Electronic- Disc 1st	Incremental Charge - Manual Svc Order vs. Electronic- Disc Add'l	
$\neg \neg$		-					Nonred	urring	Nonrecurring	Disconnect			OSS	Rates(\$)			
-					 	Rec	First	Add'I	First	Add'i	SOMEC	SOMAN	SOMAN	SOMAN	SOMAN	SOMAN	
	2-Wire Voice Grade Port (Centrex/differ SWC /EBS-PSET)2,3,4				1												
1	Basic Local Area	1	1 }	UEP9D	UEPYO	2.17	53.31	26.46	27.50	8.37				1		[1
	2-Wire Voice Grade Port (Centrex/differ SWC /EBS-M5009)2,3,4																_
	Basic Local Area		1	UEP9D	UEPYP	2.17	53.31	26.46	27.50	8.37		İ	1				1
	2-Wire Voice Grade Port (Centrex/differ SWC /EBS-5209)2,3,4																
	Basic Local Area			UEP9D	UEPYO	2.17	139.49	86.10	65.41	13.81		ļ					
	2-Wire Voice Grade Port (Centrex/differ SWC /EBS-M5112)2,3,4																
	Basic Local Area	L		UEP9D	UEPYR	2.17	139.49	86.10	65.41	13.81							
	2-Wire Voice Grade Port (Centrex/differ SWC /EBS-M5312)2,3,4					1											
	Basic Local Area			UEP9D	UEPYS	2.17	139.49	86.10	65.41	13.81		<u> </u>					
ı	2-Wire Voice Grade Port (Centrex/differ SWC /EBS-M5008)2,3,4	1	1 1			1											[
	Basic Local Area			UEP9D	UEPY4	2.17	139.49	86.10	65.41	13.81		<u> </u>	1			l	_
1	2-Wire Voice Grade Port (Centrex/differ SWC /EBS-M5208)2, 3	1]										1	
	Basic Local Area		-	UEP9D	UEPY5	2.17	139.49	86.10	65.41	13.81	<u> </u>					 	1
	2-Wire Voice Grade Port (Centrex/differ SWC /EBS-M5216)2,3,4			118555								i	1			1	1
	Basic Local Area		-	UEP9D	UEPY6	2.17	139.49	86.10	65.41	13.81			ļ				-
	2-Wire Voice Grade Port (Centrex/differ SWC /EBS-M5316)2,3,4			LIEDOD	LIEDIG						1	l	1	I		1	1
	Basic Local Area			UEP9D	UEPY7	2.17	139.49	86.10	65.41	13.81							+
Ī	2-Wire Voice Grade Port, Diff Serving Wire Center - 800 Service			HEDOD				00.40		1001	}	1	ì]		1
	Term 2,3			UEP9D	UEPYZ	2.17	139.49	86.10	65.41	13.81	 						
1	2-Wire Voice Grade Port terminated in on Megalink or equivalent	ĺ		LIEBOD	envo			00.0	07.50		ţ	{	ì			ì	1
	Basic Local Area	-		UEP9D	UEPY9	2.17	53.31	26.46	27.50	8.37			ļ				-
}	2-Wire Voice Grade Port Terminated on 800 Service Term Basic		1	UEDOD	LIEBVO		50.04	05.46	07.50	0.07			ļ		[1
	Local Area		-	UEP9D	UEPY2	2.17	53.31	26.46	27,50	8.37							+
FL & G	2-Wire Voice Grade Port (Centrex)		-	UEP9D	UEPHA	2.17	53.31	26.46	27.50	8.37		ļ	 		ļ		+
				UEP9D	UEPHB	2.17	53.31	26.46	27.50	8.37			 			 	┼
	2-Wire Voice Grade Port (Centrex 800 termination) 2-Wire Voice Grade Port (Centrex / EBS-PSET)4	 		UEP9D	UEPHC	2.17	53.31	26.46	27.50	8.37			ļ				+
		 		UEP9D		2.17	53.31		27.50	8.37	 		 		}		+
	2-Wire Voice Grade Port (Centrex / EBS-M5009)4		-	UEP9D	UEPHD	2.17	53.31	26.46 26.46	27.50	8.37			 			-	+
	2-Wire Voice Grade Port (Centrex / EBS-M5209)4 2-Wire Voice Grade Port (Centrex / EBS-M5112)4	 		UEP9D	UEPHE	2.17	53.31	26.46	27.50	8.37	-		 				+
	2-Wire Voice Grade Port (Centrex 7 EBS-M5312)4 2-Wire Voice Grade Port (Centrex 7 EBS-M5312)4		-	UEP9D	UEPHG	2.17	53.31	26.46	27.50	8.37			 				+
	2-Wire Voice Grade Port (Centrex / EBS-M5312)4 2-Wire Voice Grade Port (Centrex / EBS-M5008)4	 		UEP9D	UEPHT	2.17	53.31	26.46	27.50	8.37	 	 	 		ļ		+
	2-Wire Voice Grade Port (Centrex / EBS-M5008)4			UEP9D	UEPHU	2.17	53.31	26.46	27.50	8.37	 	 	 				+
	2-Wire Voice Grade Port (Centrex / EBS-M5206)4	-		UEP9D	UEPHV	2.17	53.31	26.46	27.50	8.37	 	 			ļ	 	+-
	2-Wire Voice Grade Port (Centrex / EBS-M5316)4			UEP9D	UEPH3	2.17	53.31	26.46	27.50	8.37					 	 	+
	2-Wire Voice Grade Port (Centrex / EBS-M/5516)4 2-Wire Voice Grade Port (Centrex with Caller ID)	1		UEP9D	UEPHH	2.17	53.31	26.46	27.50	8.37		 				 	+
				OEF 50	UEFHA	2.17	33.31	20.46	27.50	0.57	 	-	 			<u> </u>	1
1	2-Wire Voice Grade Port (Centrex/Caller ID/Msg Wtg Lamp Indication)4	1		UEP9D	UEPHW	2.17	53.31	26.46	27.50	8.37		1	i .	1	1	ł	
	2-Wire Voice Grade Port (Centrex/Msg Wtg Lamp Indication)4	 	-	UEP9D	UEPHJ	2.17	53.31	26.46	27.50	8.37	 		 		 	 	+-
	2-Wire Voice Grade Port (Centrex Msg wtg Lamp Molcation)4 2-Wire Voice Grade Port (Centrex from diff Serving Wire Center)	-	-	OEF 3D	UEFRI	2.17	30.31	20,46	27.50	0,37			 	+	 	 	1
- 1	2.3)		UEP9D	UEPHM	2.17	139.49	86.10	65.41	13.81			1	1	l	Į	
	I C, V		-	OEF30	CEFFIN	4.1/	100.40	00.10	65.41	13.01	 	 	1	 	 		1
	2-Wire Voice Grade Port (Centrex/differ SWC /EBS-PSET)2,3,4	1		UEP9D	UEPHO	2.17	139.49	86.10	65.41	13.81					[1	
	12-14 TO VOICE GRADE FOR CERTIFICATION OF THE STATE OF TH		-	GEFOR	- OLF HO		139.43	50.10	05.41	10.01	-		 		 	T	1
1	2-Wire Voice Grade Port (Centrex/differ SWC /EBS-M5009)2,3,4	1		₩EP9D	UEPHP	2,17	139.49	86.10	65.41	13.81	1		1	1	1	1	
	5.44mg Anne Gridde Lou I Cermandinal 24AC \EDQ-M2003[5"3"4	+	-	- F3D	JEFRE	2,1/	139.49	90.10	03.41	13.81	 	1	 	 			1
	2-Wire Voice Grade Port (Centrex/differ SWC /EBS-5209)2.3,4	1	i	UEP9D	UEPHQ	2.17	139.49	86.10	65.41	13.81	1	1			i	1	1
	2-14/16 voice Grade Fort (Geniral/Orinial/Orin	1		02130	- VEFFIG	2.17	103.43	50.10	00.41	10.01	-	 	<u> </u>	 	1	T	1
1	2-Wire Voice Grade Port (Centrex/differ SWC /EBS-M5112)2,3,4	l .	l	UEP9D	UEPHR	2.17	139.49	86.10	65.41	13.81	1	1	1	1	1	1	
	E THE TORO CHARLET ON TOCHROWAINER STYLE TEDO MISTINEZO, A	1		32130	1 3011111	1	100.40	20.10	00.41								1
	2-Wire Voice Grade Port (Centrex/differ SWC /EBS-M5312)2, 3,4	1		UEP9D	UEPHS	2.17	139.49	86.10	65.41	13.81			1)	Î	1	
	E THE TORO GRAND FOR CONTROL ON OTED MIGOTE E. U.	1	-		1 521110	1	.00.10	00.10		1		1					1
1	2-Wire Voice Grade Port (Centrex/differ SWC /EBS-M5008)2,3,4	1		UEP9D	UEPH4	2.17	139.49	86.10	65.41	13,81		1	{	1	1	1	1
	E 1780 TORS GIRDE FOR CONTROL OF OTE DO 18 OUT	†	_	95.00	1	1	10,010						1	1		1	T
1	2-Wire Voice Grade Port (Centrex/differ SWC /EBS-M5208)2.3.4	1		UEP9D	UEPH5	2.17	139.49	86.10	65.41	13.81			l	l	1	1	
	E-1110 1000 Grade For Composition GWO 7E30-M3200/E.d.4		 		1 321.73	1	1.00.40	33.10	33.4		1					1	1
1	2-Wire Voice Grade Port (Centrex/differ SWC /EBS-M5216)2.3.4)	1	UEP9D	UEPH6	2.17	139.49	86.10	65.41	13.81	1		1			1	1
	2-14-16 VOICE GIBLIE FOR [Certifeworther SWC/EDS-WISZ/10/2,3,4	+	-	OLF 30	UEFFIG	6.17	135.48	00.10	05,41	15.61	1	 	 	1	1	1	_
1	2-Wire Voice Grade Port (Centrex/differ SWC /EBS-M5316)2,3,4	1	1	UEP9D	UEPH7	2.17	139.49	86.10	65.41	13.81	1		1	1		1	1
-+-	2-Wire Voice Grade Port Centrewdiffer SWC /EBS-M5316)2.3.4 2-Wire Voice Grade Port, Diff Serving Wire Center - 800 Service	+		UEFBU	July Carry	2.17	139.49	00.10	03.41	13.01	 		 	 		 	+
1	2-Wire Voice Grade Port, Diff Serving Wire Center - 800 Service Term 2,3	[l	UEP9D	UEPHZ	2.17	139,49	86.10	65.41	13.81	1	1		ı	l	1	
ſ				UEFBU	LUCEPHZ	2.17	139,49	00.10	L 05.41	13.01						+	+
	11811112,3	1					7					1		t	1	1	

NBUNUL	ED NETWORK ELEMENTS - Florida	· · · · ·											Attachment: 2	Exh. A			
EGORY	RATE ELEMENTS	Interim	Zone	BCS	USOC			RATES(\$)			Svc Order Submitted Elec per LSR	Svc Order Submitted Manually per LSR	Incremental Charge - Manual Svc Order vs. Electronic- 1st	Incremental Charge - Manual Svc Order vs. Electronic- Add'l	Incremental Charge - Manual Svc Order vs. Electronic- Disc 1st	Incremental Charge - Manual Svc Order vs. Electronic- Disc Add'i	1
		 			 	Rec	Nonrec First	urring Add'l	Nonrecurring D		00150			Rates(\$)			ユ
	2-Wire Voice Grade Port Terminated on 800 Service Term	\vdash		UEP9D	UEPH2	2.17	53.31	26.46	27.50	Add'l	SOMEC	SOMAN	SOMAN	SOMAN	SOMAN	SOMAN	+-
Local	Switching			0.0.00	00.112	2.17	30.31	20.46	27.50	8.37	 		ļ ———				-
	Centrex Intercom Funtionality, per port			UEP9D	URECS	0.7384					 		 				
Featu	res																+-
	All Standard Features Offered, per port			UEP9D	UEPVF	2.26											+-
	All Select Features Offered, per port			UEP9D	UEPVS	0.00	370.70										+
NARS	All Centrex Control Features Offered, per port	-		UEP9D	UEPVC	2.26											\top
INANS	Unbundled Network Access Register - Combination	4	-				 										1
-+	Unburdled Network Access Register - Inward	-		UEP9D UEP9D	UARCX	0.00	0.00	0.00	0.00	0.00							
	Unbundled Network Access Register - Outdial	-		UEP9D	UAR1X UAROX	0.00	0.00	0.00	0.00	0.00			ļ				1
Misce	llaneous Terminations	1		GEF3D	DAHOX	0.00	0.00	0.00	0.00	0.00							1
	e Trunk Side				 												4
	Trunk Side Terminations, each			UEP9D	CEND6	8.73			· · · · · · · · · · · · · · · · · · ·		 		<u> </u>				+
4-Wire	e Digital (1,544 Megabits)				00.100	0.70					 -						+
	DS1 Circuit Terminations, each			UEP9D	M1HD1	54.95			·		·						╁
	DS0 Channels Activiated per Channel			UEP9D	M1HDQ	0.00	15.69										+
Intero	ffice Channel Mileage - 2-Wire																+
	Interoffice Channel Facilities Termination			UEP9D	M1GBC	25.32											+
	Interoffice Channel mileage, per mile or fraction of mile			UEP9D	M1GBM	0.0091											+
Featu	re Activations (DS0) Centrex Loops on Channelized DS1 Service	-															T
D# CF	nannel Bank Feature Activations																Т
 -	Feature Activation on D-4 Channel Bank Centrex Loop Slot			UEP9D	1PQWS	0.66											I
-	Feature Activation on D-4 Channel Bank FX line Side Loop Slot			UEP9D	1PQW6	0.66											Γ
	Feature Activation on D-4 Channel Bank FX Trunk Side Loop Slot	1		LIEDOD	450047												Γ
	Feature Activation on D-4 Channel Bank PX Tronk Side Loop Slot	+		UEP9D	1PQW7	0.66											1
1	Different Wire Center)		UEP9D	1PQWP	0.66							i :	-			
+	United the Color	 		02730	IF QVVF	0.66			l								╄
	Feature Activation on D-4 Channel Bank Private Line Loop Slot			UEP9D	1PQWV	0.66											L
	Feature Activation on D-4 Channel Bank Tjie Line/Trunk Loop Slot			UEP9D	1PQWQ	0.66	1						ļ				1
	Feature Activation on D-4 Channel Bank WATS Loop Slot		-	UEP9D	1PQWA	0.66	 		 								+-
Non-F	Recurring Charges (NRC) Associated with UNE-P Centrex	1		02130	11 000	0.66			-								+-
	NRC Conversion Currently Combined Switch-As-Is with allowed	+			1				 -		 -						+
1	changes, per port	1 1	1	UEP90	USAC2		21.50	8.42			!						
	Conversion of existing Centrex Common Block, each			UEP9D	USACN		5.17	8.32	h								+
	New Centrex Standard Common Block			UEP9D	MIACS	0.00	618.82										+-
	New Centrex Customized Common Block			UEP9D	MIACC	0.00	618.82										\top
	NAR Establishment Charge, Per Occasion			UEP9D	URECA	0.00	66.48										T
Additi	onal Non-Recurring Charges (NRC)	1															I
	Unbundled Miscellaneous Rate Element, Tag Loop at End Use	1 1					1		T								[
	Premise	 		UEP9D	URETL	ļ	8.33	0.83			ļi						4
1	Unbundled Miscellaneous Rate Element, Tag Design Loop at End			AIFFOR	LIBETH			1							-		
UNE	Use Premise P CENTREX - EWSD (Valid in AL, FL, KY, LA, MS & TN)	┼		UEP9D	URETN		11.21	1.10	<u> </u>				ļ				+
	e VG Loop/2-Wire Voice Grade Port (Centrex) Combo	+			 		 		 - -		ļ			ļ			+
UNF	Port/Loop Combination Rates (Non-Design)	+			 		 		 				ļi				+
3,72	2-Wire VG Loop/2-Wire Voice Grade Port (Centrex) Port Combo - Non-Design		-			44.01											1
1	2-Wire VG Loop/2-Wire Voice Grade Port (Centrex)Port Combo -					11.94											+
+	Non-Design 2-Wire VG Loop/2-Wire Voice Grade Port (Centrex)Port Combo -	1	-		 	16.05			-								+
11015	Non-Design	\vdash	_		 	26.80	ļ										1
UNE	Port/Loop Combination Rates (Design)				ļ								ļ				4-
	2-Wire VG Loop/2-Wire Voice Grade Port (Centrex) Port Combo- Design					14.41											\perp
	2-Wire VG Loop/2-Wire Voice Grade Port (Centrex)Port Combo - Design					19.57											
	2-Wire VG Loop/2-Wire Voice Grade Port (Centrex)Port Combo - Design					33.04											Γ
UNE	Loop Rate	1			 												+
	2-Wire Voice Grade Loop (SL. 1) - Zone 1	1	1	UEP9E	UÉCS1	9.77	-										+

	D NETWORK ELEMENTS - Florida					,							Attachment: 2				\perp
GORY	RATE ELEMENTS	Interim	Zone	BCS	usoc			RATES(\$)			Svc Order Submitted Elec per LSR	Svc Order Submitted Manually per LSR	Incremental Charge - Manual Svc Order vs. Electronic-	Incremental Charge - Manual Svc Order vs. Electronic-	Incremental Charge - Manual Svc Order vs. Electronic-	Incremental Charge - Manual Svc Order vs. Electronic-	
					<u> </u>								1st	Add'l	Disc 1st	Disc Add'l	L
 		 			 	Rec	Nonred First	urring Add'l	Nonrecurring First	Disconnect Add'I	COMEC	SOMAN		Rates(\$) SOMAN	SOMAN	SOMAN	F
	2-Wire Voice Grade Loop (SL 1) - Zone 2	 	2	UEP9E	UECS1	13.88	- 1130	Addi	1 1131	Addi	SOMEC	SOMAN	SUMAN	SUMAN	SUMAN	SUMAIN	╁
	2-Wire Voice Grade Loop (SL 1) - Zone 3		3	UEP9E	UECS1	24.63						 					+
	2-Wire Voice Grade Loop (SL 2) - Zone 1		1	UEP9E	UECS2	12.24											t
	2-Wire Voice Grade Loop (SL 2) - Zone 2		2	UEP9E	UECS2	17.40											t
LINE	2-Wire Voice Grade Loop (SL 2) - Zone 3 ort Rate	 	3	UEP9E	UECS2	30.87			L								Γ
	KY, LA, MS, & TN only	 			 					ļ							L
	2-Wire Voice Grade Port (Centrex) Basic Local Area	 		UEP9E	UEPYA	2.17	53.31	26.46	27.50								1
	2-Wire Voice Grade Port (Centrex 800 termination)Basic Local	+		OLI SE	OLFIA	2.17	55.51	26.46	27.50	8.37							╄
	Area	i		UEP9E	UEPYB	2.17	53.31	26.46	27.50	8.37							
	2-Wire Voice Grade Port (Centrex with Caller ID)†Basic Local	1			1		30.01	20.40	27.30	0.37							+
	Area	ł		UEP9E	UEPYH	2.17	53.31	26.46	27.50	8.37							i
	2-Wire Voice Grade Port (Centrex from diff Serving Wire						-										+
	Center)2,3 Basic Local Area	_		UEP9E	UEPYM	2.17	139.49	86.10	65.41	13.81							1
-	2-Wire Voice Grade Port, Diff Serving Wire Center 2,3 - 800																T
	Service Term - Basic Local Area	 		UEP9E	UEPYZ	2.17	139.49	86.10	65.41	13.81	L						L
	2-Wire Voice Grade Port terminated in on Megalink or equivalent -			LIEBOE	LIED) IS			`				I					Γ
	Basic Local Area 2-Wire Voice Grade Port Yerminated on 800 Service Term - Basic	+		UEP9E	UEPY9	2.17	53.31	26.46	27.50	8.37							1
	Z-wire voice Grade Port Terminated on 800 Service Term - Basic Local Area	1		UEP9E	UEPY2	2.17	53.31										
Florida		 		UEP9E	UEPYZ	2.17	53.31	26.46	27.50	8.37							╀
1 KATICA	2-Wire Voice Grade Port (Centrex)	 		UEP9E	UEPHA	2.17	53.31	26.46	07.50	0.07							4
	2-Wire Voice Grade Port (Centrex 800 termination)	+	-	UEP9E	UEPHB	2.17	53.31	26.46	27.50 27.50	8.37 8.37							+
	2-Wire Voice Grade Port (Centrex with Caller ID)1	+	l —	UEP9E	UEPHH	2.17	53.31	26.46	27.50	8.37							╁
	2-Wire Voice Grade Port (Centrex from diff Serving Wire	1	-		1 307		30.01	20.40	27.30	0.07							╁
	Center)2,3	l	ļļ	UEP9E	UEPHM	2.17	139.49	86.10	65.41	13.81		}					1
	2-Wire Voice Grade Port, Diff Serving Wire Center - 800 Service	1								10.01		 					+
	Term 2,3	<u> </u>		UEP9E	UEPHZ	2.17	139.49	86.10	65,41	13.81							1
																	†
	2-Wire Voice Grade Port terminated in on Megalink or equivalent			UEP9E	UEPH9	2.17	53.31	26.46	27.50	8.37							
	2-Wire Voice Grade Port Terminated on 800 Service Term	ļ		UEP9E	UEPH2	2.17	53.31	26.46	27.50	8.37							L
Local S	witching	 -				LI											Γ
Feature	Centrex Intercom Funtionality, per port			UEP9E	URECS	0.7384					<u> </u>						1
	All Standard Features Offered, per port	ļ		UEP9E	UEPVF												┺
	All Select Features Offered, per port	┼		UEP9E UEP9E	UEPVF	2.26 0.00	370.70										╀
	All Centrex Control Features Offered, per port	 		UEP9E	UEPVC	2.26	370.70										+
NARS	7 III OGINIOX OGNIGOT CARGINES OTTOTOG, per port	+		OLIBE	OCTVC	2.20											+-
	Unbundled Network Access Register - Combination			UEP9E	UARCX	0.00	0.00	0.00	0.00	0.00							+
	Unbundled Network Access Register - Indial	1		UEP9E	UAR1X	0.00	0.00	0.00	0.00	0.00							+
	Unbundled Network Access Register - Outdial	1		UEP9E	UAROX	0.00	0.00	0.00	0.00								+
	neous Terminations																1
2-Wire	Trunk Side																Т
	Trunk Side Terminations, each			UEP9E	CEND6	8.73											Г
4-Wire	Digital (1.544 Megabits)	 															Г
	DS1 Circuit Terminations, each			UEP9E	M1HD1	54.95											L
1-1	DS0 Channel Activated Per Channel ice Channel Mileage - 2-Wire	 		UEP9E	M1HDO	0.00	15.69										4
interon	Interoffice Channel Facilities Termination			UEP9E	M1GBC	05.00											+-
	Interoffice Channel mileage, per mile or fraction of mile			UEP9E	MIGBM	25.32 0.0091											╀
Feature	Activations (DS0) Centrex Loops on Channelized DS1 Service	 		GEFBE	MIGBIN	0.0031											╀
	nnel Bank Feature Activations	+		·	 												╁
	Feature Activation on D-4 Channel Bank Centrex Loop Slot	1		UEP9E	1PQWS	0.66				 		 					+
			1									<u> </u>					T
	Feature Activation on D-4 Channel Bank FX line Side Loop Slot		Ll	UEP9E	1PQW6	0.66											1
																	T
	Feature Activation on D-4 Channel Bank FX Trunk Side Loop Slot	1		UEP9E	1PQW7	0.66]										T
1	Feature Activation on D-4 Channel Bank Centrex Loop Slot -	1	1				"										1
	Different Wire Center	+	 	UEP9E	1PQWP	0.66											1
	Footing Assignation on D. (Channel Book British 1)			LIEBAE	15011												1
	Feature Activation on D-4 Channel Bank Private Line Loop Slot	+		UEP9E	1PQWV	0.66				<u> </u>		ļ					+
	Feature Activation on D-4 Channel Bank Tije Line/Trunk Loop Slot	1		UEP9E	IPOWO	0.66	1										1
										. 1					1		1

UNBUNDLI	D NETWORK ELEMENTS - Florida												Attachment: 2	Exh. A		F	
CATEGORY	RATE ELEMENTS	Interim	Zone	BCS	usoc			RATES(\$)				Svc Order Submitted Manually per LSR	Charge -	Incremental Charge - Manual Svc Order vs. Electronic- Add'l	Charge -	Incremental Charge - Manual Svc Order vs. Electronic- Disc Add'l	
						Rec	Nonrect	urring	Nonrecurring	Disconnect	~ · · · · · · · · · · · · · · · · · · ·		oss	Rates(\$)			
			1			nec	First	Add'l	First	Add'l	SOMEC	SOMAN	SOMAN	SOMAN	SOMAN	SOMAN	
Non-R	ecurring Charges (NRC) Associated with UNE-P Centrex											1					
	NRC Conversion Currently Combined Switch-As-Is with allowed	-	1														
	changes, per port		1	UEP9E	USAC2		21.50	8.42		İ	1						
	Conversion of Existing Centrex Common Block, each			UEP9E	USACN		5.17	8.32									
	New Centrex Standard Common Block		1	UEP9E	M1ACS	0.00	618.82									 	
	New Centrex Customized Common Block			UEP9E	MIACC	0.00	618.82										
	NAR Establishment Charge, Per Occasion			UEP9E	URECA	0.00	66.48			· · · · · · · · · · · · · · · · · · ·	-					 	
Additi	onal Non-Recurring Charges (NRC)		1	 	1						1		·			 	
	Unbundled Miscellaneous Rate Element, Tag Loop at End Use Premise			UEP9E	URETL		8.33	0.83			1						
	Unbundled Miscellaneous Rate Element, Tag Design Loop at End Use Premise			UEP9E	URETN		11.21	1 10			<u> </u>						
Note 1	- Required Port for Centrex Control in 1AESS, 5ESS & EWSD		•——							+	- 		L	L	L		
Note 2	- Requres Interoffice Channel Mileage																
Note 3	- Installation is combination of Installation charge for SL2 Loop	and Port															
	- Requires Specific Customer Premises Equipment												****				
Note:	Rates displaying an "I" in Interim column are interim as a result of	of a Com	misslo	n order.													

NBUNDLE	D NETWORK ELEMENTS - Florida										-		Attachmen			
ATEGORY	RATE ELEMENTS	Interi m	Zone	BCS	USOC			RATES (\$)			Svc Order Submitted Elec per LSR	Svc Order Submitted Manually per LSR	Incremental Charge - Manual Svc Order vs. Electronic- 1st	Charge - Manual Svc <i>Order vs.</i> Electronic- Add'l	Incremental Charge - Manual Svc Order vs. Electronic- Disc 1st	Charge -
					-	Rec	Nonrec First	urring Add'l	Nonrecurring First	g Disconnect Add'l	SOMEC	SOMAN		Rates (\$) SOMAN	SOMAN	SOMAN
	EXCHANGE ACCESS LOOP															
2-WIRI	E HIGH BIT RATE DIGITAL SUBSCRIBER LINE (HDSL) COMPA	TIBLE	LOOP													
ì	2 Wire Unbundled HDSL Loop including manual service inquiry		1		1					1						1
	& facility reservation - Zone 1 2 Wire Unbundled HDSL Loop including manual service inquiry		1	UHL	UHL2X	8.30	7.22									ļ
	& facility reservation - Zone 2		2	UHL	UHL2X	11.80	10.26									
	2 Wire Unbundled HDSL Loop including manual service inquiry & facility reservation - Zone 3		3	UHL	UHL2X	20.94	18.21									İ
	2 Wire Unbundled HDSL Loop without manual service inquiry															[
	and facility reservation - Zone 1		1	UHL	UHL2W	8.30				ļ						
	2 Wire Unbundled HDSL Loop without manual service inquiry and facility reservation - Zone 2		2	UHL	UHL2W	11.80			<u> </u>					,		
	2 Wire Unbundled HDSL Loop without manual service inquiry			l												1
A MUD	and facility reservation - Zone 3 E HIGH BIT RATE DIGITAL SUBSCRIBER LINE (HDSL) COMPA	TIRIF	3 1.00P	UHL	UHL2W	20.94			 	 	ļ					-
4-WIH	4 Wire Unbundled HDSL Loop including manual service inquiry	TIBLE	LOUP		+				 	 				 		
	and facility reservation - Zone 1	1	1	UHL	UHL4X	12.49	10.86			ĺ	i i				l	1
	4-Wire Unbundled HDSL Loop including manual service inquiry and facility reservation - Zone 2		2	luhl,	UHL4X	17.76	15.44									
	4-Wire Unbundled HDSL Loop including manual service inquiry	_					Ī									
	and facility reservation - Zone 3 4-Wire Unbundled HDSL Loop without manual service inquiry		3	UHL	UHL4X	31.50	27.39									
	and facility reservation - Zone 1 4-Wire Unbundled HDSL Loop without manual service inquiry		1	UHL	UHL4W	12,49			 	 	ļ					
	and facility reservation - Zone 2 4-Wire Unbundled HDSL Loop without manual service inquiry		2	UHL	UHL4W	17.76			 							ļ
	and facility reservation - Zone 3		3	UHL	UHL4W	31.50			1							
4-WIR	E DS1 DIGITAL LOOP															
	4-Wire DS1 Digital Loop - Zone 1			USL	USLXX	81.35										
	4-Wire DS1 Digital Loop - Zone 2			USL	USLXX	115.62										
	4-Wire DS1 Digital Loop - Zone 3		3	USL	USLXX	205.15								 		
GH CAPACI	TY UNBUNDLED LOCAL LOOP															ļ
	High Capacity Unbundled Local Loop - DS3 - Per Mile per month			UE3	1L5ND	12.56	10.92									
	High Capacity Unbundled Local Loop - DS3 - Facility Termination per month			UE3	UE3PX	444.91	386.88									
	High Capacity Unbundled Local Loop - STS-1 - Per Mile per			UDLSX	1L5ND	12.56	10.92									
	High Capacity Unbundled Local Loop - STS-1 - Facility Termination per month			UDLSX	UDLS1	490.59	426.60			-						
MRIMDIED	DEDICATED TRANSPORT	 -	+	UNCOX	UDLST	490.59	420.60		+	 	 			 	 	
INTER	OFFICE CHANNEL - DEDICATED TRANSPORT	 	 	† •					 	†	 	-		 	 	
11974	Interoffice Channel - Dedicated Channel - DS1 - Per Mile per month		†	U1TD1	1L5XX	0.21										
	Interoffice Channel - Dedicated Tranport - DS1 - Facility Termination		_	U1TD1	U1TF1	101.71										
	Interoffice Channel - Dedicated Transport - DS3 - Per Mile per	 	\dagger							<u> </u>						
	month Interoffice Channel - Dedicated Transport - DS3 - Facility		-	U1TD3	1L5XX	4.45										-
	Termination per month Interoffice Channel - Dedicated Transport - STS-1 - Per Mile per	 -	-	U1TD3	U1TF3	1231.65			 		 		<u> </u>			
	month Interoffice Channel - Dedicated Transport - STS-1 - Facility	 	-	U1TS1	1L5XX	4.45				ļ						
	Termination		1	U1TS1	U1TFS	1214.40										
	XTENDED LINK (EELs) The monthly recurring and non-recurring charges below will	annh	nd eb -	Switch As Is Cha-	an will not	ly for LINE	hinotlana ===	daionad s = 1	Ordinarily C	hinad' Naturad	Element-		<u> </u>	 	 	
	: The monthly recurring and non-recurring charges below will : The monthly recurring and the Switch-As-Is Charge and not t											 	l	 		

Version: 2Q05 Standard ICA 10/11/05 Renego

INBUNDLED NETWORK ELEMENTS - Florida												Attachmen			
ATEGORY RATE ELEMENTS	Interi m	Zone	BCS	usoc			RATES (\$)			Svc Order Submitted Elec per LSR	Submitted Manually	Incremental Charge - Manual Svc Order vs. Electronic- 1st	Charge - Manual Svc Order vs. Electronic- Add'l	Incremental Charge - Manual Svc Order vs. Electronic- Disc 1st	Incrementa Charge - Manuai Sve Order vs. Electronic- Disc Add'l
					Rec	Nonrec		Nonrecurring		201150	COMAN		Rates (\$)	SOMAN	SOMAN
	<u> </u>	 	101011	1101307	24.05	First	Add'l	First	Add'l	SOMEC	SOMAN	SOMAN	SOMAN	SUMAN	SOWAN
4-Wire DS1 Digital Loop in Combination - Zone 1 4-Wire DS1 Digital Loop in Combination - Zone 2	 		UNC1X UNC1X	USLXX	81.35 115.62				·····						
4-Wire DS1 Digital Loop in Combination - Zone 3	-	3	UNC1X	USLXX	205,15										
Interoffice Transport - Dedicated - DS1 combination - Per Mile	 -		ONOTA	USCAA	203,131			·							
per month	1	1	UNC1X	1L5XX	0.21								('		
Interoffice Transport - Dedicated - DS1 combination - Facility		1													
Termination per month	ļ <u>.</u>		UNC1X	U1TF1	101.71								L		
DS1 COCI in combination per month			UNC1X	UC1D1	15.82			~							
EXTENDED DS3 DIGITAL EXTENDED LOOP WITH DEDICATED DS3	INTER	OFFICE											 		
DS3 Local Loop in combination - per mile per month		ļ	UNC3X	1L5ND	14.44								ļ	<u> </u>	
DS3 Local Loop in combination - Facility Termination per month	1		UNC3X	UE3PX	511.65								i '		
Interoffice Transport - Dedicated - DS3 - Per Mile per month	+	+	UNC3X	1L5XX	4.45										
Interoffice Transport - Dedicated - DS3 combination - Facility	1	 	1	1	1										
Termination per month			UNC3X	U1TF3	1231.65	1							L		
EXTENDED STS-1 DIGITAL EXTENDED LOOP WITH DEDICATED S	TS-1 INT	EROF													
STS-1 Local Lolp in combination - per mile per month			UNCSX	1L5ND	14,44								 		
STS-1 Local Loop in combination - Facility Termination per										İ			1	[
month			UNCSX	UDLS1	564.18										
Interoffice Transport - Dedicated - STS-1 combination - per mile per month			UNCSX	1L5XX	4.45			i		İ		Ì			
Interoffice Transport - Dedicated - STS-1 combination - Facility		 	UNCOX	TESKA	4.43					 					
Termination per month		Į.	UNCSX	UITES	1214.40								l	ļ	1
DDITIONAL NETWORK ELEMENTS	1	1													
When used as a part of a currently combined facility, the non-recu															
When used as ordinarily combined network elements in All States,					As Is Charge d	oes not.									
Nonrecurring Currently Combined Network Elements "Switch As Is	" Charg	One	applies to each con	nbination)	ļ								 	ļ	
Optional Features & Functions:	 											ļ		 	
Clear Channel Capability Extended Frame Option - per DS1			U1TD1, ULDD1,UNC1X	CCOEF	1	0.00	0.00	0.00	0.00				ļ	1	ļ
Clear Channel Capability Extended Frame Option - per DS		+	U1TD1,	CCOEI	 	0.00	0,00	0.00	0.00				·		
Clear Channel Capability Super FrameOption - per DS1	1 .	1	ULDD1,UNC1X	CCOSF	}	0.00	0.00	0.00	0.00	i		ļ.	1		
Clear Channel Capability (SF/ESF) Option - Subsequent	 	+	ULDD1, U1TD1,												
Activity - per DS1	1 1		UNC1X, USL	NRCCC	l i	184.92	23.82	2.07	0.80			<u> </u>			
			U1TD3, ULDD3,										1		
C-bit Parity Option - Subsequent Activity - per DS3	1	<u> </u>	UE3, UNC3X	NRCC3	1	219.09	7.67	0.773	0.00	<u> </u>			ļ	ļ	
MULTIPLEXERS										1	1				
				J	100 70					+					
DS1 to DS0 Channel System per month			UNC1X	MQ1	168.79										
DS1 to DS0 Channel System per month OCU-DP COCI (data) - DS1 to DS0 Channel System - per	-														
DS1 to DS0 Channel System per month OCU-DP COCI (data) - DS1 to DS0 Channel System - per month (2.4-64kbs) used for a Local Loop			UNC1X UDL	MQ1 1D1DD	168.79										
DS1 to DS0 Channel System per month OCU-DP COCI (data) - DS1 to DS0 Channel System - per month (2.4-64kbs) used for a Local Loop OCU-DP COCI (data) - DS1 to DS0 Channel System - per															
DS1 to DS0 Channel System per month OCU-DP COCI (data) - DS1 to DS0 Channel System - per month (2.4-64kbs) used for a Local Loop OCU-DP COCI (data) - DS1 to DS0 Channel System - per month (2.4-64kbs) used for connection to a channelized DS1			UDL	1D1DD	2.42										
DS1 to DS0 Channel System per month OCU-DP COCI (data) - DS1 to DS0 Channel System - per month (2.4-64kbs) used for a Local Loop OCU-DP COCI (data) - DS1 to DS0 Channel System - per	er .		UDL טזדעס	1D1DD 101DD	2.42										
DS1 to DS0 Channel System per month OCU-DP COCI (data) - DS1 to DS0 Channel System - per month (2.4-64kbs) used for a Local Loop OCU-DP COCI (data) - DS1 to DS0 Channel System - per month (2.4-64kbs) used for connection to a channelized DS1 Local Channel in the same SWC as collocation 2-wire ISDN COCI (BRITE) - DS1 to DS0 Channel Systsem - per month for a Local Loop			UDL	1D1DD	2.42										
DS1 to DS0 Channel System per month OCU-DP COCI (data) - DS1 to DS0 Channel System - per month (2.4-64kbs) used for a Local Loop OCU-DP COCI (data) - DS1 to DS0 Channel System - per month (2.4-64kbs) used for connection to a channelized DS1 Local Channel in the safer SWC as collocation 2-wire ISDN COCI (BRITE) - DS1 to DS0 Channel Systsem - per month for a Local Loop 2-wire ISDN COCI (BRITE) - DS1 to DS0 Channel Systsem - per	r		UDL טזדעס	1D1DD 101DD	2.42										
DS1 to DS0 Channel System per month OCU-DP COCI (data) - DS1 to DS0 Channel System - per month (2.4-64kbs) used for a Local Loop OCU-DP COCI (data) - DS1 to DS0 Channel System - per month (2.4-64kbs) used for connection to a channelized DS1 Local Channel in the same SWC as collocation 2-wire ISDN COCI (BRITE) - DS1 to DS0 Channel Systsem - pe month for a Local Loop 2-wire ISDN COCI (BRITE) - DS1 to DS0 Channel Systsem - pe month used for connection to a channelized DS1 Local Channel	r		UDL UTTUD TUDN	1D1DD 101DD UC1CA	2.42 2.42 4.21										
DS1 to DS0 Channel System per month OCU-DP COCI (data) - DS1 to DS0 Channel System - per month (2.4-64kbs) used for a Local Loop OCU-DP COCI (data) - DS1 to DS0 Channel System - per month (2.4-64kbs) used for connection to a channelized DS1 Local Channel in the same SWC as collocation 2-wire ISDN COCI (BRITE) - DS1 to DS0 Channel Systsem - pe month for a Local Loop 2-wire ISDN COCI (BRITE) - DS1 to DS0 Channel Systsem - pe month used for connection to a channelized DS1 Local Channel in the same SWC as collocation	r		UDL טזדעס	1D1DD 101DD	2.42										
DS1 to DS0 Channel System per month OCU-DP COCI (data) - DS1 to DS0 Channel System - per month (2.4-64kbs) used for a Local Loop OCU-DP COCI (data) - DS1 to DS0 Channel System - per month (2.4-64kbs) used for connection to a channelized DS1 Local Channel in the same SWC as collocation 2-wire ISDN COCI (BRITE) - DS1 to DS0 Channel Systsem - pe month for a Local Loop 2-wire ISDN COCI (BRITE) - DS1 to DS0 Channel Systsem - pe month used for connection to a channelized DS1 Local Channel in the same SWC as collocation Voice Grade COCI - DS1 to DS0 Channel System - per	r		UDL USTUD UDN UITUB	1D1DD 1D1DD UC1CA UC1CA	2.42 2.42 4.21 4.21										
DS1 to DS0 Channel System per month OCU-DP COCI (data) - DS1 to DS0 Channel System - per month (2.4-64kbs) used for a Local Loop OCU-DP COCI (data) - DS1 to DS0 Channel System - per month (2.4-64kbs) used for connection to a channelized DS1 Local Channel in the same SWC as collocation 2-wire ISDN COCI (BRITE) - DS1 to DS0 Channel System - per month for a Local Loop 2-wire ISDN COCI (BRITE) - DS1 to DS0 Channel System - per month used for connection to a channelized DS1 Local Channel in the same SWC as collocation Voice Grade COCI - DS1 to DS0 Channel System - per month used for a Local Loop	r		UDL UTTUD TUDN	1D1DD 101DD UC1CA	2.42 2.42 4.21										
DS1 to DS0 Channel System per month OCU-DP COCI (data) - DS1 to DS0 Channel System - per month (2.4-64kbs) used for a Local Loop OCU-DP COCI (data) - DS1 to DS0 Channel System - per month (2.4-64kbs) used for connection to a channelized DS1 Local Channel in the same SWC as collocation 2-wire ISDN COCI (BRITE) - DS1 to DS0 Channel Systsem - pe month for a Local Loop 2-wire ISDN COCI (BRITE) - DS1 to DS0 Channel Systsem - pe month used for connection to a channelized DS1 Local Channel in the same SWC as collocation Voice Grade COCI - DS1 to DS0 Channel System - per month used for a Local Loop Voice Grade COCI - DS1 to DS0 Channel System - per month	er el		UDL USTUD UDN UITUB	1D1DD 1D1DD UC1CA UC1CA	2.42 2.42 4.21 4.21										
DS1 to DS0 Channel System per month OCU-DP COCI (data) - DS1 to DS0 Channel System - per month (2.4-64kbs) used for a Local Loop OCU-DP COCI (data) - DS1 to DS0 Channel System - per month (2.4-64kbs) used for connection to a channelized DS1 Local Channel in the same SWC as collocation 2-wire ISDN COCI (BRITE) - DS1 to DS0 Channel Systsem - per month for a Local Loop 2-wire ISDN COCI (BRITE) - DS1 to DS0 Channel Systsem - per month used for connection to a channelized DS1 Local Channel in the same SWC as collocation Voice Grade COCI - DS1 to DS0 Channel System - per month used for a Local Loop Voice Grade COCI - DS1 to DS0 Channel System - per month used for connection to a channelized DS1 Local Channel in the same SWC as collocation	er el		UDL USTUD UDN UITUB	1D1DD 1D1DD UC1CA UC1CA	2.42 2.42 4.21 4.21										
DS1 to DS0 Channel System per month OCU-DP COCI (data) - DS1 to DS0 Channel System - per month (2.4-64kbs) used for a Local Loop OCU-DP COCI (data) - DS1 to DS0 Channel System - per month (2.4-64kbs) used for connection to a channelized DS1 Local Channel in the same SWC as collocation 2-wire ISDN COCI (BRITE) - DS1 to DS0 Channel System - per month for a Local Loop 2-wire ISDN COCI (BRITE) - DS1 to DS0 Channel System - per month used for connection to a channelized DS1 Local Channel in the same SWC as collocation Voice Grade COCI - DS1 to DS0 Channel System - per month used for a Local Loop Voice Grade COCI - DS1 to DS0 Channel System - per month used for a Local Loop Voice Grade COCI - DS1 to DS0 Channel System - per month used for connection to a channelized DS1 Local Channel in the same SWC as collocation	er el		UDL USTUD UDN USTUB UEA	1D1DD 1D1DD UC1CA UC1CA 1D1VG	2.42 2.42 4.21 4.21 1.59										
DS1 to DS0 Channel System per month OCU-DP COCI (data) - DS1 to DS0 Channel System - per month (2.4-64kbs) used for a Local Loop OCU-DP COCI (data) - DS1 to DS0 Channel System - per month (2.4-64kbs) used for connection to a channelized DS1 Local Channel in the same SWC as collocation 2-wire ISDN COCI (BRITE) - DS1 to DS0 Channel Systsem - pe month for a Local Loop 2-wire ISDN COCI (BRITE) - DS1 to DS0 Channel Systsem - pe month used for connection to a channelized DS1 Local Channel in the same SWC as collocation Voice Grade COCI - DS1 to DS0 Channel System - per month used for a Local Loop Voice Grade COCI - DS1 to DS0 Channel System - per month used for connection to a channelized DS1 Local Channel in the same SWC as collocation	er el		UDL USTUD UDN USTUB UEA	1D1DD 1D1DD UC1CA UC1CA 1D1VG	2.42 2.42 4.21 4.21 1.59										
DS1 to DS0 Channel System per month OCU-DP COCI (data) - DS1 to DS0 Channel System - per month (2.4-64kbs) used for a Local Loop OCU-DP COCI (data) - DS1 to DS0 Channel System - per month (2.4-64kbs) used for connection to a channelized DS1 Local Channel in the same SWC as collocation 2-wire ISDN COCI (BRITE) - DS1 to DS0 Channel Systsem - per month for a Local Loop 2-wire ISDN COCI (BRITE) - DS1 to DS0 Channel Systsem - per month used for connection to a channelized DS1 Local Channel in the same SWC as collocation Voice Grade COCI - DS1 to DS0 Channel System - per month used for a Local Loop Voice Grade COCI - DS1 to DS0 Channel System - per month used for a Local Loop Voice Grade COCI - DS1 to DS0 Channel System - per month used for connection to a channelized DS1 Local Channel in the same SWC as collocation	er el		UDL UTUD UTUB UEA UITUC UNC3X	1D1DD 1D1DD UC1CA UC1CA 1D1VG 1D1VG MO3	2.42 2.42 4.21 4.21 1.59										
DS1 to DS0 Channel System per month OCU-DP COCI (data) - DS1 to DS0 Channel System - per month (2.4-64kbs) used for a Local Loop OCU-DP COCI (data) - DS1 to DS0 Channel System - per month (2.4-64kbs) used for connection to a channelized DS1 Local Channel in the same SWC as collocation 2-wire ISDN COCI (BRITE) - DS1 to DS0 Channel Systsem - per month for a Local Loop 2-wire ISDN COCI (BRITE) - DS1 to DS0 Channel Systsem - per month used for connection to a channelized DS1 Local Channel in the same SWC as collocation Voice Grade COCI - DS1 to DS0 Channel System - per month used for a Local Loop Voice Grade COCI - DS1 to DS0 Channel System - per month used for connection to a channelized DS1 Local Channel in the same SWC as collocation DS3 to DS1 Channel System per month STS-1 to DS1 Channel System per month DS1 COCI (used for connection to a channelized DS1 Local	er el		UDL UTUB UEA UITUC UNC3X UNCSX USL	1D1DD 1D1DD UC1CA UC1CA 1D1VG MO3 MO3 UC1D1	2.42 2.42 4.21 4.21 1.59 1.59 242.87 242.87 15.82										
DS1 to DS0 Channel System per month OCU-DP COCI (data) - DS1 to DS0 Channel System - per month (2.4-64kbs) used for a Local Loop OCU-DP COCI (data) - DS1 to DS0 Channel System - per month (2.4-64kbs) used for connection to a channelized DS1 Local Channel in the same SWC as collocation 2-wire ISDN COCI (BRITE) - DS1 to DS0 Channel Systsem - per month for a Local Loop 2-wire ISDN COCI (BRITE) - DS1 to DS0 Channel Systsem - per month used for connection to a channelized DS1 Local Channel in the same SWC as collocation Voice Grade COCI - DS1 to DS0 Channel System - per month used for a Local Loop Voice Grade COCI - DS1 to DS0 Channel System - per month used for a Local Loop DS3 to DS1 Channel System per month SSS-1 to DS1 Channel System per month DS1 COCI used with Loop per month	er el		UDL UITUB UEA UITUC UNC3X UNCSX	1D1DD 1D1DD UC1CA UC1CA 1D1VG MQ3 MQ3	2.42 2.42 4.21 4.21 1.59 1.59 242.87 242.87										

Version: 2Q05 Standard ICA 10/11/05 Renego

UNBUNDLED NETWORK ELEMENTS - Florida A							Attachment: 2 Exh. B									
																Incremental
i i	RATE ELEMENTS	Interi	.	ne BCS	usoc					Submitted		Charge -	Charge -		Charge -	
										Elec	Manually	Manual Svc	Manual Svc	Manual Svc	Manual Svc	
CATEGORY			Zone			RATES (\$)			per LSR	per LSR	Order vs.	Order vs.	Order vs.	Order vs.		
1		177			1						1	1	Electronic-	Electronic-	Electronic-	Electronic-
			1										1st	Add'l	Disc 1st	Disc Add'l
						Rec	Nonre	curring	Nonrecurring	Disconnect			oss	Rates (\$)		
						1160	First	Add'l	First	Add'l	SOMEC	SOMAN	SOMAN	SOMAN	SOMAN	SOMAN
1 1	DS3 Interface Unit (DS1 COCI) used with Local Channel per															
L	month			ULDD1	UC1D1	15.82							1	!		1

Version: 2Q05 Standard ICA 10/11/05 Renego

Page 3 of 3

			Ţ			a with FBC count	as of Dec 5
			Ţ		roffice		
				Trar	sport	High Capa	city Loops
	Wine Combon	Total Business	Number of FB Collocators if 3 or Greater	Tier 1	Tier 2	No Impairment for DS3	No Impairment for DS1
State	Wire Center	Lines		X	ilei Z	101 000	10, 20,
AL	BELLMAIME	39.076	-	^_	X		
AL	#HNV/AEMT	26,690		X			
AL	MOBLALAZ		5	^_	X		
1/4 Earl - 1	MIGMALDA	32,752	-	···	X		
MI	MEGMALMET	7 27 528	-		X		-
Harris Harr	ASSOCIATION OF	26601		· · · · · · · · · · · · · · · · · · ·			
(Blue E	SEMENAL SERVICE	40746	5	X		X	
	AMERCAIOSE	18,097	4	X	- V		
SEL AND SE	EDECEMBER MAR	24,695	1		X		
APP Har	ADVEHBEVAT	44,162,620,02	7	X			
· 6 [- 2]	SHIDDEEY.	31,487		X			
	PERIOR DIAMPAY	ar negation	5	X			
APPEAR.	FRIEDRIVIER		8	X		X	
	TEREBURKO/AND	2406	5	X			
	Jaiedfele	-1-29 (469)	5	Х			
450,767	Ketavie kum.	APPENDENT.	4	Х		X	<u> </u>
3 5 1.5	HELMOHURES	(C) (377/4) E5	_4	X			
a des	ERIMORAWAR	14,303,022	-		X		
	FIGAVIET ROLLIE.	6 422752	6_	X		X	
	MIGAVILEIS!	24,086	3		X		
	JOYITISM.	\$ 77.62.0	5	Х			
18	EMIANIEDAES	£32,14 9 12	5	Х		X	
AFOR S	WANTE BETT	建设建设	-		X		
	A MAMEROA A	(M) (2) (2) (2) (3)	3		X		
	IVIVAMERCIEN	68,580	11	Х		× X	X
	MIAMELEL	A SERVER	5	Х		X	
	NAME OF STREET	54 52 West 110	4	Х			
Walley To	SWIAMEERLA	The second secon	5	Х		X	X
7684	MIAMAGER	12 22 NOV			Х		
JED W	MIAMITISO	22,802	3		Х		
	MIAMELAN	74510	4	Х			
	MINISTER AND THE PROPERTY OF T	S SOUTH	4	X			
30.00	Translation of the second		3		Х		
H H	NEWDEKER!	H. Mar. Calo	5	X			
	Telsien jurite	50 K 17 27 5	3		X		
	Projetania di Projeta	31784 31784 221828	5	X			
		F3F57/956	10	X		X	
	MORLEDENMAS Postedisese	1172	6	X	-	X	
			4	X			

Version: 2Q06 Standard ICA 06/13/06

Attachment 2
Exhibit C
Page 2

	<u> </u>						
			X			TOTAL VALUE OF THE STATE OF THE	20.22
	X		X	t	G8(0.66	WWW.	34 4 7 6
			X		979 63	A MOVARA LIVE	A THE
		X		3	6:6:91	TEATIASTI TEATRA	
	X		X	\bullet \bullet	691.67	TRAIRE VIE LINKERGYWY	7.5
		X		-		-3	
		X		3	377 37 S	24.17.29 ± /.17.5 1	A. A. G.
	X		X	8	<u>50 - 12 - 12 - 12 - 12 - 12 - 12 - 12 - 1</u>		7.3
			X	9			
			X	3	068114	HEMICKINS.	¥9
X	X		X	8	161/92	WHOSENWY	VÐ
	X		X	7	1022 613	MINISTERNIA	45 P V/OL
X		X	 ^	 	871172		
		^					La Language
		X		-	Olokas to	1.80V5/M8/1.	40)
		X		-	18043	TEBUGAINA	CV
	X		X	L	Z98 Z Þ		
			X	-	Mais Go.	SHACHTER	(GIA)
		×		-			1 7/9.
		X		-	11:101615 474	TEAN TOTAL NEEDS	1 7 7 3 7
		X		-	0.98108	CHMINGAMA	
		X		3	17 5 7 35 665	A FARVED KITCHA	¥ 7/3
		X		3	262 98	SSPENTING	7.3
X	X		X	7	3001/43/4	HARDINITA	49.
			X	t	Military and the	I JESKONTIN	
X	X		X	6	- 21816 V/61		
	X		X	L	NaU, 78		V5.
		X		-	1.28,311	AMADMHTA	
X	X		X	1	74.53.67	AMADERIA	VO
		X		-	Gap ar	AMAĐYEJA	
		X		3		AGSTONITE	
		X		3	37433	METERICAN.	
		X		3	32(0)232	HIERIEGM	
		X		3	74-117	MBBHBICK	14.46
		X				WPBHFLGA	A MARIE
			X	7	14:132	WPBHELM	
		X		-	The group land the relation of the land	AMJĘTĄK STRTĘLMA	
		X		3		ESTEBBAGG	
		X			30,863	ISTE SOURCE	
			X	t		AMISHBIMS BIEDZIZE	
			X	7			
			X	7	56, 909 25, 909		
			X	8		-VSTEGNEO	ELEXECTE

 $\begin{array}{c} Version: \ 2Q06 \ Standard \ ICA \\ 06/13/06 \end{array}$

Attachment 2 Exhibit C Page 3

							0
ĮΑ	MONRLAMA	37,7785	-		X		
	25, 30, 10, 61			,		Х	X
LA.	NWORLAMA	74.5 [45]	6	X			
	NWORLAMT	31,726	_		X		
LA		29,790	3		X		
WHO CONTRACTOR IN THE PERSON IN THE	HTBGMSMA	12,829	3		Х		
MS		40,109	3	Х			
NĈ		27,888	4	Χ			
NO.	CHRLNGBO	24,980	8	Χ			
NC:		85(16)	9	Χ		X	X
No	CHRLNODE		3		X		
NC	GHRLNOLE	*#####################################	4	X			
NC	A POSITIVIONE		6	X			
No		MINICE CENT	5	Χ			
NĈ.	CHRLNOUN		4	X			
Ne	CPHLNCFO	41,802	4	Χ		X	
NC .	E SENEONOMAS	34802	6	Χ			
NO.	MEND TO STATE OF	AENGEN	6	X		X	
Nota	er erikelinden	26,809	5	X			
il le	REMINISHER	29,561	8	X			
MC	CONTRACTOR OF THE SECOND	74:472.	7	Χ		X	X
1.7	SAMSIAISEE	1462	3		X		
	CHEST CONTRACTOR SECTION CO. LANG.	1.17/07	-		X		
ANT S	A WORDER	annesti e	3		X		
	A CHINEDEL		5	X			
3 00	S CHINSONO!	24/4107	-		X		
50		A PERSON	3		X		
50			5	Χ		X	
Tele II	SNYESCET	111 1-415 (5/415)	5	X		X	
130	BELLEVINE ON E	A SERVICE OF THE SERV	-		X		
(Se)	MNPLSCES	1 24,061	-		X		
SCH	ASPES GOVIAS	M 2247.250	3		X		
TN	LOUTE OF STREET	24314	-		X		
ŧΝ	CHITCHNINS.	122 166	3		X		
ΤŃ	TARRAGE MINISTRA	W. Since I	3_		X		
TINE	MU SAMMATINEAS	3486A	-		Х		
ing a	ar Managarina	TO ROBER	3_		X		
	MMPATNET	26 (11)	-		X		
	MARINIMA	1.926,6920	6	Х			
-20	MMPHTNMA MMPHTNMT	10.283	3		×		
	The state of the s	de (asa					
- N	es Primbaraceas		2		X		
31111	A CASVITATEWA	20.57%	-		X		
in/		F44.044	-	\ \ \ \ \ \ \ \ \ \ \ \ \ \ \ \ \ \ \	X		
	ia : enevelinime:	W. C. C. BASH	3	X			

Version: 2Q06 Standard ICA

06/13/06

Attachment 2 Exhibit C

Page 4

TN NSVITNST 24.911	-	X	
TN NSVLTNUN 19.987	3	X	

27 10 59 67 Totals

Version: 2Q06 Standard ICA 06/13/06

Attachment 3

Network Interconnection

Version: 4Q05 Standard ICA

TABLE OF CONTENTS

1	General	
2	Definitions: (For the purpose of this Attachment)	3
3	Network Interconnection	5
4	Interconnection Trunk Group Architectures	7
5	Network Design And Management For Interconnection	13
6	Forecasting for Trunk Provisioning	14
7	Local Dialing Parity	16
8	Interconnection Compensation	16
9	Ordering Charges	22
10	Basic 911 and E911 Interconnection	22
11	SS7 Network Interconnection	23
Rat	res	Exhibit A
Bas	ic Architecture	Exhibit B
One	e Way Architecture	Exhibit C
Two	o Way Architecture	Exhibit D
Sur	pergroup Architecture	Exhibit E

NETWORK INTERCONNECTION

1	General
1.1	The Parties shall provide interconnection with each other's networks for the transmission and routing of telephone exchange service (Local Traffic), ISP-Bound Traffic, and exchange access (Switched Access Traffic) on the following terms:
2	Definitions: (For the purpose of this Attachment)
	For purposes of this attachment only, the following terms shall have the definitions set forth below:
2.1	Automatic Location Identification (ALI) is a feature by which the address associated with the calling party's telephone number (ANI) is forwarded to the PSAP for display. Access to the ALI database is described in Attachment 2 to this Agreement.
2.2	Automatic Number Identification (ANI) corresponds to the seven-digit telephone number assigned by the serving local exchange carrier.
2.3	BellSouth Trunk Group is defined as a one-way trunk group carrying BellSouth originated traffic to be terminated by SUPRA.
2.4	911 Service is as described in this Attachment.
2.5	Call Termination has the meaning set forth for "termination" in 47 C.F.R. § 51.701(d).
2.6	Call Transport has the meaning set forth for "transport" in 47 C.F.R. § 51.701(c).
2.7	Call Transport and Termination is used collectively to mean the switching and transport functions from the Interconnection Point to the last point of switching.
2.8	Common (Shared) Transport is defined as the transport of the originating Party's traffic by the terminating Party over the terminating Party's common (shared) facilities between (1) the terminating Party's tandem switch and end office switch, (2) between the terminating Party's tandem switches, and/or (3) between the terminating Party's host and remote end office switches. All switches referred herein must be entered into the The Telcordia® LERG TM Routing Guide (LERG).
2.9	Dedicated Interoffice Facility is defined as a switch transport facility between a Party's Serving Wire Center and the first point of switching within the LATA on the other Party's network.
2.10	End Office Switching is defined as the function that establishes a communications path between the trunk side and line side of the End Office switch.

Version: 4Q05 Standard ICA 11/30/05

Fiber Meet is an interconnection arrangement whereby the Parties physically 2.11 interconnect their networks via an optical fiber interface at which one Party's facilities, provisioning, and maintenance responsibility begins and the other Party's responsibility ends. Final Trunk Group is defined as the last choice trunk group between two (2) 2.12 switches for which there is no alternate route. 2.13 Integrated Services Digital Network User Part (ISUP) is a message protocol to support call set-up and release for interoffice voice connections over SS7 signaling. Interconnection Point (IP) is the physical telecommunications equipment 2.14 interface that interconnects the networks of BellSouth and SUPRA. IntraLATA Toll Traffic is as defined in this Attachment. 2.15 **ISP-Bound Traffic** is as defined in this Attachment. 2.16 Local Channel is defined as a switched transport facility between a Party's 2.17 Interconnection Point and the IP's Serving Wire Center. 2.18 Local Traffic is as defined in this Attachment. Public Safety Answering Point (PSAP) is the answering location for 911 calls. 2.19 2.20 Selective Routing (SR) is a standard feature that routes an E911 call from the tandem to the designated PSAP based upon the address of the ANI of the calling party. Serving Wire Center (SWC) is defined as the wire center owned by one Party 2.21 from which the other Party would normally obtain dial tone for its IP. Signaling System 7 (SS7)/Common Channel Signaling 7 (CCS7) is an 2.22 out-of-band signaling system used to provide basic routing information, call set-up and other call termination functions. Signaling is removed from the voice channel and put on a separate data network. 2.23 Tandem Switching is defined as the function that establishes a communications path between two switching offices through a third switching office through the provision of trunk side to trunk side switching. 2.24 Transit Traffic is traffic originating on SUPRA's network that is switched and/or transported by BellSouth and delivered to a third party's network, or traffic originating on a third party's network that is switched and/or transported by BellSouth and delivered to SUPRA's network.

Version: 4Q05 Standard ICA

3 Network Interconnection

- 3.1 This Attachment pertains only to the provision of network interconnection where SUPRA owns, leases from a third party or otherwise provides its own switch(es).
- Network interconnection may be provided by the Parties at any technically feasible point within BellSouth's network. Requests to BellSouth for interconnection at points other than as set forth in this Attachment may be made through the Bona Fide Request/New Business Request (BFR/NBR) Process set forth in Attachment 11.
- 3.2.1 Each Party is responsible for providing, engineering and maintaining the network on its side of the IP. The IP must be located within BellSouth's serving territory in the LATA in which traffic is originating. The IP determines the point at which the originating Party shall pay the terminating Party for the Call Transport and Termination of Local Traffic, ISP-Bound Traffic and IntraLATA Toll Traffic. In selecting the IP, both Parties will act in good faith and select the point that is most efficient for both Parties.
- 3.2.2 Pursuant to the provisions of this Attachment, the location of the initial IP in a given LATA shall be established by mutual agreement of the Parties. Subject to the requirements for installing additional IPs, as set forth below, any IPs existing prior to the Effective Date of the Agreement will be accepted as initial IPs and will not require re-grooming. When the Parties mutually agree to utilize two-way interconnection trunk groups for the exchange of Local Traffic, ISP-Bound Traffic and IntraLATA Toll Traffic between each other, the Parties shall mutually agree to the location of IP(s). If the Parties are unable to agree to a mutual initial IP, each Party, as originating Party, shall establish a single IP in the LATA for the delivery of its originated Local Traffic, ISP-Bound Traffic and IntraLATA Toll Traffic to the other Party for Call Transport and Termination by the terminating Party.
- 3.2.3 Additional IP(s) in a LATA may be established by mutual agreement of the Parties. Notwithstanding the foregoing, additional IP(s) in a particular LATA shall be established, at the request of either Party, when the Local Traffic and ISP-Bound Traffic exceeds eight point nine (8.9) million minutes per month for three (3) consecutive months at the proposed location of the additional IP. BellSouth will not request the establishment of an IP in a BellSouth Central Office where physical or virtual collocation space is not available or where BellSouth fiber connectivity is not available. When the Parties agree to utilize two-way interconnection trunk groups for the exchange of Local Traffic, ISP-Bound Traffic and IntraLATA Toll Traffic the Parties must agree to the location of the IP(s).
- 3.3 Interconnection via Dedicated Facilities
- 3.3.1 <u>Local Channel Facilities.</u> As part of Call Transport and Termination, the originating Party may obtain Local Channel facilities from the terminating Party.

Version: 4Q05 Standard ICA 11/30/05 The percentage of Local Channel facilities utilized for Local Traffic and ISP-Bound Traffic shall be determined based upon the application of the Percent Local Facility (PLF) Factor as set forth in this Attachment. The charges applied to the percentage of Local Channel facilities used for Local Traffic and ISP-Bound Traffic as determined by the PLF factor are as set forth in Exhibit A. The remaining percentage of Local Channel facilities shall be billed at the Parties'filed, approved and effective intrastate Access Services Tariff or the Parties'filed, approved and effective FCC No. 1 Tariff rates.

- 3.3.2 <u>Dedicated Interoffice Facilities.</u> As a part of Call Transport and Termination, the originating Party may obtain Dedicated Interoffice Facilities from the terminating Party. The percentage of Dedicated Interoffice Facilities utilized for Local Traffic and ISP-Bound Traffic shall be determined based upon the application of the PLF factor as set forth in this Attachment. The charges applied to the percentage of the Dedicated Interoffice Facilities used for Local Traffic and ISP-Bound Traffic as determined by the PLF factor are as set forth in Exhibit A. The remaining percentage of the Dedicated Interoffice Facilities shall be billed at the Parties' filed, approved and effective intrastate Access Services Tariff or the Parties' filed, approved and effective FCC No. 1 Tariff rates.
- Fiber Meet. Notwithstanding Sections 3.2.1, 3.2.2, and 3.2.3 above, if SUPRA elects to establish interconnection with BellSouth pursuant to a Fiber Meet Local Channel, SUPRA and BellSouth shall jointly engineer, operate and maintain a Synchronous Optical Network (SONET) transmission system by which they shall interconnect their transmission and routing of Local Traffic and ISP-Bound Traffic via a Local Channel at either the DS1 or DS3 level. The Parties shall work jointly to determine the specific transmission system. However, SUPRA's SONET transmission system must be compatible with BellSouth's equipment, and the Data Communications Channel (DCC) must be turned off.
- Each Party, at its own expense, shall procure, install and maintain the agreed upon SONET transmission system in its network.
- 3.4.2 The Parties shall agree to a Fiber Meet point between the BellSouth Serving Wire Center and the SUPRA Serving Wire Center. The Parties shall deliver their fiber optic facilities to the Fiber Meet point with sufficient spare length to reach the fusion splice point for the Fiber Meet point. BellSouth shall, at its own expense, provide and maintain the fusion splice point for the Fiber Meet. A building type CLLI code will be established for each Fiber Meet point. All orders for interconnection facilities from the Fiber Meet point shall indicate the Fiber Meet point as the originating point for the facility.
- 3.4.3 Upon verbal request by SUPRA, BellSouth shall allow SUPRA access to the fusion splice point for the Fiber Meet point for maintenance purposes on SUPRA's side of the Fiber Meet point.

Version: 4Q05 Standard ICA

3.4.4 Neither Party shall charge the other for its Local Channel portion of the Fiber Meet facility used exclusively for Local Traffic and ISP-Bound Traffic. The percentage of Local Channel facilities utilized for Local Traffic and ISP-Bound Traffic shall be determined based upon the application of the PLF factor as set forth in this Attachment. The charges applied to the percentage of Local Channel facilities used for Local Traffic and ISP-Bound Traffic as determined by the PLF factor are as set forth in Exhibit A. The remaining percentage of Local Channel facilities shall be billed at BellSouth's applicable access tariff rates. Charges for switched and special access services shall be billed in accordance with the applicable Parties filed, approved and effective intrastate Access Services Tariff and or the Parties' filed, approved and effective FCC No. 1 Tariff.

4 Interconnection Trunk Group Architectures

- 4.1 BellSouth and SUPRA shall establish interconnecting trunk groups and trunk group configurations between networks, including the use of one-way or two-way trunks in accordance with the following provisions set forth in this Attachment. For trunking purposes, traffic will be routed based on the digits dialed by the originating end user and in accordance with the LERG.
- 4.2 SUPRA shall establish an interconnection trunk group(s) to at least one (1)
 BellSouth access tandem within the LATA for the delivery of SUPRA's originated
 Local Traffic, ISP-Bound Traffic and IntraLATA Toll Traffic and for the receipt
 and delivery of Transit Traffic. To the extent SUPRA desires to deliver Local
 Traffic, ISP-Bound Traffic, IntraLATA Toll Traffic and/or Transit Traffic to
 BellSouth access tandems within the LATA, other than the tandems(s) to which
 SUPRA has established interconnection trunk groups, SUPRA shall pay the
 appropriate rates for Multiple Tandem Access, as described in this Attachment.
- 4.2.1 Notwithstanding the forgoing, SUPRA shall establish an interconnection trunk group(s) to all BellSouth access and local tandems in the LATA where SUPRA has homed (i.e., assigned) its NPA/NXXs. SUPRA shall home its NPA/NXXs on the BellSouth tandems that serve the exchange rate center areas to which the NPA/NXXs are assigned. The specified exchange rate center assigned to each BellSouth tandem is defined in the LERG. SUPRA shall enter its NPA/NXX access and/or local tandem homing arrangements into the LERG.
- 4.3 Switched access traffic will be delivered to and from IXCs based on SUPRA's NXX access tandem homing arrangement as specified by SUPRA in the LERG.
- Any SUPRA interconnection request that (1) deviates from the interconnection trunk group architectures as described in this Agreement, (2) affects traffic delivered to SUPRA from a BellSouth switch, and (3) requires special BellSouth switch translations and other network modifications will require SUPRA to submit a BFR/NBR via the BFR/NBR Process as set forth in Attachment 11.

Version: 4Q05 Standard ICA

- 4.5 Recurring and nonrecurring rates associated with interconnecting trunk groups between BellSouth and SUPRA are set forth in Exhibit A. To the extent a rate associated with the interconnecting trunk group is not set forth in Exhibit A, the rate shall be as set forth in the appropriate BellSouth intrastate Access Services Tariff or BellSouth's FCC No. 1 Tariff.
- 4.6 For two-way trunk groups that carry only both Parties' Local Traffic, the Parties shall be compensated at fifty percent (50%) of the nonrecurring and recurring rates for dedicated trunks and DS1 facilities. SUPRA shall be responsible for ordering and paying for any two-way trunks carrying Transit Traffic.
- 4.7 All trunk groups will be provisioned as SS7 capable where technically feasible. If SS7 is not technically feasible, multi-frequency (MF) protocol signaling shall be used.
- 4.8 In cases where SUPRA is also an IXC, the IXC's Feature Group D (FG D) trunk group(s) must remain separate from the local interconnection trunk group(s).
- Each Party shall order interconnection trunks and trunk group including trunk and trunk group augmentations via the Access Service Request (ASR) process. A Firm Order Confirmation (FOC) shall be returned to the ordering Party, after receipt of a valid, error free ASR, within the timeframes set forth in each state's applicable Performance Measures. Notwithstanding the foregoing, blocking situations and projects shall be managed through BellSouth's Carrier Interconnection Switching Center (CISC) Project Management Group and SUPRA's equivalent trunking group, and FOCs for such orders shall be returned in the timeframes applicable to the project. A project is defined as (1) a new trunk group or (2) a request for more than one hundred ninety-two (192) trunks on a single or multiple group(s) in a given BellSouth local calling area.
- 4.10 <u>Interconnection Trunk Groups for Exchange of Local Traffic and Transit Traffic</u>
- 4.10.1 Upon mutual agreement of the Parties in a joint planning meeting, the Parties shall exchange Local Traffic on two-way interconnection trunk group(s) with the quantity of trunks being mutually determined and the provisioning being jointly coordinated. Furthermore, the Parties shall agree upon the IP(s) for two-way interconnection trunk groups transporting both Parties' Local Traffic, ISP-Bound Traffic and IntraLATA Toll Traffic. SUPRA shall order such two-way trunks via the ASR process. BellSouth will use the Trunk Group Service Request (TGSR) to request changes in trunking. Furthermore, the Parties shall jointly review trunk performance and forecasts in accordance with Section 6 below. The Parties' use of two-way interconnection trunk groups for the transport of Local Traffic, ISP-Bound Traffic and IntraLATA Toll Traffic between the Parties does not preclude either Party from establishing additional one-way interconnection trunks for the delivery of its originated Local Traffic, ISP-Bound Traffic and IntraLATA Toll

Version: 4Q05 Standard ICA

Traffic to the other Party. Other trunk groups for operator services, directory assistance and intercept must be established pursuant to BellSouth's intrastate Access Services Tariff and/or BellSouth's FCC No. 1 Tariff.

- 4.10.2 <u>BellSouth Access Tandem Interconnection.</u> BellSouth Access Tandem interconnection at a single Access Tandem provides access to those End Offices subtending that access tandem (Intratandem Access). Access Tandem interconnection is available for any of the following access tandem architectures:
- 4.10.2.1 Basic Architecture. In the basic architecture, SUPRA's originating Local Traffic, ISP-Bound Traffic and IntraLATA Toll Traffic and originating and terminating Transit Traffic is transported on a single two-way trunk group between SUPRA and BellSouth Access Tandem(s) within a LATA to provide Intratandem Access. This trunk group carries Transit Traffic between SUPRA and ICOs, IXCs, other CLECs, CMRS providers that have a Meet Point Billing arrangement with BellSouth, and other network providers with which SUPRA desires to exchange traffic. This trunk group also carries SUPRA originated Transit Traffic transiting a single BellSouth Access Tandem destined to third party tandems such as an ICO tandem or other CLEC tandem. BellSouth originated Local Traffic, ISP-Bound Traffic and IntraLATA Toll Traffic is transported on a separate single one-way trunk group terminating to SUPRA. The LERG contains current routing and tandem serving arrangements. The basic Architecture is illustrated in Exhibit B.
- 4.10.2.2 One-Way Trunk Group Architecture. In one-way trunk group architecture, the Parties interconnect using three (3) separate trunk groups. A one-way trunk group provides Intratandem Access for SUPRA-originated Local Traffic, ISP-Bound Traffic and IntraLATA Toll Traffic destined for BellSouth end users. A second one-way trunk group carries BellSouth-originated Local Traffic, ISP-Bound Traffic and IntraLATA Toll Traffic destined for SUPRA end users. A two-way trunk group provides Intratandem Access for SUPRA's originating and terminating Transit Traffic. This trunk group carries Transit Traffic between SUPRA and ICOs, IXCs, other CLECs, CMRS providers that have a Meet Point Billing arrangement with BellSouth, and other network providers with which SUPRA exchanges traffic. This trunk group also carries SUPRA originated Transit Traffic transiting a single BellSouth Access Tandem destined to third party tandems such as an ICO tandem or other CLEC tandem. BellSouth originated Local Traffic, ISP-Bound Traffic and IntraLATA Toll Traffic is transported on a separate single one-way trunk group terminating to SUPRA. The LERG contains current routing and tandem serving arrangements. The one-way trunk group architecture is illustrated in Exhibit C.
- 4.10.2.3 Two-Way Trunk Group Architecture. The two-way trunk group Architecture establishes one (1) two-way trunk group to provide Intratandem Access for the exchange of Local Traffic, ISP-Bound Traffic and IntraLATA Toll Traffic between SUPRA and BellSouth. In addition, a separate two-way transit trunk group must

Version: 4Q05 Standard ICA

be established for SUPRA's originating and terminating Transit Traffic. This trunk group carries Transit Traffic between SUPRA and ICOs, IXCs, other CLECs, CMRS providers that have a Meet Point Billing arrangement with BellSouth, and other network providers with which SUPRA exchanges traffic. This trunk group also carries SUPRA originated Transit Traffic transiting a single BellSouth Access Tandem destined to third party tandems such as an ICO tandem or other CLEC tandem. BellSouth originated traffic may, in order to prevent or remedy traffic blocking situations, be transported on a separate single one-way trunk group terminating to SUPRA. However, where SUPRA is responsive in a timely manner to BellSouth's transport needs for its originated traffic, BellSouth originating traffic will be placed on the two-way Local Traffic trunk group carrying ISP-Bound Traffic and IntraLATA Toll Traffic. The LERG contains current routing and tandem serving arrangements. The two-way trunk group architecture is illustrated in Exhibit D.

4.10.2.4 Supergroup Architecture. In the supergroup architecture, the Parties' Local Traffic, ISP-Bound Traffic and IntraLATA Toll Traffic and SUPRA's Transit Traffic are exchanged on a single two-way trunk group between SUPRA and BellSouth to provide Intratandem Access to SUPRA. This trunk group carries Transit Traffic between SUPRA and ICOs, IXCs, other CLECs, CMRS providers that have a Meet Point Billing arrangement with BellSouth, and other network providers with which SUPRA desires to exchange traffic. This trunk group also carries SUPRA originated Transit Traffic transiting a single BellSouth Access Tandem destined to third party tandems such as an ICO tandem or other CLEC tandem. BellSouth originated traffic may, in order to prevent or remedy traffic blocking situations, be transported on a separate single one-way trunk group terminating to SUPRA. However, where SUPRA is responsive in a timely manner to BellSouth's transport needs for its originated traffic, BellSouth originating traffic will be placed on the Supergroup. Other trunk groups for operator services, directory assistance, emergency services and intercept must be established pursuant to the applicable BellSouth tariff if service is requested. The LERG contains current routing and tandem serving arrangements. The supergroup architecture is illustrated in Exhibit E.

4.10.2.5 <u>Multiple Tandem Access (MTA) Interconnection</u>

4.10.2.5.1 Where SUPRA does not choose access tandem interconnection at every BellSouth Access Tandem within a LATA, SUPRA must utilize BellSouth's MTA interconnection. To utilize MTA SUPRA must establish an interconnection trunk group(s) at a minimum of one (1) BellSouth Access Tandem within each LATA as required. BellSouth will route SUPRA's originated Local Traffic, ISP-Bound Traffic and IntraLATA Toll Traffic for LATA wide transport and termination. SUPRA must also establish an interconnection trunk group(s) at all BellSouth Access Tandems where SUPRA NXXs are homed as described in Section 4.2.1 above. If SUPRA does not have NXXs homed at any particular BellSouth Access

Version: 4Q05 Standard ICA

Tandem within a LATA and elects not to establish an interconnection trunk group(s) at such BellSouth Access Tandem, SUPRA can order MTA in each BellSouth Access Tandem within the LATA where it does have an interconnection trunk group(s) and BellSouth will terminate SUPRA's Local Traffic, ISP-Bound Traffic and IntraLATA Toll Traffic to end users served through those BellSouth Access Tandems where SUPRA does not have an interconnection trunk group(s). MTA shall be provisioned in accordance with BellSouth's Ordering Guidelines.

- 4.10.2.5.2 SUPRA may also utilize MTA to route its originated Transit Traffic; provided, however, that MTA may not be utilized to route switched access traffic that transits the BellSouth network to an IXC. Switched access traffic originated by or terminated to SUPRA will be delivered to and from IXCs based on SUPRA's NXX access tandem homing arrangement as specified by SUPRA in the LERG.
- 4.10.2.5.3 Compensation for MTA shall be at the applicable tandem switching and transport charges specified in Exhibit A and shall be billed in addition to any Call Transport and Termination charges.
- 4.10.2.5.4 To the extent SUPRA does not purchase MTA in a LATA served by multiple Access Tandems, SUPRA must establish an interconnection trunk group(s) to every Access Tandem in the LATA to serve the entire LATA. To the extent SUPRA routes its traffic in such a way that utilizes BellSouth's MTA service without properly ordering MTA, SUPRA shall pay BellSouth the associated MTA charges.

4.10.3 Local Tandem Interconnection

- 4.10.3.1 Local Tandem Interconnection arrangement allows SUPRA to establish an interconnection trunk group(s) at BellSouth local tandems for: (1) the delivery of SUPRA-originated Local Traffic and ISP-Bound Traffic transported and terminated by BellSouth to BellSouth End Offices served by those BellSouth local tandems, and (2) for local Transit Traffic transported by BellSouth for third party network providers who have also established an interconnection trunk group(s) at those BellSouth local tandems.
- 4.10.3.2 When a specified local calling area is served by more than one (1) BellSouth local tandem, SUPRA must designate a "home" local tandem for each of its assigned NPA/NXXs and establish trunk connections to such local tandems. Additionally, SUPRA may choose to establish an interconnection trunk group(s) at the BellSouth local tandems where it has no codes homing but is not required to do so. SUPRA may deliver Local Traffic and ISP-Bound Traffic to a "home" BellSouth local tandem that is destined for other BellSouth or third party network provider end offices subtending other BellSouth local tandems in the same local calling area where SUPRA does not choose to establish an interconnection trunk group(s). It is SUPRA's responsibility to enter its own NPA/NXX local tandem homing

Version: 4Q05 Standard ICA

arrangements into the LERG either directly or via a vendor in order for other third party network providers to determine appropriate traffic routing to SUPRA's codes. Likewise, SUPRA shall obtain its routing information from the LERG.

- 4.10.3.3 Notwithstanding establishing an interconnection trunk group(s) to BellSouth's local tandems, SUPRA must also establish an interconnection trunk group(s) to BellSouth Access Tandems within the LATA on which SUPRA has NPA/NXXs homed for the delivery of Interexchange Carrier Switched Access and toll traffic, and traffic to Type 2A CMRS connections located at the Access Tandems. BellSouth shall not switch SWA traffic through more than one BellSouth access tandem. SWA, Type 2A CMRS or toll traffic routed to the local tandem in error will not be backhauled to the BellSouth Access Tandem for completion. (Type 2A CMRS interconnection is defined in Section A35 of BellSouth's GSST).
- 4.10.3.4 BellSouth's provisioning of Local Tandem Interconnection assumes that SUPRA has executed the necessary local interconnection agreements with the other third party network providers subtending those local tandems as required by the Act.
- 4.10.4 Direct End Office-to-End Office Interconnection
- 4.10.4.1 Direct End Office-to-End Office one-way or two-way interconnection trunk groups allow for the delivery of a Party's originating Local Traffic, ISP-Bound Traffic and IntraLATA Toll Traffic to the terminating Party on a direct end office-to-end office basis.
- 4.10.4.2 The Parties shall utilize direct end office-to-end office trunk groups under any one (1) of the following conditions:
- 4.10.4.2.1 <u>Tandem Exhaust.</u> If a tandem through which the Parties are interconnected is unable to, or is forecasted to be unable to support additional traffic loads for any period of time, the Parties will mutually agree on an end office trunking plan that will alleviate the tandem capacity shortage and ensure completion of traffic between SUPRA and BellSouth.
- 4.10.4.2.2 <u>Traffic Volume.</u> To the extent either Party has the capability to measure the amount of traffic between SUPRA's switch and a BellSouth End Office and where such traffic exceeds or is forecasted to exceed a single DS1 of traffic per month, then the Parties shall install and retain direct end office trunking sufficient to handle such traffic volumes. Either Party will install additional capacity between such points when overflow traffic exceeds or is forecasted to exceed a single DS1 of traffic per month. In the case of one-way trunking, additional trunking shall only be required by the Party whose trunking has achieved the preceding usage threshold.
- 4.10.4.2.3 <u>Mutual Agreement.</u> The Parties may install direct end office trunking upon mutual agreement in the absence of conditions (1) or (2) above.

Version: 4005 Standard ICA

4.10.5 <u>Transit Traffic Trunk Group</u>

4.10.5.1 Transit Traffic trunks can either be two-way trunks or two (2) one-way trunks ordered by SUPRA to deliver and receive Transit Traffic. Establishing Transit Traffic trunks at BellSouth Access and Local Tandems provides Intratandem Access to the third parties also interconnected at those tandems. SUPRA shall be responsible for all recurring and nonrecurring charges associated with Transit Traffic trunks and facilities.

4.10.5.2 <u>Toll Free Traffic</u>

- 4.10.5.2.1 If SUPRA chooses BellSouth to perform the Service Switching Point (SSP)
 Function (i.e., handle Toll Free database queries) from BellSouth's switches, all
 SUPRA originating Toll Free traffic will be routed over the Transit Traffic Trunk
 Group and shall be delivered using GR-394 format. Carrier Code "0110" and
 Circuit Code (to be determined for each LATA) shall be used for all such calls.
- 4.10.5.2.2 SUPRA may choose to perform its own Toll Free database queries from its switch. In such cases, SUPRA will determine the nature (local/intraLATA/interLATA) of the Toll Free call (local/IntraLATA/InterLATA) based on the response from the database. If the call is a BellSouth local or intraLATA Toll Free call, SUPRA will route the post-query local or IntraLATA converted ten (10)-digit local number to BellSouth over the local or intraLATA trunk group. If the call is a third party (ICO, IXC, CMRS or other CLEC) local or intraLATA Toll Free call, SUPRA will route the post-query local or intraLATA converted ten (10)-digit local number to BellSouth over the Transit Traffic Trunk Group and SUPRA shall provide to BellSouth a Toll Free billing record when appropriate. If the query reveals the call is an interLATA Toll Free call, SUPRA will route the post-query interLATA Toll Free call (1) directly from its switch for carriers interconnected with its network or (2) over the Transit Traffic Trunk Group to carriers that are not directly connected to SUPRA's network but that are connected to BellSouth's Access Tandem.
- 4.10.5.2.3 All post-query Toll Free calls for which SUPRA performs the SSP function, if delivered to BellSouth, shall be delivered using GR-394 format for calls destined to IXCs, and GR-317 format for calls destined to end offices that directly subtend a BellSouth Access Tandem within the LATA.

5 Network Design And Management For Interconnection

- 5.1 <u>Network Management and Changes.</u> The Parties will exchange toll-free maintenance contact numbers and escalation procedures. The Parties will provide public notice of network changes in accordance with applicable federal and state rules and regulations.
- 5.2 <u>Interconnection Technical Standards.</u> The interconnection of all networks will be based upon accepted industry/national guidelines for transmission standards and

Version: 4Q05 Standard ICA

traffic blocking criteria. Interconnecting facilities shall conform, at a minimum, to the telecommunications industry standard of DS1 pursuant to Telcordia Standard No. GR-NWT-00499. Where SUPRA chooses to utilize SS7 signaling, also known as CCS7, SS7 connectivity is required between the SUPRA switch and the BellSouth STP. BellSouth will provide SS7 signaling using Common Channel Signaling Access Capability in accordance with the technical specifications set forth in the BellSouth Guidelines to Technical Publication, GR-905-Core. Facilities of each Party shall provide the necessary on-hook, off-hook answer and disconnect supervision and shall provide calling number ID (Calling Party Number) when technically feasible.

5.3 <u>Network Management Controls.</u> Both Parties will work cooperatively to apply sound network management principles by invoking appropriate network management controls (e.g., call gapping) to alleviate or prevent network congestion.

6 Forecasting for Trunk Provisioning

- Within six (6) months after execution of this Agreement, SUPRA shall provide an initial interconnection trunk group forecast for each LATA in which it plans to provide service within BellSouth's region. Upon receipt of SUPRA's forecast, the Parties shall conduct a joint planning meeting to develop a joint interconnection trunk group forecast. Each forecast provided under this Section shall be deemed Confidential Information under the General Terms and Conditions.
- At a minimum, the forecast shall include the projected quantity of Transit Trunks, SUPRA-to-BellSouth one-way trunks (SUPRA Trunks), BellSouth-to-SUPRA one-way trunks (BellSouth Trunk Groups) and/or two-way interconnection trunks, if the Parties have agreed to interconnect using two-way trunking to transport the Parties' Local Traffic, ISP-Bound Traffic and IntraLATA Toll Traffic. The quantities shall be projected for a minimum of six (6) months and shall include an estimate of the current year plus the next two (2) years total forecasted quantities. The Parties shall mutually develop BellSouth Trunk Groups and/or two-way interconnection trunk forecast quantities.
- All forecasts shall include, at a minimum, Access Carrier Terminal Location (ACTL), trunk group type (e.g., local/intraLATA toll, Transit, Operator Services, 911, etc.), A location/Z location (CLLI codes for SUPRA location and BellSouth location where the trunks shall terminate), interface type (e.g., DS1), Direction of Signaling, Trunk Group Number, if known, (commonly referred to as the 2-6 code) and forecasted trunks in service each year (cumulative).
- Once initial interconnection trunk forecasts have been developed, SUPRA shall continue to provide interconnection trunk forecasts at mutually agreeable intervals. SUPRA shall use its best efforts to make the forecasts as accurate as possible

Version: 4Q05 Standard ICA

based on reasonable engineering criteria. The Parties shall continue to develop Reciprocal Trunk Group and/or two-way interconnection trunk forecasts as described in Section 6.1.1 above.

The submission and development of interconnection trunk forecasts shall not replace the ordering process for local interconnection trunks. Each Party shall exercise its best efforts to provide the quantity of interconnection trunks mutually forecasted. However, the provision of the forecasted quantity of interconnection trunks is subject to trunk terminations and facility capacity existing at the time the trunk order is submitted. Furthermore, the receipt and development of trunk forecasts does not imply any liability for failure to perform if capacity (trunk terminations or facilities) is not available for use at the forecasted time.

6.4 Trunk Utilization

- 6.4.1 For the BellSouth Trunk Groups that are Final Trunk Groups (BellSouth Final Trunk Groups), BellSouth and SUPRA shall monitor traffic on each BellSouth Final Trunk Group that is ordered and installed. The Parties agree that the BellSouth Final Trunk Groups will be utilized at sixty percent (60%) of the time consistent busy hour utilization level within ninety (90) days of installation. The Parties agree that the BellSouth Final Trunk Groups will be utilized at eighty percent (80%) of the time consistent busy hour utilization level within one hundred eighty (180) days of installation. Any BellSouth Final Trunk Group not meeting the minimum thresholds set forth in this Section are defined as "under-utilized" trunks. Subject to Section 6.4.2 below, BellSouth may disconnect any under-utilized BellSouth Final Trunk Groups and SUPRA shall refund to BellSouth the associated nonrecurring and recurring trunk and facility charges paid by BellSouth, if any.
- BellSouth's CISC will notify SUPRA of any under-utilized BellSouth Trunk 6.4.2 Groups and the number of such trunk groups that BellSouth wishes to disconnect. BellSouth will provide supporting information either by email or facsimile to the designated SUPRA interface. SUPRA will provide concurrence with the disconnection in seven (7) business days or will provide specific information supporting why the trunks should not be disconnected. Such supporting information should include expected traffic volumes (including traffic volumes generated due to Local Number Portability) and the timeframes within which SUPRA expects to need such trunks. BellSouth's CISC Project Manager and Circuit Capacity Manager (CCM) will discuss the information with SUPRA to determine if agreement can be reached on the number of BellSouth Final Trunk Groups to be removed. If no agreement can be reached, BellSouth will issue disconnect orders to SUPRA. The due date of these orders will be four (4) weeks after SUPRA was first notified in writing of the underutilization of the trunk groups.

Version: 4005 Standard ICA

- 6.4.3 To the extent that any interconnection trunk group is utilized at a time-consistent busy hour of eighty percent (80%) or greater, the Parties may review the trunk groups and, if necessary, shall negotiate in good faith for the installation of augmented facilities.
- 6.4.4 For the two-way trunk groups, BellSouth and SUPRA shall monitor traffic on each interconnection trunk group that is ordered and installed. The Parties agree that within ninety (90) days of the installation of the BellSouth two-way trunk or trunks, the trunks will be utilized at 60 percent (60%) of the time consistent busy hour utilization level. The Parties agree that within one hundred eighty (180) days of the installation of a trunk or trunks, the trunks will be utilized at eighty percent (80%) of the time consistent busy hour utilization level. Any trunk or trunks not meeting the minimum thresholds set forth in this Section are defined as "under-utilized" trunks. BellSouth will request the disconnection of any under-utilized two-way trunk(s) and SUPRA shall refund to BellSouth the associated nonrecurring and recurring trunk and facility charges paid by BellSouth, if any.
- BellSouth's CISC will notify SUPRA of any under-utilized two-way trunk groups and the number of trunks that BellSouth wishes to disconnect. BellSouth will provide supporting information either by email or facsimile to the designated SUPRA interface. SUPRA will provide concurrence with the disconnection in seven (7) business days or will provide specific information supporting why the two-way trunks should not be disconnected. Such supporting information should include expected traffic volumes (including traffic volumes generated due to Local Number Portability) and the timeframes within which SUPRA expects to need such trunks. BellSouth's CISC Project Manager and CCM will discuss the information with SUPRA to determine if agreement can be reached on the number of trunks to be removed. If no agreement can be reached, SUPRA will issue disconnect orders to BellSouth. The due date of these orders will be four (4) weeks after SUPRA was first notified in writing of the under-utilization of the trunk groups.
- 6.4.4.2 To the extent that any interconnection trunk group is utilized at a time-consistent busy hour of eighty percent (80%) or greater, the Parties may review the trunk groups and, if necessary, shall negotiate in good faith for the installation of augmented facilities.

7 Local Dialing Parity

7.1 BellSouth and SUPRA shall provide local and toll dialing parity, as defined in FCC rules and regulations, with no unreasonable dialing delays. Dialing parity shall be provided for all originating Telecommunications Services that require dialing to route a call.

8 Interconnection Compensation

Version: 4Q05 Standard ICA

- 8.1 Compensation for Call Transport and Termination for Local Traffic, ISP-Bound Traffic and IntraLATA Toll Traffic
- 8.1.1 For the purposes of this Attachment and for intercarrier compensation for Local Traffic exchanged between the Parties pursuant to this Attachment, Local Traffic is defined as any telephone call that originates from a calling party located in one LATA and terminates within the same LATA, except for those calls that are originated or terminated through switched access arrangements as established by the ruling regulatory body.
- 8.1.1.1 Additionally, Local Traffic includes any cross boundary, voice-to-voice intrastate, interLATA or interstate, interLATA calls established as a local call by the ruling regulatory body.
- 8.1.2 For purposes of this Attachment and for intercarrier compensation for ISP-Bound Traffic exchanged between the Parties, ISP-Bound Traffic is defined as calls to an information service provider or Internet service provider (ISP) that are dialed by using a local dialing pattern (seven (7) or ten (10) digits) by a calling party in one LATA to an ISP server or modem in the same LATA. ISP-Bound Traffic is not Local Traffic subject to reciprocal compensation, but instead is information access traffic subject to the FCC's jurisdiction.
- 8.1.3 Neither Party shall pay compensation to the other Party for per minute of use rate elements as set forth in Exhibit A associated with the Call Transport and Termination of Local Traffic or ISP-Bound Traffic.
- 8.1.4 The appropriate elemental rates set forth in Exhibit A shall apply for Transit Traffic as described in this Attachment and for MTA as described in this Attachment.
- 8.1.5 Neither Party shall represent Switched Access Traffic as Local Traffic or ISP-Bound Traffic for purposes of determining compensation for the call.
- 8.1.6 IntraLATA Toll Traffic is defined as all traffic, regardless of transport protocol method, that originates and terminates within a single LATA that is not Local Traffic or ISP-Bound traffic under this Attachment.
- 8.1.6.1 For terminating its intraLATA toll traffic on the other Party's network, the originating Party will pay the terminating Party's current filed, approved and effective intrastate or interstate, whichever is appropriate, terminating switched access tariff rates as set forth in the Parties' filed, approved and effective intrastate Access Services Tariffs and/or the Parties' filed, approved and effective FCC No. 1 Tariff as filed and in effect with the FCC or appropriate Commission. The appropriate charges will be determined by the routing of the call. Additionally, if one (1) Party is the other Party's customer's presubscribed interexchange carrier or if one (1) Party's customer uses the other Party as an interexchange carrier on a

Version: 4Q05 Standard ICA

101XXXX basis, the originating party will charge the other Party the appropriate Parties' originating switched access tariff rates as set forth in the Parties' filed, approved and effective intrastate Access Services Tariff and/or the Parties' filed, approved and effective FCC No. 1 Tariff as filed and in effect with the FCC or appropriate Commission.

- 8.1.7 If either Party assigns NPA/NXXs to specific BellSouth rate centers within the LATA and assigns numbers from those NPA/NXXs to a customer physically located outside of that LATA, the Party's traffic originating from within the LATA where the NPA/NXXs are assigned and delivered to the other Party's customer physically located outside of such LATA, shall not be deemed Local Traffic. Further, the Parties agree to identify such interLATA traffic to each other and to compensate each other for originating and transporting such interLATA traffic to the other Party at the appropriate Party's filed, approved and effective FCC No. 1 Tariff rates.
- 8.2 If either Party does not identify such interLATA traffic to the terminating Party, the terminating Party will determine which whole NPA/NXXs on which to charge the applicable rates for originating network access service as reflected in the appropriate Party's filed, approved and effective intrastate Access Services Tariff and/or the appropriate Party's filed, approved and effective FCC No. 1 Tariff.. The terminating Party shall make appropriate billing adjustments if originating Party can provide sufficient information for the terminating Party to determine whether or not said traffic is Local or ISP-Bound Traffic.

8.3 <u>Jurisdictional Reporting</u>

- 8.3.1 Percent Local Use (PLU). Each Party shall report to the other a PLU factor. The application of the PLU will determine the amount of local or ISP-Bound minutes to be billed to the other Party. Each Party shall update its PLU on the first of January, April, July and October of the year and shall send it to the other Party to be received no later than thirty (30) days after the first of each such month based on local and ISP-Bound usage for the past three (3) months ending the last day of December, March, June and September, respectively. Requirements associated with PLU calculation and reporting shall be as set forth in BellSouth's Jurisdictional Factors Reporting Guide.
- 8.3.2 Percent Local Facility (PLF). Each Party shall report to the other a PLF factor. The application of the PLF will determine the portion of switched dedicated transport to be billed per the local jurisdiction rates. The PLF shall be applied to Multiplexing, Local Channel and Interoffice Channel Switched Dedicated Transport utilized in the provision of local interconnection trunks. Each Party shall update its PLF on the first of January, April, July and October of the year and shall send it to the other Party to be received no later than thirty (30) days after the first of each such month to be effective the first bill period the following month,

Version: 4Q05 Standard ICA

respectively. Requirements associated with PLF calculation and reporting shall be as set forth in BellSouth's Jurisdictional Factors Reporting Guide.

- Percent Interstate Usage (PIU). Each Party shall report to the other the projected PIU factors, including but not limited to PIU associated with facilities (PIUE) and Terminating PIU (TPIU) factors. All jurisdictional report requirements, rules and regulations for Interexchange Carriers specified in BellSouth's intrastate Access Services Tariff will apply to SUPRA. After interstate and intrastate traffic percentages have been determined by use of PIU procedures, the PLU and PLF factors will be used for application and billing of local interconnection. Each Party shall update its PIUs on the first of January, April, July and October of the year and shall send it to the other Party to be received no later than thirty (30) days after the first of each such month, for all services showing the percentages of use for the past three (3) months ending the last day of December, March, June and September. Additional requirements associated with PIU calculations and reporting shall be as set forth in BellSouth's Jurisdictional Factors Reporting Guide.
- 8.3.4 Notwithstanding the provisions in Sections 8.3.1, 8.3.2, and 8.3.3 above, where BellSouth has message recording technology that identifies the jurisdiction of traffic terminated as defined in this Agreement, such information shall, at BellSouth's option, be utilized to determine the appropriate jurisdictional reporting factors (i.e., PLU, PIU, and/or PLF), in lieu of those provided by SUPRA. In the event that BellSouth opts to utilize its own data to determine jurisdictional reporting factors, BellSouth shall notify SUPRA at least fifteen (15) days prior to the beginning of the calendar quarter in which BellSouth will begin to utilize its own data.
- Audits. On thirty (30) days written notice, SUPRA must provide BellSouth the ability and opportunity to conduct an annual audit to ensure the proper billing of traffic. SUPRA shall retain records of call detail for a minimum of nine (9) months from which the PLU, PLF and/or PIU can be ascertained. The audit shall be conducted during normal business hours at an office designated by SUPRA. Audit requests shall not be submitted more frequently than one (1) time per calendar year. Audits shall be performed by an independent auditor chosen by BellSouth. SUPRA's PLF, PLU and/or PIU shall be adjusted based upon the audit results and shall apply for the quarter the audit was completed, for the quarter prior to the completion of the audit, and for the two (2) quarters following the completion of the audit. If, as a result of an audit, SUPRA is found to have overstated the PLF, PLU and/or PIU by twenty percentage points (20%) or more, SUPRA shall reimburse BellSouth for the cost of the audit.
- 8.4 <u>Compensation for IntraLATA 8XX Traffic.</u> Each Party shall pay the other the appropriate switched access charges set forth in the BellSouth's intrastate Access Services tariff and/or BellSouth's FCC No. 1 Tariff. SUPRA will pay BellSouth

Version: 4Q05 Standard ICA

the database query charge as set forth in the applicable BellSouth intrastate Access Services Tariff and/or BellSouth's FCC No. 1 Tariff. SUPRA will be responsible for any applicable Common Channel Signaling (SS7) charges.

- 8.4.1 Records for 8XX Billing. Where technically feasible, each Party will provide to the other Party the appropriate records, in accordance with industry standards, necessary for billing intraLATA 8XX providers. The records provided will be in a standard EMI format.
- 8.4.2 8XX Toll Free Dialing Ten Digit Screening Service (8XX TFD). BellSouth's provision of 8XX TFD to SUPRA requires interconnection from SUPRA to BellSouth's 8XX Signal Channel Point. Such interconnections shall be established pursuant to BellSouth's Common Channel Signaling Interconnection Guidelines and Telcordia's CCS Network Interface Specification document, TR-TSV-000905. SUPRA shall establish SS7 interconnection at the BellSouth LSTPs serving the BellSouth 8XX Signal Channel Points that SUPRA desires to query. The terms and conditions for 8XX TFD are set out in the appropriate BellSouth Access Services Tariff.
- 8.5 Mutual Provision of Switched Access Service
- 8.5.1 Switched Access Traffic. Switched Access Traffic is described as telephone calls requiring local transmission or switching services for the purpose of the origination or termination of Telephone Toll Service. Switched Access Traffic includes, but is not limited to, the following types of traffic: Feature Group A, Feature Group B, Feature Group C, Feature Group D, toll free access (e.g., 8XX), 900 access and their successors. Additionally, any PSTN interexchange telecommunications traffic, regardless of transport protocol method, where the originating and terminating points, end-to-end points, are in different LATAs, or are in the same LATA and the Parties' Switched Access services are used for the origination or termination of the call, shall be considered Switched Access Traffic. Irrespective of transport protocol method or method of originating or terminating the call, a call that originates in one LATA and terminates in another LATA (i.e., the end-toend points of the call) or a call in which the Parties' Switched Access Services are used for the origination or termination of the call, shall be considered Switched Access Traffic.
- 8.5.2 If a BellSouth end user chooses SUPRA as their presubscribed interexchange carrier, or if a BellSouth end user uses SUPRA as an interexchange carrier on a 101XXXX basis, BellSouth will charge SUPRA the appropriate BellSouth tariff charges for originating switched access services.
- 8.5.3 Where the originating Party delivers a call to the terminating Party over switched access facilities, the originating Party will pay the terminating Party terminating,

Version: 4Q05 Standard ICA

switched access charges as set forth in the appropriate Parties' intrastate or interstate tariff as filed, approved and effective with the appropriate Commission.

- When SUPRA's end office switch provides an access service connection to or from an IXC by a direct trunk group to the IXC utilizing BellSouth facilities, each Party will provide its own access services to the IXC and bill on a multi-bill, multi-tariff meet-point basis. Each Party will bill its own access services rates to the IXC with the exception of the interconnection charge. The interconnection charge will be billed by SUPRA as the Party providing the end office function. Each party will use the Multiple Exchange Carrier Access Billing (MECAB) guidelines to establish Meet Point Billing for all applicable traffic. The Parties shall utilize a thirty (30) day billing period.
- When SUPRA's end office subtends the BellSouth Access Tandem switch for receipt or delivery of switched access traffic and provides an access service connection to or from an IXC via BellSouth's Access Tandem switch, BellSouth, as the tandem company agrees to provide to SUPRA, as the End Office Company, as defined in MECAB, at no charge, all the switched access detail usage data, recorded at the access tandem, within no more than sixty (60) days after the recording date. Each Party will notify the other when it is not feasible to meet these requirements. As business requirements change, data reporting requirements may be modified as necessary.
- 8.5.5 BellSouth, as the tandem provider company, will retain for a minimum period of sixty (60) days, access message detail sufficient to recreate any data that is lost or damaged by the tandem provider company or any third party involved in processing or transporting data.
- 8.5.6 SUPRA agrees not to deliver switched access traffic to BellSouth for termination except over SUPRA ordered switched access trunks and facilities.

8.6 Transit_Traffic

8.6.1 BellSouth shall provide tandem switching and transport services for SUPRA's Transit Traffic. Rates for local Transit Traffic and ISP-Bound Transit Traffic shall be the applicable rate elements for Tandem Switching, Common Transport and Tandem Intermediary Charge as set forth in Exhibit A. Rates for Switched Access Transit Traffic shall be the applicable charges as set forth in BellSouth's intrastate Access Services Tariff and/or BellSouth's FCC No. 1 Tariff. Billing associated with all Transit Traffic shall be pursuant to MECAB guidelines. Traffic between SUPRA and Wireless Type 1 third parties or Wireless Type 2A third parties that do not engage in Meet Point Billing with BellSouth shall not be treated as Transit Traffic from a routing or billing perspective until such time as such traffic is identifiable as Transit Traffic.

Version: 4Q05 Standard ICA

- 8.6.2 The delivery of traffic that transits the BellSouth network is excluded from any BellSouth billing guarantees. BellSouth agrees to deliver Transit Traffic to the terminating carrier; provided, however, that SUPRA is solely responsible for negotiating and executing any appropriate contractual agreements with the terminating carrier for the exchange of Transit Traffic through the BellSouth network. BellSouth will not be liable for any compensation to the terminating carrier or to SUPRA. In the event that the terminating third party carrier imposes on BellSouth any charges or costs for the delivery of Transit Traffic, SUPRA shall reimburse BellSouth for such charges or costs.
- 8.7 For purposes of intercarrier compensation, BellSouth will not be responsible for any compensation associated with the exchange of traffic between SUPRA and a CLEC utilizing BellSouth switching. Where technically feasible, BellSouth will use commercially reasonable efforts to provide records to SUPRA to identify those CLECs utilizing BellSouth switching with whom SUPRA has exchanged traffic. Such traffic shall not be considered Transit Traffic from a routing or billing perspective, but instead will be considered as traffic exchanged solely between SUPRA and the CLEC utilizing BellSouth switching.
- 8.7.1 SUPRA is solely responsible for negotiating and executing any appropriate contractual agreements with the terminating carrier for the exchange of traffic with a CLEC utilizing BellSouth switching. BellSouth will not be liable for any compensation to the terminating carrier or to SUPRA. In the event that the terminating third party carrier imposes on BellSouth any charges or costs for the delivery of such traffic, SUPRA shall reimburse BellSouth for all such charges or costs.
- 8.8 SUPRA shall send all IntraLATA toll traffic to be terminated by an independent telephone company to the End User's IntraLATA toll provider and shall not send such traffic to BellSouth as Transit Traffic. IntraLATA toll traffic shall be any traffic that originates outside of the terminating independent telephone company's local calling area.

9 Ordering Charges

- 9.1 The facilities purchased pursuant to this Attachment shall be ordered via the ASR process.
- 9.2 The rates, terms and conditions associated with submission and processing of ASRs are as set forth in BellSouth's FCC No. 1 Tariff, Section 5.

10 Basic 911 and E911 Interconnection

Basic 911 and E911 provides a caller access to the applicable emergency service bureau by dialing 911.

Version: 4Q05 Standard ICA

- Basic 911 Interconnection. BellSouth will provide to SUPRA a list consisting of each municipality that subscribes to Basic 911 service. The list will also provide, if known, the E911 conversion date for each municipality and, for network routing purposes, a ten (10) digit directory number representing the appropriate emergency answering position for each municipality subscribing to 911. SUPRA will be required to arrange to accept 911 calls from its end users in municipalities that subscribe to Basic 911 service and translate the 911 call to the appropriate ten (10) digit directory number as stated on the list provided by BellSouth. SUPRA will be required to route that call to the appropriate PSAP. When a municipality converts to E911 service, SUPRA will be required to begin using E911 procedures.
- 10.3 E911 Interconnection. SUPRA shall install a minimum of two (2) dedicated trunks originating from its SWC and terminating to the appropriate E911 tandem. The SWC must be in the same LATA as the E911 tandem. The dedicated trunks shall be, at a minimum, DS0 level trunks configured as part of a digital (one point five forty-four (1.544) Mb/s) interface (DS1 facility). The configuration shall use CAMA-type signaling with MF pulsing or SS7/ISUP signaling either of which shall deliver ANI with the voice portion of the call. If SS7/ISUP connectivity is used, SUPRA shall follow the procedures as set forth in Appendix A of the CLEC Users Guide to E911 for Facility Based Providers that is located on the BellSouth Interconnection Web site. If the user interface is digital, MF pulses as well as other AC signals shall be encoded per the u-255 Law convention. SUPRA will be required to provide BellSouth daily updates to the E911 database. SUPRA will be required to forward 911 calls to the appropriate E911 tandem along with ANI based upon the current E911 end office to tandem homing arrangement as provided by BellSouth. If the E911 tandem trunks are not available, SUPRA will be required to route the call to a designated seven (7) digit or ten (10) digit local number residing in the appropriate PSAP. This call will be transported over BellSouth's interoffice network and will not carry the ANI of the calling party. SUPRA shall be responsible for providing BellSouth with complete and accurate data for submission to the 911/E911 database for the purpose of providing 911/E911 to its end users.
- Trunks and facilities for 911 Interconnection may be ordered by SUPRA from BellSouth pursuant to the terms and conditions set forth in this Attachment.
- The detailed practices and procedures for 911/E911 interconnection are contained in the E911 Local Exchange Carrier Guide For Facility-Based Providers that is located on the BellSouth Interconnection Services Web site.

11 SS7 Network Interconnection

11.1 <u>SS7 Signaling.</u> Both Parties will utilize LEC-to-LEC SS7 Signaling, where available, in conjunction with all traffic in order to enable interoperability of

Version: 4Q05 Standard ICA

CLASS features and functions except for call return. SS7 signaling parameters will be provided, including but not limited to ANI, originating line information (OLI) calling company category and charge number. Privacy indicators will be honored, and the Parties will exchange Transactional Capabilities Application Part (TCAP) messages to facilitate SS7 based features between the respective networks. Neither Party shall alter the SS7 parameters, or be a party to altering such parameters, or knowingly pass SS7 parameters that have been altered in order to circumvent appropriate interconnection charges. Nothing herein shall obligate or otherwise require BellSouth to send SS7 messages or call-related database queries to SUPRA's or any other third party's call-related database, unless otherwise agreed to by the Parties under a separate agreement.

- 11.2 <u>Signaling Call Information.</u> BellSouth and SUPRA will send and receive ten (10) digits for Local Traffic. Additionally, BellSouth and SUPRA will exchange the proper call information, (i.e., originated call company number and destination call company number, CIC, and OZZ) including all proper translations for routing between networks and any information necessary for billing.
- SS7 Network Interconnection is the interconnection of SUPRA LSTP switches or SUPRA local or tandem switching systems with BellSouth STP switches. This interconnection provides connectivity that enables the exchange of SS7 messages among BellSouth switching systems and databases, SUPRA local or tandem switching systems, and other third party switching systems directly connected to the BellSouth SS7 network.
- The connectivity provided by SS7 Network Interconnection shall fully support the functions of BellSouth switching systems and databases and SUPRA or other third party switching systems with A-link access to the BellSouth SS7 network.
- 11.3.2 If traffic is routed based on dialed or translated digits between a SUPRA local switching system and a BellSouth or other third party local switching system, either directly or via a BellSouth tandem switching system, then it is a requirement that the BellSouth SS7 network convey via SS7 Network Interconnection the TCAP messages that are necessary to provide Call Management services (i.e., Automatic Callback, Automatic Recall, and Screening List Editing) between the SUPRA LSTP switches and BellSouth or other third party local switch.
- 11.3.3 SS7 Network Interconnection shall provide:
- 11.3.3.1 Signaling Data Link functions, as specified in ANSI T1.111.2;
- 11.3.3.2 Signaling Link functions, as specified in ANSI T1.111.3; and
- 11.3.3.3 Signaling Network Management functions, as specified in ANSI T1.111.4.

Version: 4Q05 Standard ICA

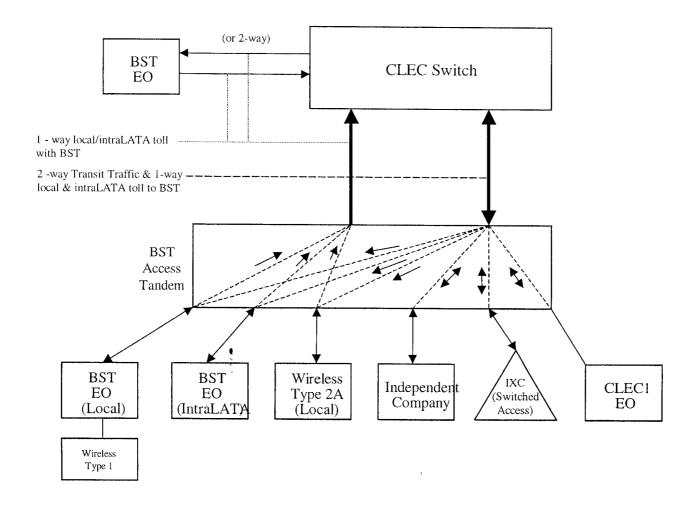
- 11.3.4 SS7 Network Interconnection shall provide all functions of the SCCP necessary for Class 0 (basic connectionless) service as specified in ANSI T1.112. This includes GTT and SCCP Management procedures as specified in ANSI T1.112.4. Where the destination signaling point is a BellSouth switching system or DB, or is another third party local or tandem switching system directly connected to the BellSouth SS7 network, SS7 Network Interconnection shall include final GTT of messages to the destination and SCCP Subsystem Management of the destination. Where the destination signaling point is a SUPRA local or tandem switching system, SS7 Network Interconnection shall include intermediate GTT of messages to a gateway pair of SUPRA LSTPs and shall not include SCCP Subsystem Management of the destination.
- 11.3.5 SS7 Network Interconnection shall provide all functions of the ISUP as specified in ANSI T1.113.
- 11.3.6 SS7 Network Interconnection shall provide all functions of the TCAP as specified in ANSI T1.114.
- 11.3.7 If Internetwork MRVT and SRVT become approved ANSI standards and available capabilities of BellSouth STPs, SS7 Network Interconnection may provide these functions of the OMAP.
- 11.4 <u>Interface Requirements.</u> The following SS7 Network Interconnection interface options are available to connect SUPRA or SUPRA-designated local or tandem switching systems or signaling transfer point switches to the BellSouth SS7 network:
- 11.4.1 A-link interface from SUPRA local or tandem switching systems; and
- 11.4.2 B-link interface from SUPRA STPs.
- 11.4.3 The Signaling Point of Interconnection for each link shall be located at a cross-connect element in the central office where the BellSouth STP is located. There shall be a DS1 or higher rate transport interface at each of the signaling points of interconnection. Each signaling link shall appear as a DS0 channel within the DS1 or higher rate interface.
- BellSouth shall provide intraoffice diversity between the Signaling Point of Interconnection and the BellSouth STP, so that no single failure of intraoffice facilities or equipment shall cause the failure of both B-links in a layer connecting to a BellSouth STP.
- The protocol interface requirements for SS7 Network Interconnection include the MTP, ISUP, SCCP, and TCAP. These protocol interfaces shall conform to the applicable industry standard technical references.

Version: 4Q05 Standard ICA

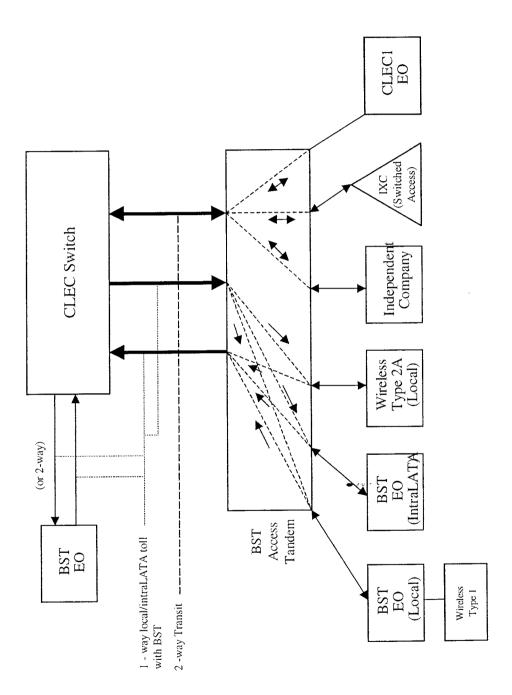
- BellSouth shall set message screening parameters to accept messages from SUPRA local or tandem switching systems destined to any signaling point in the BellSouth SS7 network with which the SUPRA switching system has a valid signaling relationship.
- Rates. The Parties shall institute a "bill and keep" compensation plan under which neither Party will charge the other Party recurring and nonrecurring charges as set forth in Exhibit A for CCS7signaling messages associated with Local Traffic. The portion of CCS7 signaling messages utilized for Local Traffic, which are subject to bill and keep in accordance with this section, shall be determined based upon the application of the applicable signaling factors set forth in BellSouth's Jurisdictional Factors Reporting Guide. The remaining portion of the CCS7 signaling messages, signaling ports, and signaling links, i.e. the portion associated with interstate calls and with intrastate non-local calls, shall be billed in accordance with the applicable BellSouth intrastate Access Services Tariff and BellSouth's FCC No. 1 Tariff for switched access services.

Basic Architecture

Exhibit B



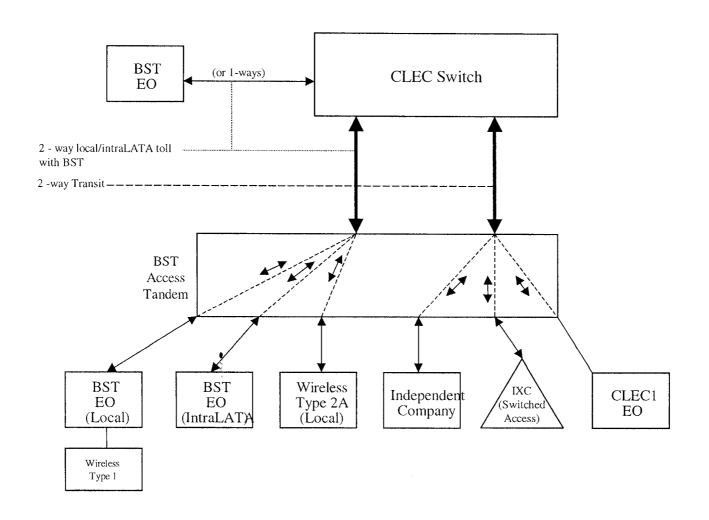
Version: 4Q0 11/30/05



Version: 4Q0 11/30/05

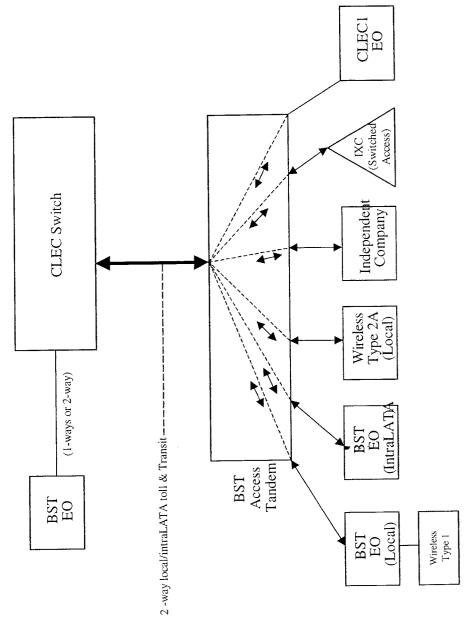
Two-Way Architecture

Exhibit D



Version: 4Q0 11/30/05

Supergroup Architecture



Version: 4Q05 Stanuaru 10.rs 11/30/05

LOCAL I	INTE	RCONNECTION - Florida												Attachment:	3 Exh: A		
CATEGOR		RATE ELEMENTS	Interi m	Zone	BCS	usoc	RATES(\$)							Incremental Charge - Manual Svc Order vs. Electronic- 1st	Incremental Charge - Manual Svc Order vs. Electronic- Add'i	Charge - Manual Svc Order vs.	Charge -
			 				Rec	Nonrec First	Add'l	First	Disconnect Add'l	SOMEC	SOMAN		Rates(\$) SOMAN	SOMAN	SOMAN
-				 		-		11131	Addi	11131	Addi	SOIVILO	JONIAN	JOWAN	JOINAIN	JOHNAN	JOWAN
LOCAL IN	ITERC	ONNECTION (CALL TRANSPORT AND TERMINATION)	_	1		 	 					 	 	···		 	
		bk" beside a rate indicates that the Parties have agreed to bi	ll and k	eep for	that element pursu	ant to the ter	ms and conditi	ons in Attachr	nent 3.					····			
TA	ANDE	M SWITCHING															
		Tandem Switching Function Per MOU	ļ	↓			0.0006019bk					ļ					
		Multiple Tandem Switching, per MOU (applies to intial tandem only)	[0.0006019	1						1		Ì	
		Tandem Intermediary Charge, per MOU*					0.0015										
		harge is applicable only to transit traffic and is applied in ad-	dition t	o appli	cable switching and	or interconi	nection charges										
TF		CHARGE		ļ													
		Installation Trunk Side Service - per DS0	 	-	OHD	TPP6X		21.73	8.19			ļ	ļ		ļ		
		Installation Trunk Side Service - per DS0 Dedicated End Office Trunk Port Service-per DS0**			OHD OHD	TPP9X TDEOP	0.00	21.73	8.19	ļ					ļ	 	
		Dedicated End Office Trunk Port Service-per DS0** Dedicated End Office Trunk Port Service-per DS1**	 	+	OH1 OH1MS	TDE1P	0.00					+	 	 		 	
		Dedicated Tandem Trunk Port Service-per DS0**	 	 	OHD	TDWOP	0.00				 						
		Dedicated Tandem Trunk Port Service-per DS1**		 	OH1 OH1MS	TDW1P	0.00						 				
		rate element is recovered on a per MOU basis and is included	in the	End O		Tandem Swi		J rate elements	\$		·						
Č		ON TRANSPORT (Shared)															
		Common Transport - Per Mile, Per MOU					0.0000035bk										
		Common Transport - Facilities Termination Per MOU	<u> </u>	ļ	<u> </u>		0.0004372bk					ļ				<u> </u>	ļ
		ONNECTION (DEDICATED TRANSPORT)							ļ		ļ	-	ļ				
in.	TERC	PFFICE CHANNEL - DEDICATED TRANSPORT	 			 				 		ļ		ļ. 	ļ	ļ 	
		Interoffice Channel - Dedicated Transport - 2-Wire Voice Grade - Per Mile per month		L	ОНМ	1L5NF	0.0091										
		Interoffice Channel - Dedicated Transport- 2- Wire Voice Grade - Facility Termination per month			ОНМ	1L5NF	25,32	47.35	31.78	18.31	7.03						
		Interoffice Channel - Dedicated Transport - 56 kbps - per mile per month			ОНМ	1L5NK	0.0091										
		Interoffice Channel - Dedicated Transport - 56 kbps - Facility Termination per month			ОНМ	1L5NK	18.44	47.35	31.78	18,31	7.03						
		Interoffice Channel - Dedicated Transport - 64 kbps - per mile per month			ОНМ	1L5NK	0.0091										
		Interoffice Channel - Dedicated Transport - 64 kbps - Facility	<u> </u>	-		1		47.05	24 70	40.04	7.00	1					
-		Termination per month Interoffice Channel - Dedicated Channel - DS1 - Per Mile per	 	╁	ОНМ	1L5NK	18.44	47.35	31.78	18.31	7.03	-				 	
		month			OH1, OH1MS	1L5NL	0.1856							ļ <u></u>			
		Interoffice Channel - Dedicated Tranport - DS1 - Facility Termination per month	1		OH1, OH1MS	1L5NL	88.44	105.54	98.47	21.47	19.05						
		Interoffice Channel - Dedicated Transport - DS3 - Per Mile per month			OH3, OH3MS	1L5NM	3.87										
		Interoffice Channel - Dedicated Transport - DS3 - Facility Termination per month		T	OH#, OH3MS	1L5NM	1,071.00	335.46	219.28	72.03	70.56						1
	OCAL	CHANNEL - DEDICATED TRANSPORT	1	+-	TOTAL STREET	1.20.41	1,071.50	- 000.70		,,,,,,,,,,,,,,,,,,,,,,,,,,,,,,,,,,,,,,,	1		+	1			1
		Local Channel - Dedicated - 2-Wire Voice Grade per month	†	 	ОНМ	TEFV2	19.66	265.84	46.97	37.63	4.00		1	1	1		
<u> </u>		Local Channel - Dedicated - 4-Wire Voice Grade per month			ОНМ	TEFV4	20.45	266.54	47.67	44.22	5.33						
		Local Channel - Dedicated - DS1 per month	1		OH1	TEFHG	36.49	216.65	183.54	24.30	16.95						
		Local Channel - Dedicated - DS3 Facility Termination per month			ОНЗ	TEFHJ	531.91	556.37	343.01	139.13	96.84						1
	OCAL	INTERCONNECTION MID-SPAN MEET	 	1		1	1		1	T							
		Local Channel - Dedicated - DS1 per month			OH1MS	TEFHG	0.00	0.00									
		Local Channel - Dedicated - DS3 per month		1	OH3MS	TEFHJ	0.00	0.00			ļ	1	1	_	L	 	+
M	MULTII	PLEXERS	 	 	1012 01112	CATT	I			11.00	10.10	+		 	 	 	+
		Channelization - DS1 to DS0 Channel System	1	1	OH1, OH1MS	SATN1	146.77	101.42	71.62 118.64				ļ	 		 	+
 -		DS3 to DS1 Channel System per month	 	+	OH3, OH3MS OH1, OH1MS	SATNS	211.19 13.76	199.28 10.07	7.08		39.07		 	 	f	1	+
SIGNALII		DS3 Interface Unit (DS1 COCI) per month	+	+	Uni, Univis	SAICO	13.76	10.97	7.08		 	+	+	 	 	+	+
M	OTE.	CS7) (bk" beside a rate indicates that the parties have agreed to bi	ll and k	een for	that element pursus	ant to the ter	rms and conditi	ons in Attachn	nent 3.	٠	1						
		CCS7 Signaling Termination, Per STP Port	<u> </u>	T	UDB	PT8SX	135.05		T		T	T	T			I	
		CCS7 Signaling Usage, Per TCAP Message	1	1			0.0000607bk		1				T				

ERCONNECTION - Florida												Attachment:	3 Exh: A		
RATE ELEMENTS	Interi m	Zone	BCS	USOC RATES(\$)						Submitted Elec	Submitted Manually	Charge -	Charge - Manual Svc Order vs.	Charge - Manual Svc Order vs.	Charge -
	-		+			Nonrecurring		Nonrecurring Disconnect				OSS Rates(\$)			
		1			Rec	First	Add'l	First	Add'l	SOMEC	SOMAN	SOMAN	SOMAN	SOMAN	SOMAN
CCS7 Signaling Connection, Per DS1 level link (A link)	-	1	UDB	TPP6A	17.93	43.57	43.57	18.31	18.31				T		
		1	UDB	TPP9A	17.93	43.57	43.57	18.31	18.31						
CCS7 Signaling Connection, Per DS1 level link (B link) (also known as D link)			UDB	TPP6B	17.93	43.57	43.57	18.31	18.31						
known as D link)			UDB	TPP9B	17.93	43.57	43.57	18.31	18.31						
												ļ <u></u>			
			UD8	STU56	694.32bk						ļ	ļ			
CCS7 Signating Point Code, per Originating Point Code Establishment or Change, per STP affected			UDB	CCAPO		46.03	46.03	46.03	46.03						
CCS7 Signaling Point Code, per Destination Point Code Establishment or Change, Per Stp Affected			UDB	CCAPD											
CCS7 Signaling Connection, Switched access service, interface groups, transmissiom paths 6 DS1 level path with bit stream signaling			UDB	TPP6X	17.93	43.57	43.57	18.31	18.31						
CCS7 Signaling Connection, Switched access service, interface groups, transmissiom paths 9 DS3 level path with bit stream signaling			UDB	TPP9X	17.93	43.57	43.57	18.31	18.31						
	CCS7 Signaling Connection, Per DS1 level link (A link) CCS7 Signaling Connection, Per DS3 level link (A link) CCS7 Signaling Connection, Per DS1 level link (B link) (also known as D link) CCS7 Signaling Connection, Per DS3 level link (B link) (also known as D link) CCS7 Signaling Usage, Per ISUP Message CCS7 Signaling Usage Surrogate, per link per LATA CCS7 Signaling Usage Surrogate, per link per LATA CCS7 Signaling Point Code, per Originating Point Code Establishment or Change, per STP affected CCS7 Signaling Point Code, per Destination Point Code Establishment or Change, Per Stp Affected CCS7 Signaling Connection, Switched access service, interface groups, transmissiom paths 6 DS1 level path with bit stream signaling CCS7 Signaling Connection, Switched access service, interface groups, transmissiom paths 9 DS3 level path with bit stream signaling	CCS7 Signaling Connection, Per DS1 level link (A link) CCS7 Signaling Connection, Per DS1 level link (A link) CCS7 Signaling Connection, Per DS1 level link (B link) (also known as D link) CCS7 Signaling Connection, Per DS3 level link (B link) (also known as D link) CCS7 Signaling Connection, Per DS3 level link (B link) (also known as D link) CCS7 Signaling Usage, Per ISUP Message CCS7 Signaling Usage, Per ISUP Message CCS7 Signaling Point Code, per Originating Point Code Establishment or Change, per STP affected CCS7 Signaling Point Code, per Destination Point Code Establishment or Change, Per Stp Affected CCS7 Signaling Connection, Switched access service, interface groups, transmissiom paths 6 DS1 level path with bit stream signaling CCS7 Signaling Connection, Switched access service, interface groups, transmissiom paths 9 DS3 level path with bit stream signaling	CCS7 Signaling Connection, Per DS1 level link (A link) CCS7 Signaling Connection, Per DS3 level link (A link) CCS7 Signaling Connection, Per DS3 level link (B link) (also known as D link) CCS7 Signaling Connection, Per DS3 level link (B link) (also known as D link) CCS7 Signaling Connection, Per DS3 level link (B link) (also known as D link) CCS7 Signaling Usage, Per ISUP Message CCS7 Signaling Usage, Per ISUP Message CCS7 Signaling Dist Code, per Originating Point Code Establishment or Change, per STP affected CCS7 Signaling Point Code, per Originating Point Code Establishment or Change, Per SIP Affected CCS7 Signaling Connection, Switched access service, interface groups, transmissiom paths 6 DS1 level path with bit stream signaling CCS7 Signaling Connection, Switched access service, interface groups, transmissiom paths 9 DS3 level path with bit stream signaling CCS7 Signaling Connection, Switched access service, interface groups, transmissiom paths 9 DS3 level path with bit stream signaling	RATE ELEMENTS Interian CCS7 Signaling Connection, Per DS1 level link (A link) CCS7 Signaling Connection, Per DS1 level link (A link) CCS7 Signaling Connection, Per DS1 level link (A link) CCS7 Signaling Connection, Per DS1 level link (B link) (also known as D link) CCS7 Signaling Connection, Per DS3 level link (B link) (also known as D link) CCS7 Signaling Connection, Per DS3 level link (B link) (also known as D link) CCS7 Signaling Usage, Per ISUP Message CCS7 Signaling Usage Surrogate, per Ink per LATA CCS7 Signaling Deade, per STP affected CCS7 Signaling Point Code, per Originating Point Code Establishment or Change, Per Stp Affected CCS7 Signaling Point Code, per Destination Point Code Establishment or Change, Per Stp Affected CCS7 Signaling Connection, Switched access service, interface groups, transmissiom paths 6 DS1 level path with bit stream signaling CCS7 Signaling Connection, Switched access service, interface groups, transmissiom paths 9 DS3 level path with bit stream signaling CCS7 Signaling Connection, Switched access service, interface groups, transmissiom paths 9 DS3 level path with bit stream signaling	RATE ELEMENTS Interi m Zone BCS USOC CCS7 Signaling Connection, Per DS1 level link (A link) CCS7 Signaling Connection, Per DS3 level link (A link) CCS7 Signaling Connection, Per DS3 level link (B link) (also known as D link) CCS7 Signaling Connection, Per DS3 level link (B link) (also known as D link) CCS7 Signaling Connection, Per DS3 level link (B link) (also known as D link) CCS7 Signaling Connection, Per DS3 level link (B link) (also known as D link) CCS7 Signaling Usage, Per ISUP Message CCS7 Signaling Usage Surrogate, per link per LATA CCS7 Signaling Connection, Code, per Originating Point Code Establishment or Change, per STP affected CCS7 Signaling Point Code, per Originating Point Code Establishment or Change, Per Stp Affected CCS7 Signaling Connection, Switched access service, interface groups, transmissiom paths 6 DS1 level path with bit stream signaling CCS7 Signaling Connection, Switched access service, interface groups, transmissiom paths 9 DS3 level path with bit stream signaling CCS7 Signaling Connection, Switched access service, interface groups, transmissiom paths 9 DS3 level path with bit stream signaling CCS7 Signaling Connection, Switched access service, interface groups, transmissiom paths 9 DS3 level path with bit stream signaling CCS7 Signaling Connection, Switched access service, interface groups, transmissiom paths 9 DS3 level path with bit stream signaling CCS7 Signaling Connection, Switched access service, interface groups, transmissiom paths 9 DS3 level path with bit stream Signaling CCS7 Signaling Connection, Switched access service, interface groups, transmissiom paths 9 DS3 level path with bit stream Signaling CCS7 Signaling CONNECTION DESCRIPTION	RATE ELEMENTS Interim Zone BCS USOC CCS7 Signaling Connection, Per DS1 level link (A link) CCS7 Signaling Connection, Per DS1 level link (A link) CCS7 Signaling Connection, Per DS1 level link (B link) (also known as D link) CCS7 Signaling Connection, Per DS3 level link (B link) (also known as D link) CCS7 Signaling Connection, Per DS3 level link (B link) (also known as D link) CCS7 Signaling Connection, Per DS3 level link (B link) (also known as D link) CCS7 Signaling Usage, Per ISUP Message CCS7 Signaling Usage, Per ISUP Message CCS7 Signaling Usage Surrogate, per Ink per LATA CCS7 Signaling Connection, Code, per Originating Point Code Establishment or Change, per STP affected CCS7 Signaling Point Code, per Origination Point Code Establishment or Change, Per Stp Affected CCS7 Signaling Connection, Switched access service, interface groups, transmissiom paths 6 DS1 level path with bit stream signaling CCS7 Signaling Connection, Switched access service, interface groups, transmissiom paths 9 DS3 level path with bit stream signaling CCS7 Signaling Connection, Switched access service, interface groups, transmissiom paths 9 DS3 level path with bit stream signaling CCS7 Signaling Connection, Switched access service, interface groups, transmissiom paths 9 DS3 level path with bit stream signaling CCS7 Signaling Connection, Switched access service, interface groups, transmissiom paths 9 DS3 level path with bit stream signaling CCS7 Signaling Connection, Switched access service, interface groups, transmissiom paths 9 DS3 level path with bit stream signaling CCS7 Signaling Connection, Switched access service, interface groups, transmissiom paths 9 DS3 level path with bit stream signaling	Interign Zone BCS	Interign	Interign RATE ELEMENTS Interign Zone BCS USOC RATES(\$)	Nonrecurring Disconnect Rec	Interigration RATE ELEMENTS Interigration RATES(\$) RATES(\$) RATES(\$) RATES(\$) Seventhed Electron Submitted Electron Elect	RATE ELEMENTS	Interigration RATE ELEMENTS	RATE ELEMENTS Interim M Zone BGS USOC BGS BGS USOC BGS BGS USOC BGS BGS BGS BGS BGS BGS BGS BGS BGS BGS	RATE ELEMENTS

Exhibit 1
Attachment 4 – Collocation
Page 1

Attachment 4

BellSouth Collocation

Version: 4Q05 Standard ICA 11/30/05

Table of Contents

1.	Scope of Attachment4
2	Optional Reports7
3	Collocation Options
4	Occupancy13
5	Use of Collocation Space15
6	Ordering and Preparation of Collocation Space23
7	Construction and Provisioning27
8	Rates and Charges34
9	Insurance
10	Mechanics Lien43
11	Inspections44
12	Security and Safety Requirements44
13	Destruction of Collocation Space46
14	Eminent Domain47
15	Nonexclusivity48
En	vironmental & Safety PrinciplesExhibit A
	tesExhibit B
	anessee Regulatory Authority (TRA) Offered Language and RatesExhibit C

BELLSOUTH COLLOCATION

Version: 4Q05 Standard ICA 11/30/05

1. Scope of Attachment

1.1 BellSouth Premises

- 1.1.1 The rates, terms and conditions contained within this Attachment shall only apply when SUPRA is physically collocated as a sole occupant or as a Host within a BellSouth Premises pursuant to this Attachment. BellSouth Premises, as defined in this Attachment includes BellSouth Central Offices, and Remote Terminals (hereinafter "BellSouth Premises"). This Attachment is applicable to BellSouth Premises owned or leased by BellSouth. Where not specified, the language in this Attachment applies to both Central Office and Remote Site Collocation.
- 1.1.2 Third Party Property. If the BellSouth Premises, or the property on which it is located, is leased by BellSouth from a third party or otherwise controlled by a third party, special considerations and intervals may apply in addition to the terms and conditions of this Attachment. Additionally, where BellSouth notifies SUPRA that BellSouth's agreement with a third party does not grant BellSouth the ability to provide access and use rights to others, upon SUPRA's request, BellSouth will use commercially reasonable efforts to obtain the owner's consent and to otherwise secure such rights for SUPRA. SUPRA agrees to reimburse BellSouth for all costs incurred by BellSouth in obtaining such rights for SUPRA. In cases where a third party agreement does not grant BellSouth the right to provide access and use rights to others as contemplated by this Attachment and BellSouth, is unable to secure such access and use rights for SUPRA, SUPRA shall be responsible for obtaining such permission to access and use such property. BellSouth shall cooperate with SUPRA in obtaining such permission.

1.2 Right to Occupy

- BellSouth shall offer to SUPRA collocation on rates, terms and conditions that are just, reasonable, nondiscriminatory and consistent with the rules of the FCC. Subject to the rates, terms and conditions of this Attachment, where space is available and it is technically feasible, BellSouth will allow SUPRA to occupy a certain area designated by BellSouth within a BellSouth Premises, or on BellSouth property upon which the BellSouth Premises is located, of a size which is specified by SUPRA and agreed to by BellSouth (hereinafter "Collocation Space"). Except as otherwise specified, any references to Collocation Space shall be for physical collocation. The necessary rates, terms and conditions for a premises as defined by the FCC, other than BellSouth Premises, shall be negotiated upon reasonable request for collocation at such premises.
- 1.2.2 Neither BellSouth nor any of BellSouth's affiliates may reserve space for future use on more preferential terms than those set forth in this Attachment.
- 1.2.2.1 In all states other than Florida, the size specified by SUPRA may contemplate a request for space sufficient to accommodate SUPRA's growth within a twenty-four (24) month period.

Version: 4Q05 Standard ICA 11/30/05

- 1.2.2.2 In the state of Florida, the size specified by SUPRA may contemplate a request for space sufficient to accommodate SUPRA's growth within an eighteen (18) month period.
- 1.3 Space Allocation. BellSouth shall assign SUPRA Collocation Space that utilizes existing infrastructure (e.g., heating, ventilation, air conditioning (HVAC), lighting and available power), if such space is available for collocation. Otherwise, BellSouth shall attempt to accommodate SUPRA's requested space preferences, if any, including the provision of contiguous space for any subsequent request for collocation. In allocating Collocation Space, BellSouth shall not materially increase SUPRA's cost or materially delay SUPRA's occupation and use of the Collocation Space, assign Collocation Space that will impair the quality of service or otherwise limit the service SUPRA wishes to offer, reduce unreasonably the total space available for physical collocation or preclude reasonable physical collocation within the BellSouth Premises. Space shall not be available for collocation if it is: (a) physically occupied by nonobsolete equipment; (b) assigned to another collocated telecommunications carrier; (c) used to provide physical access to occupied space; (d) used to enable technicians to work on equipment located within occupied space; (e) properly reserved for future use, either by BellSouth or another collocated telecommunications carrier; or (f) essential for the administration and proper functioning of the BellSouth Premises. BellSouth may segregate Collocation Space and require separate entrances for collocated telecommunications carriers to access their Collocation Space, pursuant to FCC Rules.

1.4 Transfer of Collocation Space

- 1.4.1 SUPRA shall be allowed to transfer Collocation Space to another CLEC under the following conditions: (1) the BellSouth Premises is not at or near space exhaustion; (2) the transfer of space shall be contingent upon BellSouth's approval, which will not be unreasonably withheld; (3) SUPRA has no unpaid, undisputed collocation charges; and (4) the transfer of the Collocation Space is in conjunction with SUPRA's sale of all or substantially all, of the in-place collocation equipment to the same CLEC.
- 1.4.2 The responsibilities of SUPRA shall include: (1) submitting a letter of authorization to BellSouth for the transfer; (2) entering into a transfer agreement with BellSouth and the acquiring CLEC; and (3) returning all Security Access Devices to BellSouth. The responsibilities of the acquiring CLEC shall include: (1) submitting an application to BellSouth for the transfer of the Collocation Space; (2) satisfying all requirements of its interconnection agreement with BellSouth; (3) submitting a letter to BellSouth for the assumption of services; and (4) entering into a transfer agreement with BellSouth and SUPRA.
- 1.4.3 In conjunction with a transfer of Collocation Space, any services associated with the Collocation Space shall be transferred pursuant to separately negotiated rates, terms and conditions.

Version: 4Q05 Standard ICA

1.5 Space Reclamation

- In the event of space exhaust within a BellSouth Premises, BellSouth may include in its documentation for the Petition for Waiver filed with the Commission, any unutilized space in the BellSouth Premises. SUPRA will be responsible for the justification of unutilized space within its Collocation Space, if the Commission requires such justification.
- 1.5.2 BellSouth may reclaim unused Collocation Space when a BellSouth Premises is at, or near, space exhaustion and SUPRA cannot demonstrate that SUPRA will utilize the Collocation Space in the time frames set forth below in Section 1.5.3. In the event of space exhaust or near exhaust within a BellSouth Premises, BellSouth will provide written notice to SUPRA requesting that SUPRA release non-utilized Collocation Space to BellSouth, when one hundred percent (100%) of the Collocation Space in SUPRA's collocation arrangement is not being utilized.
- 1.5.3 Within twenty (20) days of receipt of written notification from BellSouth, SUPRA shall either: (1) return the non-utilized Collocation Space to BellSouth in which case SUPRA shall be relieved of all obligations for charges associated with that portion of the Collocation Space applicable from the date the Collocation Space is returned to BellSouth; or (2) for all states, with the exception of Florida, provide BellSouth with information demonstrating that the Collocation Space will be utilized within twenty-four (24) months from the date SUPRA accepted the Collocation Space (Acceptance Date) from BellSouth. For Florida, SUPRA shall provide information to BellSouth demonstrating that the Collocation Space will be utilized within eighteen (18) months from the Acceptance Date.
- 1.5.4 Disputes concerning BellSouth's claim of space exhaust, or near exhaust, or SUPRA's refusal to return requested Collocation Space should be resolved by BellSouth and SUPRA pursuant to the dispute resolution language contained in the General Terms and Conditions.
- 1.6 <u>Use of Space.</u> SUPRA may only place in the Collocation Space equipment necessary for interconnection with BellSouth's services/facilities or for accessing BellSouth's unbundled network elements for the provision of Telecommunications Services, as specifically set forth in this Agreement. The Collocation Space assigned to SUPRA may not be used for any purposes other than as specifically described herein, including, but not limited to office space or a place of reporting for SUPRA's employees or certified suppliers.
- 1.7 <u>Rates and Charges.</u> SUPRA agrees to pay the rates and charges identified in Exhibit B.
- 1.8 <u>Due Dates.</u> If any due date contained in this Attachment falls on a weekend or a national holiday, then the due date will be the next business day thereafter. For intervals of ten (10) days or less, national holidays will be excluded. For purposes

Version: 4Q05 Standard ICA

of this Attachment, national holidays include the following: New Year's Day, Martin Luther King, Jr. Day, President's Day (Washington's Birthday), Memorial Day, Independence Day, Labor Day, Columbus Day, Veteran's Day, Thanksgiving Day and Christmas Day.

1.9 <u>Compliance.</u> Subject to Section 24 of the General Terms and Conditions of this Agreement, the Parties agree to comply with all applicable federal, state, county, local and administrative laws, rules, ordinances, regulations and codes in the performance of their obligations hereunder.

2 Optional Reports

- 2.1 Space Availability Report. Upon request from SUPRA and at SUPRA's expense, BellSouth will provide a written report (Space Availability Report) describing in detail the space that is currently available for collocation at a particular BellSouth Premises. This report will include the amount of Collocation Space available at the BellSouth Premises requested, the number of collocators present at the BellSouth Premises, any modifications in the use of the space since the last report on the BellSouth Premises requested and the measures BellSouth is taking to make additional space available for collocation arrangements. A Space Availability Report does not reserve space at the BellSouth Premises for which the Space Availability Report was requested by SUPRA.
- 2.1.1 The request from SUPRA for a Space Availability Report must be in writing and include the BellSouth Premises street address, as identified in the LERG, and the CLLI code for the BellSouth Premises requested. CLLI code information is located in the NECA Tariff FCC No. 4.
- 2.1.2 BellSouth will respond to a request for a Space Availability Report for a particular BellSouth Premises within ten (10) days of the receipt of such request.
- 2.1.3 BellSouth will use commercially reasonable efforts to respond in ten (10) days to a Space Availability Report request when the request includes from two (2) to five (5) BellSouth Premises within the same state. The response-time for Space Availability Report requests of more than five (5) BellSouth Premises, whether the request is for the same state or for two (2) or more states within the BellSouth Region, shall be negotiated between the Parties.
- 2.2 Remote Terminal Information. Upon request, BellSouth will provide SUPRA with the following information concerning BellSouth's remote terminals: (i) the address of the remote terminal; (ii) the CLLI code of the remote terminal; (iii) the carrier serving area of the remote terminal; (iv) the designation of which remote terminals subtend a particular central office; and (v) the number and address of customers that are served by a particular remote terminal.
- 2.2.1 BellSouth will provide this information within thirty (30) days of a SUPRA request subject to the following conditions: (i) the information will only be provided on a CD in the same format in which it appears in BellSouth's systems; and (ii) the information will only be provided for each serving wire center

Version: 4Q05 Standard ICA

designated by SUPRA, up to a maximum of thirty (30) wire centers per SUPRA request per month per state. BellSouth will bill the nonrecurring charge pursuant to the rates in Exhibit B at the time BellSouth sends the CD.

3 Collocation Options

23.1 Cageless Collocation. BellSouth shall allow SUPRA to collocate SUPRA's equipment and facilities without requiring the construction of a cage or similar structure. BellSouth shall allow SUPRA to have direct access to SUPRA's equipment and facilities in accordance with Section 5.1.2 below. BellSouth shall make cageless collocation available in single bay increments. Except where SUPRA's equipment requires special technical considerations (e.g., special cable racking or isolated ground plane), BellSouth shall assign cageless Collocation Space in conventional equipment rack lineups where feasible. For equipment requiring special technical considerations, SUPRA must provide the equipment layout, including spatial dimensions for such equipment pursuant to generic requirements contained in Telcordia GR-63-Core, and shall be responsible for compliance with all special technical requirements associated with such equipment.

3.2 <u>Caged Collocation</u>

3.2.1 BellSouth will make caged Collocation Space in Central Offices available in fifty (50) square foot increments. At SUPRA's option and expense, SUPRA will arrange with a Supplier certified by BellSouth (BellSouth Certified Supplier) to construct a collocation arrangement enclosure in accordance with BellSouth's specifications for a wire mesh enclosure prior to starting equipment installation. Where local building codes require enclosure specifications more stringent than BellSouth's wire mesh enclosure specifications, SUPRA and SUPRA's BellSouth Certified Supplier must comply with the more stringent local building code requirements. SUPRA's BellSouth Certified Supplier shall be responsible for filing and obtaining any and all necessary permits and/or licenses for such construction. BellSouth or BellSouth's designated agent or contractor shall provide, at SUPRA's expense, documentation, which may include existing building architectural drawings, enclosure drawings, specifications, etc., necessary for SUPRA's BellSouth Certified Supplier to obtain all necessary permits and/or other licenses. SUPRA's BellSouth Certified Supplier shall bill SUPRA directly for all work performed for SUPRA. BellSouth shall have no liability for, nor responsibility to pay, such charges imposed by SUPRA's BellSouth Certified Supplier. SUPRA must provide the local BellSouth Central Office Building Contact with two (2) Access Keys that will allow entry into the locked enclosure. Except in the case of an emergency, BellSouth will not access SUPRA's locked enclosure prior to notifying SUPRA at least forty-eight (48) hours or two (2) business days, whichever is greater, before access to SUPRA's Collocation Space is required. Upon request, BellSouth shall construct the enclosure for SUPRA.

Version: 4Q05 Standard ICA

In the event SUPRA's BellSouth Certified Supplier will construct the collocation 3.2.2 arrangement enclosure, BellSouth may elect to review SUPRA's plans and specifications, prior to allowing the construction to start, to ensure compliance with BellSouth's wire mesh enclosure specifications. BellSouth will notify SUPRA of its desire to conduct this review in BellSouth's Application Response, as defined herein, to SUPRA's Initial Application. If SUPRA's Initial Application does not indicate its desire to construct its own enclosure and SUPRA subsequently decides to construct its own enclosure prior to BellSouth's Application Response, then SUPRA will resubmit its Initial Application, indicating its desire to construct its own enclosure. If SUPRA subsequently decides construct its own enclosure after the bona fide firm order (hereinafter "BFFO") has been accepted by BellSouth, SUPRA will submit a Subsequent Application, as defined in Section 6.2 below. If BellSouth elects to review SUPRA's plans and specifications, then BellSouth will provide notification to SUPRA within ten (10) days after the Initial Application BFFO date or, if a Subsequent Application is submitted as set forth in the preceding sentence, then the Subsequent Application BFFO date. BellSouth shall complete its review within fifteen (15) days after BellSouth's receipt of SUPRA's plans and specifications. Regardless of whether or not BellSouth elects to review SUPRA's plans and specifications, BellSouth reserves the right to inspect the enclosure after construction has been completed to ensure that it is constructed according to SUPRA's submitted plans and specifications and/or BellSouth's wire mesh enclosure specifications, as applicable. If BellSouth decides to inspect the constructed Collocation Space, BellSouth will complete its inspection within fifteen (15) days after receipt of SUPRA's written notification that the enclosure has been completed. Within seven (7) days after BellSouth has completed its inspection of SUPRA's caged Collocation Space, BellSouth shall require SUPRA, at SUPRA's expense, to remove or correct any structure that does not meet SUPRA's plans and specifications or BellSouth's wire mesh enclosure specifications, as applicable.

3.3 Shared Caged Collocation

3.3.1 SUPRA may allow other telecommunications carriers to share SUPRA's caged Collocation Space, pursuant to the terms and conditions agreed to by SUPRA (Host) and the other telecommunications carriers (Guests) contained in this Section, except where the BellSouth Premises is located within a leased space and BellSouth is prohibited by said lease from offering such an option to SUPRA. BellSouth shall be notified in writing by SUPRA upon the execution of any agreement between the Host and its Guest(s) prior to the submission of an application. Further, such notification shall include the name of the Guest(s), the term of the agreement, and a certification by SUPRA that said agreement imposes upon the Guest(s) the same terms and conditions for Collocation Space as set forth in this Attachment between BellSouth and SUPRA. The term of the agreement between the Host and its Guest(s) shall not exceed the term of this Agreement between BellSouth and SUPRA.

Version: 4Q05 Standard ICA

- SUPRA, as the Host, shall be the sole interface and responsible Party to BellSouth 3.3.2 for the assessment and billing of rates and charges contained within this Attachment and for the purposes of ensuring that the safety and security requirements of this Attachment are fully complied with by the Guest(s), its employees and agents. BellSouth shall provide SUPRA with a pro-ration of the costs of the Collocation Space based on the number of collocators and the space used by each. There will be a minimum charge of one (1) bay/rack per Host/Guest. In addition to the above, for all states other than Florida, SUPRA shall be the responsible Party to BellSouth for the purpose of submitting applications for initial and additional equipment placement for the Guest(s). In Florida, the Guest(s) may submit its own Initial Application and Subsequent Applications for equipment placement using the Host's ACNA. A separate Guest application shall result in the assessment of an Initial Application Fee or a Subsequent Application Fee, as set forth in Exhibit B, which will be billed to the Host on the date that BellSouth provides its written Application Response to the Guest(s) Bona Fide application.
- 3.3.3 Notwithstanding the foregoing, the Guest(s) may submit service orders directly to BellSouth to request the provisioning of interconnecting facilities between BellSouth and the Guest(s), the provisioning of services, and/or access to Network Elements. The bill for these interconnecting facilities, services and Network Elements will be charged to the Guest(s) pursuant to the applicable BellSouth Tariff or the Guest's Interconnection Agreement with BellSouth.
- 3.3.4 SUPRA shall indemnify and hold harmless BellSouth from any and all claims, actions, causes of action, of whatever kind or nature arising out of the presence of SUPRA's Guest(s) in the Collocation Space, except to the extent caused by BellSouth's sole negligence, gross negligence, or willful misconduct.

3.4 Adjacent Collocation

- 3.4.1 Subject to technical feasibility and space availability, BellSouth will permit an adjacent collocation arrangement (Adjacent Arrangement) on BellSouth Premises' property only when space within the requested BellSouth Premises is legitimately exhausted and where the Adjacent Arrangement does not interfere with access to existing or planned structures or facilities on the BellSouth Premises' property. An Adjacent Arrangement shall be constructed or procured by SUPRA or SUPRA's BellSouth Certified Supplier and must be in conformance with the provisions of BellSouth's design and construction specifications. Further, SUPRA shall construct, procure, maintain and operate said Adjacent Arrangement pursuant to all of the applicable rates, terms and conditions set forth in this Attachment.
- 3.4.2 If SUPRA requests Adjacent Collocation, pursuant to the conditions stated in Section 3.4 above, SUPRA must arrange with a BellSouth Certified Supplier to construct or procure the Adjacent Arrangement structure in accordance with BellSouth's specifications. BellSouth will provide the appropriate specifications

Version: 4Q05 Standard ICA

upon request. Where local building codes require specifications more stringent than BellSouth's own specifications, SUPRA and SUPRA's BellSouth Certified Supplier shall comply with the more stringent local building code requirements. SUPRA's BellSouth Certified Supplier shall be responsible for filing and obtaining any and all necessary zoning, permits and/or licenses for such construction. SUPRA's BellSouth Certified Supplier shall bill SUPRA directly for all work performed for SUPRA to comply with this Attachment. BellSouth shall have no liability for, nor responsibility to pay such charges imposed by SUPRA's BellSouth Certified Supplier. SUPRA must provide the local BellSouth contact with two (2) cards, keys or other access devices used to gain entry into the locked enclosure. Except in the case of an emergency, BellSouth will not access SUPRA's locked enclosure prior to notifying SUPRA at least forty-eight (48) hours or two (2) business days, whichever is greater, before access to the Collocation Space is required.

- 3.4.3 SUPRA must submit its Adjacent Arrangement construction plans and specifications to BellSouth when it places its Firm Order. BellSouth shall review SUPRA's plans and specifications prior to the construction of an Adjacent Arrangement to ensure SUPRA's compliance with BellSouth's specifications. BellSouth shall complete its review within fifteen (15) days after receipt of the plans and specifications from SUPRA for the Adjacent Arrangement. BellSouth may inspect the Adjacent Arrangement during and after construction is completed to ensure that it is constructed according to SUPRA's submitted plans and specifications. If BellSouth decides to inspect the completed Adjacent Arrangement, BellSouth will complete its inspection within fifteen (15) days after receipt of SUPRA's written notification that the Adjacent Arrangement has been completed. Within seven (7) days after BellSouth has completed its inspection of SUPRA's Adjacent Arrangement, BellSouth shall require SUPRA, at SUPRA's expense, to remove or correct any structure that does not meet its submitted plans and specifications or BellSouth's specifications, as applicable.
- 3.4.4 SUPRA shall provide a concrete pad, the structure housing the Adjacent Arrangement, HVAC, lighting and all of the facilities that are required to connect the structure (i.e., racking, conduits, etc.) to the BellSouth point of demarcation. At SUPRA's option and where the local authority having jurisdiction permits, BellSouth shall provide an AC power source and access to physical Collocation services and facilities, subject to the same nondiscriminatory requirements as those applicable to any other physical Collocation arrangement. In Alabama and Louisiana, at SUPRA's request and expense, BellSouth will provide Direct Current (DC) power to an Adjacent Collocation site where technically feasible, as that term has been defined by the FCC, and in accordance with applicable law. BellSouth will provide DC power in an Adjacent Arrangement provided that such provisioning can be done in compliance with the National Electric Code (NEC), all safety and building codes and any local codes, such as, but not limited to, local zoning codes, and upon completion of negotiations between the Parties on the applicable rates and provisioning intervals. SUPRA will pay for any and all DC

Version: 4Q05 Standard ICA

power construction and provisioning costs to an Adjacent Arrangement through individual case basis (ICB) pricing that must be paid as follows: fifty percent (50%) before the DC installation work begins and fifty percent (50%) at completion of the DC installation work to the Adjacent Arrangement. SUPRA's BellSouth Certified Supplier shall be responsible, at SUPRA's sole expense, for filing the required documentation to obtain any and all necessary permits and/or licenses for an Adjacent Arrangement. BellSouth shall allow Shared Caged Collocation within an Adjacent Arrangement, pursuant to the terms and conditions set forth in Section 3.3 above.

3.5 <u>Direct Connect</u>

- 3.5.1 BellSouth will permit SUPRA to directly interconnect between its own physical/virtual Collocation Spaces within the same BellSouth Premises (Direct Connect). SUPRA shall contract with a BellSouth Certified Supplier to place the Direct Connect, which shall be provisioned using facilities owned by SUPRA. A Direct Connect shall utilize BellSouth common cable support structure. There will be a recurring charge per linear foot, per cable, of the actual common cable support structure used by SUPRA to provision the Direct Connect between its physical/virtual Collocation Spaces. In those instances where SUPRA's physical/virtual Collocation Spaces are contiguous in the central office, SUPRA will have the option of using SUPRA's own technicians to deploy the Direct Connect using either electrical or optical facilities between its Collocation Spaces by constructing its own dedicated cable support structure. SUPRA will deploy such electrical or optical connections directly between its own equipment without being routed through BellSouth's equipment or common cable support structure. SUPRA may not self-provision a Direct Connect on any BellSouth distribution frame, Point of Termination (POT) Bay, Digital System Cross-Connect (DSX) panel or Light Guide Cross-Connect (LGX) panel. SUPRA is solely responsible for ensuring the integrity of the signal.
- 3.5.2 To place an order for a Direct Connect, SUPRA must submit an Initial Application or Subsequent Application to BellSouth. If no modification to the Collocation Space is requested other than the placement of a Direct Connect, the Co-Carrier Cross Connect/Direct Connect Application Fee for Direct Connect, as defined in Exhibit B, will apply. If other modifications are requested, in addition to the placement of a Direct Connect, either an Initial Application Fee or a Subsequent Application Fee will apply, pursuant to Section 6.2 below. BellSouth will bill this nonrecurring charge on the date that BellSouth provides an Application Response to SUPRA.

3.6 <u>Co-Carrier Cross Connect (CCXC)</u>

3.6.1 A CCXC is a cross connection between SUPRA and another collocated telecommunications carrier, other than BellSouth, in the same BellSouth Premises. Where technically feasible, BellSouth will permit SUPRA to interconnect between its Collocation Space(s) and the physical/virtual collocation

Version: 4Q05 Standard ICA

space(s) of another collocated telecommunications carrier(s) within the same BellSouth Premises via a CCXC, pursuant to the FCC's Rules. The other collocated telecommunications carrier's agreement must also contain CCXC rates, terms and conditions before BellSouth will permit the provisioning of a CCXC between the two (2) collocated carriers. The applicable BellSouth charges will be assessed to SUPRA upon SUPRA's request for the CCXC. SUPRA is prohibited from using the Collocation Space for the sole or primary purpose of cross-connecting to other collocated telecommunications carriers.

- 3.6.2 SUPRA must contract with a BellSouth Certified Supplier to place the CCXC. The CCXC shall be provisioned using facilities owned by SUPRA. Such crossconnections to other collocated telecommunications carriers may be made using either electrical or optical facilities. SUPRA shall be responsible for providing a LOA, with the application, to BellSouth from the other collocated telecommunications carrier to which it will be cross-connecting. The CCXC shall utilize BellSouth common cable support structure. There will be a recurring charge per linear foot, per cable, of the common cable support structure used by SUPRA to provision the CCXC to the other collocated telecommunications carrier. In those instances where SUPRA's equipment and the equipment of the other collocated telecommunications carrier are located in contiguous caged Collocation Space, SUPRA may use its own technicians to install the CCXC using either electrical or optical facilities between the equipment of both collocated telecommunications carriers by constructing a dedicated cable support structure between the two (2) contiguous cages. SUPRA shall deploy such electrical or optical cross-connections directly between its own equipment and the equipment of the other collocated telecommunications carrier without being routed through BellSouth's equipment or, in the case of a CCXC provisioned between contiguous collocation spaces, common cable support structure. SUPRA shall not provision CCXC on any BellSouth distribution frame, POT Bay, DSX panel or LGX panel. SUPRA is solely responsible for ensuring the integrity of the signal.
- 3.6.3 To place an order for a CCXC, SUPRA must submit an application to BellSouth. If no modification to the Collocation Space is requested other than the placement of a CCXC, the Co-Carrier Cross Connect/Direct Connect Application Fee for a CCXC, as defined in Exhibit B, will apply. If other modifications are requested, in addition to the placement of a CCXC, either an Initial Application or a Subsequent Application Fee will apply, pursuant to Section 6.2 below. BellSouth will bill this nonrecurring charge on the date that it provides an Application Response to SUPRA.

4 Occupancy

4.1 <u>Space Ready Notification.</u> BellSouth will notify SUPRA in writing when the Collocation Space is ready for occupancy (Space Ready Date).

Version: 4Q05 Standard ICA

- Acceptance Walkthrough. SUPRA will schedule and complete an acceptance 4.2 walkthrough of new or additional provisioned Collocation Space with BellSouth within fifteen (15) days after the Space Ready Date. BellSouth will correct any identified deviations from SUPRA's original or jointly amended application within seven (7) days after the walkthrough, unless the Parties mutually agree upon a different time frame. BellSouth will then establish a new Space Ready Date. Another acceptance walkthrough will be scheduled and conducted within fifteen (15) days after the new Space Ready Date. This follow-up acceptance walkthrough will be limited to only those deviations identified in the initial walkthrough. If SUPRA completes its acceptance walkthrough within the fifteen (15) day interval associated with the applicable Space Ready Date, billing will begin upon the date of SUPRA's acceptance of the Collocation Space (Space Acceptance Date). In the event SUPRA fails to complete an acceptance walkthrough within the fifteen (15) day interval associated with the applicable Space Ready Date, the Collocation Space shall be deemed accepted by SUPRA on the Space Ready Date and billing will commence from that date.
- 4.3 <u>Early Space Acceptance.</u> If SUPRA decides to occupy the Collocation Space prior to the Space Ready Date, the date SUPRA executes the Agreement for Customer Access and Acceptance to Unfinished Collocation Space is the date that will be deemed the Space Acceptance Date and billing will begin from that date.
- 4.4 Equipment Installation. SUPRA shall notify BellSouth in writing that its collocation equipment installation is complete. SUPRA's collocation equipment installation is complete when SUPRA's equipment is connected to BellSouth's network for the purpose of provisioning Telecommunication Services to SUPRA's customers. BellSouth may refuse to accept any orders for cross-connects until it has received such notice from SUPRA.
- 4.5 <u>Termination of Occupancy.</u>
- In addition to any other provisions addressing termination of occupancy in this 4.5.1 Agreement, SUPRA may terminate its occupancy of a particular Collocation Space by submitting a Subsequent Application requesting termination of occupancy for such Collocation Space. Such termination shall be effective upon BellSouth's acceptance of the Space Relinquishment Form. Billing for monthly recurring charges will cease on the date that SUPRA and BellSouth conduct an inspection of the terminated space and jointly sign off on the Space Relinquishment Form or on the date that SUPRA signs off on the Space Relinquishment Form and sends this form to BellSouth, provided no discrepancies are found during BellSouth's subsequent inspection of the terminated space. If the subsequent inspection by BellSouth reveals any discrepancies, billing will cease on the date that BellSouth and SUPRA jointly conduct an inspection, confirming that SUPRA has corrected all of the noted discrepancies identified by BellSouth. A Subsequent Application Fee will not apply for the termination of occupancy; however, specific disconnect fees may

Version: 4Q05 Standard ICA

- apply to the services terminating to such Collocation Space. The particular disconnect fees that would apply in each state are contained in Exhibit B.
- 4.5.2 Upon termination of occupancy, SUPRA, at its sole expense, shall remove its equipment and any other property owned, leased or controlled by SUPRA from the Collocation Space. SUPRA shall have thirty (30) days from the Bona Fide Firm Order (BFFO) date (Termination Date) to complete such removal, including the removal of all equipment and facilities of SUPRA's Guest(s), unless SUPRA's Guest(s) has assumed responsibility for the Collocation Space housing the Guest(s)'s equipment and executed the appropriate documentation required by BellSouth to transfer the Collocation Space to the Guest(s) prior to SUPRA's Termination Date.
- 4.5.3 SUPRA shall continue the payment of all monthly recurring charges to BellSouth until the date SUPRA, and if applicable SUPRA's Guest(s), has fully vacated the Collocation Space and the Space Relinquishment Form has been accepted by BellSouth. If SUPRA or SUPRA's Guest(s) fails to vacate the Collocation Space within thirty (30) days from the Termination Date, BellSouth shall have the right to remove and dispose of the equipment and any other property of SUPRA or SUPRA's Guest(s), in any manner that BellSouth deems fit, at SUPRA's expense and with no liability whatsoever for SUPRA's property or SUPRA's Guest(s) property.
- Upon termination of SUPRA's right to occupy specific Collocation Space, the Collocation Space will revert back to BellSouth's central office space inventory. SUPRA shall surrender the Collocation Space to BellSouth in the same condition as when it was first occupied by SUPRA, with the exception of ordinary wear and tear, unless otherwise agreed to by the Parties. SUPRA's BellSouth Certified Supplier shall be responsible for updating and making any necessary changes to BellSouth's records as required by BellSouth specifications including, but not limited to, BellSouth's Central Office Record Drawings and ERMA Records. SUPRA shall be responsible for the cost of removing any SUPRA constructed enclosure, as well as any supporting structures (e.g., racking, conduits, power cables, etc.), by the Termination Date and restoring the grounds to their original condition.

5 Use of Collocation Space

5.1 Equipment Type

5.1.1 BellSouth shall permit the collocation and use of any equipment necessary for interconnection to BellSouth's network and/or access to BellSouth's unbundled network elements in the provision of Telecommunications Services, as the term "necessary" is defined by FCC 47 C.F.R. § 51.323 (b). The primary purpose and function of any equipment collocated in a BellSouth Premises must be for interconnection to BellSouth's network or access to BellSouth's unbundled network elements in the provision of Telecommunications Services. Equipment is necessary for interconnection if an inability to deploy that equipment would, as

a practical, economical, or operational matter, preclude the requesting carrier from obtaining interconnection with BellSouth at a level equal in quality to that which BellSouth obtains within its own network or what BellSouth provides to any affiliate, subsidiary, or other party.

- 5.1.2 Examples of equipment that would not be considered necessary include, but are not limited to: traditional circuit switching equipment, equipment used exclusively for call-related databases, computer servers used exclusively for providing information services, OSS equipment used to support collocated telecommunications carrier network operations, equipment that generates customer orders, manages trouble tickets or inventory, or stores customer records in centralized databases, etc. BellSouth will determine upon receipt of an application if the requested equipment is necessary based on the criteria established by the FCC. Multifunctional equipment placed on a BellSouth Premises must not place any greater relative burden on BellSouth's property than comparable single-function equipment. BellSouth reserves the right to allow the collocation of any equipment on a nondiscriminatory basis.
- 5.1.3 Such equipment must, at a minimum, meet the following Telcordia Network Equipment Building Systems (NEBS) General Equipment Requirements: for Central Offices Criteria Level 1 requirements as outlined in Telcordia Special Report SR-3580, Issue 1 and for Remote Sites Criteria Level 3 requirements as outlined in the Telcordia Special report SR-3580, Issue 1. Upon request by SUPRA, BellSouth, at its discretion, may consent to the collocation of any equipment not meeting these standards. Except where otherwise required by a Commission, BellSouth shall comply with the applicable FCC rules relating to denial of collocation equipment based on SUPRA's failure to comply with this Section.
- At a Remote Site, all SUPRA equipment installation shall comply with BellSouth TR 73503-11h, "Grounding Engineering Procedures". Metallic cable sheaths and metallic strength members of optical fiber cables as well as the metallic cable sheaths of all copper conductor cables shall be bonded to the designated grounding bus for the Remote Site Location. All copper conductor pairs, working and non-working, shall be equipped with a solid-state protector unit (over-voltage protection only), which has been listed by a nationally recognized testing laboratory.
- 5.2 Terminations. SUPRA shall not request more DS0, DS1, DS3 and/or optical terminations for a collocation arrangement than the total port or termination capacity of the equipment physically installed in the Collocation Space. The total capacity of the equipment collocated in the Collocation Space will include equipment contained in an application, as well as any equipment already placed in the Collocation Space. If full network termination capacity of the equipment being installed is not requested in the application submitted by SUPRA, additional network terminations for the installed equipment will require the submission of a Subsequent Application. In the event SUPRA submits an application for

Version: 4Q05 Standard ICA

terminations that will exceed the total capacity of the collocated equipment, SUPRA will be informed of the discrepancy by BellSouth and required to submit a revision to the application.

- 5.3 <u>Security Interest in Equipment.</u> Commencing with the most current calendar quarter after the Effective Date of this Agreement, and thereafter with respect to each subsequent calendar quarter during the term of this Agreement, SUPRA will, notify in writing the BellSouth ICS Collocation Product Management of any UCC-1 lien holder or other secured financial interests in any SUPRA equipment in the Collocation Space.
- No Marketing. SUPRA shall not use the Collocation Space for marketing purposes, nor shall it place any identifying signs or markings outside the Collocation Space or on the grounds of the BellSouth Premises.
- Equipment Identification. SUPRA shall place a plaque or affix other identification (e.g., stenciling or labeling) to each piece of SUPRA's equipment, including the appropriate emergency contacts with their corresponding telephone numbers, in order for BellSouth to properly identify SUPRA's equipment in the case of an emergency. For caged Collocation Space, such identification must be placed on a plaque affixed to the outside of the caged enclosure.
- 5.6 Entrance Facilities.
- SUPRA may elect to place SUPRA-owned or SUPRA leased fiber entrance 5.6.1 facilities into its Collocation Space. BellSouth will designate the point of interconnection in close proximity to the BellSouth Premises housing the Collocation Space, such as at an entrance manhole or a cable vault for Central Offices, which is physically accessible by both Parties. For Central Offices, SUPRA will provide and place fiber cable in the entrance manhole of sufficient length to be pulled through conduit and into the splice location. SUPRA will provide and install a sufficient length of fire retardant riser cable, to which BellSouth will splice the entrance cable. The fire retardant riser cable will extend from the splice location to SUPRA's equipment in SUPRA's Collocation Space. In the event SUPRA utilizes a non-metallic, riser-type entrance facility, a splice will not be required. For Remote Terminals SUPRA will provide and place copper cable through conduit from the Remote Site Collocation Space to the feeder distribution interface. Such copper cable must be of sufficient length to reach the splice location for splicing by BellSouth. SUPRA must contact BellSouth for authorization and instruction prior to placing any entrance facility cable in an entrance manhole or cable vault. SUPRA is responsible for the maintenance of the entrance facilities. Nonrecurring charges for cable installation will be assessed on a per cable basis as set forth in Exhibit B upon receipt of SUPRA's BFFO. Recurring charges for the cable support structure will be billed at the rates set forth in Exhibit B.
- 5.6.2 <u>Central Office Microwave Transmission Facilities.</u> At SUPRA's request, BellSouth will accommodate, where technically feasible and space is available, a

Version: 4Q05 Standard ICA

microwave entrance facility, pursuant to separately negotiated rates, terms and conditions.

- Central Office Copper and Coaxial Cable Entrance Facilities. In Florida and Georgia, BellSouth shall permit SUPRA to use copper or coaxial cable entrance facilities, if approved by the Commission, but only in those rare instances where SUPRA demonstrates a necessity and entrance capacity is not at or near exhaust in a particular BellSouth Premises in which SUPRA's Collocation Space is located. In Florida, SUPRA must have approval by the Commission before it submits a request for copper entrance facilities. Notwithstanding the foregoing, in the case of adjacent collocation, copper facilities may be used between the adjacent collocation arrangement and the central office demarcation point, unless BellSouth determines that limited space is available for the placement of these entrance facilities.
- Dual Entrance Facilities at a Central Office. BellSouth will provide at least two

 (2) interconnection points at each Central Office where at least two (2) such interconnection points are available and capacity exists. Upon receipt of a request by SUPRA for dual entrance facilities to its physical Collocation Space, BellSouth shall provide SUPRA with information regarding BellSouth's capacity to accommodate the requested dual entrance facilities. If conduit in the serving manhole(s) is available and is not reserved for another purpose or for utilization within twelve (12) months of the receipt of an application for collocation, BellSouth will make the requested conduit space available for the installation of a second entrance facility to SUPRA's Collocation Space. The location of the serving manhole(s) will be determined at the sole discretion of BellSouth. Where dual entrance facilities are not available due to a lack of capacity, BellSouth will provide this information to SUPRA in the Application Response.
- 5.8 Shared Use
- 5.8.1 SUPRA may utilize spare capacity on an existing telecommunications carrier's entrance facility for the purpose of obtaining an entrance facility to SUPRA's Collocation Space within the same BellSouth Premises.
- BellSouth shall allow the splice, as long as the fiber is non-working dark fiber. SUPRA must arrange with BellSouth in accordance with BellSouth's Special Construction Procedures, RL93-11-030BT, and provide a LOA from the other telecommunications carrier authorizing BellSouth to perform the splice of the SUPRA-provided riser cable to the spare capacity on the other telecommunications carrier's entrance facility. If SUPRA desires to allow another telecommunications carrier to use its entrance facilities, the telecommunications carrier must arrange with BellSouth in accordance with BellSouth's Special Construction Procedures, RL93-11-030BT, and provide a LOA from SUPRA authorizing BellSouth to perform the splice of the telecommunications carrier's provided riser cable to the spare capacity on SUPRA's entrance facility.

Version: 4005 Standard ICA

5.9 Demarcation Point

- 5.9.1 In Tennessee, if SUPRA elects the Tennessee Regulatory Authority (TRA) rates as set forth in Exhibit C, the additional language also set forth in Exhibit C for Demarcation Point, will be effective in conjunction with the remaining terms and conditions of this Attachment.
- 5.9.2 BellSouth will designate the point(s) of demarcation between SUPRA's equipment and/or network facilities and BellSouth's network facilities. Each Party will be responsible for the maintenance and operation of all equipment/facilities on its side of the demarcation point. SUPRA shall be responsible for providing the common block and cabling and SUPRA's BellSouth Certified Supplier shall be responsible for installing and properly labeling/stenciling the common block and any necessary cabling identified in Section 7 below. SUPRA or its agent must perform all required maintenance to the equipment/facilities on its side of the demarcation point, pursuant to Section 5.10 below and may self-provision cross-connects that may be required within its own Collocation Space to activate service requests.
- Equipment and Facilities. SUPRA, or if required by this Attachment, SUPRA's BellSouth Certified Supplier, is solely responsible for the design, engineering, installation, testing, provisioning, performance, monitoring and maintenance/repair of the equipment and network facilities used by SUPRA, which must be performed in compliance with all applicable BellSouth specifications. Such equipment and network facilities may include, but are not limited to, cable(s), equipment, and POT connections. SUPRA and its designated BellSouth Certified Supplier must follow and comply with all BellSouth specifications outlined in the following BellSouth Technical Requirements: TR 73503, TR 73519, TR 73572 and TR 73564.

5.11 BellSouth's Access to Collocation Space

- 5.11.1 From time to time, BellSouth may require access to SUPRA's Collocation Space. BellSouth retains the right to access SUPRA's Collocation Space for the purpose of making BellSouth equipment and building modifications (e.g., installing, altering or removing racking, ducts, electrical wiring, HVAC, and cabling). In such cases, BellSouth will give notice to SUPRA at least forty-eight (48) hours before access to SUPRA's Collocation Space is required. SUPRA may elect to be present whenever BellSouth performs work in the SUPRA's Collocation Space. The Parties agree that SUPRA will not bear any of the expense associated with this type of work.
- 5.11.2 In the case of an emergency, BellSouth will provide oral notice of entry as soon as reasonably practicable after such entry.
- 5.11.3 SUPRA must provide the local BellSouth Central Office Building Contact with two (2) Access Devices that will allow BellSouth entry into any enclosed and locked Collocation Space including, but not limited to, an Adjacent Arrangement, pursuant to the requirements contained in this Section.

Version: 4Q05 Standard ICA

5.12 SUPRA's Access

5.12.1 Pursuant to Section 12 below, SUPRA shall have access to its Collocation Space twenty-four (24) hours a day, seven (7) days a week. SUPRA agrees to provide the name, date of birth and either the social security number or driver's license number of each employee, supplier or agent of SUPRA or SUPRA's Guest(s) with SUPRA's written request for access keys or cards (Access Devices) for specific BellSouth Premises, prior to the issuance of said Access Devices, using Form RF-2906-C, the "CLEC and CLEC Certified Supplier Access Request and Acknowledgement" form. The appropriate key acknowledgement forms (the "Collocation Acknowledgement Sheet" for access cards and the "Key Acknowledgement Form" for keys) must be signed by SUPRA and returned to BellSouth Access Management within fifteen (15) days of SUPRA's receipt of these forms. Failure to return these properly acknowledged forms will result in the subsequent access key or card requests being held by BellSouth until the proper acknowledgement documents have been received by BellSouth and reflect current information. Charges for Security Access System and for Security Access Devices will be billed at the rates set forth in Exhibit B. Access Devices may not be duplicated under any circumstances. SUPRA agrees to be responsible for all Access Devices and for the return of all Access Devices in the possession of SUPRA's employees, suppliers, agents or Guests after termination of the employment relationship, the contractual obligation with SUPRA ends, upon the termination of this Agreement, or upon the termination of occupancy of Collocation Space in a specific BellSouth Premises. SUPRA shall pay all applicable charges associated with lost or stolen Access Devices.

5.12.2 SUPRA must submit to BellSouth the completed Access Control Request Form for all employees, suppliers, agents or Guests requiring access to a BellSouth Premises at least thirty (30) days prior to the date SUPRA desires to gain access to the Collocation Space. In order to permit reasonable access during construction of the Collocation Space, SUPRA may submit a request for its one (1) free accompanied site visit to its designated Collocation Space at any time subsequent to BellSouth's receipt of the BFFO. In the event SUPRA desires access to its designated Collocation Space after the first accompanied free visit and SUPRA's access request form(s) has not been approved by BellSouth or SUPRA has not yet submitted an access request form to BellSouth, SUPRA shall be permitted to access the Collocation Space accompanied by a BellSouth security escort, at SUPRA's expense, which will be assessed pursuant to the Security Escort fees contained in Exhibit B. SUPRA must request that escorted access be provided by BellSouth to SUPRA's designated Collocation Space at least three (3) business days prior to the date such access is desired. A BellSouth security escort will be required whenever SUPRA or its approved agent or supplier requires access to the entrance manhole.

5.13 <u>Lost or Stolen Access Devices.</u> SUPRA shall immediately notify BellSouth in writing when any of its Access Devices have been lost or stolen. If it becomes

Version: 4Q05 Standard ICA

necessary for BellSouth to re-key buildings or deactivate an Access Device as a result of a lost or stolen Access Device(s) or for failure of SUPRA's employees, suppliers, agents or Guest(s) to return an Access Device(s), SUPRA shall pay for the costs of re-keying the building or deactivating the Access Device(s).

5.14 <u>Interference or Impairment</u>

- Notwithstanding any other provisions of this Attachment, SUPRA shall not use 5.14.1 any product or service provided under this Agreement, any other service related thereto or used in combination therewith, or place or use any equipment or facilities in any manner that (1) significantly degrades, interferes with or impairs service provided by BellSouth or any other entity or any person's use of its telecommunications services; (2) endangers or damages the equipment, facilities or any other property of BellSouth or any other entity or person; (3) compromises the privacy of any communications routed through the BellSouth Premises except where authorized by law; or (4) creates an unreasonable risk of injury or death to any individual or to the public. If BellSouth reasonably determines that any equipment or facilities of SUPRA violates the provisions of this paragraph, BellSouth shall provide written notice to SUPRA, which shall direct SUPRA to cure the violation within forty-eight (48) hours of SUPRA's receipt of written notice or, if such cure is not feasible, at a minimum, to commence curative measures within twenty-four (24) hours and exercise reasonable diligence to complete such measures as soon as possible thereafter. After receipt of the notice, the Parties agree to consult immediately and, if necessary, to conduct an inspection of the Collocation Space.
- Except in the case of the deployment of an advanced service which significantly 5.14.2 degrades the performance of other advanced services or traditional voice band services, if SUPRA fails to cure the violation within forty-eight (48) hours or, if such cure is not possible, to commence curative action within twenty-four (24) hours and exercise reasonable diligence to complete such action as soon as possible, or if the violation is of a character that poses an immediate and substantial threat of damage to property or injury or death to any person, or any other significant degradation, interference or impairment of BellSouth's or another entity's service, then and only in that event, BellSouth may take such action as it deems necessary to eliminate such threat including, without limitation, the interruption of electrical power to SUPRA's equipment and/or facilities. BellSouth will endeavor, but is not required, to provide notice to SUPRA prior to the taking of such action and BellSouth shall have no liability to SUPRA for any damages arising from such action, except to the extent that such action by BellSouth constitutes willful misconduct.
- For purposes of this Section, the term "significantly degrades" shall be defined as an action that noticeably impairs a service from a user's perspective. In the case of the deployment of an advanced service which significantly degrades the performance of other advanced services or traditional voice band services and SUPRA fails to cure the violation within forty-eight (48) hours, or if such cure is

Version: 4Q05 Standard ICA

not possible, to commence curative action within twenty-four (24) hours and exercise reasonable diligence to complete such action as soon as possible, BellSouth will establish before the appropriate Commission that the technology deployed is causing the significant degradation. Any claims of network harm presented to SUPRA or, if subsequently necessary, the Commission must be provided by BellSouth with specific and verifiable information. When BellSouth demonstrates that a certain technology deployed by SUPRA is significantly degrading the performance of other advanced services or traditional voice band services, SUPRA shall discontinue deployment of that technology and migrate its customers to other technologies that will not significantly degrade the performance of such services. Where the only degraded service itself is a known disturber, and the newly deployed technology satisfies at least one of the criteria for a presumption that it is acceptable for deployment, pursuant to 47 C.F.R. § 51.230, the degraded service shall not prevail against the newly-deployed technology.

- 5.15

 Personalty and Its Removal. Facilities and equipment placed by SUPRA in the Collocation Space shall not become a part of the Collocation Space, even if nailed, screwed or otherwise fastened to the Collocation Space, but shall retain their status as personal property and may be removed by SUPRA at any time. Any damage caused to the Collocation Space by SUPRA's employees, suppliers, agents or Guests during the installation or removal of such property shall be promptly repaired by SUPRA at its sole expense. If SUPRA decides to remove equipment and/or facilities from its Collocation Space and the removal requires no physical work be performed by BellSouth and SUPRA's physical work includes, but is not limited to, power reduction, cross-connects, or tie pairs, BellSouth will bill SUPRA the Administrative Only Application Fee associated with the type of removal activity performed by SUPRA, as set forth in Exhibit B. This nonrecurring fee will be billed on the date that BellSouth provides an Application Response to SUPRA.
- Alterations. Under no condition shall SUPRA or any person acting on behalf of SUPRA make any rearrangement, modification, augment, improvement, addition, and/or other alteration which will affect space, power, HVAC, and/or safety considerations to the Collocation Space or the BellSouth Premises, hereinafter referred to individually or collectively as "Alterations", without the express written consent of BellSouth, which shall not be unreasonably withheld. The cost of any such Alteration shall be paid by SUPRA. An Alteration shall require the submission of a Subsequent Application and will result in the assessment of the applicable application fee associated with the type of alteration requested, as set forth in Sections 6.2.1 and 7.1.4 below, which will be billed by BellSouth on the date that BellSouth provides SUPRA with an Application Response.
- 5.17 <u>Central Office Janitorial Service.</u> SUPRA shall be responsible for the general upkeep of its Collocation Space. SUPRA shall arrange directly with a BellSouth

Version: 4Q05 Standard ICA

Certified Supplier for janitorial services applicable to caged Collocation Space. Upon request, BellSouth shall provide a list of such suppliers on a BellSouth Premises-specific basis.

5.18 <u>Upkeep of Remote Collocation Space.</u> SUPRA shall be responsible for the general upkeep and cleaning of the Remote Collocation Space. SUPRA shall be responsible for removing any of SUPRA's debris from the Remote Collocation Space and from in and around the Remote Site Location on each visit.

6 Ordering and Preparation of Collocation Space

- Initial Application. For SUPRA's or SUPRA's Guest's(s') initial equipment placement, SUPRA shall input a physical Expanded Interconnection Application Document (Initial Application) for physical Collocation Space directly into BellSouth's electronic application (e.App) system for processing. The Initial Application is considered Bona Fide when it is complete and accurate, meaning that all of the required fields on the Initial Application are completed with the appropriate type of information. An Initial Application Fee, as set forth in Exhibit B, will apply to each Initial Application submitted by SUPRA for Central Office or Remote Site Collocation, as applicable, and will be billed by BellSouth on the date BellSouth provides SUPRA with an Application Response.
- 6.1.1 For Remote Site Collocation, a request for additional space at a later date will require the submission of an Initial Application. The installation of additional shelves/equipment within an existing bay does not require an Initial Application.
- Subsequent Application. In the event SUPRA or SUPRA's Guest(s) desires to modify its use of the Collocation Space in a Central Office after a BFFO, SUPRA shall complete an application that contains all of the detailed information associated with a requested Alteration of the Collocation Space, as defined in Section 5.15 above (Subsequent Application). The Subsequent Application will be considered Bona Fide when it is complete and accurate, meaning that all of the required fields on the Subsequent Application have been completed with the appropriate type of information associated with the requested Alteration. BellSouth shall determine what modifications, if any, to the BellSouth Premises are required to accommodate the change(s) requested by SUPRA in the Subsequent Application. Such modifications to the BellSouth Premises may include, but are not limited to, floor loading changes, changes necessary to meet HVAC requirements, changes to power plant requirements, equipment additions, etc.
- 6.2.1 Subsequent Application Fees. The application fee paid by SUPRA for an Alteration in a Central Office shall be dependent upon the level of assessment needed to provide a complete Application Response for the Alteration requested. Where the Subsequent Application does not require provisioning or construction work, but requires BellSouth to perform an administrative activity, an Administrative Only Application Fee shall apply as set forth in Exhibit B. The

Version: 4Q05 Standard ICA

Administrative Only Application Fee will apply to Subsequent Applications associated with a transfer of ownership of the Collocation Space, removal of equipment from the Collocation Space (where the removal requires no physical work to be performed by BellSouth), and a virtual-to-physical conversion (in place). The Co-Carrier Cross Connect/Direct Connect Application Fee will apply when SUPRA submits a Subsequent Application for a direct connection between its own physical and virtual Collocation Space(s) in the same BellSouth Central Office or between its physical or virtual Collocation Space and that of another collocated telecommunications carrier within the same BellSouth Central Office. In Florida and Tennessee, the Power Reconfiguration Only Application Fee will apply when SUPRA submits a Subsequent Application that reflects only an upgrade or reduction in the amount of power that BellSouth is currently providing to SUPRA's physical Collocation Space in a Central Office. The fee for a Subsequent Application, for which the Alteration requested has limited effect (e.g., requires limited assessment and sufficient cable support structure, HVAC, power and terminations are available), shall be the Subsequent Application Fee, as set forth in Exhibit B. The appropriate nonrecurring application fee will be billed on the date that BellSouth provides SUPRA with an Application Response.

- 6.3 Space Preferences. If SUPRA has previously requested and received a Space Availability Report for the BellSouth Premises, SUPRA may submit up to three (3) space preferences on its application by identifying the specific space identification numbers referenced on the Space Availability Report for the space it is requesting. In the event BellSouth cannot accommodate SUPRA's space preference(s), SUPRA may accept the space allocated by BellSouth or cancel its application and submit another application requesting additional space preferences for the same BellSouth Premises. This application will be treated as a new application and the appropriate application fee will apply. The application fee will be billed by BellSouth on the date that BellSouth provides SUPRA with an Application Response.
- 6.4 Space Availability Notification
- 6.4.1 For all states except Florida and Tennessee, BellSouth will respond to an application within ten (10) days as to whether space is available or not available within the requested BellSouth Premises. In Florida and Tennessee, BellSouth will respond to an application within fifteen (15) days as to whether space is available or not available within a BellSouth Premises. BellSouth's e.App system will reflect when SUPRA's application is Bona Fide. If the application cannot be Bona Fide, BellSouth will identify what revisions are necessary for the application to become Bona Fide.
- 6.4.2 If the amount of space requested is not available, BellSouth will notify SUPRA of the amount of space that is available and no application fee will apply. When BellSouth's response includes an amount of space less than that requested by SUPRA or space that is configured differently, no application fee will apply. If SUPRA decides to accept the available space, SUPRA must resubmit its

Version: 4005 Standard ICA

application to reflect the actual space available, including the configuration of the space, prior to submitting a BFFO. When SUPRA resubmits its application to accept the available space, BellSouth will bill SUPRA the appropriate application fee.

- 6.5 <u>Denial of Application</u>. If BellSouth notifies SUPRA that no space is available (Denial of Application), BellSouth will not assess an application fee to SUPRA. After notifying SUPRA that BellSouth has no available space in the requested BellSouth Premises, BellSouth will allow SUPRA, upon request, to tour the entire BellSouth Premises within ten (10) days of such Denial of Application. In order to schedule this tour, BellSouth must receive the request for the tour of the BellSouth Premises within five (5) days of the Denial of Application.
- Petition for Waiver. Upon Denial of Application, BellSouth will timely file a petition with the appropriate Commission pursuant to 47 U.S.C. § 251(c)(6). BellSouth shall provide to the Commission any information requested by that Commission. Such information shall include which space, if any, BellSouth or any of BellSouth's affiliates have reserved for future use and a detailed description of the specific future uses for which the space has been reserved. Subject to an appropriate nondisclosure agreement or provision, BellSouth shall permit SUPRA to inspect any floor plans or diagrams that BellSouth provides to the Commission.

6.7 Waiting List

- 6.7.1 On a first-come, first-serve basis, which is governed by the date of receipt of an application or Letter of Intent, BellSouth will maintain a waiting list of requesting telecommunications carriers that have either received a Denial of Application or, where it is publicly known that a BellSouth Premises is out of space, have submitted a Letter of Intent to collocate in that BellSouth Premises. BellSouth will notify each telecommunications carrier on the waiting list that can be accommodated by the amount of space that becomes available, according to the position of the telecommunications carrier on said waiting list.
- In Florida, on a first-come, first-serve basis, which is governed by the date of receipt of an application or Letter of Intent, BellSouth will maintain a waiting list of requesting telecommunications carriers that have either received a Denial of Application or, where it is publicly known that a BellSouth Premises is out of space, have submitted a Letter of Intent to collocate in that BellSouth Premises. Sixty (60) days prior to space becoming available, if known, BellSouth will notify the Commission and the telecommunications carriers on the waiting list by mail when space will become available. If BellSouth does not know sixty (60) days in advance of when space will become available, BellSouth will notify the Commission and the telecommunications carriers on the waiting list within two (2) business days of the determination that space will become available. A telecommunications carrier that, upon denial of physical Collocation Space,

Version: 4Q05 Standard ICA

requests virtual Collocation Space shall automatically be placed on the waiting list for physical Collocation Space that may become available in the future.

- When physical Collocation Space becomes available, SUPRA must submit an updated, complete and accurate application to BellSouth within thirty (30) days of notification by BellSouth that physical Collocation Space will be available in the requested BellSouth Premises previously out of space. If SUPRA has originally requested caged Collocation Space and cageless Collocation Space becomes available, SUPRA may refuse such space and notify BellSouth in writing, within the thirty (30) day timeframe referenced above, that SUPRA wishes to maintain its place on the waiting list for caged physical Collocation Space, without accepting the available cageless Collocation Space.
- 6.7.4 SUPRA may accept an amount of space less than what it originally requested by submitting an application as set forth above, and upon request, may maintain its position on the waiting list for the remaining space that was initially requested. If SUPRA does not submit an application or notify BellSouth in writing within the thirty (30) day timeframe as described in Section 6.7.2 above, BellSouth will offer the available space to the next telecommunications carrier on the waiting list and remove SUPRA from the waiting list. Upon request, BellSouth will advise SUPRA as to its position on the waiting list for a particular BellSouth Premises.
- 6.8 Public Notification. BellSouth will maintain on its Interconnection Web site, a notification document that will indicate all BellSouth Premises that are without available space. BellSouth shall update such document within ten (10) days of the date that BellSouth becomes aware that insufficient space is available to accommodate physical Collocation. BellSouth will also post a document on its Interconnection Web site that contains a general notice when space becomes available in a BellSouth Premises previously on the space exhaust list.
- 6.9 <u>Application Response</u>
- In Alabama, Georgia, Kentucky, Louisiana, Mississippi, North Carolina and South Carolina, when space has been determined to be available for physical (caged or cageless) Collocation arrangements, BellSouth will provide an Application Response within twenty (20) days of receipt of a Bona Fide application. The Application Response will be a written response that includes sufficient information to enable SUPRA to place a Firm Order, which, at a minimum, will include the configuration of the space, the Cable Installation Fee, the Cable Records Fee, and any other applicable space preparation fees, as described in Section 8 below.
- In Florida and Tennessee, within fifteen (15) days of receipt of a Bona Fide application, when space has been determined to be available or when a lesser amount of space than that requested is available, then with respect to the space available, BellSouth will provide an Application Response including sufficient information to enable SUPRA to place a Firm Order. The Application Response will include, at a minimum, the configuration of the space, the Cable Installation

Version: 4Q05 Standard ICA

Fee, the Cable Records Fee and any other applicable space preparation fees, as described in Section 8 below. When SUPRA submits ten (10) or more applications within ten (10) days, the initial fifteen (15) day response interval will increase by ten (10) days for every additional ten (10) applications or fraction thereof.

6.10 Application Modifications. If a modification or revision is made to any information in the Bona Fide application after BellSouth has provided the Application Response and prior to a BFFO, with the exception of modifications to (1) Customer Information, (2) Contact Information or (3) Billing Contact Information, whether at the request of SUPRA or as necessitated by technical considerations, the application shall be considered a new application and handled as a new application with respect to the response and provisioning intervals. BellSouth will charge SUPRA the appropriate application fee associated with the level of assessment performed by BellSouth, pursuant to Sections 6.1 and 6.2 above.

6.11 Bona Fide Firm Order

- 6.11.1 SUPRA shall indicate its intent to proceed with a Collocation Space request in a BellSouth Premises by submitting a BFFO to BellSouth. The BFFO must be received by BellSouth no later than thirty (30) days after BellSouth's Application Response to SUPRA's Bona Fide application or SUPRA's application will expire.
- 6.11.2 BellSouth will establish a Firm Order date based upon the date BellSouth is in receipt of SUPRA's BFFO. BellSouth will acknowledge the receipt of SUPRA's BFFO within seven (7) days of receipt, so that SUPRA will have positive confirmation that its BFFO has been received. BellSouth's response to a BFFO will include a Firm Order Confirmation, which contains the firm order date. No revisions may be made to a BFFO.

7 Construction and Provisioning

7.1 Construction and Provisioning Intervals

7.1.1 In Florida and Tennessee, BellSouth will complete construction of physical Collocation Space as soon as possible within a maximum of ninety (90) days from receipt of a BFFO or as agreed to by the Parties. For virtual Collocation Space, BellSouth will complete construction as soon as possible within a maximum of sixty (60) days from receipt of a BFFO or as agreed to by the Parties. For Alterations requested to Collocation Space after the initial space has been completed, BellSouth will complete construction for Collocation Space as soon as possible within a maximum of forty-five (45) days from receipt of a BFFO or as agreed to by the Parties, as long as no additional space has been requested by SUPRA. If additional space has been requested by SUPRA, BellSouth will complete construction for the requested Collocation Space as soon as possible within a maximum of ninety (90) days from receipt of a BFFO for physical Collocation Space and forty five (45) days from receipt of a BFFO for virtual Collocation Space. If BellSouth does not believe that construction will be

Version: 4Q05 Standard ICA

completed within the relevant provisioning interval and BellSouth and SUPRA cannot agree upon a completion date, within forty-five (45) days of receipt of the BFFO for an initial request, or within thirty (30) days of receipt of the BFFO for an Alteration, BellSouth may seek an extension from the Commission.

- 7.1.2 In Alabama, Georgia, Kentucky, Louisiana, Mississippi, North Carolina and South Carolina, BellSouth will complete construction for caged physical Collocation Space under ordinary conditions as soon as possible within a maximum of ninety (90) days from receipt of a BFFO or as agreed to by the Parties. BellSouth will complete construction for cageless physical Collocation Space under ordinary conditions as soon as possible within a maximum of sixty (60) days from receipt of a BFFO and ninety (90) days from receipt of a BFFO for extraordinary conditions, or as agreed to by the Parties. Ordinary conditions are defined as space available with only minor changes required to BellSouth's support systems. (Examples include, but are not limited to: minor modifications to HVAC, cabling and BellSouth's power plant.) Extraordinary conditions include, but may not be limited to: major BellSouth equipment rearrangements or additions; power plant additions or upgrades; major mechanical additions or upgrades; major upgrades for ADA compliance; environmental hazards or hazardous materials abatement; and arrangements for which equipment shipping intervals are extraordinary in length. The Parties may mutually agree to renegotiate an alternative provisioning interval for the Collocation Space requested or BellSouth may seek a waiver from the ordered interval, as set forth above, from the appropriate Commission, if BellSouth does not believe that construction will be completed within the relevant provisioning interval.
- 7.1.3 Records Only Change. When SUPRA adds equipment, that was originally included on SUPRA's Initial Application or a Subsequent Application, and the installation of this equipment requires no additional space preparation work or cable terminations on the part of BellSouth, then BellSouth will impose no additional charges or intervals.
- 7.1.4 For Central Offices in the states of Alabama, Georgia, Kentucky, Louisiana, Mississippi, North Carolina, and South Carolina, BellSouth will provide the reduced intervals outlined below to SUPRA, when SUPRA requests an Alteration specifically identified in Sections 7.1.4.1 through 7.1.4.9 below as an "Augment". Except as otherwise set forth in Section 7.1.4.10 below, such Augment will require a Subsequent Application and will result in the assessment of the appropriate application fee associated with the type of Augment requested by SUPRA. BellSouth will assess the appropriate nonrecurring application fee set forth in Exhibit B on the date that it provides an Application Response to SUPRA.
- 7.1.4.1 Simple Augments will be completed within twenty (20) days after receipt of the BFFO for an:

- Extension of Existing AC Circuit Capacity within Arrangement where Sufficient Circuit Capacity is Available
- Fuse Change and/or Increase or Decrease -48 Volt (-48V) DC Power
- 7.1.4.2 Minor Augments will be completed within forty-five (45) days after receipt of the BFFO for:
 - 168 DS1 Terminations at the BellSouth Demarcation Frame (Databasing Only; Panels, Relay Racks and Overhead Racking Exist)
 - 96 DS3 Terminations at the BellSouth Demarcation Frame (Databasing Only; Panels, Relay Racks and Overhead Racking Exist)
 - 99 Fiber terminations at the BellSouth Demarcation Frame (Databasing Only; Panels, Relay Racks and Overhead Racking Exist)
 - Maximum of 2000 Service Ready DS0 Terminations at the BellSouth Demarcation Frame (Databasing Only; Panels, Relay Racks and Overhead Racking Exist)
- 7.1.4.3 Intermediate Augments will be completed within sixty (60) days after receipt of the BFFO for:
 - 168 DS1s (Databasing and Installation of Termination Panels, Relay Racks or Additional Structure, as Required)
 - 96 DS3s (Databasing and Installation of Termination Panels, Relay Racks or Additional Structure, as Required)
 - 99 Fiber Terminations (Databasing and Installation of Termination Panels, Relay Racks or Additional Structure, as Required)
 - 2000 DS0s (Databasing and Installation of Termination Panels, Relay Racks or Additional Structure, as Required)
 - Installation of Cable Racking or Other Support Structure, as Required, to Support CCXCs (Adequate Floor or Ceiling Structural Capacity Exists and Support/Protection structure for Fiber Patch Cord is Excluded)

- 7.1.4.4 Major Augments of physical Collocation Space will be completed within ninety (90) days after BFFO. All requests for additional Physical Collocation Space (caged or cageless) are included in this category.
- 7.1.4.5 Major Augments of virtual Collocation Space will be completed within seventy-five (75) days after BFFO. This category includes all requests for additional virtual Collocation Space.
- 7.1.4.6 If SUPRA submits an Augment that includes two (2) Augment items from the same category in either Sections 7.1.4.1, 7.1.4.2 or 7.1.4.3 above, the provisioning interval associated with the next highest Augment category will apply (e.g., if two (2) items from the Minor Augment category are requested on the same request, then an interval of sixty (60) days from the receipt of the BFFO would apply, which is the interval associated with the Intermediate Augment category).
- 7.1.4.7 If SUPRA submits an Augment that includes three (3) Augment items from the same category in either Sections 7.1.4.1, 7.1.4.2, or 7.1.4.3 above, the Major Augment interval of ninety (90) days from the receipt of the BFFO would apply (e.g., if three (3) items from the Simple Augment category are requested on the same request for a physical Collocation arrangement, then an interval of ninety (90) days from the receipt of the BFFO would apply, which is the Major physical Augment interval; likewise if three (3) items from the Simple Augment category are requested on the same request for a virtual Collocation arrangement, then an interval of seventy-five (75) days from the receipt of the BFFO would apply, which is the Major virtual Augment interval).
- 7.1.4.8 If SUPRA submits an Augment that includes one (1) Augment item from two (2) separate categories in Sections 7.1.4.1, 7.1.4.2 and 7.1.4.3 above, the Augment interval associated with the highest Augment category will apply (e.g., if an item from the Minor Augment category and an item from the Intermediate Augment category are requested on the same request, then an interval of sixty (60) days from the receipt of the BFFO would apply, which is the interval associated with the Intermediate Augment category).
- All Augments not expressly included in the Simple, Minor, Intermediate or Major Augment categories, as outlined above, will be placed into the appropriate category as negotiated by SUPRA and BellSouth. If SUPRA and BellSouth are unable to determine the appropriate category through negotiation, then the appropriate Major Augment category, identified in Sections 7.1.4.4 and Section 7.1.4.5 above, would apply based on whether the Augment is for SUPRA's physical or virtual Collocation Space.
- 7.1.4.10 Individual application fees associated with Simple, Minor and Intermediate Augments are contained in Exhibit B. If SUPRA requests multiple items from different Augment categories, BellSouth will bill SUPRA the Augment

Version: 4005 Standard ICA

application fee, as identified in Exhibit B, associated with the higher Augment category only. The appropriate application fee will be assessed to SUPRA at the time BellSouth provides SUPRA with the Application Response. SUPRA will be assessed a Subsequent Application Fee for all Major Augments (Major Augments are defined above in Sections 7.1.4.4 and 7.1.4.5 above for physical and virtual Collocation Space, respectively). The Subsequent Application Fee is also reflected in Exhibit B.

- Joint Planning. Unless otherwise agreed to by the Parties, a joint planning meeting or other method of joint planning between BellSouth and SUPRA will commence within a maximum of twenty (20) days from BellSouth's receipt of a BFFO. At such meeting, the Parties will agree to the preliminary design of the Collocation Space and the equipment configuration requirements, as reflected in the application and affirmed in the BFFO.
- 7.3 <u>Permits.</u> Each Party, its agent(s) or BellSouth Certified Supplier(s) will diligently pursue filing for the permits required for the scope of work to be performed by that Party, its agent(s) or BellSouth Certified Supplier(s) within ten (10) days of the completion of the finalized construction design and specifications.
- 7.4 <u>Central Office Circuit Facility Assignments</u>
- 7.4.1 Unless otherwise specified, BellSouth will provide Circuit Facility Assignments (CFAs) to SUPRA prior to the applicable provisioning interval set forth herein (Provisioning Interval) for those BellSouth Premises in which SUPRA has physical Collocation Space with no POT bay or with a grandfathered POT bay provided by BellSouth. BellSouth cannot provide CFAs to SUPRA prior to the Provisioning Interval for those BellSouth Premises in which SUPRA has physical Collocation Space with a POT bay provided by SUPRA or virtual Collocation Space, until SUPRA has provided BellSouth with the following information:
- 7.4.1.1 For physical Central Office Collocation Space with a SUPRA-provided POT bay, SUPRA shall provide BellSouth with a complete layout of the POT panels on an Equipment Inventory Update (EIU) form that shows the locations, speeds, etc.; or
- 7.4.1.2 For virtual Central Office Collocation Space, SUPRA shall provide BellSouth with a complete layout of SUPRA's equipment on an EIU form, that includes the locations of the low speed ports and the specific frame terminations to which the equipment will be wired by SUPRA's BellSouth Certified Supplier.
- 7.4.2 BellSouth cannot begin work on the CFAs until the complete and accurate EIU form has been received from SUPRA. If the EIU form is provided within ten (10) days prior to the ending date of the Provisioning Interval, then the CFAs will be made available by the ending date of the Provisioning Interval. If the EIU form is not received ten (10) days prior to the ending date of the Provisioning Interval, then the CFAs will be provided within ten (10) days of BellSouth's receipt of the EIU form.

Version: 4Q05 Standard ICA

- 7.4.3 BellSouth will bill SUPRA a nonrecurring charge, as set forth in Exhibit B, each time SUPRA requests a resend of its original CFA information for any reason other than a BellSouth error in the CFAs initially provided to SUPRA.
- 7.5 <u>Use of BellSouth Certified Supplier.</u> SUPRA shall select a supplier which has been approved as a BellSouth Certified Supplier to perform all engineering and installation work. SUPRA, if a BellSouth Certified Supplier or SUPRA's BellSouth Certified Supplier must follow and comply with all of BellSouth's specifications and the following BellSouth Technical Requirements: TR 73503, TR 73519, TR 73572 and TR 73564. Unless the BellSouth Certified Supplier has met the requirements for all of the required work activities, SUPRA must use a different BellSouth Certified Supplier for the work activities associated with transmission equipment, switching equipment and power equipment. BellSouth shall provide SUPRA with a list of BellSouth Certified Suppliers, upon request. SUPRA, if a BellSouth Certified Supplier, or SUPRA's BellSouth Certified Supplier(s) shall be responsible for installing SUPRA's equipment and associated components, extending power cabling to the BellSouth power distribution frame. performing operational tests after installation is complete, and notifying BellSouth's equipment engineers and SUPRA upon successful completion of the installation and any associated work. When a BellSouth Certified Supplier is used by SUPRA, the BellSouth Certified Supplier shall bill SUPRA directly for all work performed for SUPRA pursuant to this Attachment. BellSouth shall have no liability for nor responsibility to pay, such charges imposed by SUPRA's BellSouth Certified Supplier. BellSouth shall make available its supplier certification program to SUPRA or any supplier proposed by SUPRA and will not unreasonably withhold certification. All work performed by or for SUPRA shall conform to generally accepted industry standards.
- Alarms and Monitoring. BellSouth shall place environmental alarms in the BellSouth Premises for the protection of BellSouth equipment and facilities. SUPRA shall be responsible for the placement, monitoring and removal of environmental and equipment alarms used to service SUPRA's Collocation Space. Upon request, BellSouth will provide SUPRA with an applicable BellSouth tariffed service(s) to facilitate remote monitoring of collocated equipment by SUPRA. Both Parties shall use best efforts to notify the other of any verified environmental condition (e.g., temperature extremes or excess humidity) known to that Party.
- 7.7 <u>Virtual to Physical Relocation.</u> In the event physical Collocation Space was previously denied at a BellSouth Central Office due to technical reasons or space limitations and physical Collocation Space has subsequently become available, SUPRA may relocate its existing virtual Collocation arrangement(s) to a physical Collocation arrangement(s) and pay the appropriate fees associated with the rearrangement or reconfiguration of the services being terminated into the virtual Collocation arrangement, as set forth in Exhibit B. If BellSouth knows when additional physical Collocation Space may become available at the BellSouth

Version: 4Q05 Standard ICA

Central Office requested by SUPRA, such information will be provided to SUPRA in BellSouth's written denial of physical Collocation Space. SUPRA must arrange with a BellSouth Certified Supplier for the relocation of equipment from a virtual Collocation Space to a physical Collocation Space and will bear the cost of such relocation, including the costs associated with moving the services from the virtual Collocation Space to the new physical Collocation Space.

- 7.7.1 In Alabama, BellSouth will complete a relocation of a virtual collocation arrangement to a cageless physical collocation arrangement within sixty (60) days from BellSouth's receipt of a BFFO and from a virtual collocation arrangement to a caged physical collocation arrangement within ninety (90) days from BellSouth's receipt of a BFFO.
- 7.8 <u>Virtual to Physical Conversion (In-Place)</u>
- Virtual collocation arrangements in Central Offices may be converted to "in-place" physical caged collocation arrangements if the potential conversion meets all of the following criteria: (1) there is no change in the amount of equipment or the configuration of the equipment that was in the virtual Collocation Space; (2) the conversion of the virtual collocation arrangement will not cause the equipment or the results of that conversion to be located in a space that BellSouth has reserved for its own future needs; and (3) any changes to the arrangement can be accommodated by existing power, HVAC, and other requirements. Unless otherwise specified herein, BellSouth will complete virtual to physical Collocation Space conversions (in-place) within sixty (60) days from receipt of the BFFO. BellSouth will bill SUPRA an Administrative Only Application Fee, as set forth in Exhibit B, on the date BellSouth provides an Application Response to SUPRA.
- 7.8.2 In Alabama and Tennessee, BellSouth will complete virtual to physical conversions (in place) within thirty (30) days from receipt of the BFFO as long as the conversion meets all of the criteria specified in Section 7.8.1 above.
- Cancellation. Unless otherwise specified in this Attachment, if at any time prior to Space Acceptance, SUPRA cancels its order for Collocation Space (Cancellation), BellSouth will bill the applicable nonrecurring charge(s) for any and all work processes for which work has begun or been completed. In Florida, if SUPRA cancels its order for Collocation Space at any time prior to the Space Ready Date, no cancellation fee shall be assessed by BellSouth; however, SUPRA will be responsible for reimbursing BellSouth for any costs specifically incurred by BellSouth on behalf of SUPRA up to the date that the written notice of cancellation was received by BellSouth. In Georgia, if SUPRA cancels its order for Collocation Space at any time prior to space acceptance, BellSouth will bill SUPRA for all costs incurred prior to the date of Cancellation and for any costs incurred as a direct result of the Cancellation, not to exceed the total amount that would have been due had the Firm Order not been canceled.

Version: 4Q05 Standard ICA

- 7.10 <u>Licenses.</u> SUPRA, at its own expense, will be solely responsible for obtaining from governmental authorities, and any other appropriate agency, entity, or person, all rights, privileges, permits, licenses and certificates necessary or required to operate as a provider of telecommunications services to the public or to build-out, equip and/or occupy Collocation Space in a BellSouth Premises.
- 7.11 <u>Environmental Compliance.</u> The Parties agree to utilize and adhere to the Environmental Hazard Guidelines identified in Exhibit A attached hereto.

8 Rates and Charges

- 8.1 <u>Rates.</u> SUPRA agrees to pay the rates and charges identified in Exhibit B attached hereto.
- 8.1.1 In Tennessee, if SUPRA elects the TRA rates as set forth in Exhibit C, the additional language also set forth in Exhibit C for Application Fee, Space Preparation, Floor Space and Caged Collocation Power Usage metering, will be effective in conjunction with the remaining terms and conditions of this Attachment.
- 8.1.2 Should SUPRA elect to transition to the TRA Option after the execution of this Agreement, SUPRA shall notify BellSouth in writing sixty (60) days prior to the implementation of this election.
- 8.2 <u>Application Fees.</u> BellSouth shall assess any nonrecurring application fees within thirty (30) days of the date that BellSouth provides an Application Response to SUPRA or on SUPRA's next scheduled monthly billing statement.

8.3 Recurring Charges

- If SUPRA has met the applicable fifteen (15) day acceptance walk through interval specified in Section 4.2 above, billing for recurring charges will begin upon the Space Acceptance Date. In the event SUPRA fails to complete an acceptance walk through within the applicable fifteen (15) day interval, billing for recurring charges will commence on the Space Ready Date. If SUPRA occupies the space prior to the Space Ready Date, the date SUPRA occupies the space is deemed the Space Acceptance Date and billing for recurring charges will begin on that date. The billing for all applicable monthly recurring charges will begin in SUPRA's next billing cycle and will include any prorated charges for the period from SUPRA's Space Acceptance Date or Space Ready Date, whichever is appropriate pursuant to Section 4.2 above, to the date the bill is issued by BellSouth.
- Unless otherwise stated in Section 8.6 below, monthly recurring charges for -48V DC power will be assessed per fused ampere (amp), per month, based upon the total number of fused amps of power capacity requested by SUPRA on SUPRA's Initial Collocation Application and all Subsequent Collocation Applications, which may either increase or decrease the originally requested, and any

Version: 4Q05 Standard ICA

subsequently augmented, number of fused amps of power capacity requested, consistent with Commission orders.

- BellSouth shall have the right to inspect and inventory any DC power fuse 8.3.3 installations at a BellSouth BDFB or DC power circuit installations at BellSouth's main power board for any SUPRA collocation arrangement, to verify that the total number of fused amps of power capacity installed by SUPRA's BellSouth Certified Supplier matches the number of fused amps of DC power capacity requested by SUPRA on SUPRA's Initial Application and all Subsequent Applications. If BellSouth determines that SUPRA's BellSouth Certified Supplier has installed more DC capacity than SUPRA requested on its Initial Application and all Subsequent Applications, BellSouth shall notify SUPRA in writing of such discrepancy and shall assess SUPRA for the additional DC power fuse/circuit capacity from the Space Acceptance Date or Space Ready Date, whichever is applicable pursuant to Section 8.3.1 above, for the most recent Initial Application or Subsequent Application, submitted for such collocation arrangement. BellSouth shall also revise SUPRA's recurring DC power charges, on a going-forward basis, to reflect the higher number of fused amps of power capacity available for the collocation arrangement.
- Nonrecurring Charges. Unless specified otherwise herein, BellSouth shall assess nonrecurring charges, including all application fees, within thirty (30) days of the date that BellSouth provides an Application Response to SUPRA or on SUPRA's next scheduled monthly billing statement, if SUPRA's current month's billing cycle has already closed. Nonrecurring charges associated with the processing of the Firm Order for collocation space preparation (Firm Order Processing Fee) shall be billed by BellSouth within thirty (30) days of BellSouth's confirmation of SUPRA's BFFO or on SUPRA's next scheduled monthly billing statement.
- Central Office Space Preparation. Space preparation fees consist of a 8.5 nonrecurring charge for Firm Order Processing and monthly recurring charges for Central Office Modifications and Common Systems Modifications. For all states except Florida, SUPRA shall remit the payment of the nonrecurring Firm Order Processing Fee coincident with the submission of SUPRA's BFFO. In Florida, the nonrecurring Firm Order Processing Fee will be billed by BellSouth, pursuant to Section 8.4 above. The monthly recurring charge for Central Office Modifications will be assessed per arrangement, per square foot, for both caged and cageless physical Collocation Space. The monthly recurring charge for Common Systems Modifications will be assessed per arrangement, per square foot for cageless physical Collocation Space and on a per cage basis for caged physical Collocation Space. These charges recover the costs associated with preparing the Collocation Space, which includes, but is not limited to, the following items: a survey, engineering of the Collocation Space, and design and modification costs for network, building and support systems.
- 8.6 <u>Central Office Floor Space</u>. The Floor Space Charge includes reasonable charges for lighting, HVAC, and other allocated expenses associated with maintenance of

Version: 4Q05 Standard ICA

the BellSouth Premises; however, this charge does not include any expenses associated with AC or DC power supplied to SUPRA's Collocation Space for the operation of SUPRA's equipment. For caged physical Collocation Space, SUPRA shall pay floor space charges based upon the number of square feet enclosed. The minimum size for caged Collocation Space is fifty (50) square feet. Additional caged Collocation Space may be requested in increments of fifty (50) square feet. For cageless Collocation Space, SUPRA shall pay floor space charges based upon the following floor space calculation: [(depth of the equipment lineup in which the rack is placed) + (0.5 x maintenance aisle depth) +(0.5 x wiring aisle depth)] x (width of rack and spacers). For purposes of this calculation, the depth of the equipment lineup shall consider the footprint of equipment racks plus any equipment overhang. BellSouth will assign cageless Collocation Space in conventional equipment rack lineups where feasible. In the event SUPRA's collocated equipment requires special cable racking, an isolated ground plane, or any other considerations and treatment which prevents placement within conventional equipment rack lineups, SUPRA shall be required to request an amount of floor space sufficient to accommodate the total equipment arrangement.

8.7 Remote Site Bay Space. In a Remote Site, the bay space charge recovers the costs associated with air conditioning, ventilation and other allocated expenses for the maintenance of the Remote Site Location, and includes the amperage necessary to power SUPRA's equipment. SUPRA shall remit bay space charges based upon the number of bays requested. BellSouth will assign Remote Site Collocation Space in conventional Remote Site bay lineups where feasible.

8.8 Power

8.8.1 In a Central Office BellSouth shall make available -48V DC power for SUPRA's Collocation Space at a BellSouth BDFB. When obtaining DC power from a BellSouth BDFB, SUPRA's fuses and power cables (for the A & B feeds) must be engineered (sized), and installed by SUPRA's BellSouth Certified Supplier, in accordance with the number of fused amps of DC power requested by SUPRA on SUPRA's Initial Application and any Subsequent Applications. SUPRA is also responsible for contracting with a BellSouth Certified Supplier to run the power distribution feeder cable from the BellSouth BDFB to the equipment in SUPRA's Collocation Space. The BellSouth Certified Supplier contracted by SUPRA must provide BellSouth with a copy of the engineering power specifications prior to the day on which SUPRA's equipment becomes operational (hereinafter "Commencement Date"). BellSouth will provide the common power feeder cable support structure between the BellSouth BDFB and SUPRA's Collocation Space. SUPRA shall contract with a BellSouth Certified Supplier who shall be responsible for performing those power provisioning activities required to enable SUPRA's equipment to become operational, which may include, but are not limited to, the installation, removal or replacement of the following: dedicated power cable support structure within SUPRA's Collocation Space, power cable

Version: 4Q05 Standard ICA

feeds and terminations of the power cabling. SUPRA and SUPRA's BellSouth Certified Supplier shall comply with all applicable NEC, BellSouth TR 73503, Telcordia and ANSI Standards that address power cabling, installation and maintenance.

- 8.8.1.1 At a Remote Site, BellSouth shall make available -48V DC power for SUPRA's Remote Collocation Space at a BDFB within the Remote Site Location. The charge for power shall be assessed as part of the recurring charge for bay space, as referenced in Section 8.7 above. If the power requirements for SUPRA's equipment exceed the capacity available, then such additional power requirements shall be assessed on an individual case basis.
- In Florida Central Offices only, subject to technical feasibility, commercial availability and safety limitations, BellSouth will permit SUPRA to request DC power in five (5) amp increments from five (5) amps up to one hundred (100) amps from the BellSouth BDFB. However, in accordance with industry standard fuse sizing, SUPRA may request that BellSouth provision DC power of seventy (70) amps or greater directly from BellSouth's main power board. The industry standard fuse size (which is a circuit breaker on the main power board) available at a BellSouth main power board in all BellSouth Premises is a two hundred twenty-five (225) amp circuit breaker.
- 8.8.3 BellSouth will revise SUPRA's Central Office recurring power charges, in accordance with Section 8.3 above, to reflect a power upgrade when SUPRA submits a Subsequent Application requesting an increase in the number of fused amps it is currently receiving from BellSouth for its Collocation Space. If SUPRA's existing fuses and power cables (for the A&B power feed) are not sufficient to support the additional number of fused amps requested, SUPRA's BellSouth Certified Supplier shall perform whatever activities are necessary, which may include the installation of new/additional fuses or power cables, to comply with the appropriate NEC, BellSouth TR 73503, Telcordia and ANSI Standards, as well as the requirements noted in Sections 8.7 and 8.7.1 above. SUPRA's BellSouth Certified Supplier shall provide notification to BellSouth when these activities have been completed.
- 8.8.4 BellSouth will revise SUPRA's Central Office recurring power charges, in accordance with Section 8.3 above, to reflect a power reduction upon BellSouth's receipt of the Power Reduction Form from SUPRA, certifying the completion of the power reduction work, including the removal of any associated power cabling by SUPRA's BellSouth Certified Supplier. Notwithstanding the foregoing, if SUPRA's BellSouth Certified Supplier has not removed or, at BellSouth's discretion, cut the power cabling within thirty (30) days, the power reduction will not become effective until the cabling is removed or, at BellSouth's discretion, cut by SUPRA's BellSouth Certified Supplier and SUPRA shall pay for the amount of power that had been requested prior to the power reduction request for the period up to the date the power cabling is actually removed.

- 8.8.5 If SUPRA requests an increase or a reduction in the amount of power that BellSouth is currently providing in a Central Office, SUPRA must submit a Subsequent Application. In all states other than Florida and Tennessee if no modification to the Collocation Space is requested other than the increase or reduction in power, the Simple Augment fee will apply. In Florida and Tennessee the Power Reconfiguration Only Application Fee as set forth in Exhibit B will apply. If modifications are requested in addition to the increase or reduction of power, the Subsequent Application Fee will apply. BellSouth will bill this nonrecurring fee on the date that BellSouth provides an Application Response to SUPRA's Subsequent Application.
- 8.8.5.1 In Central Offices in Alabama and Louisiana, if SUPRA has existing power configurations currently served from the BellSouth main power board and requests that its power be reconfigured to connect to a BellSouth BDFB, in a specific BellSouth Premises, SUPRA must submit a Subsequent Application to BellSouth. BellSouth will provide a response to such application within seven (7) days and no Simple Augment Application Fee will be assessed by BellSouth for this one time only power reconfiguration to a BellSouth BDFB. For any power reconfigurations thereafter, SUPRA will submit a Subsequent Application and the appropriate Simple Augment Application Fee will apply.
- 8.8.6 If SUPRA elects to install its own DC Power Plant, BellSouth shall provide AC power to feed SUPRA's DC Power Plant. Charges for AC power will be assessed on a per breaker ampere, per month basis, pursuant to the rates specified in Exhibit B. The AC power rates include recovery for the provision of commercial and standby AC power. When obtaining power from a BellSouth service panel, protection devices and power cables must be engineered (sized) and installed by SUPRA's BellSouth Certified Supplier, with the exception that BellSouth shall engineer and install protection devices and power cables for Adjacent Collocation. SUPRA's BellSouth Certified Supplier must provide a copy of the engineering power specifications prior to the Commencement Date. AC power voltage and phase ratings shall be determined on a per location basis. At SUPRA's option, SUPRA may arrange for AC power in an adjacent collocation arrangement from a retail provider of electrical power.
- 8.8.7 SUPRA shall contract with a BellSouth Certified Supplier to perform the installation and removal of dedicated power cable support structure within SUPRA's arrangement and terminations of cable within the Collocation Space.
- 8.8.8 <u>Fused Amp Billing.</u> In all states, except as otherwise set forth in this Agreement, BellSouth shall make available -48V DC power on a per fused amp, per month basis, pursuant to the following:

For power provisioned from a BDFB. The number of fused amps requested by SUPRA on its collocation application for power that is being provisioned from a BellSouth BDFB will be multiplied by the DC power

fused amp rate set forth in Exhibit B. A minimum of ten (10) fused amps is required.

For existing power configurations that are provisioned from BellSouth's main power board. The number of fused amps made available at the main power board, in increments of two hundred and twenty-five (225) amps/main power board circuit, will be multiplied by the DC power fused amp rate set forth in Exhibit B.

8.8.9 Florida Power Usage Option

In Central Offices in Florida only, SUPRA may request that -48 DC power 8.8.9.1 provisioned by BellSouth to SUPRA's Collocation Space be assessed per amp, per month based upon amps used, pursuant to the rates set forth in Exhibit B. Monthly recurring power charges will be assessed on the Space Acceptance Date or Space Ready Date, whichever is appropriate, pursuant to Section 8.3 above. If SUPRA desires to convert existing physical collocation arrangements to the Florida Power Usage Option (hereinafter "FL Option"), then the monthly recurring power charges that are applicable to the FL Option, contained in Exhibit B, will be assessed on the Space Ready Date associated with the Subsequent Application submitted by SUPRA to convert an existing collocation arrangement to the FL Option. The monthly recurring charges for DC power, under the FL Option, shall be calculated and applied based on the amount of power SUPRA requests that it be allowed to draw at a given time to a specific physical collocation arrangement in a particular BellSouth Premises on SUPRA's Initial Application or Subsequent Application. BellSouth shall allow SUPRA at SUPRA's option, to order a power feed that is capable of delivering a higher DC power level but to fuse this power feed so as to allow a power level less than the feed's maximum to be drawn by SUPRA. BellSouth is not required to build its central office power infrastructure to meet SUPRA's forecasted DC power demand. SUPRA must specify on its Initial or Subsequent Application the power level it wishes to be able to draw from BellSouth's power plant for each existing collocation arrangement SUPRA converts to the FL Option or for any new collocation arrangements SUPRA establishes under the FL Option.

8.8.9.2 BellSouth, at any time and at its own expense, shall have the right to verify the accuracy of SUPRA's power usage under the FL Option for a specific collocation arrangement in a particular BellSouth Premises, based on a meter reading(s) taken by BellSouth of the amount of power being consumed by SUPRA's collocation arrangement. BellSouth may perform its own meter reading(s) via any method it chooses, such as, but not limited to, a clamp-on ammeter. If the meter reading(s) varies by more than ten percent (10%) or five (5) amps from the power usage that has been requested by SUPRA for the collocation arrangement, under the FL Option, the Parties agree to work cooperatively to reconcile such discrepancy and establish the appropriate usage figure in a reasonable and expeditious manner. If the Parties substantiate BellSouth's reading, then BellSouth shall adjust SUPRA's billing to reflect BellSouth's power reading beginning with the first day of the

Version: 4Q05 Standard ICA

month immediately following the date of the last metered reading taken by BellSouth.

- BellSouth shall assess SUPRA a monthly recurring charge for DC power under 8.8.9.3 the FL Option, as set forth in Exhibit B. SUPRA shall notify BellSouth of any change in its DC power usage by submitting a Subsequent Application, which reflects the new DC power level desired by SUPRA. The requested change in DC power usage will be reflected in SUPRA's next scheduled monthly billing cycle.
- Tennessee Caged Collocation Power Usage Metering Option. In Central Offices 8.8.10 in Tennessee only, SUPRA may request that DC power provisioned by BellSouth to SUPRA's caged Collocation Space be assessed pursuant to the orders entered by the Tennessee Regulatory Authority in Dockets 97-01262, 99-00430, and 00-00544 for Collocation for Tennessee. By electing the TRA Option, SUPRA accepts the TRA rates, terms and conditions of Exhibit C in their entirety in conjunction with the other terms and conditions of Attachment 4.
- In Alabama and Louisiana, SUPRA has the option to purchase power directly 8.8.11 from an electric utility company. Under such option, SUPRA is responsible for contracting with the electric utility company for its own power feed and meter and is financially responsible for purchasing all equipment necessary to accomplish the arrangement, including inverters, batteries, power boards, bus bars, BDFBs, backup power supplies and cabling. The actual work to install this arrangement must be performed by a BellSouth Certified Supplier hired by SUPRA. SUPRA's BellSouth Certified Supplier must comply with all applicable safety codes, including the NEC and National Electric Safety Code (NESC) standards, in the installation of this power arrangement. If SUPRA currently has power supplied by BellSouth, SUPRA may request to change its Collocation Space to obtain power from an electric utility company by submitting a Subsequent Application. BellSouth will waive the application fee for this Subsequent Application if no other changes are requested therein. Any floor space, cable racking, etc., utilized by SUPRA in provisioning said power will be billed by BellSouth on an ICB basis.
- In South Carolina, SUPRA has the option to purchase power directly from an 8.8.12 electric utility company where technically feasible and where space is available in a requested BellSouth Premises. Under such option, SUPRA is responsible for contracting with the electric utility company for its own power feed and meter, and is financially responsible for purchasing all equipment necessary to accomplish the conversion of the commercial AC power to DC power, including inverters, batteries, power boards, bus bars, BDFBs, backup power supplies and power cabling. The actual work to install this arrangement must be performed by a BellSouth Certified Supplier hired by SUPRA. SUPRA's BellSouth Certified Supplier must comply with all applicable national, regional, state and local safety, electrical, fire and building codes, including the NESC standards, in the installing of this power arrangement, just as BellSouth is required to comply with these codes. SUPRA must submit an application to BellSouth for the appropriate

Version: 4005 Standard ICA

amount of Collocation Space that SUPRA requires in order to install this type of power arrangement. BellSouth will evaluate the request and determine if the appropriate amount of space is available within the BellSouth Premises for the installation of SUPRA's power equipment and facilities. This type of power arrangement must be located in an appropriate area in the BellSouth Premises that has been properly conditioned for the installation of power equipment and conforms to the applicable national, regional, state and local safety, electrical, fire and building codes. BellSouth shall waive the application fee or any other nonrecurring charge that would otherwise be due from a CLEC that decides to reconfigure an existing collocation power arrangement so as to purchase power directly from an electric utility company as provided herein. SUPRA shall be responsible for the recurring charges associated with the additional space needed in the BellSouth Premises for this type of power arrangement, including space required to place associated power-related equipment and facilities (i.e., batteries, generator, fuse panel, power meter, etc.). If there is no space available for this type of power arrangement in the requested BellSouth Premises, BellSouth may seek a waiver of these requirements from the Commission for the BellSouth Premises requested. SUPRA would have the option to order its power needs directly from BellSouth.

- 8.9 <u>Central Office Cable Installation.</u> Cable Installation fees will be assessed on a per entrance cable basis. This nonrecurring charge will be billed by BellSouth upon receipt of SUPRA's BFFO. Charges for cable racking, cable support structure and entrance fiber structure are recurring fees and will also be assessed according to the rates set forth in Exhibit B.
- 8.10 Central Office Cable Records. Cable Records charges apply for work activities required to build or remove existing cable records assigned to SUPRA in BellSouth's database systems. The VG/DS0 per cable record charge is for a maximum of thirty-six hundred (3,600) records per request. The fiber cable record charge is for a maximum of ninety-nine (99) records per request. Cable Record fees will be assessed as a nonrecurring charge, upon receipt of SUPRA's BFFO, in all BellSouth states, except Louisiana. In Louisiana, Cable Record fees will be assessed on a monthly recurring charge basis, upon receipt of SUPRA's BFFO. All charges will be assessed the rates set forth in Exhibit B.
- 8.11 Security Escort. After SUPRA has used its one (1) accompanied site visit, pursuant to Section 5.12.1 above, and prior to SUPRA's completion of the BellSouth Security Training requirements, contained in Section 12 below, a security escort will be required when SUPRA's employees, approved agent, supplier, or Guest(s) desire access to the entrance manhole or a BellSouth Premises. The rates for security escort service are assessed pursuant to the fee schedule contained in Exhibit B, beginning with the scheduled escort time agreed to by the Parties. BellSouth will wait for one-half (1/2) hour after the scheduled escort time to provide such requested escort service and SUPRA shall pay for

Version: 4Q05 Standard ICA

- such half-hour charges in the event SUPRA's employees, approved agent, supplier or Guest(s) fails to show up for the scheduled escort appointment.
- 8.12 Other. If no collocation rate element and associated rate is identified in Exhibit B, the Parties, upon request by either Party, will negotiate the rate for the specific collocation service or function identified in this Attachment.

9 Insurance

- 9.1 SUPRA shall, at its sole cost and expense, procure, maintain, and keep in force insurance as specified in this Section and underwritten by insurance companies licensed to do business in the states applicable under this Agreement and having a Best's Insurance Rating of A-.
- 9.2 SUPRA shall maintain the following specific coverage:
- 9.2.1 Commercial General Liability coverage in the amount of ten million dollars (\$10,000,000) or a combination of Commercial General Liability and Excess/Umbrella coverage totaling not less than ten million dollars (\$10,000,000). BellSouth shall be named as an Additional Insured on the Commercial General Liability policy as specified herein.
- 9.2.2 Statutory Workers Compensation coverage and Employers Liability coverage in the amount of one hundred thousand dollars (\$100,000) each accident, one hundred thousand dollars (\$100,000) each employee by disease, and five hundred thousand dollars (\$500,000) policy limit by disease.
- 9.2.3 All Risk Property coverage on a full replacement cost basis insuring all of SUPRA's real and personal property situated on or within a BellSouth Premises.
- 9.2.4 SUPRA may elect to purchase business interruption and contingent business interruption insurance, having been advised that BellSouth assumes no liability for loss of profit or revenues should an interruption of service occur.
- 9.3 The limits set forth in Section 9.2 above may be increased by BellSouth from time to time during the term of this Agreement, upon thirty (30) days notice to SUPRA, to at least such minimum limits as shall then be customary with respect to comparable occupancy of BellSouth structures.
- All policies purchased by SUPRA shall be deemed to be primary and not contributing to or in excess of any similar coverage purchased by BellSouth. All insurance must be in effect on or before the date equipment is delivered to BellSouth's Premises and shall remain in effect for the term of this Agreement or until all of SUPRA's property has been removed from BellSouth's Premises, whichever period is longer. If SUPRA fails to maintain required coverage, BellSouth may pay the premiums thereon and seek reimbursement of same from SUPRA.
- 9.5 SUPRA shall submit certificates of insurance reflecting the coverage required pursuant to this Section within a minimum of ten (10) business days prior to the

Version: 4Q05 Standard ICA

commencement of any work in the Collocation Space. Failure to meet this interval may result in construction and equipment installation delays. SUPRA shall arrange for BellSouth to receive thirty (30) business days' advance notice of cancellation or non-renewal from SUPRA's insurance company. SUPRA shall forward a certificate of insurance and notice of cancellation/non-renewal to BellSouth at the following address:

BellSouth Telecommunications, Inc. Attn: Rick Management Office – Finance 17F54 BellSouth Center 675 W. Peachtree Street Atlanta, GA 30375

- 9.6 SUPRA must conform to recommendations made by BellSouth's fire insurance company to the extent BellSouth has agreed to, or shall hereafter agree to, such recommendations.
- 9.7 Self Insurance. If SUPRA's net worth exceeds five hundred million dollars (\$500,000,000), SUPRA may elect to request self-insurance status in lieu of obtaining any of the insurance required in Section 9.2 above. SUPRA shall provide audited financial statements to BellSouth thirty (30) days prior to the commencement of any work in the Collocation Space. BellSouth shall then review such audited financial statements and respond in writing to SUPRA in the event that self-insurance status is not granted to SUPRA. If BellSouth approves SUPRA for self-insurance, SUPRA shall annually furnish to BellSouth, and keep current, evidence of such net worth that is attested to by one of SUPRA's corporate officers. The ability to self-insure shall continue so long as SUPRA meets all of the requirements of this Section. If SUPRA subsequently no longer satisfies the requirements of this Section, SUPRA is required to purchase insurance as indicated by Section 9.2 above.
- 9.8 The net worth requirements set forth in Section 9.7 above may be increased by BellSouth from time to time during the term of this Agreement upon thirty (30) days' notice to SUPRA to at least such minimum limits as shall then be customary with respect to comparable occupancy of a BellSouth Premises.
- 9.9 Failure to comply with the provisions of this Section will be deemed a material breach of this Attachment.

10 Mechanics Lien

10.1 If any mechanics lien or other liens are filed against property of either Party (BellSouth or SUPRA), or any improvement thereon by reason of or arising out of any labor or materials furnished or alleged to have been furnished or to be furnished to or for the other Party or by reason of any changes, or additions to said property made at the request or under the direction of the other Party, the other Party directing or requesting those changes shall, within thirty (30) business days after receipt of written notice from the Party against whose property said lien has been filed, either pay such lien or cause the same to be bonded off the affected

Version: 4Q05 Standard ICA

property in the manner provided by law. The Party causing said lien to be placed against the property of the other shall also defend at its sole cost and expense, on behalf of the other, any action, suit or proceeding which may be brought for the enforcement of such liens and shall pay any damage and discharge any judgment entered thereon.

11 Inspections

BellSouth may conduct an inspection of SUPRA's equipment and facilities in SUPRA's Collocation Space(s) prior to the activation of facilities and/or services between SUPRA's equipment and equipment of BellSouth. BellSouth may conduct an inspection if SUPRA adds equipment and may otherwise conduct routine inspections at reasonable intervals mutually agreed upon by the Parties. BellSouth shall provide SUPRA with a minimum of forty-eight (48) hours or two (2) business days, whichever is greater, advance notice of all such inspections. All costs of such inspections shall be borne by BellSouth.

12 Security and Safety Requirements

- Unless otherwise specified, SUPRA will be required, at its own expense, to conduct a statewide investigation of criminal history records for each SUPRA employee hired in the past five (5) years being considered for work on a BellSouth Premises, for the states/counties where the SUPRA employee has worked and lived for the past five (5) years. Where state law does not permit statewide collection or reporting, an investigation of the applicable counties is acceptable. SUPRA shall not be required to perform this investigation if an affiliated company of SUPRA has performed an investigation of the SUPRA employee seeking access, if such investigation meets the criteria set forth above. This requirement will not apply if SUPRA has performed a pre-employment statewide investigation of criminal history records of the SUPRA employee for the states/counties where the SUPRA employee has worked and lived for the past five (5) years or, where state law does not permit a statewide investigation, an investigation of the applicable counties.
- SUPRA will be required to administer to its personnel assigned to the BellSouth Premises security training either provided by BellSouth, or meeting criteria defined by BellSouth at BellSouth's Interconnection Web site, www.interconnection.bellsouth.com/guides.
- SUPRA shall provide its employees and agents with picture identification, which must be worn and visible at all times while in SUPRA's Collocation Space or other areas in or around the BellSouth Premises. The photo identification card shall bear, at a minimum, the employee's name and photo and SUPRA's name. BellSouth reserves the right to remove from a BellSouth Premises any employee of SUPRA not possessing identification issued by SUPRA or who has violated any of BellSouth's policies as outlined in the CLEC Security Training documents. SUPRA shall hold BellSouth harmless for any damages resulting from such removal of SUPRA's personnel from a BellSouth Premises. SUPRA shall be

Version: 4Q05 Standard ICA

solely responsible for ensuring that any Guest(s) of SUPRA is in compliance with all subsections of this Section.

- SUPRA shall not assign to the BellSouth Premises any personnel with records of felony criminal convictions. SUPRA shall not assign to the BellSouth Premises any personnel with records of misdemeanor convictions, except for misdemeanor traffic violations, without advising BellSouth of the nature and gravity of the offense(s). BellSouth reserves the right to refuse building access to any of SUPRA's personnel who have been identified to have misdemeanor criminal convictions. Notwithstanding the foregoing, in the event SUPRA chooses not to advise BellSouth of the nature and gravity of any misdemeanor conviction, SUPRA may, in the alternative, certify to BellSouth that it shall not assign to the BellSouth Premises any personnel with records of misdemeanor convictions (other than misdemeanor traffic violations).
- 12.4.1 SUPRA shall not knowingly assign to the BellSouth Premises any individual who was a former employee of BellSouth and whose employment with BellSouth was terminated for a criminal offense, whether or not BellSouth sought prosecution of the individual for the criminal offense.
- SUPRA shall not knowingly assign to the BellSouth Premises any individual who was a former supplier of BellSouth and whose access to a BellSouth Premises was revoked due to the commission of a criminal offense, whether or not BellSouth sought prosecution of the individual for the criminal offense.
- 12.5 For each SUPRA employee or agent hired by SUPRA within the last five (5) years, who requires access to a BellSouth Premises to perform work in SUPRA Collocation Space(s), SUPRA shall furnish BellSouth certification that the aforementioned background check and security training were completed. This certification must be provided to and approved by BellSouth before an employee or agent will be granted such access to a BellSouth Premises. The certification will contain a statement that no felony convictions were found and certify that the employee completed the security training. If the employee's criminal history includes misdemeanor convictions, SUPRA will disclose the nature of the convictions to BellSouth at that time. In the alternative, SUPRA may certify to BellSouth that it shall not assign to the BellSouth Premises any personnel with records of misdemeanor convictions, other than misdemeanor traffic violations.
- For all other SUPRA employees requiring access to a BellSouth Premises pursuant to this Attachment, SUPRA shall furnish BellSouth, prior to an employee gaining such access, a certification that the employee is not subject to the requirements of Section 12.5 above and that security training was completed by the employee.
- At BellSouth's request, SUPRA shall promptly remove from the BellSouth
 Premises any employee of SUPRA that BellSouth does not wish to grant access to
 a BellSouth Premises: 1) pursuant to any investigation conducted by BellSouth, or
 2) prior to the initiation of an investigation if an employee of SUPRA is found

Version: 4Q05 Standard ICA

interfering with the property or personnel of BellSouth or another collocated telecommunications carrier, provided that an investigation shall be promptly commenced by BellSouth.

- Security Violations. BellSouth reserves the right to interview SUPRA's 12.7 employees, agents, suppliers, or Guests in the event of wrongdoing in or around a BellSouth Premises or involving BellSouth's or another collocated telecommunications carrier's property or personnel, provided that BellSouth shall provide reasonable notice to SUPRA's Security representative of such interview. SUPRA and its employees, agents, suppliers, or Guests shall reasonably cooperate with BellSouth's investigation into allegations of wrongdoing or criminal conduct committed by, witnessed by, or involving SUPRA's employees, agents, suppliers, or Guests. Additionally, BellSouth reserves the right to bill SUPRA for all reasonable costs associated with investigations involving its employees, agents, suppliers, or Guests if it is established and mutually agreed in good faith that SUPRA's employees, agents, suppliers, or Guests are responsible for the alleged act(s). BellSouth shall bill SUPRA for BellSouth property, which is stolen or damaged, where an investigation determines the culpability of SUPRA's employees, agents, suppliers, or Guests and where SUPRA agrees, in good faith, with the results of such investigation. SUPRA shall notify BellSouth in writing immediately in the event that SUPRA discovers one of its employees, agents, suppliers, or Guests already working on the BellSouth Premises is a possible security risk. Upon request of the other Party, the Party who is the employer shall discipline consistent with its employment practices, up to and including removal from BellSouth's Premises, any employee found to have violated the security and safety requirements of this Section. SUPRA shall hold BellSouth harmless for any damages resulting from such removal of SUPRA's personnel from a BellSouth Premises.
- 12.8 <u>Use of Supplies.</u> Unauthorized use of equipment, supplies or other property by either Party, whether or not used routinely to provide telephone service will be strictly prohibited and handled appropriately. Costs associated with such unauthorized use may be charged to the offending Party, as may be all associated investigative costs.
- 12.9 <u>Use of Official Lines.</u> Except for non-toll calls necessary in the performance of their work, neither Party shall use the telephone(s) of the other Party on BellSouth's Premises. Charges for unauthorized telephone calls may be charged to the offending Party, as may be all associated investigative costs.
- 12.10 <u>Accountability.</u> Full compliance with the Security requirements of this Section shall in no way limit the accountability of either Party to the other for the improper actions of its employees, agents, suppliers, or Guests.

13 Destruction of Collocation Space

In the event a Collocation Space is wholly or partially damaged by fire, windstorm, hurricane, tornado, flood or by similar force majeure circumstances to

Version: 4Q05 Standard ICA

such an extent as to be rendered wholly unsuitable for SUPRA's permitted use hereunder, then either Party may elect within ten (10) days after such damage, to terminate occupancy of the damaged Collocation Space, and if either Party shall so elect, by giving the other written notice of termination, both Parties shall stand released of and from further liability under the terms hereof. If the Collocation Space shall suffer only minor damage and shall not be rendered wholly unsuitable for SUPRA's permitted use, or is damaged and the option to terminate is not exercised by either Party, BellSouth covenants and agrees to proceed promptly without expense to SUPRA, except for improvements not to the property of BellSouth, to repair the damage. BellSouth shall have a reasonable time within which to rebuild or make any repairs, and such rebuilding and repairing shall be subject to delays caused by storms, shortages of labor and materials, government regulations, strikes, walkouts, and causes beyond the control of BellSouth, which causes shall not be construed as limiting factors, but as exemplary only. SUPRA may, at its own expense, accelerate the rebuild of its Collocation Space and equipment provided, however, that a BellSouth Certified Supplier is used and the necessary space preparation has been completed. If SUPRA's acceleration of the project increases the cost of the project, then those additional charges will be incurred at SUPRA's expense. Where allowed and where practical, SUPRA may erect a temporary facility while BellSouth rebuilds or makes repairs. In all cases where the Collocation Space shall be rebuilt or repaired, SUPRA shall be entitled to an equitable abatement of rent and other charges, depending upon the unsuitability of the Collocation Space for SUPRA's permitted use, until such Collocation Space is fully repaired and restored and SUPRA's equipment installed therein (but in no event later than thirty (30) days after the Collocation Space is fully repaired and restored). Where SUPRA has placed an Adjacent Arrangement pursuant to Section 3.4 above, SUPRA shall have the sole responsibility to repair or replace said Adjacent Arrangement provided herein. Pursuant to this Section, BellSouth will restore the associated services to the Adjacent Arrangement.

14 Eminent Domain

14.1 If the whole of a Collocation Space or Adjacent Arrangement shall be taken by any public authority under the power of eminent domain, then this Attachment shall terminate with respect to such Collocation Space or Adjacent Arrangement as of the date possession shall be taken by such public authority and rent and other charges for the Collocation Space or Adjacent Arrangement shall be paid up to that day with a proportionate refund by BellSouth of such rent and charges as may have been paid in advance for a period subsequent to the date of the taking. If any part of the Collocation Space or Adjacent Arrangement shall be taken under eminent domain, BellSouth and SUPRA shall each have the right to terminate this Attachment with respect to such Collocation Space or Adjacent Arrangement and declare the same null and void, by written notice of such intention to the other Party within ten (10) days after such taking.

Version: 4Q05 Standard ICA

Exhibit 1
Attachment 4 – Collocation
Page 48

→ 2√2 →

15 Nonexclusivity

SUPRA understands that this Attachment is not exclusive and that BellSouth may enter into similar agreements with other Parties. Assignment of Collocation Space pursuant to all such agreements shall be determined by space availability and made on a first come, first serve basis.

Version: 4Q05 Standard ICA

ENVIRONMENTAL AND SAFETY PRINCIPLES

The following principles provide basic guidance on environmental and safety issues when applying for and establishing physical collocation arrangements.

1. General Principles

- 1.1 Compliance with Applicable Law. BellSouth and SUPRA agree to comply with applicable federal, state, and local environmental and safety laws and regulations including U.S. Environmental Protection Agency (USEPA) regulations issued under the Clean Air Act (CAA), Clean Water Act (CWA), Resource Conservation and Recovery Act (RCRA), Comprehensive Environmental Response, Compensation and Liability Act (CERCLA), Superfund Amendments and Reauthorization Act (SARA), the Toxic Substances Control Act (TSCA), and Occupational Safety and Healthy Act (OSHA) regulations issued under the OSHA of 1970, as amended and National Fire Protection Association (NFPA), NEC and NESC (Applicable Laws) requirements. Each Party shall notify the other if compliance inspections are conducted by regulatory agencies and/or citations are issued that relate to any aspect of this Attachment.
- Notice. BellSouth and SUPRA shall provide notice to the other, including any Material Safety Data Sheets (MSDSs), of known and recognized physical hazards or Hazardous Chemicals existing on site or brought on site. A Hazardous Chemical inventory list is posted on an OSHA Poster and updated annually at each Central Office. This Poster is normally located near the front entrance of the building or in the lounge area. Each Party is required to provide specific notice for known potential Imminent Danger conditions. SUPRA should contact 1-800-743-6737 for any BellSouth MSDS required.
- 1.3 Practices/Procedures. BellSouth may make available additional environmental control procedures for SUPRA to follow when working at a BellSouth Premises (See Section 2, below). These practices/procedures will represent the regular work practices required to be followed by the employees and suppliers of BellSouth for environmental protection. SUPRA will require its suppliers, agents, Guests, and others accessing the BellSouth Premises to comply with these practices. Section 2 below lists the Environmental categories where BellSouth practices should be followed by SUPRA when operating in the BellSouth Premises.
- Environmental and Safety Inspections. BellSouth reserves the right to inspect the SUPRA space with proper notification. BellSouth reserves the right to stop any SUPRA work operation that imposes Imminent Danger to the environment, employees or other persons in or around a BellSouth Premises.
- 1.5 <u>Hazardous Materials Brought On Site.</u> Any hazardous materials brought into, used, stored or abandoned at a BellSouth Premises by SUPRA are owned by and considered the property of SUPRA. SUPRA will indemnify BellSouth for claims,

Version: 4005 Standard ICA

lawsuits or damages to persons or property caused by these materials. Without prior written BellSouth approval, no substantial new safety or environmental hazards can be created by SUPRA or different hazardous materials used by SUPRA at a BellSouth Premises. SUPRA must demonstrate adequate emergency response capabilities for the materials used by SUPRA or remaining at a BellSouth Premises.

- 1.6 <u>Spills and Releases.</u> When contamination is discovered at a BellSouth Premises, either Party discovering the condition must notify the other Party. All Spills or Releases of regulated materials will immediately be reported by SUPRA to BellSouth.
- 1.7 Coordinated Environmental Plans and Permits. BellSouth and SUPRA will coordinate plans, permits or information required to be submitted to government agencies, such as emergency response plans, spill prevention control and countermeasures (SPCC) plans and community reporting. If fees are associated with filing, BellSouth and SUPRA will develop a cost sharing procedure. If BellSouth's permit or EPA identification number must be used, SUPRA must comply with all of BellSouth's permit conditions and environmental processes, including environmental "best management practices (BMP)" (see Section 2, below) and the selection of BST disposition vendors and disposal sites.
- indemnify, defend and hold harmless the other Party from and against any claims (including, without limitation, third-party claims for personal injury or death or real or personal property damage), judgments, damages (including direct and indirect damages and punitive damages), penalties, fines, forfeitures, costs, liabilities, interest and losses arising in connection with the violation or alleged violation of any Applicable Law or contractual obligation or the presence or alleged presence of contamination arising out of the acts or omissions of the indemnifying Party, its employees, agents, suppliers, or Guests concerning its operations at a BellSouth Premises.

2. Categories for Consideration of Environmental Issues

- When performing functions that fall under the following Environmental categories on BellSouth's Premises, SUPRA agrees to comply with the applicable sections of the current issue of BellSouth's Environmental and Safety Methods and Procedures (M&Ps), incorporated herein by this reference. SUPRA further agrees to cooperate with BellSouth to ensure that SUPRA's employees, agents, suppliers and/or Guests are knowledgeable of and satisfy those provisions of BellSouth's Environmental M&Ps, which apply to the specific Environmental function being performed by SUPRA, its employees, agents, suppliers, and/or Guests.
- The most current version of the reference documentation must be requested from SUPRA's BellSouth Regional Contract Manager (RCM).

Environmental Categories	Environmental Issues	Addressed By The Following Documentation
Disposal of hazardous	Compliance with all	Std T&C 450
material or other regulated material (e.g., batteries, fluorescent tubes, solvents &	applicable local, state & federal laws and regulations	Fact Sheet Series 17000
cleaning materials)	Pollution liability insurance	Std T&C 660-3
	EVET approval of supplier	Approved Environmental Vendor List (Contact RCM Representative)
Emergency response	Hazmat/waste release/spill fire safety emergency	Fact Sheet Series 17000 Building Emergency Operations Plan (EOP) (specific to and located on
		BellSouth's Premises)
Contract labor/outsourcing for services with environmental implications to be performed	Compliance with all applicable local, state and federal laws and regulations	Std T&C 450
on BellSouth Premises (e.g.,		Std T&C 450-B
disposition of hazardous material/waste; maintenance of storage tanks)	Performance of services in accordance with BST's environmental M&Ps	(Contact RCM Representative for copy of appropriate E/S M&Ps.)
	Insurance	Std T&C 660
Transportation of hazardous	Compliance with all	Std T&C 450
material	applicable local, state & federal laws and regulations	Fact Sheet Series 17000
	Pollution liability insurance EVET approval of supplier	Std T&C 660-3
		Approved Environmental Vendor List (Contact RCM Representative)
Maintenance/operations work which may produce a waste	Compliance with all applicable local, state & federal laws and regulations	Std T&C 450
Other maintenance work	Protection of BST employees and equipment	29 C.F.R. § 1910.147 (OSHA Standard) 29 C.F.R. § 1910 Subpart O (OSHA Standard)

Version: 4Q05 Standard ICA 11/30/05

Janitorial service	All waste removal and disposal must conform to all applicable federal, state and local regulations	Procurement Manager (CRES Related Matters)-BST Supply Chain Services					
	All Hazardous Material and Waste	Fact Sheet Series 17000					
	Asbestos notification and protection of employees and equipment	GU-BTEN-001BT, Chapter 3 BSP 010-170-001BS (Hazcom)					
Manhole cleaning	Compliance with all applicable local, state & federal laws and regulations	Std T&C 450 Fact Sheet 14050 BSP 620-145-011PR Issue A, August 1996					
	Pollution liability insurance	Std T&C 660-3					
	EVET approval of supplier	Approved Environmental Vendor List (Contact RCM Representative)					
Removing or disturbing building materials that may contain asbestos	Asbestos work practices	GU-BTEN-001BT, Chapter 3 for questions regarding removing or disturbing materials that contain asbestos, call the BellSouth Building Service Center: AL, MS, TN, KY & LA (local area code) 557-6194 FL, GA, NC & SC (local area code) 780-2740					

3. Definitions

Generator. Under RCRA, the person whose act produces a Hazardous Waste, as defined in 40 C.F.R. § 261, or whose act first causes a Hazardous Waste to become subject to regulation. The Generator is legally responsible for the proper management and disposal of Hazardous Wastes in accordance with regulations.

<u>Hazardous Chemical.</u> As defined in the U.S. OSHA hazard communications standard (29 C.F.R. § 1910.1200), any chemical which is a health hazard or physical hazard.

Hazardous Waste. As defined in Section 1004 of RCRA.

Version: 4Q05 Standard ICA

<u>Imminent Danger</u>. Any conditions or practices at a BellSouth Premises which are such that a danger exists which could reasonably be expected to cause immediate death or serious harm to people or immediate significant damage to the environment or natural resources.

Spill or Release. As defined in Section 101 of CERCLA.

4. Acronyms

<u>RCM</u> – Regional Collocation Manager (f/k/a Account Team Collocation Coordinator)

BST – BellSouth Telecommunications

<u>CRES</u> – Corporate Real Estate and Services (formerly PS&M)

<u>DEC/LDEC</u> – Department Environmental Coordinator/Local Department Environmental Coordinator

E/S - Environmental/Safety

EVET - Environmental Vendor Evaluation Team

GU-BTEN-001BT – BellSouth Environmental Methods and Procedures

NESC – National Electrical Safety Codes

<u>P&SM</u> – Property & Services Management

Std T&C – Standard Terms & Conditions

Version: 4Q05 Standard ICA

COLLOCA	TION - Florida												Attachment:	4 Exh B		
			T			T					Svc Order	Svc Order	Incremental		Incremental	Incrementa
											Submitted		Charge -	Charge -	Charge -	Charge -
											Elec	Manually	Manual Svc		Manual Svc	1 -
CATEGORY	RATE ELEMENTS	Interi	Zone	BCS	USOC			RATES(\$)			i .					
JATEGORY	HATE ELEMENTS	m	20116	503	0300			na i co(v)			per LSR	per LSR	Order vs.	Order vs.	Order vs.	Order vs.
	}												Electronic-	Electronic-	Electronic-	Electronic
													1st	Add'l	Disc 1st	Disc Add'
			ļ											D-1(6)	1	l
						Rec	Nonre			g Disconnect		001111		Rates(\$) SOMAN	SOMAN	SOMAN
			 				First	Add'i	First	Add'l	SOMEC	SOMAN	SOMAN	SUMAN	SUMAN	SUMAN
											ļ					ļ
	OLLOCATION		ļ							ļ	ļ					ļ
Appli	ication		ļ							ļ	ļ				ļ	
	Physical Collocation - Initial Application Fee				PE1BA		2,785.00		1.20							ļ
	Physical Collocation - Subsequent Application Fee			CLO	PE1CA		2,236.00		1.20						<u> </u>	
	Physical Collocation - Co-Carrier Cross Connects/Direct													1		1
1	Connect, Application Fee, per application		1	CLO	PE1DT		564.81									1
	Physical Collocation - Power Reconfiguration Only, Application		1													1
	Fee			lcro	PE1PR	1	409,50		ļ	1	i			ŀ		ļ
	Physical Collocation Administrative Only - Application Fee		 	CLO	PE1BL	1	760.91		1,20	<u> </u>			· · · · · · · · · · · · · · · · · · ·			
Snac	e Preparation		†	· · · · · · · · · · · · · · · · · · ·	1				1	†			<u> </u>		1	1
- Opac	Physical Collocation - Floor Space, per sq feet		+ -	CLO	PÉ1PJ	5.28			1	†	1	·	l	 	1	1
	Physical Collocation - Ploor Space, per sq reet Physical Collocation - Space Enclosure, welded wire, first 50		+	1 · · · · · · · · · · · · · · · · · ·	1.5.1.0	 			 	 	+		 	 	 	
Į	square feet	1		CLO	PE1BX	171.12				1						1
	Physical Collocation - Space enclosure, welded wire, first 100	 	+	1000	1 10^	1/1.12		 	 	+	+	l	 	 	 	+
ł			1	cro	PE1BW	189.73						ļ	1		l .	
	square feet	ļ	 	CLO	PEIBW	169.73					 			 	 	+
i	Physical Collocation - Space enclosure, welded wire, each		1					ł		l .	i	ĺ				
	additional 50 square feet		4	CLO	PE1CW	18.61				ļ	<u> </u>		ļ			
	Physical Collocation - Space Preparation - C.O. Modification per											ļ				
	square ft.			CLO	PE1SK	2.38			<u> </u>							
	Physical Collocation - Space Preparation, Common Systems	į .	1						1		1		!	l.		
ŀ	Modifications-Cageless, per square foot		1	CLO	PE1SL	2.50				1						
	Physical Collocation - Space Preparation - Common Systems		T												1	
	Modifications-Caged, per cage			CLO	PE1SM	84.93										
	Physical Collocation - Space Preparation - Firm Order			· · - · · · · · · · · · · · · · · · · ·												1
	Processing			CLO	PE1SJ	1 1	287,36		1			İ		ľ		
	Physical Collocation - Space Availability Report, per Central		+	1000	1 2,00				<u> </u>	 	1					
	Office Requested	ı	1	CLO	PE1SR		572.66								1	
				OLO .	1 2.011	 	372.00							 	 	
Powe	Physical Collocation - Power, -48V DC Power - per Fused Amp				 	 			· · · · · · · · · · · · · · · · · · ·	 	+	 		 	 	
				0.0	DE 401	7.00			1			1		1	1	1
	Requested			CLO	PE1PL	7.80			1	 	 		· · · · · ·	-	 	
	Physical Collocation - Power, 120V AC Power, Single Phase,									1		1				
	per Breaker Amp			CLO	PE1FB	5.26			ļ <u>.</u>	ļ			ļ. <u>.</u>	 		
	Physical Collocation - Power, 240V AC Power, Single Phase,	i			1										}	
	per Breaker Amp]		CLO	PE1FD	10.53							ļ <u>.</u>	<u> </u>		
	Physical Collocation - Power, 120V AC Power, Three Phase, per							1	ļ					i	1	}
	Breaker Amp			CLO	PE1FE	15.80			1					1		4
	Physical Collocation - Power, 277V AC Power, Three Phase, per	T														
	Breaker Amp	ł	-	CLO	PE1FG	36.47			i				1	l		
	Physical Collocation - Power - DC power, per Used Amp	l	1	CLO	PE1FN	10.69									Ţ.	
Cros	s Connects (Cross Connects, Co-Carrier Cross Connects, and P	orts)	+						 		1					
	Comments (01000 Columns) Co Carrier Cross Columns of and 1	1	+	UEANL, UEQ, UNCN	 	1				_			 			
			1	X, UEA, UCL, UAL,							į.		l		İ	
	Dhariad Callestine Contractor and a servicioning		1		PE1P2	0.0208	7.32	5.37	4.58	2.71				1		
	Physical Collocation - 2-wire cross-connect, loop, provisioning	 		UEA, UHL, UNCVX.	ILE ILS	0.0200	1.32	3.37	4.50	2.1				 	+	
	- In	1			PE1P4	1 00440	8.00	5.75	5.00	2.69	.		ŀ		1	1
	Physical Collocation - 4-wire cross-connect, loop, provisioning	ļ			PE1P4	0.0416	8.00	5./5	5.00	2.68	' 	 	 			+
		ł		WDS1L, WDS1S,							ļ			1		1
ı I		l .	}	UXTD1, ULDD1,						1				1		
		1	1	USLEL, UNLD1,				1		1		1		ŀ	1	1
i		1		U1TD1, UNC1X,	1					1			1			
				UEPSR, UEPSB,						1						1
1 1		1		UEPSE, UEPSP,	1							1	1	1		
	Dharing Collegation, DC1 Course Connect for Dharing	1	1	USL, UEPEX,		1		1		1		1	1	i	1	
ļ ļ	Physical Collocation -DS1 Cross-Connect for Physical															

	ION - Florida												Attachment:	4 CX1, D	I	
CATEGORY	RATE ELEMENTS	Interi m	Zone	ne BCS	USOC			RATES(S)				Svc Order Submitted Manually per LSR	d Charge - Manual Svc Order vs. Electronic- 1st	Order vs. Electronic- Add'l	Charge -	Charge - Manual Svc Order vs.
					1	Rec	Nonrec		Nonrecurring					Rates(\$)	201111	SOMAN
r		ļ	ļ	LIEG LIATEDO	ļ		First	Add'i	First	Add'l	SOMEC	SOMAN	SOMAN	SOMAN	SOMAN	SUMAN
				UE3, U1TD3, UXTD3, UXTS1, UNC3X, UNCSX, ULDD3, U1TS1, ULDS1, UNLD3, UEPEX, UEPDX, UEPER, UEPSB,	P5400		20.40			40.00						
	Physical Collocation - DS3 Cross-Connect, provisioning	 		UEPSE, UEPSP CLO, ULDO3,	PE1P3	4.16	32.40	31.03	11.15	10.98						
	Physical Collocation - 2-Fiber Cross-Connect			ULD12, ULD48, U1T03, U1T12, U1T48, UDL03, UDL12, UDF ULD03, ULD12, ULD48, U1T03, ULD48, U1T03, U1T12, U1T48,	PE1F2	1.71	28.26	25.85	13.78	11.01						
				UDLO3, UDL12,	1	l Ì	1				1	1				
1	Physical Collocation - 4-Fiber Cross-Connect			UDF, UDFCX	PE1F4	3.34	37.92	35.51	18.20	15.44						
	Physical Collocation - Co-Carrier Cross Connects/Direct	 	1													
	Connect - Fiber Cable Support Structure, per linear foot, per cable.			CLO	PE1ES	0.0008										
	Physical Collocation - Co-Carrier Cross Connect/Direct Connect	1	1		1	1								1	1	
	Copper/Coax Cable Support Structure, per linear foot, per cable.			CLO	PE1DS	0.0012					1		}			
				UEPSR, UEPSP, UEPSE, UEPSB,												
1	Physical Collocation 2-Wire Cross Connect, Port			UEPSX, UEP2C	PE1R2	0.0208	7.32	5.37	4.58	2.71					1	
<u> </u>	Physical Collocation 4-Wire Cross Connect, Port	1	1	UEPEX, UEPDD	PE1R4	0.0416	8.00	5.75	5.00	2.69						
Securi	ity															1
	Physical Collocation - Security Escort for Basic Time - normally scheduled work, per half hour			CLO	PE1BT		33.65	22.05								
	Physical Collocation - Security Escort for Overtime - outside of normally scheduled working hours on a scheduled work day, per half hour			CLO	PE1OT		44.63	28.89								
	Physical Collocation - Security Escort for Premium Time - outside of scheduled work day, per half hour			CLO	PE1PT		55.62	35.73				İ				
	Physical Collocation - Security Access System - Security System per Central Office, per Sq. Ft.	1		CLO	PE1AY	0.0101	33.02	03.70								
 	Physical Collocation -Security Access System - New Card		+	OLO	1 - 121	0.0101						 				
	Activation, per Card Activation (First), per State	ļ	-	CLO	PE1A1		38.95				-					
	Physical Collocation-Security Access System-Administrative Change, existing Access Card, per Request, per State, per Card			CLO	PE1AA		8.84									
	Physical Collocation - Security Access System - Replace Lost or Stolen Card, per Card		l	CLO	PE1AR		28.78					1				
	Physical Collocation - Security Access - Initial Key, per Key	+	+	CLO	PETAK		23.28				† 	1				
	Physical Collocation - Security Access - Key, Replace Lost or Stolen Key, per Key	1		CLO	PE1AL		23.28									
CFA		1	1	T												
	Physical Collocation - CFA Information Resend Request, per premises, per arrangement, per request			CLO	PE1C9		79.52								1 _	
Cable	Records - Note: The rates in the First & Additional columns w	vill actu	ally be			ent S" respecti			l							
1 1 2 2 3 3	Physical Collocation - Cable Records, per request		Ĺ	CLO	PE1CR	I	I 1515	S 973.64	256.35							1
	Physical Collocation, Cable Records, VG/DS0 Cable, per cable record (maximum 3600 records)			CLO	PE1CD		646.84		362.41							
	Discourse Collegeties Coble Deserte VC/DCC Coble per cook				!	1		i	1	1	1	l	1	1	1	1
	Physical Collocation, Cable Records, VG/DS0 Cable, per each 100 pair Physical Collocation, Cable Records, DS1, per T1 TIE			CLO	PE1CO PE1C1		9.11 4.52		10.80 5.35			ļ	<u> </u>			

COLLOCA	TION - Florida										_		Attachment:	4 Exh B		<u> </u>
CATEGORY	RATE ELEMENTS	Interi m	Zone	e BCS	USOC			Submitted Manually	Incremental Charge - Manual Svc Order vs. Electronic- 1st	Charge -	Incremental Charge - Manual Svc Order vs. Electronic- Disc 1st	Charge -				
		İ				Rec	Nonrec	urring	Nonrecurring	g Disconnect	1			Rates(\$)		
						nec	First	Add'l	First	Add'I	SOMEC	SOMAN	SOMAN	SOMAN	SOMAN	SOMAN
	Physical Collocation - Cable Records, Fiber Cable, per cable	ĺ														
	record (maximum 99 records)			CLO	PE1CB		169.96		149.97							L
	Physical Collocation, Cable Records, CAT5/RJ45		 -	CLO	PE1C5		4.52		5.35							
Virtu	Jal to Physical	ļ							↓		ļ					
ļ	Physical Collocation - Virtual to Physical Collocation Relocation, per Voice Grade Circuit		1 1	CLO	PE1BV		33.00									
	Physical Collocation - Virtual to Physical Collocation Relocation,	 	+	CLO	FEIBV		33.00		 		+					ļ
į	per DSO Circuit	1		CLO	PE1BO		33.00				ł					
	Physical Collocation - Virtual to Physical Collocation Relocation.	 	1 1	CLO	1 1 100		35.00		ļ			 				
l	per DS1 Circuit			CLO	PE1B1		52.00									
	Physical Collocation - Virtual to Physical Collocation Relocation,	 	11		1						1					
	per DS3 Circuit			CLO	PE1B3		52.00			1	1					
	Physical Collocation - Virtual to Physical Collocation In-Place,	1							1							
	Per Voice Grade Circuit			CLO	PE1BR		22.51									
	Physical Collocation Virtual to Physical Collocation In-Place, Per															
	DSO Circuit	L	1	CLO	PE1BP		22.51				ļ					
ŀ	Physical Collocation - Virtual to Physical Collocation In-Place,															
	Per DS1 Circuit	ļ		CLO	PEIBS		32.73							L		
1	Physical Collocation - Virtual to Physical Collocation In-Place,	ŀ		01.0	DELDE		20.70			}						ļ
	per DS3 Circuit	ļ	 	CLO	PE1BE		32,73									
Entra	ance Cable Physical Collocation - Fiber Cable Support Structure, per								 		_	}				
	Entrance Cable	ĺ	1 1	CLO	PE1PM	5.19	ŀ			1						
	Physical Collocation - Fiber Entrance Cable per Cable (CO		+	OLO	1 21) 101	3.13					+					
1	manhole to vault splice)			CLO	PE1EC	1	994.12		43.84			i				ļ
	Physical Collocation - Fiber Entrance Cable Installation, per	 	 		1 -1-0		- 002		10.07		+	-				· · · · · · · · · · · · · · · · · · ·
	Fiber	į		CLO	PE1ED		7.43		İ		1					
VIRTUAL CO	DLLOCATION		1	J						1	1					
	lication															
	Virtual Collocation - Application Fee			AMTES	EAF		1,241.00		1.20							
	Virtual Collocation - Co-Carrier Cross Connects/Direct Connect,															
	Application Fee, per application	ļ		AMTFS	VE1CA		564.81		ļ <u>.</u>							ļ <u>.</u>
	Virtual Collocation Administrative Only - Application Fee	<u> </u>		AMTES	VE1AF		760.91		1.20		ļ					ļ
Space	ce Preparation	ļ			E05) 07	5.00				ļ						
	Virtual Collocation - Floor Space, per sq. ft.	ļ		AMTFS	ESPVX	5.28			-	ļ	-					ļ
Pow	Virtual Collocation - Power, per fused amp			AMTFS	ESPAX	6.95			ļ		-	 				
	Virtual Collocation - Power, per rused amp	 		AMTES	VE1PF	10.69			ļ	 		 		 		
Cros	ss Connects (Cross Connects, Co-Carrier Cross Connects, and P	Ports)	+	744111 0	1	10.00			 	 	 			<u> </u>		
- 10.08	S COLLECTION OF CONTROL OF CONTROLS, AND P	3.13/	1 1	UEANL, UEA, UDN,		- 					 	 	<u> </u>			†
		ŀ		UAL, UHL, UCL,												
				UE, UNCVX,	ļ						1]	
	Virtual Collocation - 2-wire cross-connect, loop, provisioning			UNÇDX, UNCNX	UEAC2	0.0201	7.32	5.37	4.58	2.71	1	1				1
	***************************************	1		UEA, UHL, UCL,												
				UDL, UNCVX,	į.						1	1				
	Virtual Collocation - 4-wire cross-connect, loop, provisioning	L		UNCDX	UEAC4	0.0403	8.00	5.75	5.00	2.69	<u> </u>					ļ
		_		ULR, UXTD1,						1						
				UNC1X, ULDD1,	1	[ĺ		[ĺ	ĺ	1			ĺ	İ
	164 al cellection Consist Acres 6 2 MT	1		U1TD1, USLEL,					!	ŀ				i		
	Virtual collocation - Special Access & UNE, cross-connect per	1		UNLD1, USL, UEPEX, UEPDX	CNCIV	0 2790	700	6.00	1,35	0.9915		1			}	
	DS1			USL, UE3, U1TD3,	CNC1X	0.3786	7.88	6.26	1,35	0.9915	 					
				UXTS1, UXTD3,			- 1			1					1	
		1		UNC3X, UNCSX,						1	1			1		1
		1		ULDD3, U1TS1,	1				1	1			l	l		
	Virtual collocation - Special Access & UNE, cross-connect per	1		ULDS1, UDLSX,	1										1	
	The state of the s			UNLD3	CND3X	4.16	32.40	31.03	11.15	10.98	ı	I	ı	I .	I	1

COLLOCATI	ON - Florida												Attachment:	4 Exh B		L
CATEGORY	RATE ELEMENTS	Interi m	Zone	BCS	usoc			RATES(\$)				Svc Order Submitted Manually per LSR	Incremental Charge - Manual Svc Order vs. Electronic- 1st	Charge - Manual Svc Order vs. Electronic- Add'l	Incremental Charge - Manual Svc Order vs. Electronic- Disc 1st	Incremental Charge - Manual Svo Order vs. Electronic- Disc Add'I
					ļ	Rec	Nonrec			Disconnect	201450	SOMAN	SOMAN	Rates(\$)	SOMAN	SOMAN
		ļ <u>.</u>	 				First	Add'I	First	Add'l	SUMEC	SUMAN	SUMAN	SUMAN	SOIVIAN	SOWAN
	Virtual Collocation - 2-Fiber Cross Connects			UDL12, UDLO3, U1T48, U1T12, U1TO3, ULDO3, ULD12, ULD46, UDF	CNC2F	1.75	28.26	25.85	13.78	11,01						
	Virtual Collocation - 4-Fiber Cross Connects			UDL12, UDLO3, U1T48, U1T12, U1TO3, ULDO3, ULD12, ULD48, UDF	CNC4F	3.50	37.92	35.51	18.20	15.44						
	Virtual Collocation - Co-Carrier Cross Connects/Direct Connect - Fiber Cable Support Structure, per linear foot, per cable			AMTFS	VE1CB	0.0008							_			
	Virtual Collocation - Co-Carrier Cross Connects/Direct Connect - Copper/Coax Cable Support Structure, per linear foot, per cable			AMTFS	VE1CD	0.0012										
				UEPSX, UEPSB,												
				UEPSE, UEPSP,	VE1R2	0.0201	7.32	F 07	4.58	2.71						
	Virtual Collocation 2-Wire Cross Connect, Port Virtual Collocation 4-Wire Cross Connect, Port		+	UEPSR, UEP2C UEPDD, UEPEX	VE1R4	0.0201	8.00	5,37 5.75		2.71						
CFA	Virtual Collocation 4-Ville Cross Contriect, Fort		+	OLI DO, OLI CX	1021114	0.0400	0.00	5.75		2.00	 	·				· · · · · · · · · · · · · · · · · · ·
	Virtual Collocation - CFA Information Resend Request, per Premises, per Arrangement, per request			AMTFS	VE1QR		79.52									
Cable	Records - Note: The rates in the First & Additional columns wi	Il actu	ally be	AMTFS	"Subsequer VE1BA	nt S" respectivel	y 1,515.00	973.64	256.35	 	_		 	ļ	 	
	Virtual Collocation Cable Records - per request Virtual Collocation Cable Records - VG/DS0 Cable, per cable record			AMTFS	VE1BB		646.84	973.64	362.41				1			
	Virtual Collocation Cable Records - VG/DS0 Cable, per each 100 pair			AMTFS	VE1BC		9.11		10.80							
	Virtual Collocation Cable Records - DS1, per T1TIE			AMTFS	VE1BD	 	4,52		5.35		 		 		<u> </u>	
	Virtual Collocation Cable Records - DS3, per T3TIE	<u> </u>	- 	AMTFS	VE1BE		15.81		18.73		· · · · · · · · ·					
	Virtual Collocation Cable Records - Fiber Cable, per 99 fiber records			AMTFS	VE18F		169.96		149.97							
	Virtual Collocation Cable Records - CAT 5/RJ45			AMTES	VE1B5		4.52		5.35							
Securi					1											
	Virtual collocation - Security escort, basic time, normally scheduled work hours			AMTES	SPTBX		33.65	22.05								
	Virtual collocation - Security escort, overtime, outside of normally scheduled work hours on a normal working day Virtual collocation - Security escort, premium time, outside of a			AMTFS	SPTOX		44.63	28.89								
ŀ	scheduled work day	1	1	AMTFS	SPTPX	1	55.62	35.73								L
Mainte			1		· · · · · · · · · · · · · · · · · · ·											
	Virtual collocation - Maintenance in CO - Basic, per half hour			AMTES	CTRLX		54.05	22.05				<u> </u>	ļ	ļ		
	Virtual collocation - Maintenance In CO - Overtime, per half hour			AMTES	SPTOM	-	72,18	28.89	ļ			<u> </u>				ļ
	Virtual collocation - Maintenance in CO - Premium per half hour			AMTES	SPTPM		90.31	35.73			<u> </u>	<u> </u>	ļ	ļ		-
Entran	ice Cable	<u> </u>		ANTEC	FCDCY		1 170 00		40.01		 		 	 	 	
	Virtual Collocation - Cable Installation Charge, per cable	ļ	+	AMTFS AMTFS	ESPCX ESPSX	4.54	1,473.00	 	43.84	 	+	+	+	 		
COLLOCATIO	Virtual Collocation - Cable Support Structure, per cable N IN THE REMOTE SITE	 	+	MVIIFO	COFOX	4.54		 	 	 	+	+	 	 	 	+
	cal Remote Site Collocation	 	+	 	+	 		l	 	1	+	 		 		
riiysit	Physical Collocation in the Remote Site - Application Fee	 	+	CLORS	PE1RA	 	612.23		270.35	 			1			
	Cabinet Space in the Remote Site per Bay/ Rack	 	1	CLORS	PEIRB	154.59										
	Physical Collocation in the Remote Site - Security Access - Key			CLORS	PE1RD		23.28									
	Physical Collocation in the Remote Site - Space Availability Report per Premises Requested			CLORS	PEISR		223.91									

COLLOCA	TION - Florida												Attachment:	4 Exh B		
ATEGORY	RATE ELEMENTS	Interi m	Zone	one BCS	usoc			RATES(\$)			Submitted Elec		Incremental Charge - Manual Svc Order vs.		Incremental Charge - Manual Svc Order vs.	Charge - Manual Svo Order vs.
		""											Electronic- 1st	- Electronic- Add'l	Electronic- Disc 1st	Electronic- Disc Add'l
		 	 	 			Nonrecurring		Nonrecurring Disconnect		- · · · · · · · · · · · · · · · · · · ·	l	OSS	Rates(\$)		SOMAN
		ļ	ļ		·	Rec	First Add'i		First Add'l		SOMEC	SOMAN			SOMAN	
	Physical Collocation in the Remote Site - Remote Site CLLI								7							
	Code Request, per CLLI Code Requested			CLORS	PE1RE		73.39					1				
	Remote Site DLEC Data (BRSDD), per Compact Disk, per CO		1	CLORS	PE1RR		208.02			· · · · · · · · · · · · · · · · · · ·	· ····	1				
	Physical Collocation - Security Escort for Basic Time - normally	1	1						· · · · · · · · · · · · · · · · · · ·		<u> </u>	1				
	scheduled work, per half hour			CLORS	PE1BT		33.65	22.05			ľ			ŀ	•	
	Physical Collocation - Security Escort for Overtime - outside of															
	normally scheduled working hours on a scheduled work day,	Ì	l							1					1	
	per half hour			CLORS	PE1OT		44.63	28.89								
	Physical Collocation - Security Escort for Premium Time -															
	outside of scheduled work day, per half hour	L	1	CLORS	PE1PT		55.62	35.73	<u></u>							
Adja	cent Remote Site Collocation															
	Remote Site-Adjacent Collocation-Application Fee		ļ	CLORS	PE1RU		755.62	755.62			ļ	<u> </u>				
		1	1												1	ļ
	Remote Site-Adjacent Collocation - Real Estate, per square foot		ļ	CLORS	PEIRT	0,134										
		l	1												1	
	Remote Site-Adjacent Collocation - AC Power, per breaker amp	L	<u></u>	CLORS	PE1RS	6.27					ļ					ļ
	E: If Security Escort and/or Add'I Engineering Fees become nec	essary	for adja	acent remote site col	location, the	Parties will neg	otiate approp	riate rates.								<u> </u>
Virtu	al Remote Site Collocation		 								ļ					ļ
	Virtual Collocation in the Remote Site - Application Fee	ļ		VE1RS	VE1RB		612.23		270.35		 				Ļ	
i		1	1	1									ĺ			
	Virtual Collocation in the Remote Site - Per Bay/Rack of Space		ļ	VE1RS	VE1RC	154.59									ļ	ļ
1	Virtual Collocation in the Remote Site - Space Availability Report	1	1			1					!					
	per Premises requested		ļ	VE1R\$	VEIRR		223.91				ļ	ļ				
	Virtual Collocation in the Remote Site - Remote Site CLLI Code					İ					1	i		ŀ		
15 11 05115	Request, per CLLi Code Requested	ļ	 	VE1RS	VE1RL	ļ ļ	73.39				ļ	_		ļ		
ADJACENT	COLLOCATION	ļ		12. 2	<u> </u>							ļ				
	Adjacent Collocation - Space Charge per Sq. Ft.	ļ	ļ	CLOAC	PE1JA	0.1666					↓	ļ				
	Adjacent Collocation - Electrical Facility Charge per Linear Ft.	-		CLOAC	PE1JC	4.62						<u> </u>				
				UEANL,UEQ,UEA,U												
	Adjacent Collocation - 2-Wire Cross-Connects	L	ļ	CL, UAL, UHL, UDN		0.0194	7.32	5.37	4.58	2.71						<u> </u>
	Adjacent Collocation - 4-Wire Cross-Connects	ļ	ļ	UEA,UHL,UDL,UCL		0.0388	8.00	5.75	5.00							ļ
	Adjacent Collocation - DS1 Cross-Connects	ļ		UŞL	PE1JG	0.3708	7.88	6.26	1.35							
	Adjacent Collocation - DS3 Cross-Connects		<u> </u>	UE3	PE1JH	4.14	32.40	31.03	11.15							<u> </u>
	Adjacent Collocation - 2-Fiber Cross-Connect			CLOAC	PE1JJ	1.70	28.26	25.85	13.78	11.01						
	Adjacent Collocation - 4-Fiber Cross-Connect			CLOAC	PE1JK	3.33	37.92	35,51	18.20	15.44						1
	Adjacent Collocation - Application Fee			CLOAC	PE1JB		2,763.00		1.02						<u> </u>	1
	Adjacent Collocation - 120V, Single Phase Standby Power Rate	I												Ī		1
	per AC Breaker Amp		<u> </u>	CLOAC	PE1JL	5.26			,		1					
	Adjacent Collocation - 240V, Single Phase Standby Power Rate per AC Breaker Amp			CLOAC	PE1JM	10.53										
	Adjacent Collocation - 120V, Three Phase Standby Power Rate per AC Breaker Amp	†		CLOAC	PE1JN	15.80										
	Adjacent Collocation - 277V, Three Phase Standby Power Rate	+		OLONO.	1 2 1014	15.80					 	 	 		 	+
1	per AC Breaker Amp	1	1	CLOAC	PE1JO	36.47			1	I	1		1	l	1	İ
	Adjacent Collocation - Cable Support Structure per Entrance	 	 	CLOMO	1. 5130	30.47			 			 	 		 	+
1	Cable	Į.	1	CLOAC	PE1JP	5,19]				1	1	1
	Rates displaying an "I" in Interim column are interim as a resi				II CIVE	5,19		- 	ļ		ļ	L		<u> </u>		+

Attachment 5

Access to Numbers and Number Portability

Version: 4Q05 Standard ICA

TABLE OF CONTENTS

1.	Non-Discriminatory Access to Telephone Numbers	3
2.	Local Number Portability	4
3.	Service Order Charges	5
4.	LNP In Conjunction with Local Switching	5

Version: 4Q05 Standard ICA 11/30/05

ACCESS TO NUMBERS AND NUMBER PORTABILITY

1. Non-Discriminatory Access to Telephone Numbers

- 1.1 During the term of this Agreement, where SUPRA is utilizing its own switch, SUPRA shall contact the North American Numbering Plan Administrator (NANPA), or, where applicable, the relevant Number Pool Administrator for the assignment of numbering resources.
- Where BellSouth provides local switching or resold services to SUPRA, BellSouth will provide SUPRA with online access to available telephone numbers as defined by applicable FCC rules and regulations on a first come first served basis. SUPRA acknowledges that such access to numbers shall be in accordance with the appropriate FCC rules and regulations. SUPRA may designate up to a forecasted six (6) months supply of available numbers as intermediate (an available number provided to SUPRA) telephone numbers per rate center if the following conditions are met:
- 1.2.1 SUPRA must: (1) indicate that all of the intermediate numbers currently held by SUPRA in each rate center where SUPRA will be requesting intermediate telephone numbers have six (6) or less months to exhaust; (2) supply projected monthly telephone number demand on a rate center basis for the coming twelve (12) months for each rate center where SUPRA will be requesting intermediate telephone numbers; and, (3) demonstrate that the utilization level on current intermediate numbers held by SUPRA in the rate center where SUPRA is requesting telephone numbers has reached at least seventy-five percent (75%).
- 1.2.2 The above information will be provided by SUPRA by submitting to BellSouth a fully completed "CO Code Assignments Months To Exhaust Certification Worksheet TN Level" (MTE Worksheet), Appendix B to the Central Office Code (NXX) Assignments Guidelines, INC 95-0407-008 for each rate center where SUPRA will be requesting intermediate telephone numbers. The utilization level is calculated by dividing all intermediate numbers currently assigned by SUPRA to customers by the total number of intermediate numbers held by SUPRA in the rate center and multiplying the result by one hundred (100).
- 1.2.3 If fulfilling SUPRA's request for intermediate numbers results in BellSouth having to submit a request for additional telephone numbers to a national numbering administrator (either NANPA CO Code Administration or NeuStar Pooling Administration or their successors), BellSouth will submit the required numbering request to the national numbering administrator to satisfy SUPRA's request for intermediate numbers. BellSouth will also pursue all appropriate steps (including submitting a safety valve request (petition) to the appropriate Commission if the

Version: 4005 Standard ICA

numbering request is denied by the national administrator) to satisfy SUPRA's request for intermediate numbers. In these cases, BellSouth is not obligated to fulfill the request by SUPRA for intermediate numbers unless, and until, BellSouth's request for additional numbering resources is granted.

- 1.2.4 SUPRA agrees to supply supporting information for any numbering request and/or safety valve request that BellSouth files pursuant to Section 1.2.3 above.
- SUPRA acknowledges that there may be instances where there is an industry shortage of available telephone numbers in a number plan area (NPA). These instances occur where a jeopardy status has been declared by NANPA and the industry has determined that limiting the assignment of new numbers is the appropriate method to employ until the jeopardy can be alleviated. In such NPA jeopardy situations where assignment of new numbers is restricted per the jeopardy guidelines developed by the industry, BellSouth may request that SUPRA cancel all or a portion of its unassigned intermediate numbers. SUPRA's consent to BellSouth's request shall not be unreasonably withheld.

2. Local Number Portability

- 2.1 The Parties will offer LNP in accordance with rules, regulations and guidelines adopted by the Commission, the FCC and industry fora.
- 2.2 <u>Service Management System (SMS) Administration.</u> The Parties will work cooperatively with other local service providers to establish and maintain contracts for the LNP SMS.
- 2.3 <u>Network Architecture.</u> The Parties agree to adhere to applicable FCC rules and orders governing LNP network architecture.
- 2.4 <u>Signaling.</u> In connection with LNP, each Party agrees to use SS7 signaling in accordance with applicable FCC rules and orders.
- 2.5 N-1 Query. The Parties agree to adhere to applicable FCC rules and orders governing LNP N-1 queries.
- 2.6 Porting of Reserved Numbers and Suspended Lines. In addition, customers of each Party may port reserved numbers that the customer has paid to reserve. Portable reserved numbers are identified on the Customer Service Record (CSR). In anticipation of porting from one Party to the other Party, a Party's customer may reserve additional telephone numbers and include them with the numbers that are subsequently ported to the other Party. It is not necessary to restore a denied number if it is ported.
- 2.7 <u>Splitting of Number Groups.</u> The Parties shall permit blocks of subscriber numbers (including, but not limited to, Direct Inward Dial (DID) numbers and MultiServ groups) to be split in connection with an LNP request. BellSouth and SUPRA shall permit customers who port a portion of DID numbers to retain DID

Version: 4Q05 Standard ICA

service on the remaining portion of numbers. If a Party requests porting a range of DID numbers smaller than a whole block, that Party shall pay the applicable charges for doing so as set forth in Attachment 2. In the event no rate is set forth in Attachment 2, then the Parties shall negotiate a rate for such services.

- 2.8 The Parties will set Location Routing Number (LRN) unconditional or ten (10) digit triggers where applicable. Where triggers are set, the porting Party will remove the ported number at the same time the trigger is removed.
- A trigger order is a service order issued in advance of the porting of a number. A trigger order 1) initiates call queries to the AIN SS7 network in advance of the number being ported; and 2) provides for the new service provider to be in control of when a number ports.
- 2.10 Where triggers are not set, the Parties shall coordinate the porting of the number between service providers so as to minimize service interruptions to the customer.
- 2.11 BellSouth and SUPRA will work cooperatively to implement changes to LNP process flows ordered by the FCC or as recommended by standard industry foras addressing LNP.
- Where SUPRA utilizes BellSouth's LNP Query Service, BellSouth shall bill and SUPRA shall pay the query charge associated with LNP Query Service as set forth in Attachment 2. To receive the LNP Query Service charge set forth in Attachment 2, SUPRA shall fill out and submit the Interconnection data sheet for BellSouth LNP Query Service. The form can be obtained on BellSouth's Interconnection Web site under BellSouth LNP Query Service and click on forms. Once the form has been filled out and submitted the LNP Query charge will take effect on the approved date. This charge is not subject to the resale discount set forth in Attachment 1.

3. Service Order Charges

3.1 The terms, conditions and rates for OSS utilized in connection with LNP are as set forth in Attachment 6 and Exhibit A of Attachment 2.

4. LNP In Conjunction with Local Switching

- Where SUPRA purchases local switching from BellSouth, the Parties shall adhere to the following processes:
- 4.1.1 When SUPRA submits an LSR for services, if the telephone number associated with the services requested resides in a switch other than BellSouth's, then BellSouth will submit an LNP LSR to the appropriate switch owner. SUPRA shall be responsible for reimbursing BellSouth for any costs or charges imposed on BellSouth by the switch owner resulting from the submission of the LNP LSR. In addition, SUPRA shall pay to BellSouth the manual service order charges or electronic service order charges as specified in Exhibit A of Attachment 2 for

Version: 4Q05 Standard ICA

BellSouth's creation and submission of the LNP LSR to the appropriate switch owner.

Working telephone numbers, telephone numbers for which payment has been made to reserve and telephone numbers that are in a denied state (but not disconnected) or suspended status may be subject to porting.

Attachment 6

Pre-Ordering, Ordering, Provisioning, Maintenance and Repair

Version: 4Q05 Standard ICA

TABLE OF CONTENTS

1.	Quality of Pre-Ordering, Ordering, Provisioning, Maintenance and Repair	3
2.	Access to Operations Support Systems	3
3.	Miscellaneous	8

Version: 4Q05 Standard ICA

PRE-ORDERING, ORDERING, PROVISIONING, MAINTENANCE AND REPAIR

1. Quality of Pre-Ordering, Ordering, Provisioning, Maintenance and Repair

1.1 BellSouth shall provide to SUPRA nondiscriminatory access to its OSS and the necessary information contained therein in order that SUPRA can perform the functions of pre-ordering, ordering, provisioning, maintenance and repair, and billing. BellSouth shall provide SUPRA with all relevant documentation (manuals, user guides, specifications, etc.) regarding business rules and other formatting information as well as practices and procedures necessary to ensure requests are efficiently processed. All documentation will be readily accessible at BellSouth's Interconnection Web site. BellSouth shall ensure that its OSS are designed to accommodate requests for both current and projected demands of SUPRA and other CLECs in the aggregate.

2. Access to Operations Support Systems

- BellSouth shall provide to SUPRA nondiscriminatory access to its OSS and the necessary information contained therein in order that SUPRA can perform the functions of pre-ordering, ordering, provisioning, maintenance and repair, and billing. BellSouth shall provide nondiscriminatory access to the OSS through manual and/or electronic interfaces as described in this Attachment. It is the sole responsibility of SUPRA to obtain the technical capability to access and utilize BellSouth's OSS interfaces. Specifications for SUPRA's access and use of BellSouth's electronic interfaces are set forth at BellSouth's Interconnection Web site.
- 2.1.1 SUPRA agrees to comply with the provisions of the OSS Interconnection Volume Guidelines as set forth at BellSouth's Interconnection Web site.

2.2 Pre-Ordering

- 2.2.1 BellSouth will provide electronic access to its OSS and the information contained therein in order that SUPRA can perform the following pre-ordering functions: service address validation, telephone number selection, service and feature availability, due date information, customer record information and loop makeup information. Mechanized access is provided by electronic interfaces whose specifications for access and use are set forth at BellSouth's Interconnection Web site. The process by which the Parties will manage these electronic interfaces to include the development and introduction of new interfaces will be governed by the change management process as described in Section 2.7 below.
- 2.2.2 BellSouth shall provide to SUPRA electronic access to customer service record information in accordance with the applicable performance intervals referenced in

Version: 4Q05 Standard ICA

Attachment 9. If electronic access is not available, BellSouth shall provide to SUPRA such information within twenty-four (24) hours SUPRA shall provide to BellSouth access to customer record information, including circuit numbers associated with each telephone number where applicable. SUPRA shall provide such information within four (4) hours after request via electronic access where available. If electronic access is not available, SUPRA shall provide to BellSouth paper copies of customer record information, including circuit numbers associated with each telephone number where applicable. SUPRA shall provide to BellSouth such customer service records within forty-eight (48) hours of a valid request, exclusive of Saturdays, Sundays and holidays. After January 1, 2008, SUPRA shall provide to BellSouth access to such customer service records within twenty-four (24) hours, exclusive of Saturdays, Sundays and holidays.

2.2.3 The Parties agree not to view, copy, or otherwise obtain access to the customer record information of any customer without that customer's permission. SUPRA will obtain access to customer record information only in strict compliance with applicable laws, rules, or regulations of the state in which the service is provided. BellSouth reserves the right to audit SUPRA's access to customer record information. If an audit of SUPRA's access to customer record information proves that SUPRA has, to a material extent, accessed customer record information without having obtained the proper End User authorization, BellSouth may upon reasonable notice, and subject to SUPRA's rights to dispute resolution under this Agreement, take corrective action, including but not limited to suspending or terminating SUPRA's electronic access to Bellsouth's OSS functionality.

2.3 <u>Ordering</u>

- 2.3.1 BellSouth will make available to SUPRA electronic interfaces for the purpose of exchanging order information, including order status and completion notification, for non-complex and certain complex resale requests and certain network elements. Specifications for access and use of BellSouth's electronic interfaces are set forth at BellSouth's Interconnection Web site. The process by which the Parties will manage these electronic interfaces to include the development and introduction of new interfaces will be governed by the change management process as described in Section 2.7 below.
- 2.3.2 SUPRA shall place orders for services by submitting a LSR to BellSouth. BellSouth shall bill SUPRA an electronic service order charge at the rate set forth in the applicable Attachment to this Agreement for each LSR submitted by means of an electronic interface. BellSouth shall bill SUPRA a manual service order charge at the rate set forth in the applicable Attachment to this Agreement for each LSR submitted by means other than the electronic Interfaces (e.g., mail, fax, courier, etc.). An individual LSR will be identified for billing purposes by its PON.

Version: 4Q05 Standard ICA

- 2.3.2.1 SUPRA may submit an LSR to request that a customer's service be temporarily suspended, denied, or restored. Alternatively, SUPRA may submit a list of such customers if SUPRA provides a separate PON for each location on the list.

 BellSouth will bill an electronic or manual service order charge for each location.
- 2.3.2.2 BellSouth will bill the electronic or manual service order charge, as applicable, for an LSR, regardless of whether that LSR is later supplemented, clarified or cancelled.
- 2.3.2.3 Notwithstanding the foregoing, BellSouth will not bill an additional electronic or manual service order charge for supplements to any LSR submitted to clarify, correct, change or cancel a previously submitted LSR.
- 2.3.2.4 BellSouth shall return a Firm Order Confirmation (FOC) or LSR clarification in accordance with the applicable performance intervals referenced in Attachment 9. SUPRA shall provide to BellSouth a FOC within forty-eight (48) hours of the receipt from BellSouth of a complete and accurate LSR, exclusive of Saturdays, Sundays and holidays. After January 1, 2008, SUPRA shall provide to BellSouth an FOC within 24-hours exclusive of Saturdays, Sundays and holidays. SUPRA shall provide to BellSouth an LSR clarification within forty-eight (48) hours of the receipt from BellSouth of an incomplete and inaccurate LSR, exclusive of Saturdays, Sundays and holidays. After January 1, 2008, SUPRA shall provide to BellSouth an LSR clarification within twenty-four (24) hours, exclusive of Saturdays, Sundays and holidays
- 2.3.2.5 OSS Rates. BellSouth shall bill SUPRA OSS rates pursuant to the terms and conditions of this Agreement. Rates for OSS are set forth in Exhibit A of Attachment 2 of this Agreement. SUPRA shall bill BellSouth a single manual OSS charge per LSR associated with the "port back" of a telephone number to BellSouth as set forth in Exhibit A of Attachment 2 of this Agreement, until such time as electronic ordering is established between SUPRA to BellSouth, at which time the applicable electronic OSS charge set forth in Exhibit A of Attachment 2 of this Agreement would apply. To the extent that SUPRA performs another OSS function for BellSouth that BellSouth performs for SUPRA, the Parties shall amend this Agreement to include such function subject to the same rates, terms and conditions that apply to BellSouth under this Agreement.

2.4 Provisioning

2.4.1 BellSouth shall provision services during its regular working hours. To the extent SUPRA requests provisioning of service to be performed outside BellSouth's regular working hours, or the work so requested requires BellSouth's technicians or project managers to work outside of regular working hours, overtime charges set forth in BellSouth's intrastate Access Services Tariff, Section E13.2, shall apply. Notwithstanding the foregoing, if such work is performed outside of regular working hours by a BellSouth technician or project manager during his or

Version: 4Q05 Standard ICA

her scheduled shift and BellSouth does not incur any overtime charges in performing the work on behalf of SUPRA, BellSouth will not assess SUPRA additional charges beyond the rates and charges specified in this Agreement. Where a BellSouth technician and SUPRA technician coordinate a meet and the BellSouth technician does not appear within the allotted window of time, SUPRA may charge BellSouth at the same rate as BellSouth would charge SUPRA if the SUPRA technician did not appear as appointed.

- 2.4.1.1 BellSouth will call the SUPRA maintenance and repair center with notification in the event that a BellSouth maintenance and repair technician is unable to keep a scheduled repair visit within the same time frames BellSouth provides such notice to itself, its own customers, its affiliates and to any other CLEC. If a scheduled repair visit is missed, SUPRA may escalate to BellSouth for expedited repair and a revised estimated completion time.
- In the event BellSouth must dispatch to the customer's location more than once due to incorrect or incomplete information provided by SUPRA (e.g., incomplete address, incorrect contact name/number, etc.), BellSouth will bill SUPRA for each additional dispatch required to provision the circuit due to the incorrect/incomplete information provided. BellSouth will assess the applicable Maintenance of Service rates from BellSouth's FCC No. 1 Tariff, Section 13.3.1.
- 2.4.3 <u>Cancellation Charges.</u> If SUPRA cancels an LSR for network elements or resold services subsequent to BellSouth's generation of a service order, any costs incurred by BellSouth in conjunction with provisioning of Services as requested on the cancelled LSR will be recovered in accordance with the cancellation methodology set forth in the Cancellation Charge Percentage Chart found on BellSouth's Interconnection Web site. In addition, BellSouth reserves the right to assess cancellation charges if SUPRA fails to respond within nine (9) business days to a Missed Appointment order notification.
- 2.4.3.1 Notwithstanding the foregoing, if SUPRA places an LSR based upon BellSouth's loop makeup information, and such information is inaccurate resulting in the inability of BellSouth to provision the network elements requested and another spare compatible facility cannot be found with the transmission characteristics of the network elements originally requested, cancellation charges described in this Section shall not apply. Where SUPRA places a single LSR for multiple network elements or services based upon loop makeup information, and information as to some, but not all, of the network elements or services is inaccurate, if BellSouth cannot provision the network elements or services that were the subject of the inaccurate loop makeup information, SUPRA may cancel its request for those network elements or services without incurring cancellation charges as described in this Section. In such instance, should SUPRA elect to cancel the entire LSR,

Version: 4Q05 Standard ICA

cancellation charges as described in this Section shall apply to those elements and services that were not the subject of inaccurate loop makeup.

- 2.4.4 Service Date Advancement Charges (Expedites). For Service Date Advancement requests by SUPRA, Service Date Advancement charges will apply for intervals less than the standard interval as outlined in the BellSouth Product and Services Interval Guide. The charges are as set forth in Exhibit A of Attachment 2.
- 2.4.5 Order Modification Charges. If SUPRA modifies an order after being sent a FOC from BellSouth, the Order Modification Charge (OMC) or Order Modification Charge Additional Dispatch (OMCAD) will be paid by SUPRA in accordance with Exhibit A of Attachment 2.
- 2.5 <u>Maintenance and Repair</u>
- 2.5.1 BellSouth will make available to SUPRA electronic interfaces for the purpose of reporting and monitoring service troubles. Specifications for access and use of BellSouth's maintenance and repair electronic interfaces are set forth at BellSouth's Interconnection Web site. The process by which the Parties will manage these electronic interfaces to include the development and introduction of new interfaces will be governed by the change management process as described in Section 2.7 below. Requests for trouble repair are billed in accordance with the provisions of this Agreement. BellSouth and SUPRA agree to adhere to BellSouth's Operational Understanding. The Operational Understanding may be accessed via BellSouth's Interconnection Web site.
- 2.5.2 If SUPRA reports a trouble on a BellSouth Network Element and no trouble is found in BellSouth's network, BellSouth will charge SUPRA a Maintenance of Service Charge for any dispatching and testing (both inside and outside the CO) required by BellSouth in order to confirm the Network Element's working status. BellSouth will assess the applicable Maintenance of Service rates from BellSouth's FCC No.1 Tariff, Section 13.3.1. If BellSouth informs SUPRA—that no trouble is found and it is ultimately determined that a BellSouth trouble did exist on the Network Element within a thirty (30) day period of BellSouth's first no trouble found response, and if SUPRA can prove a BellSouth trouble existed per the original report and if SUPRA provides the original an subsequent trouble ticket numbers and support for its position, SUPRA may use the billing dispute process to recover the maintenance of service charges associated with the trouble reports.
- 2.5.3 In the event BellSouth must dispatch to the customer's location more than once due to incorrect or incomplete information provided by SUPRA (e.g., incomplete address, incorrect contact name/number, etc.), BellSouth will bill SUPRA for each additional dispatch required to repair the circuit due to the incorrect/incomplete information provided. BellSouth will assess the applicable Maintenance of Service rates from BellSouth's FCC No. 1 Tariff, Section 13.3.1.

Version: 4Q05 Standard ICA

- 2.6 <u>Billing.</u> BellSouth will provide SUPRA nondiscriminatory access to billing information as specified in Attachment 7.
- 2.7 <u>Change Management.</u> The Parties agree that the collaborative change management process known as the Change Control Process (CCP) will be used to manage changes to existing interfaces, introduction of new interfaces and retirement of interfaces. The Parties agree to comply with the provisions of the documented CCP as may be amended from time to time and incorporated herein by reference. The change management process will cover changes to BellSouth's electronic interfaces, BellSouth's testing environment, associated manual process improvements, and relevant documentation. The process will define a procedure for resolution of change management disputes. Documentation of the CCP as well as related information and processes will be clearly organized and readily accessible to SUPRA at BellSouth's Interconnection Web site.
- 2.8 <u>Rates.</u> Unless otherwise specified herein, charges for the use of BellSouth's OSS, and other charges applicable to pre-ordering, ordering, provisioning and maintenance and repair, shall be at the rates set forth in the applicable Attachment of this Agreement.
- 2.9 The Commissions in some states have ordered per element manual additive nonrecurring charges for Network Elements and Other Services ordered by means other than one of the interactive interfaces. These ordered Network Elements and Other Services manual additive nonrecurring charges will apply in these states, rather than the charge per LSR. The per element charges are listed in Exhibit A of Attachment 2.

3. Miscellaneous

- Pending Orders. To the extent that the ordering Party submits an LSR with incomplete, incorrect or conflicting information, the billing Party will return the LSR to the ordering Party for clarification. The billing Party shell-respond to the request for clarification within thirty (30) days by submitting a supplemental LSR. If the ordering Party does not submit a supplement LSR within thirty (30) days, the billing Party will cancel the original LSR and the ordering Party shall be required to submit a new LSR, with a new PON.
- 3.2 <u>Single Point of Contact.</u> SUPRA will be the single point of contact with BellSouth for ordering activity for network elements and other services used by SUPRA to provide services to its customers, except that BellSouth may accept a request directly from another CLEC, or BellSouth, acting with authorization of the affected customer. SUPRA and BellSouth shall each execute a blanket LOA with respect to customer requests so that prior proof of customer authorization will not be necessary with every request (except in the case of a local service freeze). The Parties shall each be entitled to adopt their own internal processes for verification

Version: 4Q05 Standard ICA

of customer authorization for requests, provided, however, that such processes shall comply with applicable state and federal law and industry and regulatory guidelines. Pursuant to a request from another carrier, BellSouth may disconnect any network element being used by SUPRA to provide service to that customer and may reuse such network elements or facilities to enable such other carrier to provide service to the customer. BellSouth will timely notify SUPRA that such a request has been processed but will not be required to notify SUPRA in advance of such processing.

- 3.2.1 Neither Party shall prevent or delay a customer from migrating to another carrier because of unpaid bills, denied service, or contract terms.
- 3.2.2 <u>Use of Facilities.</u> When a customer of SUPRA elects to discontinue service and to transfer service to another local exchange carrier, including BellSouth, BellSouth shall have the right to reuse the facilities provided to SUPRA by BellSouth. In addition, where BellSouth provides local switching, BellSouth may disconnect and reuse facilities when the facility is in a denied state and BellSouth has received a request to establish new service or transfer service from a customer or from a CLEC. BellSouth will notify SUPRA that such a request has been processed after the disconnect order has been completed.
- Contact Numbers. The Parties agree to provide one another with toll-free nation-wide (50 states) contact numbers for the purpose of ordering, provisioning and maintenance of services. Contact numbers for maintenance/repair of services shall be staffed twenty-four (24) hours per day, seven (7) days per week. BellSouth will close trouble tickets after making a reasonable effort to contact SUPRA for authorization to close a ticket. BellSouth will place trouble tickets in delayed maintenance status after making a reasonable effort to contact SUPRA to request additional information or to request authorization for additional work deemed necessary by BellSouth.
- 3.4 <u>Subscription Functions.</u> In cases where BellSouth performs subscription functions for an IXC (i.e., PIC and LPIC changes via Customer Account Record Exchange (CARE)), BellSouth will in all possible instances provide the affected IXCs with the OCN of the local provider for the purpose of obtaining customer billing account and other customer information required under subscription requirements.
- 3.4.1 When SUPRA's customer, served by resale or loop and port combinations, changes its PIC or LPIC, and per BellSouth's FCC or state tariff the interexchange carrier elects to charge the customer the PIC or LPIC change charge, BellSouth will bill the PIC or LPIC change charge to SUPRA, which has the billing relationship with that customer, and SUPRA may pass such charge to the customer.

Version: 4Q05 Standard ICA

Attachment 7

Billing

Version: 4Q05 Standard ICA

TABLE OF CONTENTS

1.	Payment and Billing Arrangements	3
2.	Billing Disputes	. 10
3.	RAO Hosting	10
4.	Optional Daily Usage File	. 14
5	Access Daily Usage File (ADUF)	. 17
6.	Rates for ODUF and ADUF	. 19
Rat	tesExhibi	t A

Version: 4Q05 Standard ICA

BILLING

1. Payment and Billing Arrangements

The terms and conditions set forth in this Attachment shall apply to all services ordered and provisioned pursuant to this Agreement.

- BellSouth will bill through the Carrier Access Billing System (CABS), Integrated Billing System (IBS) and/or the Customer Records Information Systems (CRIS) depending on the particular service(s) provided to SUPRA under this Agreement. BellSouth will format all bills in CABS Billing Output Specification (CBOS) Standard or CLUB/EDI format, depending on the type of service provided. For those services where standards have not yet been developed, BellSouth's billing format may change in accordance with applicable industry standards.
- 1.1.1 Except as otherwise agreed to by the Parties, for any service(s) BellSouth receives from SUPRA, SUPRA shall bill BellSouth in CBOS format.
- 1.1.2 Any switched access charges associated with interexchange carrier access to the resold local exchange lines will be billed by, and due to BellSouth.
- 1.1.3 BellSouth will render bills each month on established bill days for each of SUPRA's accounts. If either Party requests multiple billing media or additional copies of the bills, the billing Party will provide these at the rates set forth in BellSouth's FCC No. 1 Tariff, Section 13.3.6.3, except for resold services which shall be at the rates set forth in BellSouth's Non-Regulated Services Pricing List N6.
- 1.1.4 Except as otherwise agreed to by the Parties, BellSouth will bill SUPRA in advance for all services to be provided during the ensuing billing period except charges associated with service usage and nonrecurring charges, which will be billed in arrears.
- 1.1.4.1 For resold services, charges for services will be calculated on an individual customer account level, including, if applicable, any charge for usage or usage allowances. BellSouth will also bill SUPRA, and SUPRA will be responsible for and remit to BellSouth, all charges applicable to said services including but not limited to 911 and E911 charges, EUCL charges, federal subscriber line charges, telecommunications relay charges, and franchise fees, unless otherwise ordered by a Commission.
- 1.1.5 BellSouth will not perform billing and collection services for SUPRA as a result of the execution of this Agreement.
- 1.2 <u>Establishing Accounts.</u> Prior to the inauguration of service or, thereafter, upon BellSouth's request, SUPRA shall complete the BellSouth Credit Profile (BellSouth form) and provide information to BellSouth regarding SUPRA's credit

and financial condition. After submitting a credit profile and and executing a guaranty agreement for Weekly Payments (as defined and outlined in 1.3.2.2 below), and after receiving certification as a local exchange carrier from the appropriate Commission, SUPRA will provide the appropriate BellSouth Local Contract Manager responsible for new CLEC activation, the necessary documentation to enable BellSouth to establish accounts for Local Interconnection, Network Elements and Other Services and/or resold services. Such documentation shall include the Application for Master Account, if applicable, proof of authority to provide Telecommunications Services, the appropriate OCN for each state as assigned by the NECA, CIC, if applicable, ACNA, if applicable, BellSouth's blanket form LOA, Misdirected Number form, and a tax exemption certificate, if applicable. Notwithstanding anything to the contrary in this Agreement, SUPRA may not order services under a new account established in accordance with this Section until thirty (30) days after all information specified in this Section is received from SUPRA.

- 1.2.1 <u>ACNAs.</u> SUPRA shall provide BellSouth with documentation from Telcordia identifying the ACNA assigned to it by Telcordia (as applicable) in the same legal name as reflected in the preamble to this Agreement. Such ACNA will be used by SUPRA to order services pursuant to this Agreement and will not be shared by SUPRA with another entity.
- 1.2.2 Company Identifiers. If SUPRA needs to change, add to, eliminate or convert its OCN(s), ACNAs and other identifying codes (collectively "Company Identifiers") under which it operates when SUPRA has already been conducting business utilizing those Company Identifiers, SUPRA shall pay all charges as a result of such change, addition, elimination or conversion to the new Company Identifiers. Such charges include, but are not limited to, all time required to make system updates to all of SUPRA's customer records and any other changes to BellSouth systems or SUPRA records, and will be handled in a separately negotiated agreement.
- 1.2.3 Tax Exemption. It is the responsibility of SUPRA to provide BellSouth with a properly completed tax exemption certificate at intervals required by the appropriate taxing authorities. A tax exemption certificate must be supplied for each individual SUPRA entity purchasing Services under this Agreement. Upon BellSouth's receipt of a properly completed tax exemption certificate, subsequent billings to SUPRA will not include those taxes or fees from which SUPRA is exempt. Prior to receipt of a properly completed exemption certificate, BellSouth shall bill, and SUPRA shall pay all applicable taxes and fees. In the event that SUPRA believes that it is entitled to an exemption from and refund of taxes with respect to the amount billed prior to BellSouth's receipt of a properly completed exemption certificate, BellSouth shall assign to SUPRA its rights to claim a refund of such taxes. If applicable law prohibits the assignment of tax refund rights or requires the claim for refund of such taxes to be filed by BellSouth, BellSouth shall, after receiving a written request from SUPRA and at SUPRA's sole expense,

Version: 4005 Standard ICA

pursue such refund claim on behalf of SUPRA, provided that SUPRA promptly reimburses BellSouth for any costs and expenses incurred by BellSouth in pursuing such refund claim, and provided further that BellSouth shall have the right to deduct any such outstanding costs and expenses from the amount of any refund obtained prior to remitting such refund to SUPRA. SUPRA shall be solely responsible for the computation, tracking, reporting and payment of all taxes and fees associated with the services provided by SUPRA to its customers.

- 1.2.4 At least sixty (60) days prior to the expiration of the guaranty agreement, the Parties agree to amend this Agreement to reflect any changes applicable to the guaranty agreement provided by a SUPRA guarantor. As security under this Agreement, SUPRA shall renew such guaranty agreement for Weekly Payments or negotiate an alternative security suitable to BellSouth.
- 1.3 Weekly Payment and Guaranty. In lieu of a deposit on behalf of Supra, Supra's deposit required pursuant to this agreement shall take the form of Weekly Payments (as that term is defined in this Attachment 7). Such Weekly Payments shall initially be supplemented by an additional corporate guaranty executed by Supra's parent company, or third party, any of which has the financial requirements acceptable to BellSouth. Such guaranty shall be in an amount agreed upon by the Parties, and shall not exceed two months' estimated billing for Supra.
- 1.3.1 Payment Responsibility. Payment of all charges will be the responsibility of SUPRA. SUPRA shall pay invoices by utilizing wire transfer services, automatic clearing house services or by check via overnight delivery. BellSouth will not become involved in billing disputes that may arise between SUPRA and SUPRA's customer.
- Late Payment. If any portion of the payment is not received by BellSouth on or before the payment due date as set forth above, or if any portion of the payment is received by BellSouth in funds that are not immediately available to BellSouth, then a late payment and/or interest charge shall be due to BellSouth. The late payment and/or interest charge shall apply to the portion of the payment not received and shall be assessed as set forth in Section A2 of BellSouth's GSST, Section B2 of the Private Line Service Tariff or Section E2 of the BellSouth intrastate Access Services Tariff, or, to the extent there is no analogous service in such Tariffs, pursuant to the applicable state law. In addition to any applicable late payment and/or interest charges, SUPRA may be charged a fee for all returned checks at the rate set forth in Section A2 of BellSouth's GSST or pursuant to the applicable state law.
- 1.3.3 This section shall serve as a guideline for Weekly Payments (as defined herein) by SUPRA to BellSouth, and any such agreement on amounts of payments or contemplation of application of Weekly Payments shall govern the Parties' relationship and shall supersede this section for payment. To the extent Weekly Payments are used between the Parties, a separate agreement shall be executed

Version: 4Q05 Standard ICA

incorporating the payment terms between the Parties using the guidelines set forth in this section. If there is a conflict between this Agreement and such separate agreement, the separate agreement shall govern unless expressly stated otherwise in such separate agreement.

- 1.3.4 Commencing on the first Friday following the week in which the Effective Date occurs, and on each consecutive Friday thereafter, except as noted in 1.3.4.2, SUPRA shall make payments (collectively, the "Weekly Payments") as further explained in this section. The Weekly Payment amount will be based on the dollar amount agreed to by the Parties in a separate agreement, and calculated based on the prior month's actual billing as the surrogate for calculating the Weekly Payment.
- 1.3.4.1 SUPRA must still pay all invoices in full at NET 30. SUPRA will advise BellSouth of the amount and to which "Billing Account Number" to apply the Weekly Payments. All payments from SUPRA are due to BellSouth by check via over night delivery.
- 1.3.4.2 In months where there are 5 weeks, the total payment will continue to be divided by 4 for consistency and SUPRA will make their payment on the first 4 Fridays of the month. If a Weekly Payment date falls on a holiday, the Weekly Payment shall be made on Thursday.
- 1.3.4.3 SUPRA will notify BellSouth SUPRA of the Weekly Payment amounts due for the next month no later than the last workday of each month.
- 1.3.5 Disputed Charges associated with Weekly Payments.
- 1.3.5.1 **Disputed Charges.** For purposes of this section, disputed charges subject to the following calculations include late payment charges and interest, provided, however, that the late payment charges and interest associated with a particular dispute will not be included in any calculation of the amount SUPRA must pay when the dispute has been pending for more than 90 days. The 90 days shall be calculated from the date that the dispute was filed with BellSouth. Any disputes either filed with a state regulatory commission or as result of back billings for periods prior to the Effective Date shall not be included in the dispute calculations set forth in this section.
 - (a) If the Disputed Charges are equal to 6% or less of the prior months current charges, SUPRA will subtract the full amount of the Disputed Charges from the Weekly Payment calculation.
 - (b) If the Disputed Charges are greater than 6% of the prior months current charges, SUPRA will subtract 50% of the amount of the Disputed Charges from the Weekly Payment calculation. For example, if the total disputed amount is 7%,

Version: 4Q05 Standard ICA

- SUPRA will subtract 3.5% or 50% of the disputed amount from the payment calculation.
- (c) If the total amount billed by BellSouth to SUPRA for a given month is greater than 125% of the prior six month's average monthly invoices, and the Disputed Charges for that month exceed 6% of said total amount, SUPRA may, at its sole election, subtract from the Weekly Payment calculation either: (i) 50% of the total of the disputed charges for that month or (ii) 50% of the average of the prior six months of disputes filed by SUPRA.
- 1.3.6 **True Up.** True up meetings will be held quarterly beginning 60 days after closing and quarterly thereafter between the 8th and 15th after the quarter ending. Realizing that there will be months where the Weekly Payment totals may be less or more than the prior months billing the True Up meetings are to reconcile invoices, payments and disputed dollars for the prior months. BellSouth and SUPRA will agree on whether or not the Weekly Payment amounts need to be increased or decreased to accommodate for over or under billing.
- 1.3.7 Event of Default. It shall be an "Event of Default" hereunder if any of the following events shall occur:

A Weekly Payment is not received by BellSouth by 5:00 p.m. Eastern Time on the applicable payment due date. If a Weekly Payment is not received on the applicable due date, BellSouth shall send SUPRA a default notice via email to: Marshall Howard (mhoward@cleartel.com). SUPRA on the following day and SUPRA must make the payment via wire transfer by 5:00 p.m. on that day to cure the default.

- 1.3.7.1 SUPRA, its parent company, or its guarantor fail to perform or observe any other covenant, agreement or condition contained in this Agreement and such failure continues for a period of 5 business days after the defaulting party's receipt of written notice from BellSouth of such failure;
- 1.3.7.2 SUPRA, its parent company, or its guarantor shall: (i) admit in writing its inability to pay its debts generally as they become due, (ii) file a petition or commence a voluntary case seeking relief under the Federal Bankruptcy Code, as now constituted or hereafter amended, or any other applicable Federal or state bankruptcy or insolvency law or other similar law, (iii) consent to the entry of an order for relief under any law referred to in (ii) above, or to the filing of any such petition or to the appointment or taking possession of a receiver, liquidator, assignee, trustee, custodian (or other similar official) of SUPRA, its parent company, or its guarantor of all or substantially all of their respective property, (iv) fail generally to pay its debts as such debts become due, or take corporate action in furtherance of any such action, or (v) make an assignment for the benefit of its creditors; or

- 1.3.7.3 An involuntary case shall be commenced in respect of SUPRA, its parent company, or its guarantor under the Federal Bankruptcy Code, as now constituted or hereafter amended, or any other applicable Federal or state bankruptcy or insolvency law or other similar law, or a decree or order shall be entered by a court appointing a receiver, liquidator, assignee, trustee (or similar official) of SUPRA, its parent company, or guarantor or of all or substantially all of their respective property, or ordering the winding-up or liquidation of its affairs and either (i) such involuntary case shall not be dismissed or such decree or order shall not be vacated or set aside or stayed within a period of 60 days from the date of commencement of such case or entry of such decree or order or (ii) an order for relief shall be entered in such involuntary case under any law referred to above;
- 1.3.7.4 In Event of Default as set forth in Section 1.3.7, and in each and every such case, at the option of BellSouth, in addition to any other remedies BellSouth has, except as prohibited by applicable law, BellSouth may immediately begin termination of service provided to SUPRA as set forth below and seek payment from, SUPRA, the parent company or guarantor in accordance with the terms of the guaranty agreement, for any and all outstanding charges due and owing to BellSouth from SUPRA, as the case may be. If, after BellSouth has begun the termination process, but prior to denial of dial tone, SUPRA pays all due and unpaid Weekly Payments (independent of any payments made to BellSouth by the parent company or guarantor pursuant to the guaranty agreement), BellSouth shall discontinue the termination process, restore LENS to SUPRA and provide notice to the parent company and guarantor that the Weekly Payment(s) have been made. If the parent company or guarantor make the payment pursuant to the guaranty agreement and such payment is received by BellSouth prior to payment by SUPRA of all due and unpaid Weekly Payments and SUPRA subsequently pays such due and unpaid Weekly Payments prior to denial of dial tone, the payment made by the parent company or guarantor pursuant to the guaranty agreement will be returned to the parent company or guarantor, as appropriate, and the guaranty agreement shall otherwise remain in full force and effect in accordance with its terms.

Timeline for Termination Following Event of Default:

- a) Day 0: Weekly Payment due but not paid by SUPRA by 5:00 p.m. Eastern Standard Time.
- b) Day 1: BellSouth sends notice of Event of Default to SUPRA via email.
- c) Day 2: (a) Event of Default not cured; (b) BellSouth sends notice of Event of Default to the parent company or guarantor thereby triggering the parent company or guarantor's guaranty agreement obligations; and (c) BellSouth sends notice of suspension of LENS to SUPRA via email.
- d) Day 18: BellSouth suspends SUPRA's LENS.

- e) Day 19: BellSouth sends notice to SUPRA that SUPRA's end users will be denied dial tone.
- f) Day 31: BellSouth denies dial tone to SUPRA's end users thereby completing the termination process.
- 1.4 <u>Discontinuing Service to SUPRA Except for discontinuance related to Section</u>
 1.3.7.4 Event of Default, the procedures for discontinuing service to SUPRA are as follows:
- 1.4.1 In order of severity, Suspend/Suspension, Discontinue/Discontinuance and Terminate/Termination are defined as follows for the purposes of this Attachment:
- Suspend/Suspension is the temporary restriction of the billed Party's access to the ordering systems and/or access to the billed Party's ability to initiate PIC-related changes. In addition, during Suspension, pending orders may not be completed and orders for new service or changes to existing services may not be accepted.
- Discontinue/Discontinuance is the denial of service by the billing Party to the billed Party that will result in the disruption and discontinuation of service to the billed Party's customers. Additionally, at the time of Discontinuance, BellSouth will remove any Local Service Freezes in place on the billed Party's customers.
- 1.4.4 Terminate/Termination is the disconnection of service by the billing Party to the billed Party.
- 1.4.5 Except as otherwise provided for in specific provisions of this Agreement that address suspension or termination of services, each Party reserves the right to suspend or terminate service in the event of prohibited, unlawful or, in the case of resold services, improper use of the other Party's facilities or service (e.g., making calls in a manner reasonably to be expected to frighten, abuse, torment or harass another, etc.) as described under the providing Party's tariff, abuse of the other Party's facilities, or any violation or noncompliance with this Agreement and/or each Party's tariffs, where applicable. Upon detection of such use, the detecting Party will provide written notice to the other Party that additional applications for service may be refused, that any pending orders for service may not be completed, and/or that access to ordering systems may be suspended if such use is not corrected or ceased by the fifteenth (15th) day following the date of the notice. In addition, the detecting Party may, at the same time, provide written notice to the person designated by the other Party to receive notices of noncompliance that the detecting Party may terminate the provision of existing services to the other Party if such use is not corrected or ceased by the thirtieth (30th) day following the date of the initial notice. Notwithstanding the foregoing, if the Party that receives the notice disagrees with the issuing Party's allegations, it shall provide written notice to the issuing Party stating the reasons therefor. Upon delivery of such notice of dispute, the foregoing provisions regarding suspension and termination will be

Version: 4Q05 Standard ICA

stayed, and the Parties shall work in good faith to resolve any dispute over such allegations and/or the action to be taken. If the Parties are unable to resolve such dispute amicably, the issuing Party shall proceed, if at all, pursuant to the dispute resolution provisions set forth in the General Terms and Conditions to this Agreement.

- 1.4.6 In the case of Discontinuance of services, all billed charges, as well as applicable disconnect charges, shall become due.
- 1.4.7 SUPRA is solely responsible for notifying the customer of the Discontinuance of service. In the event of restoral of service, applicable restoral charges as set forth in Section A4 of BellSouth's GSST, then BellSouth will reestablish service for SUPRA.

2. Billing Disputes

- SUPRA shall electronically submit all billing disputes to BellSouth using the form specified by BellSouth. In the event of a billing dispute, the Parties will endeavor to resolve the dispute within sixty (60) days of the notification date. Within five (5) business days of BellSouth's denial, or partial denial, of the billing dispute, if SUPRA is not satisfied with BellSouth's resolution of the billing dispute or if no response to the billing dispute has been received by SUPRA by such sixtieth (60th) day, SUPRA must pursue the escalation process as outlined in the Billing Dispute Escalation Matrix, set forth on BellSouth's Interconnection Services Web site, or the billing dispute shall be considered denied and closed, but subject to reopening and reconsideration upon request provided such request is made within 60 days of when BellSouth notified or should have CLEC or resolution. If, after escalation, the Parties are unable to reach resolution, then the aggrieved Party, if it elects to pursue the dispute shall pursue dispute resolution in accordance with General Terms and Conditions.
- 2.2 For purposes of this Section 0, a billing dispute means a reported dispute submitted pursuant to Section 2.1 above of a specific amount of money actually billed by BellSouth. The billing dispute must be clearly explained by SUPRA and supported by written documentation, which clearly shows the basis for disputing charges. The determination as to whether the billing dispute is clearly explained or clearly shows the basis for disputing charges shall be within BellSouth's sole reasonable discretion. Disputes that are not clearly explained or those that do not provide complete information may be rejected by BellSouth. Claims by SUPRA for damages of any kind will not be considered a billing dispute for purposes of this Section. If BellSouth resolves the billing dispute, in whole or in part, in favor of SUPRA, any credits and interest due to SUPRA as a result therof shall be applied to SUPRA's account by BellSouth upon resolution of the billing dispute.

3. RAO Hosting

Version: 4Q05 Standard ICA

- 3.1 Centralized Message Distribution System (CMDS) is a national message exchange system administered by Telcordia Technologies (Telcordia) used to transmit alternately billed calls (e.g., credit card, third number and collect) from the Earning Company, as defined herein, to the Billing Company, as defined herein, to permit the Earning Company and the Billing Company to receive appropriate compensation. It is also used to transmit access records from one company to another.
- 3.2 Direct Participants are Telecommunications carriers that exchange data directly with other Direct Participants via the CMDS Data Center and may act as host companies (Host) for those Telecommunications carriers that do not exchange data directly via the CMDS Data Center (Indirect Participants).
- 3.3 RAO Hosting is a hosting relationship where an Indirect Participant sends and receives CMDS eligible messages to and from its Host, who then interfaces, on behalf of the Indirect Participant, with other Direct Participants for distribution and collection of these messages. RAO Hosting also includes the Direct Participant's provision of revenue settlements functions (compensation) for alternately billed calls based upon reports generated by Credit Card and Third Number Settlement (CATS) and Non-InterCompany Settlement (NICS) as described herein. CATS and NICS are collectively referred to as Intercompany Settlements.
- The CATS System is a national system administered by Telcordia, used to settle revenues for calls that are sent from one CMDS Direct Participant to another for billing. CATS applies to calls that originate within one Regional Bell Operating Company's (RBOC) territory, as defined at Divestiture, and bill in another RBOC's territory. CATS calculates the amounts due to Earning Companies (i.e., billed revenue less the billing and collection fee). For alternately billed calls, the originating company, whose facilities are used to place the call, is the Earning Company and the company that puts the charges on the customer's bill is the Billing Company
- 3.5 The NICS is the national system administered by Telcordia that is used in the settlement of revenues for calls that are originated and billed by two (2) different local exchange carriers (LEC) within a single Direct Participant's territory to another for billing. NICS applies to calls involving another LEC where the Earning Company and the Billing Company are located within BellSouth's territory.
- 3.6 RAO Hosting, CATS and NICS services provided to SUPRA by BellSouth will be in accordance with the methods and practices regularly applied by BellSouth to its own operations during the term of this Agreement, including such revisions as may be made from time to time by BellSouth.
- 3.7 SUPRA shall furnish all relevant information required by BellSouth for the provision of RAO Hosting, CATS and NICS.

Version: 4Q05 Standard ICA

- 3.8 Charges or credits, as applicable, will be applied by BellSouth to SUPRA on a monthly basis in arrears. Amounts due (excluding adjustments) are due on or before the next bill date.
- 3.9 SUPRA must have its own unique hosted RAO code. Where BellSouth is the selected CMDS interfacing host, SUPRA must request that BellSouth establish a unique hosted RAO code for SUPRA. Such request shall be in writing to the BellSouth RAO Hosting coordinator and must be submitted at least eight (8) weeks prior to provision of services pursuant to this Section. Services shall commence on a date mutually agreed by the Parties.
- 3.10 BellSouth will receive messages from SUPRA that are to be processed by BellSouth, another Local Exchange Carrier (LEC) in the BellSouth region or a LEC outside the BellSouth region. SUPRA shall send all messages to BellSouth no later than sixty (60) days after the message date.
- 3.11 BellSouth will perform invoice sequence checking, standard EMI format editing, and balancing of message data with the EMI trailer record counts on all data received from SUPRA.
- 3.12 All data received from SUPRA that is to be processed or billed by another LEC within the BellSouth region will be distributed to that LEC in accordance with the Agreement(s) in effect between BellSouth and the involved LEC.
- 3.13 All data received from SUPRA that is to be placed on the CMDS network for distribution outside the BellSouth region will be handled in accordance with the agreement(s) in effect between BellSouth and its connecting contractor.
- 3.14 BellSouth will receive messages from the CMDS network that are destined to be processed by SUPRA and will forward them to SUPRA on a daily basis for processing.
- 3.15 Transmission of message data between BellSouth and SUPRA will be distributed via FTP mailbox. It will be created on a daily basis Monday through Friday, except holidays. Details such as dataset name and delivery schedule will be addressed during negotiations of the distribution medium. If BellSouth determines the Secure FTP Mailbox is nearing capacity levels, BellSouth may move SUPRA to CONNECT:Direct file delivery.
- 3.15.1 If SUPRA is moved to CONNECT:Direct, data circuits (private line or dial-up) may be required between BellSouth and SUPRA for the purpose of data transmission. Where a dedicated line is required, SUPRA will be responsible for ordering the circuit, overseeing its installation and coordinating the installation with BellSouth. SUPRA will also be responsible for any charges associated with this line. Equipment required on the BellSouth end to attach the line to the mainframe computer and to transmit successfully ongoing will be negotiated on an

Version: 4Q05 Standard ICA

individual case basis. Where a dial-up facility is required, dial circuits will be installed in the BellSouth data center by BellSouth and the associated charges assessed to SUPRA. Additionally, all message toll charges associated with the use of the dial circuit by SUPRA will be the responsibility of SUPRA. Associated equipment on the BellSouth end, including a modem, will be negotiated on an individual case basis between the Parties. All equipment, including modems and software, that is required on the SUPRA end for the purpose of data transmission will be the responsibility of SUPRA.

- 3.15.2 If SUPRA utilizes FTP for data file transmission, purchase of the FTP software will be the responsibility of SUPRA.
- 3.16 All messages and related data exchanged between BellSouth and SUPRA will be EMI formatted records and packed between appropriate EMI header and trailer records in accordance with accepted industry standards.
- 3.17 SUPRA will maintain recorded message detail necessary to recreate files provided to BellSouth for a period of three (3) calendar months beyond the related message dates.
- 3.18 Should it become necessary for SUPRA to send data to BellSouth more than sixty (60) days past the message date(s), SUPRA will notify BellSouth in advance of the transmission of the data. BellSouth will work with its connecting contractor and/or SUPRA, where necessary, to notify all affected LECs.
- 3.19 In the event that data to be exchanged between the two (2) Parties should become lost or destroyed, the Party responsible for creating the data will make every effort to restore and retransmit such data.
- 3.20 Should an error be detected by the EMI format edits performed by BellSouth on data received from SUPRA, the entire pack containing the affected data will not be processed by BellSouth. BellSouth will notify SUPRA of the error. SUPRA will correct the error(s) and will resend the entire pack to BellSouth for processing. In the event that an out-of-sequence condition occurs on subsequent packs, SUPRA will resend these packs to BellSouth after the pack containing the error has been successfully reprocessed by BellSouth.
- 3.21 In association with message distribution service, BellSouth will provide SUPRA with associated intercompany settlements reports (CATS and NICS) as appropriate.
- Notwithstanding anything in this Agreement to the contrary, in no case shall either Party be liable to the other for any direct or consequential damages incurred as a result of the obligations set out in this Section 3.
- 3.23 <u>Intercompany Settlements Messages</u>

Version: 4Q05 Standard ICA

- 3.23.1 Intercompany Settlements Messages facilitate the settlement of revenues associated with traffic originated from or billed by SUPRA as a facilities based provider of local exchange Telecommunications Services.
- 3.23.2 BellSouth will receive the monthly NICS and CATS reports from Telcordia on behalf of SUPRA and will distribute copies of these reports to SUPRA on a monthly basis.
- Through CATS, BellSouth will collect the revenue earned by SUPRA from the RBOC in whose territory the messages are billed, less a per message billing and collection fee of five cents (\$0.05), or such other amount as may be approved by the Direct Participants and Telcordia, on behalf of SUPRA. BellSouth will remit the revenue billed by SUPRA to the RBOC in whose territory the messages originated, less a per message billing and collection fee of five cents (\$0.05), or such other amount as may be approved by the Direct Participants and Telcordia, on behalf of SUPRA. These two (2) amounts will be netted together by BellSouth and the resulting charge or credit issued to SUPRA via a CABS miscellaneous bill on a monthly basis in arrears.
- 3.23.4 Through NICS, BellSouth will collect the revenue earned by SUPRA within the BellSouth territory from another LEC also within the BellSouth territory where the messages are billed, less a per message billing and collection fee of five cents (\$0.05), on behalf of SUPRA. BellSouth will remit the revenue billed by SUPRA within the BellSouth region to the LEC also within the BellSouth region, where the messages originated, less a per message billing and collection fee of five cents (\$0.05). These two (2) amounts will be netted together by BellSouth and the resulting charge or credit issued to SUPRA via a CABS miscellaneous bill on a monthly basis in arrears.
- 3.23.5 BellSouth and SUPRA agree that monthly netted amounts of less than fifty dollars (\$50.00) will not be settled.
- Rates. Rates for CMDS are as set forth in Exhibit A. If no rate is identified in this Attachment, the rate for the specific service or function will be as set forth in the applicable BellSouth tariff or as negotiated by the Parties upon request by either Party.

4. Optional Daily Usage File

- 4.1 Upon written request from SUPRA, BellSouth will provide the ODUF Services to SUPRA pursuant to the terms and conditions set forth in this section.
- 4.2 SUPRA shall furnish all relevant information required by BellSouth for the provision of the ODUF.
- 4.3 The ODUF feed provides SUPRA messages that were carried over the BellSouth network and processed by BellSouth for SUPRA.

Version: 4Q05 Standard ICA

Charges for the ODUF Service will appear on SUPRA's monthly bills for the 4.4 previous month's usage in arrears. The ODUF feed will contain both rated and unrated messages. All messages will 4.5 be in the standard ATIS EMI record format. Messages that error in the billing system of SUPRA will be the responsibility of 4.6 SUPRA. If, however, SUPRA should encounter significant volumes of errored messages that prevent processing by SUPRA within its systems, BellSouth will work with SUPRA to determine the source of the errors and the appropriate resolution. 4.7 **ODUF** Specifications ODUF Messages to be Transmitted. 4.7.1 The following messages recorded by BellSouth will be transmitted to SUPRA: 4.7.2 Message recording for per use/per activation type services (examples: Three-Way 4.7.2.1 Calling, Verify, Interrupt, Call Return, etc.) 4.7.2.2 Measured local calls; 4.7.2.3 Directory Assistance messages; 4.7.2.4 IntraLATA Toll: 4.7.2.5 WATS and 800 Service: 4.7.2.6 N11: 4.7.2.7 Information Service Provider Messages; 4.7.2.8 Operator Services Messages; Operator Services Message Attempted Calls; 4.7.2.9 4.7.2.10 Credit/Cancel Records; and 4.7.2.11 Usage for Mail Message Service 4.7.3 Rated Incollects (messages BellSouth receives from other revenue accounting offices) also appear on ODUF. Rated Incollects will be intermingled with BellSouth recorded rated and unrated usage. Rated Incollects will not be packed separately. BellSouth will perform duplicate record checks on records processed to ODUF. 4.7.4 Any duplicate messages detected will be deleted and not sent to SUPRA.

Version: 4Q05 Standard ICA

- 4.7.5 In the event that SUPRA detects a duplicate on ODUF they receive from BellSouth, SUPRA will drop the duplicate message and will not return the duplicate to BellSouth.
- 4.7.6 ODUF Physical File Characteristics
- 4.7.6.1 ODUF will be distributed to SUPRA via FTP. The ODUF feed will be a variable block format. The data on the ODUF feed will be in a non-compacted EMI format (175 byte format plus modules). It will be created on a daily basis Monday through Friday except holidays. Details such as dataset name and delivery schedule will be addressed during negotiations of the distribution medium. There will be a maximum of one (1) dataset per workday per OCN. If BellSouth determines the Secure FTP Mailbox is nearing capacity levels, BellSouth may move the SUPRA to CONNECT:Direct file delivery.
- 4.7.6.2 If the SUPRA is moved to CONNECT: Direct, data circuits (private line or dialup) will be required between BellSouth and SUPRA for the purpose of data transmission. Where a dedicated line is required, SUPRA will be responsible for ordering the circuit, overseeing its installation and coordinating the installation with BellSouth. SUPRA will also be responsible for any charges associated with this line. Equipment required on the BellSouth end to attach the line to the mainframe computer and to transmit messages successfully on an ongoing basis will be negotiated on an individual case basis. Any costs incurred for such equipment will be SUPRA's responsibility. Where a dial-up facility is required, dial circuits will be installed in the BellSouth data center by BellSouth and the associated charges assessed to SUPRA. Additionally, all message toll charges associated with the use of the dial circuit by SUPRA will be the responsibility of SUPRA. Associated equipment on the BellSouth end, including a modern, will be negotiated on an individual case basis between the Parties. All equipment, including modems and software, that is required on SUPRA's end for the purpose of data transmission will be the responsibility of SUPRA.
- 4.7.6.3 If SUPRA utilizes FTP for data file transmission, purchase of the FTP software will be the responsibility of SUPRA.
- 4.7.7 ODUF Packing Specifications
- 4.7.7.1 The data will be packed using ATIS EMI records. A pack will contain a minimum of one (1) message record or a maximum of ninety-nine thousand nine hundred and ninety-nine (99,999) message records plus a pack header record and a pack trailer record. One transmission can contain a maximum of ninety nine (99) packs and a minimum of one (1) pack.
- 4.7.7.2 The OCN, From RAO, and Invoice Number will control the invoice sequencing. The From RAO will be used to identify to SUPRA which BellSouth RAO is sending the message. BellSouth and SUPRA will use the invoice sequencing to

Version: 4Q05 Standard ICA

control data exchange. SUPRA will notify BellSouth of sequence failures identified by SUPRA and BellSouth will resend the data as appropriate.

- 4.7.8 ODUF Pack Rejection. SUPRA will notify BellSouth within one business day of rejected packs (via the mutually agreed medium). Packs could be rejected because of pack sequencing discrepancies or a critical edit failure on the Pack Header or Pack Trailer records (e.g. out-of-balance condition on grand totals, invalid data populated). Standard ATIS EMI error codes will be used. SUPRA will not be required to return the actual rejected data to BellSouth. Rejected packs will be corrected and retransmitted to SUPRA by BellSouth.
- 4.7.9 ODUF Control Data. SUPRA will send one confirmation record per pack that is received from BellSouth. This confirmation record will indicate SUPRA's receipt of the pack and acceptance or rejection of the pack. Pack Status Code(s) will be populated using standard ATIS EMI error codes for packs that were rejected by SUPRA for reasons stated in the above section.
- 4.7.10 ODUF Testing. Upon request from SUPRA, BellSouth shall send ODUF test files to SUPRA. The Parties agree to review and discuss the ODUF content and/or format. For testing of usage results, BellSouth shall request that SUPRA set up a production (live) file. The live test may consist of SUPRA's employees making test calls for the types of services SUPRA requests on ODUF. These test calls are logged by SUPRA, and the logs are provided to BellSouth. These logs will be used to verify the files. Testing will be completed within thirty (30) days from the date on which the initial test file was sent.

5 Access Daily Usage File (ADUF)

- 5.1 Upon written request from SUPRA, BellSouth will provide the ADUF Services to SUPRA pursuant to the terms and conditions set forth in this section.
- 5.2 SUPRA shall furnish all relevant information required by BellSouth for the provision of ADUF Services.
- 5.3 The ADUF provides SUPRA originating and terminating access and third party messages associated with a port that SUPRA has purchased from BellSouth.
- 5.4 Charges for ADUF Services will appear on SUPRA's monthly bills for the previous month's usage in arrears.
- Messages that error in the billing system of SUPRA will be the responsibility of SUPRA. If, however, SUPRA should encounter significant volumes of errored messages that prevent processing by SUPRA within its systems, BellSouth will work with SUPRA to determine the source of the errors and the appropriate resolution.
- 5.6 ADUF Messages to be Transmitted

Version: 4Q05 Standard ICA 11/30/05

- 5.6.1 The following messages recorded by BellSouth will be transmitted to SUPRA:
- 5.6.2 Recorded originating and terminating interstate and intrastate access records associated with Wholesale Switch Port Services and Wholesale Local Platform Services.
- 5.6.3 Recorded terminating access records for undetermined jurisdiction access records associated with Wholesale Switch Port Services and Wholesale Local Platform Services.
- BellSouth will perform duplicate record checks on records processed to ADUF. Any duplicate messages detected will be dropped and not sent to SUPRA.
- 5.6.5 In the event that SUPRA detects a duplicate on ADUF they receive from BellSouth, SUPRA will drop the duplicate message and will not return the duplicate to BellSouth.
- 5.7 <u>ADUF Physical File Characteristics</u>
- 5.7.1 ADUF will be distributed to SUPRA via Secure FTP Mailbox. The ADUF feed will be a fixed block format. The data on the ADUF feed will be in a non-compacted EMI format (210 bytes). It will be created on a daily basis Monday through Friday except holidays. Details such as dataset name and delivery schedule will be addressed during negotiations of the distribution medium. There will be a maximum of one (1) dataset per workday per OCN. If BellSouth determines the Secure FTP Mailbox is nearing capacity levels, BellSouth may move the SUPRA to CONNECT: Direct file delivery.
- If the SUPRA is moved to CONNECT: Direct, data circuits (private line or dial-5.7.2 up) will be required between BellSouth and SUPRA for the purpose of data transmission. Where a dedicated line is required, SUPRA will be responsible for ordering the circuit, overseeing its installation and coordinating the installation with BellSouth. SUPRA will also be responsible for any charges associated with this line. Equipment required on the BellSouth end to attach the line to the mainframe computer and to transmit messages successfully on an ongoing basis will be negotiated on an individual case basis. Any costs incurred for such equipment will be SUPRA's responsibility. Where a dial-up facility is required, dial circuits will be installed in the BellSouth data center by BellSouth and the associated charges assessed to SUPRA. Additionally, all message toll charges associated with the use of the dial circuit by SUPRA will be the responsibility of SUPRA. Associated equipment on the BellSouth end, including a modem, will be negotiated on an individual case basis between the Parties. All equipment, including modems and software, that is required on SUPRA's end for the purpose of data transmission will be the responsibility of SUPRA.

Version: 4Q05 Standard ICA

- 5.7.2.1 If SUPRA utilizes FTP for data file transmission, purchase of the FTP software will be the responsibility of SUPRA.
- 5.7.3 ADUF Packing Specifications
- 5.7.3.1 The data will be packed using ATIS EMI records. A pack will contain a minimum of one (1) message record or a maximum of ninety-nine thousand nine hundred and ninety-nine (99,999) message records plus a pack header record and a pack trailer record. One transmission can contain a maximum of ninety-nine (99) packs and a minimum of one (1) pack.
- 5.7.3.2 The OCN, From RAO, and Invoice Number will control the invoice sequencing. The From RAO will be used to identify to SUPRA which BellSouth RAO is sending the message. BellSouth and SUPRA will use the invoice sequencing to control data exchange. SUPRA will notify BellSouth of sequence failures identified by SUPRA and BellSouth will resend the data as appropriate.
- 5.7.4 ADUF Pack Rejection. SUPRA will notify BellSouth within one (1) business day of rejected packs (via the mutually agreed medium). Packs could be rejected because of pack sequencing discrepancies or a critical edit failure on the Pack Header or Pack Trailer records (e.g. out-of-balance condition on grand totals, invalid data populated). Standard ATIS EMI error codes will be used. SUPRA will not be required to return the actual rejected data to BellSouth. Rejected packs will be corrected and retransmitted to SUPRA by BellSouth.
- 5.7.5 <u>ADUF Control Data.</u> SUPRA will send one (1) confirmation record per pack that is received from BellSouth. This confirmation record will indicate SUPRA's receipt of the pack and acceptance or rejection of the pack. Pack Status Code(s) will be populated using standard ATIS EMI error codes for packs that were rejected by SUPRA for reasons stated in the above section.
- 5.7.6 <u>ADUF Testing.</u> Upon request from SUPRA, BellSouth shall send a test file of generic data to SUPRA via CONNECT:Direct or Text File via e-mail. The Parties agree to review and discuss the test file's content and/or format.
- 6. Rates for ODUF and ADUF
- The rates for ODUF and ADUF are as set forth in Exhibit A.

DUF & CMD	S - Florida												Attachment:			
CATEGORY	RATE ELEMENTS	Interi m	Zone	BCS	usoc	RATES(\$)					Submitted	Submitted	Charge - Manual Svc Order vs.	Incremental Charge - Manual Svc Order vs. Electronic- Add'l	Charge - Manual Svc Order vs.	Charge - Manual Svc Order vs.
			 				Nonrecurring		Nonrecurring Disconnect				oss	Rates(\$)		
						Rec	First	Add'l	First	Add'l	SOMEC	SOMAN	SOMAN	SOMAN	SOMAN	SOMAN
																ļ
ODUF/ADUF/C			ļ		4	ļ			4			 				
ACCE	SS DAILY USAGE FILE (ADUF)											ļ	L			<u> </u>
	ADUF: Message Processing, per message		ļ			0.001656			 				 		ļ <u>-</u>	ļ
	ADUF: Data Transmission (CONNECT:DIRECT), per message					0.0001245										
OPTIC	NAL DAILY USAGE FILE (ODUF)											L				
	ODUF: Recording, per message					0.0000071										
	ODUF: Message Processing, per message					0.002146						I				
	ODUF: Message Processing, per Magnetic Tape provisioned					35.91										
	ODUF: Data Transmission (CONNECT:DIRECT), per message					0.00010375										
CENT	RALIZED MESSAGE DISTRIBUTION SERVICE (CMDS)	<u> </u>	<u> </u>		 	l			ļ		 		 			
	CMDS: Message Processing, per message	ļ	 			0.004		ļ			ļ	-	ļ	<u> </u>		
	CMDS: Data Transmission (CONNECT:DIRECT), per message		<u> </u>			0.001						<u> </u>		<u> </u>		<u> </u>

Attachment 8

Rights-of-Way, Conduits and Pole Attachments

Version: 4Q05 Standard ICA 11/30/05

Rights-of-Way, Conduits and Pole Attachments

BellSouth will provide nondiscriminatory access to any pole, duct, conduit, or right-of-way owned or controlled by BellSouth pursuant to 47 U.S.C. § 224, as amended by the Act, pursuant to terms and conditions of a separate license agreement negotiated with BellSouth.

Version: 4Q05 Standard ICA 11/30/05

Attachment 9

Performance Measurements

Version: 4Q05 Standard ICA

Performance Measurements

Upon a particular Commission's issuance of an Order pertaining to Performance Measurements in a proceeding expressly applicable to all CLECs generally, BellSouth shall implement in that state such Performance Measurements as of the date specified by the Commission. Performance Measurements that have been Ordered in a particular state can currently be accessed via the internet at http://pmap.bellsouth.com.

Attachment 10 BellSouth Disaster Recovery Plan

CON	<u>rents</u>		PAGE
1.0	Purpos	e	2
2.0	Single	Point of Contact	2
3.0	Identif	ying the Problem	2
	3.1	Site Control	3
	3.2	Environmental Concerns	4
4.0	The E	mergency Control Center (ECC)	4
5.0	Recov	ery Procedures	5
	5.1	CLEC Outage	5
	5.2	BellSouth Outage	5
		5.2.1 Loss of Central Office	6
		5.2.2 Loss of a Central Office with Serving Wire Center Functions	6
		5.2.3 Loss of a Central Office with Tandem Functions	6
		5.2.4 Loss of a Facility Hub	7
	5.3	Combined Outage (CLEC and BellSouth Equipment)	7
6.0	T1 Ide	ntification Procedures	7
7.0	Acron	yms	8

Version: 4Q05 Standard ICA

Attachment 10 Page 2

1.0 PURPOSE

In the unlikely event of a disaster occurring that affects BellSouth's long-term ability to deliver traffic to a CLEC, general procedures have been developed by BellSouth to hasten the recovery process in accordance with the Telecommunications Service Priority (TSP) Program established by the FCC to identify and prioritize telecommunication services that support national security or emergency preparedness (NS/EP) missions. A description of the TSP Program as it may be amended from time to time is available at the following BellSouth Interconnection Services Web site: http://interconnection.bellsouth.com/products/vertical/tsp.html. Since each location is different and could be affected by an assortment of potential problems, a detailed recovery plan is impractical. However, in the process of reviewing recovery activities for specific locations, some basic procedures emerge that appear to be common in most cases.

These general procedures should apply to any disaster that affects the delivery of traffic for an extended time period. Each CLEC will be given the same consideration during an outage, and service will be restored as quickly as possible.

This document will cover the basic recovery procedures that would apply to every CLEC.

2.0 SINGLE POINT OF CONTACT

When a problem is experienced, regardless of the severity, the BellSouth Network Management Center (NMC) will observe traffic anomalies and begin monitoring the situation. Controls will be appropriately applied to insure the sanity of BellSouth's network; and, in the event that a switch or facility node is lost, the NMC will attempt to circumvent the failure using available reroutes.

BellSouth's NMC will remain in control of the restoration efforts until the problem has been identified as being a long-term outage. At that time, the NMC will contact BellSouth's ECC and relinquish control of the recovery efforts. Even though the ECC may take charge of the situation, the NMC will continue to monitor the circumstances and restore traffic as soon as damaged network elements are revitalized.

The telephone number for the BellSouth Network Management Center in Atlanta, as published in Telcordia's National Network Management Directory, is 404-321-2516.

3.0 IDENTIFYING THE PROBLEM

During the early stages of problem detection, the NMC will be able to tell which CLECs are affected by the catastrophe. Further analysis and/or first hand observation will determine if the disaster has affected CLEC equipment only, BellSouth equipment only or a combination. The initial restoration activity will be largely determined by the equipment that is affected.

Once the nature of the disaster is determined and after verifying the cause of the problem, the NMC will initiate reroutes and/or transfers that are jointly agreed upon by the affected CLECs' Network Management Center and the BellSouth NMC. The type and percentage of controls used will depend upon available network capacity. Controls necessary to stabilize the situation will be invoked and the NMC will attempt to re-establish as much traffic as possible.

Version: 4Q05 Standard ICA

For long-term outages, recovery efforts will be coordinated by the ECC. Traffic controls will continue to be applied by the NMC until facilities are re-established. As equipment is made available for service, the ECC will instruct the NMC to begin removing the controls and allow traffic to resume.

3.1 SITE CONTROL

In the total loss of building use scenario, what likely exists will be a smoking pile of rubble. This rubble will contain many components that could be dangerous. It could also contain any personnel on the premises at the time of the disaster. For these reasons, the local fire marshal with the assistance of the police will control the site until the building is no longer a threat to surrounding properties and the companies have secured the site from the general public.

During this time, the majority owner of the building should be arranging for a demolition contractor to mobilize to the site with the primary objective of reaching the cable entrance facility for a damage assessment. The results of this assessment would then dictate immediate plans for restoration, both short term and permanent.

In a less catastrophic event, i.e., the building is still standing and the cable entrance facility is usable, the situation is more complex. The site will initially be controlled by local authorities until the threat to adjacent property has diminished. Once the site is returned to the control of the companies, the following events should occur.

An initial assessment of the main building infrastructure systems (mechanical, electrical, fire and life safety, elevators, and others) will establish building needs. Once these needs are determined, the majority owner should lead the building restoration efforts. There may be situations where the site will not be totally restored within the confines of the building. The companies must individually determine their needs and jointly assess the cost of permanent restoration to determine the overall plan of action.

Multiple restoration trailers from each company will result in the need for designated space and installation order. This layout and control is required to maximize the amount of restoration equipment that can be placed at the site, and the priority of placements.

Care must be taken in this planning to ensure other restoration efforts have logistical access to the building. Major components of telephone and building equipment will need to be removed and replaced. A priority for this equipment must also be jointly established to facilitate overall site restoration. (Example: If the AC switchgear has sustained damage, this would be of the highest priority in order to regain power, lighting, and HVAC throughout the building.)

If the site will not accommodate the required restoration equipment, the companies would then need to quickly arrange with local authorities for street closures, rights of way or other possible options available.

3.2 ENVIRONMENTAL CONCERNS

In the worse case scenario, many environmental concerns must be addressed. Along with the police and fire marshal, the state environmental protection department will be on site to monitor the situation.

Items to be concerned with in a large central office building could include:

- 1. Emergency engine fuel supply. Damage to the standby equipment and the fuel handling equipment could have created "spill" conditions that have to be handled within state and federal regulations.
- 2. Asbestos-containing materials that may be spread throughout the wreckage. Asbestos could be in many components of building, electrical, mechanical, outside plant distribution, and telephone systems.
- 3. Lead and acid. These materials could be present in potentially large quantities depending upon the extent of damage to the power room.
- 4. Mercury and other regulated compounds resident in telephone equipment.
- 5. Other compounds produced by the fire or heat.

Once a total loss event occurs at a large site, local authorities will control immediate clean up (water placed on the wreckage by the fire department) and site access.

At some point, the companies will become involved with local authorities in the overall planning associated with site clean up and restoration. Depending on the clean up approach taken, delays in the restoration of several hours to several days may occur.

In a less severe disaster, items listed above are more defined and can be addressed individually depending on the damage.

In each case, the majority owner should coordinate building and environmental restoration as well as maintain proper planning and site control.

4.0 THE ECC

The ECC is located in the Midtown 1 Building in Atlanta, Georgia. During an emergency, the ECC staff will convene a group of pre-selected experts to inventory the damage and initiate corrective actions. These experts have regional access to BellSouth's personnel and equipment and will assume control of the restoration activity anywhere in the nine-state area.

In the past, the ECC has been involved with restoration activities resulting from hurricanes, ice storms and floods. They have demonstrated their capabilities during these calamities as well as

during outages caused by human error or equipment failures. This group has an excellent record of restoring service as quickly as possible.

During a major disaster, the ECC may move emergency equipment to the affected location, direct recovery efforts of local personnel and coordinate service restoration activities with the CLECs. The ECC will attempt to restore service as quickly as possible using whatever means is available, leaving permanent solutions, such as the replacement of damaged buildings or equipment, for local personnel to administer.

Part of the ECC's responsibility, after temporary equipment is in place, is to support the NMC efforts to return service to the CLECs. Once service has been restored, the ECC will return control of the network to normal operational organizations. Any long-term changes required after service is restored will be made in an orderly fashion and will be conducted as normal activity.

5.0 RECOVERY PROCEDURES

The nature and severity of any disaster will influence the recovery procedures. One crucial factor in determining how BellSouth will proceed with restoration is whether or not BellSouth's equipment is incapacitated. Regardless of whose equipment is out of service, BellSouth will move as quickly as possible to aid with service recovery; however, the approach that will be taken may differ depending upon the location of the problem.

5.1 CLEC OUTAGE

For a problem limited to one CLEC (or a building with multiple CLECs), BellSouth has several options available for restoring service quickly. For those CLECs that have agreements with other CLECs, BellSouth can immediately start directing traffic to a provisional CLEC for completion. This alternative is dependent upon BellSouth having concurrence from the affected CLECs.

Whether or not the affected CLECs have requested a traffic transfer to another CLEC will not impact BellSouth's resolve to re-establish traffic to the original destination as quickly as possible.

5.2 BELLSOUTH OUTAGE

Because BellSouth's equipment has varying degrees of impact on the service provided to the CLECs, restoring service from damaged BellSouth equipment is different. The outage will probably impact a number of Carriers simultaneously. However, the ECC will be able to initiate immediate actions to correct the problem.

A disaster involving any of BellSouth's equipment locations could impact the CLECs, some more than others. A disaster at a Central Office (CO) would only impact the delivery of traffic to and from that one location, but the incident could affect many Carriers. If the CO is a Serving Wire Center (SWC), then traffic from the entire area to those Carriers served from that switch would also be impacted. If the switch functions as an Access Tandem, or there is a tandem in the building, traffic from every CO to every CLEC could be interrupted. A disaster that destroys a facility hub could disrupt various traffic flows, even though the switching equipment may be unaffected.

Version: 4Q05 Standard ICA

The NMC would be the first group to observe a problem involving BellSouth's equipment. Shortly after a disaster, the NMC will begin applying controls and finding re-routes for the completion of as much traffic as possible. These reroutes may involve delivering traffic to alternate Carriers upon receiving approval from the CLECs involved. In some cases, changes in translations will be required. If the outage is caused by the destruction of equipment, then the ECC will assume control of the restoration.

5.2.1 Loss of a CO

When BellSouth loses a CO, the ECC will

- a) Place specialists and emergency equipment on notice;
- b) Inventory the damage to determine what equipment and/or functions are lost;
- c) Move containerized emergency equipment and facility equipment to the stricken area, if necessary;
- d) Begin reconnecting service on a parity basis for Hospitals, Police and other emergency agencies or customers served by BellSouth or CLEC in accordance with the TSP priority restoration coding scheme entered in the BellSouth Maintenance database immediately prior to the emergency.

5.2.2 Loss of a CO with SWC Functions

The loss of a CO that also serves as a SWC will be restored as described in Section 5.2.1.

5.2.3 Loss of a CO with Tandem Functions

When BellSouth loses a CO building that serves as an Access Tandem and as a SWC, the ECC will

- a) Place specialists and emergency equipment on notice;
- b) Inventory the damage to determine what equipment and/or functions are lost;
- c) Move containerized emergency equipment and facility equipment to the stricken area, if necessary;
- d) Begin reconnecting service on a parity basis for Hospitals, Police and other emergency agencies or customers served by BellSouth or CLEC in accordance with the TSP priority restoration coding scheme entered in the BellSouth Maintenance database immediately prior to the emergency;
- e) Re-direct as much traffic as possible to the alternate access tandem (if available) for delivery to those CLECs utilizing a different location as a SWC;
- f) Begin aggregating traffic to a location near the damaged building. From this location, begin re-establishing trunk groups to the CLECs for the delivery of traffic normally

found on the direct trunk groups. (This aggregation point may be the alternate access tandem location or another CO on a primary facility route.)

5.2.4 Loss of a Facility Hub

In the event that BellSouth loses a facility hub, the recovery process is much the same as above. Once the NMC has observed the problem and administered the appropriate controls, the ECC will assume authority for the repairs. The recovery effort will include

- a) Placing specialists and emergency equipment on notice;
- b) Inventorying the damage to determine what equipment and/or functions are lost;
- c) Moving containerized emergency equipment to the stricken area, if necessary;
- d) Reconnecting service on a parity basis for Hospitals, Police and other emergency agencies or customers served by BellSouth or CLEC in accordance with the TSP priority restoration coding scheme entered in the BellSouth Maintenance database immediately prior to the emergency; and
- e) If necessary, BellSouth will aggregate the traffic at another location and build temporary facilities. This alternative would be viable for a location that is destroyed and building repairs are required.

5.3 COMBINED OUTAGE (CLEC AND BELLSOUTH EQUIPMENT)

In some instances, a disaster may impact BellSouth's equipment as well as the CLECs'. This situation will be handled in much the same way as described in Section 5.2.3. Since BellSouth and the CLECs will be utilizing temporary equipment, close coordination will be required.

6.0 T1 IDENTIFICATION PROCEDURES

During the restoration of service after a disaster, BellSouth may be forced to aggregate traffic for delivery to a CLEC. During this process, T1 traffic may be consolidated onto DS3s and may become unidentifiable to the Carrier. Because resources will be limited, BellSouth may be forced to "package" this traffic entirely differently than normally received by the CLECs. Therefore, a method for identifying the T1 traffic on the DS3s and providing the information to the Carriers is required.

7.0 ACRONYMS

CLEC - Competitive Local Exchange Car

CO - Central Office (BellSouth)

DS3 - Facility that carries 28 T1s (672 circuits)

ECC - Emergency Control Center (BellSouth)

NMC - Network Management Center

SWC - Serving Wire Center (BellSouth switch)

T1 - Facility that carries 24 circuits

TSP - Telecommunications Service Priority

Hurricane Information

During a hurricane, BellSouth will make every effort to keep CLECs updated on the status of our network. Information centers will be set up throughout BellSouth Telecommunications. These centers are not intended to be used for escalations, but rather to keep the CLEC informed of network related issues, area damages and dispatch conditions, etc.

Hurricane-related information can also be found on line at http://www.interconnection.bellsouth.com/network/disaster/index.html. Information concerning Mechanized Disaster Reports can also be found at this Web site by clicking on CURRENT MDR REPORTS or by going directly to http://www.interconnection.bellsouth.com/network/disaster/mdrdocs.html.

BST Disaster Management Plan

BellSouth maintenance centers have geographical and redundant communication capabilities. In the event of a disaster removing any maintenance center from service another geographical center would assume maintenance responsibilities. The contact numbers will not change and the transfer will be transparent to the CLEC.

Attachment 11

Bona Fide Request and New Business Request Process

BONA FIDE REQUEST AND NEW BUSINESS REQUEST PROCESS

1. Bona Fide Request

- 1.1 The Parties agree that SUPRA is entitled to order any Network Element, interconnection option or service option required to be made available by FCC or Commission requirements pursuant to the Act. A Bona Fide Request (BFR) is to be used when SUPRA makes a request of BellSouth to provide a new or modified Network Element, interconnection option or other service option pursuant to the Act that was not previously provided for in this Agreement.
- 1.2 A BFR shall be submitted in writing by SUPRA and shall specifically identify the requested service date, technical requirements, space requirements and/or such other specifications that clearly define the request such that BellSouth has sufficient information to analyze and prepare a response. Such a request shall also include SUPRA's designation of the request as being pursuant to the Telecommunications Act of 1996 (i.e., a BFR). The request shall be sent to SUPRA's designated BellSouth Sales contact or Local Contract Manager (LCM).
- 1.3 Within two (2) business days of receipt of a BFR, BellSouth shall acknowledge in writing its receipt and identify a single point of contact responsible for responding to the BFR and shall request any additional information needed to process the request to the extent known at that time. Notwithstanding the foregoing, BellSouth may reasonably request additional information from SUPRA at any time during the processing of the BFR.
- Within thirty (30) business days of BellSouth's receipt of the BFR, if the preliminary analysis of the requested BFR is not of such complexity that it will cause BellSouth to expend extraordinary resources to evaluate the BFR, BellSouth shall respond to SUPRA by providing a preliminary analysis of the new or modified Network Element or interconnection option not ordered by the FCC or Commission that is the subject of the BFR. The preliminary analysis shall either confirm that BellSouth will offer access to the new or modified Network Element, interconnection option or service option or confirm that BellSouth will not offer the new or modified Network Element, interconnection option or service option.
- 1.5 For any new or modified Network Element, interconnection option or service option not ordered by the FCC or Commission, if the preliminary analysis states that BellSouth will offer the new or modified Network Element, interconnection option or service option, the preliminary analysis will include an estimate of the costs of utilizing existing resources, both personnel and systems, in the development including, but not limited to,

request parameters analysis, determination of impacted BellSouth departments, determination of required resources, project management resources, etc. (Development Rate) including a general breakdown of such costs associated with the Network Element, interconnection option or service option and the date the request can be met. If the preliminary analysis states that BellSouth will not offer the new or modified Network Element, interconnection option or service option, BellSouth will provide an explanation of why the request is not technically feasible, does not qualify as a BFR for the new or modified Network Element, interconnection option or service option, should actually be submitted as a New Business Request (NBR) or is otherwise not required to be provided under the Act. If BellSouth cannot provide the Network Element, interconnection option or service option by the requested date, BellSouth shall provide an alternative proposed date together with a detailed explanation as to why BellSouth is not able to meet SUPRA's requested date.

1.6 For any new or modified Network Element, interconnection option or service option not ordered by the FCC or Commission, if BellSouth determines that the preliminary analysis of the requested BFR is of such complexity that it will cause BellSouth to expend extraordinary resources to evaluate the BFR, BellSouth shall notify SUPRA within ten (10) business days of BellSouth's receipt of BFR that a fee will be required prior to the preliminary evaluation of the BFR. Such fee shall be limited to BellSouth's extraordinary expenses directly related to the complex request that require the allocation and engagement of additional resources above the existing allocated resources used on BFR cost development which include, but are not limited to, expenditure of funds to develop feasibility studies, specific resources that are required to determine request requirements (such as operation support system analysts, technical managers, software developers), software impact analysis by specific software developers; software architecture development, hardware impact analysis by specific system analysts, etc. and the request for such fee shall be accompanied with a general breakdown of such costs. If SUPRA accepts the complex request evaluation fee proposed by BellSouth, SUPRA shall submit such fee within thirty (30) business days of BellSouth's notice that a complex request evaluation fee is required. Within thirty (30) business days of BellSouth's receipt of the complex request evaluation fee, BellSouth shall respond to SUPRA by providing a

SUPRA may cancel a BFR at any time up until thirty (30) business days after receiving BellSouth's preliminary analysis. If SUPRA cancels the BFR within thirty (30) business days after receipt of BellSouth's preliminary analysis, BellSouth shall be entitled to keep any complex request evaluation fee submitted in accordance with Section 1.6 above,

preliminary analysis, consistent with Section 1.4 above.

minus those costs included in the fee that have not been incurred as of the date of cancellation.

- 1.8 SUPRA will have thirty (30) business days from receipt of preliminary analysis to accept the preliminary analysis or cancel the BFR. If SUPRA fails to respond within this thirty (30) business day period, the BFR will be deemed cancelled. Acceptance of the preliminary analysis must be in writing and accompanied by the estimated Development Rate for the new or modified Network Element, interconnection option or service option quoted in the preliminary analysis.
- 1.9 Notwithstanding any other provision of this Agreement, BellSouth shall propose a firm price quote, including the firm Development Rate, the firm nonrecurring rate and the firm recurring rate, and a detailed implementation plan within ten (10) business days of receipt of SUPRA's accurate BFR application for a Network Element, interconnection option or service option that is operational at the time of the request; thirty (30) business days of receipt of SUPRA's accurate BFR application for a new or modified Network Element, interconnection option or service option ordered by the FCC or Commission; and within sixty (60) business days of receipt of SUPRA's accurate BFR application for a new or modified Network Element, interconnection option or service option not ordered by the FCC or Commission or not operational at the time of the request. The firm nonrecurring rate will not include any of the Development Rate or the complex request evaluation fee, if required, in the calculation of this rate. Such firm price quote shall not exceed the estimate provided with the preliminary analysis by more than twenty-five percent (25%).
- 1.10 SUPRA shall have thirty (30) business days from receipt of firm price quote to accept or deny the firm price quote and submit any additional Development or nonrecurring rates quoted in the firm price quote.
- Unless SUPRA agrees otherwise, all prices shall be consistent with the applicable pricing principles and provisions of the Act.
- 1.12 If SUPRA believes that BellSouth's firm price quote is not consistent with the requirements of the Act, either Party may seek dispute resolution in accordance with the dispute resolution provisions set forth in General Terms and Conditions.
- Upon agreement to the rates, terms and conditions of a BFR, the Parties shall negotiate in good faith an amendment to this Agreement.
- 2 New Business Request

- 2.1 SUPRA also shall be permitted to request the development of new or modified facilities or service options which may not be required by the Act. Procedures applicable to requesting the addition of such elements, services and options are specified in this Attachment. A NBR is to be used by SUPRA to make a request of BellSouth for a new or modified feature or capability of an existing product or service, a new product or service that is not deployed within the BellSouth network or operations and business support systems, or a new or modified service option that was not previously included in this Agreement (Requested NBR Services) and is not required by the Act.
- An NBR shall be submitted in writing by SUPRA and shall specifically identify the requested service date, technical requirements, space requirements and/or such specifications that clearly define the request such that BellSouth has sufficient information to analyze and prepare a response. The request shall be sent to SUPRA's designated BellSouth Sales contact or LCM.
- 2.3 Within two (2) business days of receipt of an NBR, BellSouth shall acknowledge in writing its receipt and identify a single point of contact responsible for responding to the NBR and shall request any additional information needed to process the request to the extent known at that time. Notwithstanding the foregoing, BellSouth may reasonably request additional information from SUPRA at any time during the processing of the NBR.
- If the preliminary analysis of the requested NBR is not of such complexity that it will cause BellSouth to expend extraordinary resources to evaluate the NBR, within thirty (30) business days of its receipt of the NBR, BellSouth shall respond to SUPRA by providing a preliminary analysis of such Requested NBR Services that are the subject of the NBR. The preliminary analysis shall either confirm that BellSouth will offer access to the Requested NBR Services or confirm that BellSouth will not offer the Requested NBR Services.
- 2.5 If the preliminary analysis states that BellSouth will offer the Requested NBR Services, the preliminary analysis will include an estimate of the Development Rate including a general breakdown of costs and the date the request can be met. If BellSouth cannot provide the Requested NBR Service by the requested date, it shall provide an alternative proposed date together with a detailed explanation as to why BellSouth is not able to meet SUPRA's requested date.
- 2.6 If BellSouth determines that the preliminary analysis of the requested NBR is of such complexity that it will cause BellSouth to expend extraordinary resources to evaluate the NBR, BellSouth shall notify

Version: 4Q05 Standard ICA

SUPRA within ten (10) business days of BellSouth's notice that a complex request evaluation fee is required prior to the evaluation of the NBR. Such fee shall be limited to BellSouth's extraordinary expenses directly related to the complex request. If SUPRA accepts the complex request evaluation fee amount proposed by BellSouth, SUPRA shall submit such complex request evaluation fee within thirty (30) business days of BellSouth's notice that a complex request evaluation fee is required.

- 2.7 Within thirty (30) business days of BellSouth's receipt of the complex request evaluation fee, BellSouth shall respond to SUPRA by providing a preliminary analysis of such Requested NBR Services.
- 2.8 SUPRA may cancel an NBR at any time. If SUPRA cancels the request more than ten (10) business days after submitting it, SUPRA shall pay BellSouth's reasonable and demonstrable costs of processing and/or implementing the NBR up to the date of cancellation in addition to any fee submitted in accordance with Section 1.6 above.
- 2.9 SUPRA will have thirty (30) business days from receipt of the preliminary analysis to accept the preliminary analysis or cancel the NBR. If SUPRA fails to respond within this thirty (30) business day period, the NBR will be deemed cancelled.
- 2.10 Acceptance of the preliminary analysis must be in writing and accompanied by the estimated Development Rate for the Requested NBR Services quoted in the preliminary analysis.
- BellSouth shall propose a firm price quote including the firm Development Rate, the firm nonrecurring rate, and the firm recurring rate, and a detailed implementation plan within ten (10) business days of receipt of SUPRA's accurate NBR application for a Requested NBR Service that is operational at the time of the request and within sixty (60) business days of receipt of SUPRA's accurate NBR application for the Requested NBR Services not operational at the time of the request. The firm nonrecurring rate will not include any of the Development Rate or the complex request evaluation fee, if required, in the calculation of this rate. Such firm price quote shall not exceed the estimate provided with the preliminary analysis by more than twenty-five percent (25%).
- 2.12 SUPRA shall have thirty (30) business days from receipt of the firm price quote to accept or deny the firm price quote and submit any additional nonrecurring, non-refundable fees quoted in the firm price quote. If the firm price quote is less than the preliminary analysis' estimate of the Development Rate, BellSouth will credit SUPRA's account for the difference.

Version: 4Q05 Standard ICA

Upon agreement to the rates, terms and conditions of a NBR, an amendment to this Agreement, or a separate agreement, may be required and the Parties shall negotiate such agreement or amendment in good faith.