BEFORE THE FLORIDA PUBLIC SERVICE COMMISSION

		LUDACTED	ह्यं य
	In re: Fuel and purchased power cost recovery clause with generating performance incentive factor.	Docket No. 120001-EICH SSION	RECEIVED-
notice requ	n of confidentiality ce of intent lest for confidentiality I by OPC PROGRESS ENERGY		FPSC
For DN C	S591-12, which REQUEST FOR CONFIDENT	FLORIDA INC. S FIAL CLASSIFICATION	1
authorized	to view this DNCLK Progress Energy Florida, Inc., ("PEF" or "Co	omnany") nursuant to Section 366 09	3 Florida
	Statutes (F.S.), and Rule 25-22.006, Florida Adminis	,	•
	Confidential Classification for certain information	provided in Attachments A and B	to PEF's
	hedging report for the period January 2012 through J	Tuly 2012 filed on August 15, 2012. I	n support
	of this Request, PEF states:		
	1. Hedging Attachments A and B con-	tain "proprietary business information	n" under
	Section 366.093(3), Florida Statutes.		
	2. The following exhibits are included	with this request:	
	(a) Sealed Composite Exhibit A	is a package containing an unredacted	d copy of
	all the documents for which PEF seeks confident	al treatment. Composite Exhibit A	is being
	submitted separately in a sealed envelope labeled "C	CONFIDENTIAL." In the unredacted	d version,
	the information asserted to be confidential is highlig	ghted by yellow marker.	
ом	(b) Composite Exhibit B is a pacl	kage containing two copies of redacted	dversions
FD 2 PA 1	of the documents for which the Company reque	sts confidential classification. The	specific
ECO ENG			
GCL			
DM			

05590 AUG 15 ≥ FPSC-COMMISSION CLERK

DECUMENT NUMBER-CATE

information for which confidential treatment is requested has been blocked out by opaque marker or other means.

- (c) Exhibit C is a table which identifies by page and line the information for which PEF seeks confidential classification and the specific statutory bases for seeking confidential treatment.
- 3. As indicated in Exhibit C, the information for which PEF requests confidential classification is "proprietary confidential business information" within the meaning of Section 366.093(3), F.S. Specifically, the information at issue relates to the actual hedging data for January 2012 through July 2012, such as volumes, hedging costs, and hedging gains/losses, the disclosure of which would impair the efforts of the Company or its affiliates to negotiate fuel supply contracts on favorable terms. *See* § 366.093(3)(d), F.S.; Affidavit of Joseph McCallister at ¶ 5. Furthermore, the information at issue relates to the competitive interests of PEF and its fuel suppliers, the disclosure of which would impair their competitive businesses. *Id.* § 366.093(3)(e); Affidavit of Joseph McCallister at ¶ 6. Accordingly, such information constitutes "proprietary confidential business information" which is exempt from disclosure under the Public Records Act pursuant to Section 366.093(1), F.S.
- 4. The information identified as Exhibit "A" is intended to be and is treated as confidential by the Company. See Affidavit of Joseph McCallister at ¶ 7. The information has not been disclosed to the public, and the Company has treated and continues to treat the information and contracts at issue as confidential. See Affidavit of Joseph McCallister at ¶ 7.
- 5. PEF requests that the information identified in Exhibit A be classified as "proprietary confidential business information" within the meaning of section 366.093(3), F.S., that the information remain confidential for a period of at least 18 months as provided in section 366.093(4)

F.S., and that the information be returned as soon as it is no longer necessary for the Commission to conduct its business.

WHEREFORE, for the foregoing reasons, PEF respectfully requests that this Request for Confidential Classification be granted.

RESPECTFULLY SUBMITTED this 15th day of August, 2012.

LALEXANDER GLENN

General Counsel

JOHN T. BURNETT

Associate General Counsel

Progress Energy Service Company, LLC

Post Office Box 14042

St. Petersburg, Florida 33733-4042

Telephone: 727-820-5184 Facsimile: 727-820-5249

Email: john.burnett@pgnmail.com

Attorneys for

PROGRESS ENERGY FLORIDA, INC.

CERTIFICATE OF SERVICE

I HEREBY CERTIFY that a true and correct copy of the foregoing has been furnished via electronic mail (* via hand delivery) to the following this 15th day of August, 2012.

Attorney Attorney

Martha Barrera, Esq. *
Office of General Counsel
Florida Public Service Commission
2540 Shumard Oak Blvd.
Tallahassee, FL 32399-0850
mbarrera@psc.state.fl.us

James D. Beasley, Esq.
Jeffry Wahlen, Esq.
Ausley & McMullen Law Firm
P.O. Box 391
Tallahassee, FL 32302
jbeasley@ausley.com

John T. Butler, Esq. Florida Power & Light Co. 700 Universe Boulevard Juno Beach, FL 33408 John.butler@fpl.com

Ken Hoffman Florida Power & Light 215 S. Monroe Street, Ste. 810 Tallahassee, FL 32301-1859 Ken.hoffman@fpl.com

Jeffrey A. Stone, Esq. Russell A. Badders, Esq. Steven R. Griffin Beggs & Lane Law Firm P.O. Box 12950 Pensacola, FL 32591 jas@beggslane.com rab@beggslane.com srg@beggslane.com

Ms. Paula K. Brown Tampa Electric Company P.O. Box 111 Tampa, FL 33601 regdept@tecoenergy.com Beth Keating Gunster, Yoakley & Stewart, P.A. 215 S. Monroe St., Ste 618 Tallahassee, FL 32301 bkeating@gunster.com

J.R.Kelly/Charles Rehwinkel
Office of Public Counsel
c/o The Florida Legislature
111 West Madison Street, #812
Tallahassee, FL 32399
Kelly.jr@leg.state.fl.us
Rehwinkel.charles@leg.state.fl.us

Tom Geoffroy Florida Public Utilities Company P.O. Box 3395 West Palm Beach, FL 33402-3395 tgeoffroy@cfgas.com

James W. Brew, Esq. c/o Brickfield Law Firm 1025 Thomas Jefferson St., NW 8th Floor, West Tower Washington, DC 20007 jbrew@bbrslaw.com

Moyle Law Firm
Vicki Gordon Kaufman/Jon C. Moyle, Jr.
118 North Gadsden Street
Tallahassee, FL 32301
vkaufman@moylelaw.com
jmoyle@moylelaw.com

Florida Retail Federation Robert Scheffel Wright/John T. LaVia, c/o Gardner, Bist, Wiener Law Firm 1300 Thomaswood Drive Tallahassee, FL 32308 schef@gbwlegal.com Ms. Susan D. Ritenour Gulf Power Company One Energy Place Pensacola, FL 32520-0780 sdriteno@southernco.com Capt. Samuel Miller c/o AFLSA/JACL-ULT 139 Barnes Drive, Suite 1 Tyndall AFB, FL 32403-5319 samuel.miller@tyndall.af.mil

Exhibit B REDACTED

REDACTED

COM	
AFD	
APA	
ECO	
ENG	-
GCL	
IDM	-
TEL	-
CLK	

BOOLIMENT MIMBER-BATE

05590 AUG 15 º

FPSC-COMMISSION CLERK



Progress Energy Florida, Inc.

Order No. PSC-08-0316-PAA-EI

Witness: McCallister
Exhibit No.

Hedging Instrument	Fuel Type	Total January through July 2012 Volume Hedged	Avg Period of Hedge	Total Cost of Hedge	Total Savings/(Cost) of Hedge
OTC Financial Instruments	Heavy Oil	barrels	month		
OTC Financial Instruments	Light Oil	barrels	month		
OTC Financial Instruments	Natural Gas	mmbtu's	daily		
OTC Financial Instruments	Natural Gas - Storage	mmbtu's	daily		
OTC Financial Instruments	Light Oil - River Barge	gallons	month		
OTC Financial Instruments	Light Oil - Rail	gallons	month		
		-			(\$225,904,246)

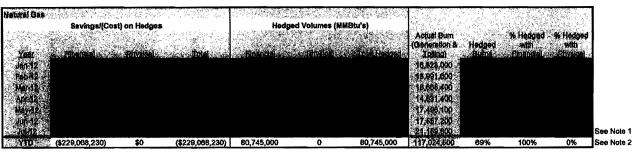
TOO HENT HUMBER-DATE

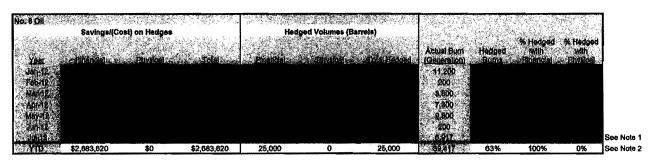
05590 AUG 15™

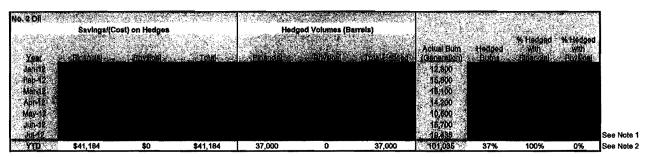
Order No. PSC-08-0316-PAA-El Progress Energy Florids Natural Gas and Oli Hedging Detail

August 7, 2012

Attachment B
PEF "Hedging Details"
Jan – July 2012
Page 1 of 18







Natural Gas Storage				P-1					2011	
Savings/(Co	st) on Hedges	ANS LINE OF STREET	Hedg	ed Volumes (MM	Btu's)			de escuenta	فيكونه تق	
		1000		1	Section Name of Section 1	Actual	Hedged	W/81	% Hedged with	
	Physical	Total	Financial	Physical	Total History	: Actual (niections	Injections	Financial	Physical	l
Jon-12						280,000				
YTD (\$205,913)	\$0	(\$205,913)	150,000	0	150,000	250,000	60%	100%	0%	See Note 2

Mar-12 Apr-12			446,023 466,015 497,612		
Mey-12 Jun-12 Jul-12 YTD \$304,986			499,779 474,865 631,499 8,988,961		

Heating Oil - Rail - Fuel Surch Savings/(C Year Jan-12 Feb-12 Mar-12 Apr-12 Jun-12 Jul-12	ost) on Hedges		Hed Financies	iged Volumes (Gall	ne) Total Hedged	Estimated Excepture 227,871 204,634 173,553 173,553 257,044 257,044	Hedged Exposure	% Hedged with Financial	% Hedged With Physical	
YTD \$340,127	\$0	\$340,127	756,000	0	756,000	1,466,752	52%	100%	0%	See Not

Note 1: Actual burns for periods January 2012 through June 2012. July 2012 burn numbers are considered estimates subject to minor adjustments based on actual bookings.

Note 2: Based on actual fuel burns for January 2012 through July 2012, and forecasted fuel burns and estimated fuel surcharge exposures for the balance of 2012, PEF is currently within all of the hedging targets established in the 2012 Risk Management Plan.



Hedging Details for "Natural Gas" (Jan – July 2012)

Previous Process												
Finestian Fine	-	Instrument	Put/Call	Month	Z Key	Counterparty	Market	Location	Volume			% Hedged
Finestian Fine												
Financial FROED FINANCIAL COPTION PUT 17/2012 3254919				-								
Financial FixED FINANCIAL OPTION PUT 110721 3088891 MSCQ NYMEX NO 83.0460 Financial FixED FINANCIAL OPTION PUT 110721 3082891 MSCQ NYMEX NO 83.0460 Financial FixED FINANCIAL OPTION PUT 110721 308291 MSCQ NYMEX NO 83.0460 Financial FixED FINANCIAL OPTION PUT 110721 308291 MSCQ FixED MSCQ PUT FixED Fi							<u> </u>					
FIRED PRANCIAL OFFICIAL CHITCH 11/10/12 337212 CSEL PERC HELB 13.0400										***************************************		
French FYEE PIRANAL OPTION CALL 1/1/2012 337212 CSEL FERC HAUB \$3,000			1	 								
Preside Pres							}					
Francis FREE SWAP 11/7072 229449 11/7072 229419 WGCG FERC HAUB \$3,0000												<u> </u>
Francial FREE SWAP			101							***************************************		
Financial FINED SWAP												
Francial FREE SWAP		FIXED SWAP				<u> </u>						
Financial FIXES SWAP 11/2012 24/2013 8AMS NYMEX NG 53.0840		FIXED SWAP										
Financial FIXES SWAP 11/2012 24/9703 CSEL NYMEX NG S.0,040	Financial	FIXED SWAP		1/1/2012	2372706	JPMC#	IFERC					
Financial FIXED SWAP 1/1/2012 2509394 8-APM 1/1/2012 2509394	Financial	FIXED SWAP		1/1/2012	2450936	CSEL	NYMEX	NG		\$3.0840		
Financial FIXED SWAP	Financial	FIXED SWAP		1/1/2012	2479703	BAR#	NYMEX	NG		\$3.0840		
Financial FIXED SWAP	Financial	FIXED SWAP		1/1/2012	2509364	BAR#	NYMEX	NG		\$3.0840		
Financial FIXED SWAP	Financial					<u> </u>	<u> </u>			\$3.0840		
Financial FIRED SWAP						<u> </u>				\$3,0840		
Financial FPED SWAP												
Financial FIXED SWAP						<u> </u>						
Financial						<u> </u>						
Financial												
Financial												
Financial				 								
Financial												
Financial FIXED SWAP				 						<u> </u>		
Financial FIXED SWAP						L						
Financial FIXED SWAP												
Financial FIXED SWAP	Financial	FIXED SWAP		1/1/2012	3107261	BAR#	NYMEX			\$3.0840		
Financial FIXED SWAP	Financial	FIXED SWAP		1/1/2012	3164310	CITI#	NYMEX	NG		\$3.0840		
Financial FIXED SWAP 1/1/2012 3201504 DEUB NYMEX NG \$3,0840	Financial	FIXED SWAP		1/1/2012	3171870	CSEL	NYMEX	NG		\$3.0840		
Financial FIXED SWAP	Financial	FIXED SWAP		1/1/2012	3196866	CITI#	NYMEX	NG		\$3.0840		
Financial FIXED SWAP 1/1/2012 3209278 CITI# NYMEX NG \$3,0840	Financial	FIXED SWAP		1/1/2012	3201504	DEU#	NYMEX	NG		\$3.0840		
Financial FIXED SWAP 1/1/2012 3216959 SG# NYMEX NG \$3.0840 S3.0840 S3.	Financial											L
Financial FIXED SWAP 1/1/2012 322/364 SG# NYMEX NG \$3.0840 S3.0840 S3.	Financial											<u>L</u>
Financial FIXED SWAP 1/1/2012 3224671 BAR# NYMEX NG \$3.0840 Financial FIXED SWAP 1/1/2012 3229597 CEH# NYMEX NG \$3.0840 Financial FIXED SWAP 1/1/2012 3229597 CEH# NYMEX NG \$3.0840 Financial FIXED SWAP 1/1/2012 3296763 CEH# NYMEX NG \$3.0840 Financial FIXED SWAP 1/1/2012 3296763 CEH# NYMEX NG \$3.0840 Financial FIXED SWAP 1/1/2012 3270894 SG# NYMEX NG \$3.0840 Financial FIXED SWAP 1/1/2012 3298774 MLC NYMEX NG \$3.0840 Financial FIXED SWAP 1/1/2012 3310639 FEMT NYMEX NG \$3.0840 Financial FIXED SWAP 1/1/2012 3331823 DEU# NYMEX NG \$3.0840 Financial FIXED SWAP 1/1/2012 3334015 FEMT NYMEX NG \$3.0840 Financial FIXED SWAP 1/1/2012 3346086 BOM# NYMEX NG \$3.0840 Financial FIXED SWAP 1/1/2012 3349675 BPCNA# NYMEX NG \$3.0840 Financial FIXED SWAP 1/1/2012 3349575 BPCNA# NYMEX NG \$3.0840 Financial FIXED SWAP 1/1/2012 3359313 CONC NYMEX NG \$3.0840 Financial FIXED SWAP 1/1/2012 3359313 CONC NYMEX NG \$3.0840 Financial FIXED SWAP 1/1/2012 3359313 CONC NYMEX NG \$3.0840 Financial FIXED SWAP 1/1/2012 3359313 CONC NYMEX NG \$3.0840 Financial FIXED SWAP 1/1/2012 3355431 FEMT NYMEX NG \$3.0840 Financial FIXED SWAP 1/1/2012 3355431 FEMT NYMEX NG \$3.0840 Financial FIXED SWAP 1/1/2012 3355431 FEMT NYMEX NG \$3.0840 Financial FIXED SWAP 1/1/2012 3355431 FEMT NYMEX NG \$3.0840 Financial FIXED SWAP 1/1/2012 3356800 CONC NYMEX NG \$3.0840 Financial FIXED SWAP 1/1/2012 3356800 CONC NYMEX NG \$3.0840 Financial FIXED SWAP 1/1/2012 3356800 CONC NYMEX NG \$3.0840 Financial FIXED SWAP 1/1/2012 3356800 CONC NYMEX NG \$3.0840 Financial FIXED SWAP 1/1/2012 3356800 CONC NYMEX NG \$3.0840												-
Financial FIXED SWAP 1/1/2012 3226587 CEH# NYMEX NG \$3.0840 Financial FIXED SWAP 1/1/2012 3229977 CSEL NYMEX NG \$3.0840 Financial FIXED SWAP 1/1/2012 3269763 CEH# NYMEX NG \$3.0840 Financial FIXED SWAP 1/1/2012 3269763 CEH# NYMEX NG \$3.0840 Financial FIXED SWAP 1/1/2012 3270894 SG# NYMEX NG \$3.0840 Financial FIXED SWAP 1/1/2012 3298774 MLC NYMEX NG \$3.0840 Financial FIXED SWAP 1/1/2012 3310639 FEMT NYMEX NG \$3.0840 Financial FIXED SWAP 1/1/2012 3310639 FEMT NYMEX NG \$3.0840 Financial FIXED SWAP 1/1/2012 3334015 FEMT NYMEX NG \$3.0840 Financial FIXED SWAP 1/1/2012 3340629 MLC NYMEX NG \$3.0840 Financial FIXED SWAP 1/1/2012 3340629 MLC NYMEX NG \$3.0840 Financial FIXED SWAP 1/1/2012 3340686 BOM# NYMEX NG \$3.0840 Financial FIXED SWAP 1/1/2012 3340774 CEH# NYMEX NG \$3.0840 Financial FIXED SWAP 1/1/2012 3350774 CEH# NYMEX NG \$3.0840 Financial FIXED SWAP 1/1/2012 3350774 CEH# NYMEX NG \$3.0840 Financial FIXED SWAP 1/1/2012 3350774 CEH# NYMEX NG \$3.0840 Financial FIXED SWAP 1/1/2012 3350774 CEH# NYMEX NG \$3.0840 Financial FIXED SWAP 1/1/2012 3350774 COLH# NYMEX NG \$3.0840 Financial FIXED SWAP 1/1/2012 3350774 COLH# NYMEX NG \$3.0840 Financial FIXED SWAP 1/1/2012 3350774 COLH# NYMEX NG \$3.0840 Financial FIXED SWAP 1/1/2012 3350774 COLH# NYMEX NG \$3.0840 Financial FIXED SWAP 1/1/2012 3350774 COLH# NYMEX NG \$3.0840 Financial FIXED SWAP 1/1/2012 3350774 COLH# NYMEX NG \$3.0840 Financial FIXED SWAP 1/1/2012 3350774 COLH# NYMEX NG \$3.0840 Financial FIXED SWAP 1/1/2012 3350774 COLH# NYMEX NG \$3.0840 Financial FIXED SWAP 1/1/2012 3350774 COLH# NYMEX NG \$3.0840 Financial FIXED SWAP 1/1/2012 3350774 COLH# NYMEX NG \$3.0840 Financial FIXED SWAP 1/1/2012 3350774 COLH# NYMEX NG \$3.0840 Financial FIXED SWAP 1/1/2012 3350774 COLH# NYMEX NG \$3.0840												 -
Financial FIXED SWAP 1/1/2012 3229977 CSEL NYMEX NG \$3.0840 Financial FIXED SWAP 1/1/2012 3269763 CEH# NYMEX NG \$3.0840 Financial FIXED SWAP 1/1/2012 3270894 SG# NYMEX NG \$3.0840 Financial FIXED SWAP 1/1/2012 3298774 MLC NYMEX NG \$3.0840 Financial FIXED SWAP 1/1/2012 3310539 FEMT NYMEX NG \$3.0840 Financial FIXED SWAP 1/1/2012 331823 DEU# NYMEX NG \$3.0840 Financial FIXED SWAP 1/1/2012 3334015 FEMT NYMEX NG \$3.0840 Financial FIXED SWAP 1/1/2012 3340629 MLC NYMEX NG \$3.0840 Financial FIXED SWAP 1/1/2012 3340866 BOM# NYMEX NG \$3.0840 Financial FIXED SWAP 1/1/2012 3349086 BOM# NYMEX NG \$3.0840 Financial FIXED SWAP 1/1/2012 334975 BPCNA# NYMEX NG \$3.0840 Financial FIXED SWAP 1/1/2012 3353913 CONC NYMEX NG \$3.0840 Financial FIXED SWAP 1/1/2012 3353913 CONC NYMEX NG \$3.0840 Financial FIXED SWAP 1/1/2012 3357054 FEMT NYMEX NG \$3.0840 Financial FIXED SWAP 1/1/2012 3357054 FEMT NYMEX NG \$3.0840 Financial FIXED SWAP 1/1/2012 3357054 FEMT NYMEX NG \$3.0840 Financial FIXED SWAP 1/1/2012 3357054 FEMT NYMEX NG \$3.0840 Financial FIXED SWAP 1/1/2012 3357054 FEMT NYMEX NG \$3.0840 Financial FIXED SWAP 1/1/2012 3357054 FEMT NYMEX NG \$3.0840 Financial FIXED SWAP 1/1/2012 3357054 FEMT NYMEX NG \$3.0840 Financial FIXED SWAP 1/1/2012 3357054 FEMT NYMEX NG \$3.0840 Financial FIXED SWAP 1/1/2012 3357054 FEMT NYMEX NG \$3.0840 Financial FIXED SWAP 1/1/2012 3357054 FEMT NYMEX NG \$3.0840 Financial FIXED SWAP 1/1/2012 3357054 FEMT NYMEX NG \$3.0840 Financial FIXED SWAP 1/1/2012 3357054 FEMT NYMEX NG \$3.0840 Financial FIXED SWAP 1/1/2012 3357054 FEMT NYMEX NG \$3.0840 Financial FIXED S							ļ					
Financial FIXED SWAP 1/1/2012 3269763 CEH# NYMEX NG \$3.0840 Financial FIXED SWAP 1/1/2012 3270894 SG# NYMEX NG \$3.0840 Financial FIXED SWAP 1/1/2012 3298774 MLC NYMEX NG \$3.0840 Financial FIXED SWAP 1/1/2012 33987874 MLC NYMEX NG \$3.0840 Financial FIXED SWAP 1/1/2012 331823 DEU# NYMEX NG \$3.0840 Financial FIXED SWAP 1/1/2012 3334015 FEMT NYMEX NG \$3.0840 Financial FIXED SWAP 1/1/2012 3334015 FEMT NYMEX NG \$3.0840 Financial FIXED SWAP 1/1/2012 3346086 BOM# NYMEX NG \$3.0840 Financial FIXED SWAP 1/1/2012 3349575 BPCNA# NYMEX NG \$3.0840 Financial FIXED SWAP 1/1/2012 3359774 CEH# NYMEX NG \$3.0840 Financial FIXED SWAP 1/1/2012 3359774 CEH# NYMEX NG \$3.0840 Financial FIXED SWAP 1/1/2012 3359714 CEH# NYMEX NG \$3.0840 Financial FIXED SWAP 1/1/2012 3359714 CEH# NYMEX NG \$3.0840 Financial FIXED SWAP 1/1/2012 3359714 CEH# NYMEX NG \$3.0840 Financial FIXED SWAP 1/1/2012 3359714 CEH# NYMEX NG \$3.0840 Financial FIXED SWAP 1/1/2012 3359714 CEH# NYMEX NG \$3.0840 Financial FIXED SWAP 1/1/2012 3359714 CEH# NYMEX NG \$3.0840 Financial FIXED SWAP 1/1/2012 3359714 CEH# NYMEX NG \$3.0840 Financial FIXED SWAP 1/1/2012 3359714 CEH# NYMEX NG \$3.0840 Financial FIXED SWAP 1/1/2012 3359714 CEH# NYMEX NG \$3.0840 Financial FIXED SWAP 1/1/2012 3359714 FEMT NYMEX NG \$3.0840 Financial FIXED SWAP 1/1/2012 33590840 TMMEX NG \$3.0840 Financial FIXED SWAP 1/1/2012 33598680 CONC NYMEX NG \$3.0840 Financial FIXED SWAP 1/1/2012 3359680 CONC NYMEX NG \$3.0840 Financial FIXED SWAP 1/1/2012 3359680 CONC NYMEX NG \$3.0840 Financial FIXED SWAP 1/1/2012 3359680 CONC NYMEX NG \$3.0840 Financial FIXED SWAP 1/1/2012 3359680 CONC NYMEX NG \$3.0840 Financial FIXED SWAP 1/1/2012 3359680 CONC							<u> </u>					H
Financial FixED SWAP 1/1/2012 3270894 SG# NYMEX NG \$3.0840 S3.0840 S												+
Financial FixED SWAP 1/1/2012 3310639 FEMT NYMEX NG S3.0840												; P
Financial FiXED SWAP 1/1/2012 3310639 FEMT NYMEX NG Financial FIXED SWAP 1/1/2012 3331823 DEU# NYMEX NG \$3.0840 \$3.0840 Financial FIXED SWAP 1/1/2012 3334015 FEMT NYMEX NG \$3.0840 \$3.0840 Financial FIXED SWAP 1/1/2012 3340629 MLC NYMEX NG \$3.0840<												'''
Financial FIXED SWAP 1/1/2012 3331823 DEU# NYMEX NG Financial FIXED SWAP 1/1/2012 3334015 FEMIT NYMEX NG Financial FIXED SWAP 1/1/2012 3340629 MLC NYMEX NG Financial FIXED SWAP 1/1/2012 3346086 BOM# NYMEX NG Financial FIXED SWAP 1/1/2012 3349575 BPCNA# NYMEX NG Financial FIXED SWAP 1/1/2012 3350774 CEH# NYMEX NG Financial FIXED SWAP 1/1/2012 3350774 CEH# NYMEX NG Financial FIXED SWAP 1/1/2012 3355431 FEMIT NYMEX NG Financial FIXED SWAP 1/1/2012 3357054 FEMIT NYMEX NG Financial FIXED SWAP 1/1/2012 3356680 CONC NYMEX NG Financial FIXED SWAP 1/1/2012 3356680 CONC												<u> </u>
Financial FIXED SWAP 1/1/2012 3357054 FEMIT NYMEX NG \$3.0840 Financial FIXED SWAP 1/1/2012 3366680 CONC NYMEX NG \$3.0840												
Financial FIXED SWAP 1/1/2012 3357054 FEMIT NYMEX NG \$3.0840 Financial FIXED SWAP 1/1/2012 3366680 CONC NYMEX NG \$3.0840												, 그림은
Financial FIXED SWAP 1/1/2012 3357054 FEMIT NYMEX NG \$3.0840 Financial FIXED SWAP 1/1/2012 3366680 CONC NYMEX NG \$3.0840												i a i si
Financial FIXED SWAP 1/1/2012 3357054 FEMIT NYMEX NG \$3.0840 Financial FIXED SWAP 1/1/2012 3366680 CONC NYMEX NG \$3.0840		J										. 92 - 93
Financial FIXED SWAP 1/1/2012 3357054 FEMIT NYMEX NG \$3.0840 Financial FIXED SWAP 1/1/2012 3366680 CONC NYMEX NG \$3.0840				ļ								こっぱきゅ
Financial FIXED SWAP 1/1/2012 3357054 FEMIT NYMEX NG \$3.0840 Financial FIXED SWAP 1/1/2012 3366680 CONC NYMEX NG \$3.0840							 					. o /2
Financial FIXED SWAP 1/1/2012 3357054 FEMIT NYMEX NG \$3.0840 Financial FIXED SWAP 1/1/2012 3366680 CONC NYMEX NG \$3.0840	Financial	FIXED SWAP		1/1/2012	3353913	CONC	NYMEX	NG				
Financial FIXED SWAP 1/1/2012 3357054 FEMIT NYMEX NG \$3.0840 Financial FIXED SWAP 1/1/2012 3366680 CONC NYMEX NG \$3.0840	Financial					FEMT	NYMEX					[12 IS
	Financial											<u>-</u>
Financial FIXED SWAP 1/1/2012 3367353 CONC NYMEX NG \$3,0840												
	Financial	FIXED SWAP		1/1/2012	3367353	CONC	NYMEX	NG		\$3.0840		

Attachment B

_													
Physical/ Financial	Instrument	Put/Call	Month	Z Key	Counterparty	Market	Location	Volume	Fixed Price (\$/MMBtu)	IFERC Settlement (SIMMBtu)	Savings/Cost on Hedge	Actual/Projected Burns	"li Hedge
Financial	FIXED SWAP		1/1/2012	3369728	FEMT	IFERC	HHUB			\$3,0800			
Financial	FIXED SWAP		1/1/2012	3370306	SG#	IFERC	HHUB			\$3.0800			
Financial	FIXED SWAP		1/1/2012	3371618	MLC	IFERC	HHUB			\$3.0800			
Financial	FIXED SWAP		1/1/2012	3371659	BOM#	IFERC	HHUB			\$3.0800			
Financial	FIXED SWAP		1/1/2012	3372265	BOM#	NYMEX	NG			\$3.0840			
Financial	FIXED SWAP		1/1/2012	3372208	FEMT	IFERC	HHUB			\$3,0800			
Financial	FIXED SWAP		1/1/2012	3374361	BOM#	IFERC	HHUB			\$3,0800			
Financial	FIXED SWAP		1/1/2012	3399649	MLC	NYMEX	NG			\$3.0840			
Financial	FIXED SWAP		1/1/2012	3455139	BOM#	NYMEX	NG			\$3.0840			
Financial	FIXED SWAP		1/1/2012	3456969	BOM#	NYMEX	NG			\$3.0840			
Financial	FIXED SWAP		1/1/2012	3458325	MLC	NYMEX	NG			\$3.0840			
Financial	FIXED SWAP		1/1/2012	3458341	CONC	NYMEX	NG			\$3.0840			
Financial	FIXED SWAP		1/1/2012	3461239	FEMT	NYMEX	NG			\$3,0840			
Financial	FIXED SWAP		1/1/2012	3461236	BPCNA#	IFERC	HHUB			\$3.0800			
Financial	FIXED SWAP		1/1/2012	3463110	CONC	NYMEX	NG			\$3,0840			
Financial	FIXED SWAP		1/1/2012	3463121	MLC	NYMEX	NG			\$3,0840			
Financial	FIXED SWAP		1/1/2012	3471866	BOM#	IFERC	TRNSZ4			\$3.1100			
Financial	FIXED SWAP		1/1/2012	3475454	FEMT	IFERC	TRNSZ4			\$3,1100			
Financial	FIXED SWAP	 	1/1/2012	3488193	FEMT	IFERC	TRNSZ4			\$3.1100			
			Ť									26,323,050	1. 1. 1. 1. 1. 1. 1. 1. 1. 1. 1. 1. 1. 1
		<u> </u>	———										
Financial	FIXED FINANCIAL OPTION	CALL	2/1/2012	3118858	BAR#	NYMEX	NG			\$2.6780			
Financial	FIXED FINANCIAL OPTION	PUT	2/1/2012	3118858	BAR#	NYMEX	NG			\$2.6780			
Financial	FIXED FINANCIAL OPTION	CALL	2/1/2012	3121514	JPMC#	NYMEX	NG			\$2.6780			
Financial	FIXED FINANCIAL OPTION	PUT	2/1/2012	3121514	JPMC#	NYMEX	NG			\$2.6780			
Financial	FIXED FINANCIAL OPTION	CALL	2/1/2012	3368664	MSCG	NYMEX	NG			\$2.6780			
Financial	FIXED FINANCIAL OPTION	PUT	2/1/2012	3368664	MSCG	NYMEX	NG			\$2.6780			
Financial	FIXED FINANCIAL OPTION	CALL	2/1/2012	3372215	CSEL	IFERC	HHUB			\$2,6800			
Financial	FIXED FINANCIAL OPTION	PUT	2/1/2012	3372215	CSEL	IFERC	HHUB			\$2.6800			
Financial	FIXED SWAP		2/1/2012	2209410	DEU#	IFERC	HHUB			\$2.6800			
Financial	FIXED SWAP		2/1/2012	2244118	MSCG	IFERC	HHUB			\$2,6800			
Financial	FIXED SWAP		2/1/2012	2262113	MSCG	IFERC	HHUB			\$2.6800			
Financial	FIXED SWAP		2/1/2012	2323449	MLC	NYMEX	NG			\$2.6780			****
Financial	FIXED SWAP	 	2/1/2012	2372707	JPMC#	IFERC	HHUB			\$2,6800			
Financial	FIXED SWAP		2/1/2012	2450937	CSEL	NYMEX	NG			\$2.6780			
Financial	FIXED SWAP		2/1/2012	2479704	8AR#	NYMEX	NG			\$2.6780			•
Financial	FIXED SWAP	 	2/1/2012	2509365	BAR#	NYMEX	NG			\$2,6780			•
Financial	FIXED SWAP	†	2/1/2012	2625159	DEU#	NYMEX	NG			\$2.6780			Ī
Financial	FIXED SWAP		2/1/2012	2640208	BAR#	NYMEX	NG			\$2.6780			•
Financial	FIXED SWAP		2/1/2012	2656068	MLC	NYMEX	NG			\$2.6780			•
Financial	FIXED SWAP		2/1/2012	2978936	BAR#	NYMEX	NG			\$2,6780			
Financial	FIXED SWAP		2/1/2012	3011641	DEU#	NYMEX	NG			\$2,6780			
Financial	FIXED SWAP		2/1/2012	3048217	SG#	NYMEX	NG			\$2.6780			
Financial	FIXED SWAP	-	2/1/2012	3059479	CSEL	NYMEX	NG			\$2.6780			•
Financial	FIXED SWAP	 	2/1/2012	3077239	CSEL	NYMEX	NG			\$2.6780			
Financial	FIXED SWAP		2/1/2012	3079466	DEU#	NYMEX	NG			\$2.6780			
Financial	FIXED SWAP	·	2/1/2012	3084015	DEU#	NYMEX	NG			\$2.6780			- 9
Financial	FIXED SWAP		2/1/2012	3092434	DEU#	NYMEX	NG			\$2.6780			Page
Financial	FIXED SWAP		2/1/2012	3100811	DEU#	NYMEX	NG			\$2.6780			, <u>6</u>
Financial	FIXED SWAP		2/1/2012	3105326	DEU#	NYMEX	NG			\$2.6780			
Financial	FIXED SWAP	1	2/1/2012	3107262	BAR#	NYMEX	NG			\$2.6780			- ω -
Financial	FIXED SWAP		2/1/2012	3164311	CIT#	NYMEX	NG			\$2.6780			of of
Financial	FIXED SWAP		2/1/2012	3171871	CSEL	NYMEX	NG			\$2.6780			18
Financial	FIXED SWAP		2/1/2012	3196867	CIT#	NYMEX	NG			\$2.6780			1 00 1
Financial	FIXED SWAP	1	2/1/2012	3201505	DEU#	NYMEX	NG			\$2.6780			•
Financial	FIXED SWAP		2/1/2012	3203707	SG#	NYMEX	NG			\$2.6780			
				•		*******							

Attachment B
PEF "Hedging Details"
Jan – July 2012

, o. , g. o. ,	v.=												
Physical/ Financial	Instrument	Put/Cali	Month	Z Key	Counterparty	Market	Location	Volume	Fixed Price (\$/MMBtu)	IFERC Settlement (\$/MMBtu)	Savings/Cost on Hedge	Actual/Projected Suras	% Hedged
Financial	FIXED SWAP		2/1/2012	3209279	CITH#	NYMEX	NG			\$2.6780			
Financial	FIXED SWAP	<u> </u>	2/1/2012	3216960	SG#	NYMEX	NG			\$2.6780			
Financial	FIXED SWAP		2/1/2012	3222365	SG#	NYMEX	NG			\$2.6780			
Financial	FIXED SWAP		2/1/2012	3224672	BAR#	NYMEX	NG			\$2.6780			
Financial	FIXED SWAP		2/1/2012	3226588	CEH#	NYMEX	NG			\$2.6780			
Financial	FIXED SWAP		2/1/2012	3229978	CSEL	NYMEX	NG			\$2.6780			
Financial	FIXED SWAP		2/1/2012	3269764	CEH#	NYMEX	NG			\$2.6780			
Financial	FIXED SWAP		2/1/2012	3270895	SG#	NYMEX	NG			\$2.6780			
Financial	FIXED SWAP		2/1/2012	3298775	MILC	NYMEX	NG			\$2.6780			
Financial	FIXED SWAP		2/1/2012	3310640	FEMT	NYMEX	NG			\$2.6780			
Financial	FIXED SWAP		2/1/2012	3331824	DEU#	NYMEX	NG			\$2.6780			
Financial	FIXED SWAP		2/1/2012	3334016	FEMT	NYMEX	NG			\$2.6780			
Financial	FIXED SWAP		2/1/2012	3340630	MLC	NYMEX	NG			\$2.6780			
Financial	FIXED SWAP		2/1/2012	3346087	BOM#	NYMEX	NG			\$2.6780			
Financial	FIXED SWAP		2/1/2012	3349576	BPCNA#	NYMEX	NG			\$2.6780			
Financial	FIXED SWAP		2/1/2012	3350775	CEH#	NYMEX	NG			\$2.6780			
Financial	FIXED SWAP		2/1/2012	3353926	CONC	NYMEX	NG			\$2.6780			
Financial	FIXED SWAP	l	2/1/2012	3355432	FEMT	NYMEX	NG			\$2.6780			
Financial	FIXED SWAP		2/1/2012	3357055	FEMT	NYMEX	NG			\$2.6780			
Financial	FIXED SWAP		2/1/2012	3366681	CONC	NYMEX	NG			\$2.6780			
Financial	FIXED SWAP		2/1/2012	3367354	CONC	NYMEX	NG			\$2.6780			
Financial	FIXED SWAP		2/1/2012	3369729	FEMT	IFERC	HHUB			\$2.6800			
Financial	FIXED SWAP		2/1/2012	3370307	SG#	IFERC	HHUB			\$2.6800			
Financial	FIXED SWAP		2/1/2012	3371619	MLC	IFERC	HHUB			\$2.6800			
Financial	FIXED SWAP		2/1/2012	3371660	BOM#	IFERC	HHŲB			\$2.6800			
Financial	FIXED SWAP		2/1/2012	3372266	BOM#	NYMEX	NG			\$2.6780			
Financial	FIXED SWAP		2/1/2012	3372209	FEMT	IFERC	HHUB			\$2.6800			
Financial	FIXED SWAP		2/1/2012	3374362	BOM#	IFERC	HHUB			\$2.6800			
Financial	FIXED SWAP		2/1/2012	3458326	MLC	NYMEX	NG			\$2.6780			
Financial	FIXED SWAP		2/1/2012	3461237	BPCNA#	IFERC	HHUB			\$2.6800			
Financial	FIXED SWAP		2/1/2012	3463111	CONC	NYMEX	NG			\$2.6780			
Financial	FIXED SWAP		2/1/2012	3509780	CSEL	NYMEX	NG			\$2.6780			
Financial	FIXED SWAP		2/1/2012	3514235	CEH#	NYMEX	NG			\$2.6780			
			<u> </u>									13/39/1,606	
Financial	FIXED FINANCIAL OPTION	CALL	3/1/2012	3118859	BAR#	NYMEX	NG			\$2,4460			
Financial	FIXED FINANCIAL OPTION	PUT	3/1/2012	3118859	BAR#	NYMEX	NG			\$2,4460			Γ
Financial	FIXED FINANCIAL OPTION	CALL	3/1/2012	3121515	JPMC#	NYMEX	NG			\$2.4460			Γ
Financial	FIXED FINANCIAL OPTION	PUT	3/1/2012	3121515	JPMC#	NYMEX	NG			\$2.4460			
Financial	FIXED FINANCIAL OPTION	CALL	3/1/2012	3368665	MSCG	NYMEX	NG			\$2.4460			Τ
Financial	FIXED FINANCIAL OPTION	PUT	3/1/2012	3368665	MSCG	NYMEX	NG			\$2.4460			
Financial	FIXED FINANCIAL OPTION	CALL	3/1/2012	3372216	CSEL	IFERC	HHUB			\$2.4100			
Financial	FIXED FINANCIAL OPTION	PUT	3/1/2012	3372216	CSEL	IFERC	HHUB			\$2.4100			T
Financial	FIXED SWAP		3/1/2012	2209411	DEU#	IFERC	HHUB			\$2.4100			Τ
Financial	FIXED SWAP		3/1/2012	2244119	MSCG	IFERC	HHUB			\$2.4100			
Financial	FIXED SWAP		3/1/2012	2262114	MSCG	IFERC	HHUB			\$2.4100			T,
Financial	FIXED SWAP		3/1/2012	2323450	MLC	NYMEX	NG			\$2,4460			T- 9
Financial	FIXED SWAP		3/1/2012	2372708	JPMC#	IFERC	HHUB			\$2.4100			P ₂
Financial	FIXED SWAP		3/1/2012	2450938	CSEL	NYMEX	NG			\$2,4460			age
Financial	FIXED SWAP		3/1/2012	2479705	BAR#	NYMEX	NG			\$2.4460			
Financial	FIXED SWAP	I	3/1/2012	2509366	BAR#	NYMEX	NG			\$2.4460			- 4
Financial	FIXED SWAP		3/1/2012	2625160	DEU#	NYMEX	NG			\$2,4460		-	는 <u>유</u> 6
Financial	FIXED SWAP		3/1/2012	2640209	BAR#	NYMEX	NG			\$2.4460			18
Financial	FIXED SWAP		3/1/2012	2656069	MLC	NYMEX	NG			\$2.4460			ر ∞ ب
Financial	FIXED SWAP		3/1/2012	2978937	BAR#	NYMEX	NG			\$2.4460			Γ
Financial	FIXED SWAP		3/1/2012	3011642	DEU#	NYMEX	NG			\$2.4460			
L	<u> </u>				<u></u> _								

Part											 		_
Freshold FIXED SWAP 3/70712 305980) CSER, NYREX NO \$2,4400		Instrument	Put/Call	Month	Z Key	Counterparty	Market	Location				% Hedged	
Frental	Financial			3/1/2012		SG#	NYMEX	NG		\$2.4460			
Francis FixED SWAP 9:1/2012 3009019 DEUR NYHEK NG \$2,4400	Financial							NG		\$2.4460			
Financial FINED SWAP 91/07/2 3094/6 DELW NYVEX NG 12.4460	Financial												
Financial FIXED SWAP		+											_
Francis													_
Francial FPED SWAP	Financial												_
Financial FINES SWAP	Financial											_	_
Financial FIXED SWAP	Financial												_
Francial FAXES SWAP	Financial	-					!						_
Financial FEXES SWAP													_
Financial FIXED BWAP 91/2012 3207506 DELIE NYMEX NG \$2.4400	Financial						1						_
Financial FIXED SWAP 31/12012 32032738 S68 NYMEX NG 82,4460													_
Financial													_
Financial													_
Financial FIRED SWAP													_
Financial FINED SWAP													_
Financial					_								_
Financial FIXED SWAP													
Financial FIXED SWAP												-	
Financial FIXED SWAP												_	
Financial	l											L	
Financial												-	
Financial												-	
Financial												-	
Financial FIXED SWAP												-	
Financial FIXED SWAP			-									-	ъ
Financial FIXED SWAP												-	m
Financial FIXED SWAP 31/2012 3359778 CEH# NYMEX NG \$2,4460												-	
Financial FIXED SWAP 31/2012 3366682 CONC NYMEX NG \$2.4460 CONC NYMEX NG \$2.4400 CONC NYMEX NG S2.4400 CONC NYMEX NG S2.4400 CONC NYMEX NG S2.4400 CONC NYMEX NG NYMEX												F	Ţ
Financial FIXED SWAP 31/2012 3366682 CONC NYMEX NG \$2.4460 CONC NYMEX NG \$2.4400 CONC NYMEX NG S2.4400 CONC NYMEX NG S2.4400 CONC NYMEX NG S2.4400 CONC NYMEX NG NYMEX												Ja	ec
Financial FIXED SWAP 31/2012 3366682 CONC NYMEX NG \$2.4460 CONC NYMEX NG \$2.4400 CONC NYMEX NG S2.4400 CONC NYMEX NG S2.4400 CONC NYMEX NG S2.4400 CONC NYMEX NG NYMEX							-					~ ~ ~	<u>~</u>
Financial FIXED SWAP 31/2012 3366682 CONC NYMEX NG \$2.4460 CONC NYMEX NG \$2.4400 CONC NYMEX NG S2.4400 CONC NYMEX NG S2.4400 CONC NYMEX NG S2.4400 CONC NYMEX NG NYMEX												- ag	Ξ
Financial FIXED SWAP 3/1/2012 3369730 FEMT IFERC HHUB \$2,4100 Financial FIXED SWAP 3/1/2012 3369730 FEMT IFERC HHUB \$2,4100 FINANCIAL OPTION CALL 4/1/2012 311880 BAR# NYMEX NG \$2,4100 FINANCIAL OPTION PUT 4/1/2012 3121516 JPMC# NYMEX NG \$2,4100 FINANCIAL OPTION PUT 4/1/2012 3121516 JPMC# NYMEX NG \$2,4100 FINANCIAL OPTION PUT 4/1/2012 3121516 JPMC# NYMEX NG \$2,4100 FINANCIAL OPTION PUT 4/1/2012 3121516 JPMC# NYMEX NG \$2,4100 FINANCIAL OPTION PUT 4/1/2012 3121516 JPMC# NYMEX NG \$2,4100 FINANCIAL OPTION CALL 4/1/2012 3121516 JPMC# NYMEX NG \$2,4100 FINANCIAL OPTION CALL 4/1/2012 3121516 JPMC# NYMEX NG \$2,4100 FINANCIAL OPTION CALL 4/1/2012 3121516 JPMC# NYMEX NG \$2,4100 FINANCIAL OPTION CALL 4/1/2012 3121516 JPMC# NYMEX NG \$2,4100 FINANCIAL OPTION CALL 4/1/2012 3121516 JPMC# NYMEX NG \$2,1910 FINANCIAL OPTION PUT 4/1/2012 3388866 MSCG NYMEX NG \$2,1910 FINANCIAL OPTION PUT 4/1/2012 3388866 MSCG NYMEX NG \$2,1910 FINANCIAL OPTION PUT 4/1/2012 3388866 MSCG NYMEX NG \$2,1910 FINANCIAL OPTION PUT 4/1/2012 3388866 MSCG NYMEX NG \$2,1910 FINANCIAL OPTION PUT 4/1/2012 3388866 MSCG NYMEX NG \$2,1910 FINANCIAL OPTION PUT 4/1/2012 3388866 MSCG NYMEX NG \$2,1910 FINANCIAL OPTION PUT 4/1/2012 3388866 MSCG NYMEX NG \$2,1910 FINANCIAL OPTION PUT 4/1/2012 3388686 MSCG NYMEX NG \$2,1910 FINANCIAL OPTION PUT 4/1/2012 3398866 MSCG NYMEX NG \$2,1910 FINANCIAL OPTION PUT 4/1/2012 3398866 MSCG NYMEX NG \$2,1910 FINANCIAL OPTION PUT 4/1/2012 3392217 CSEL IFERC HHUB \$2,21900 FINANCIAL OPTION PUT 4/1/2012 3392217 CSEL IFERC HHUB \$2,21900 FINANCIAL OPTION PUT 4/1/2012 3392217 CSEL IFERC HHUB \$2,1900 FINANCIAL OPTION PUT 4/1/2012 3392217 CSEL IFERC HHUB \$2,1900 FINANCIAL OPTION										*		- % L	00
Financial FIXED SWAP 3/1/2012 3371661 BOM# IFERC HIUB \$2,4100 Financial FIXED SWAP 3/1/2012 3372267 BOM# NYMEX NG \$2,4460 Financial FIXED SWAP 3/1/2012 3372210 FEMT IFERC HIUB \$2,4100 Financial FIXED SWAP 3/1/2012 3374383 BOM# IFERC HIUB \$2,4100 Financial FIXED SWAP 3/1/2012 3374383 BOM# IFERC HIUB \$2,4100 Financial FIXED SWAP 3/1/2012 3458327 MLC NYMEX NG \$2,4460 Financial FIXED SWAP 3/1/2012 3461238 BPCNA# IFERC HIUB \$2,4100 Financial FIXED SWAP 3/1/2012 3463112 CONC NYMEX NG \$2,4460 Financial FIXED SWAP 3/1/2012 3514236 CEH# NYMEX NG \$2,4460 Financial FIXED SWAP 3/1/2012 3514236 CEH# NYMEX NG \$2,4460 Financial FIXED FINANCIAL OPTION CALL 4/1/2012 3118860 BAR# NYMEX NG \$2,4460 Financial FIXED FINANCIAL OPTION CALL 4/1/2012 3118860 BAR# NYMEX NG \$2,1910 Financial FIXED FINANCIAL OPTION PUT 4/1/2012 3121516 JPMC# NYMEX NG \$2,1910 Financial FIXED FINANCIAL OPTION PUT 4/1/2012 3121516 JPMC# NYMEX NG \$2,1910 Financial FIXED FINANCIAL OPTION PUT 4/1/2012 3368666 MSCG NYMEX NG \$2,1910 Financial FIXED FINANCIAL OPTION CALL 4/1/2012 3368666 MSCG NYMEX NG \$2,1910 Financial FIXED FINANCIAL OPTION CALL 4/1/2012 3368666 MSCG NYMEX NG \$2,1910 Financial FIXED FINANCIAL OPTION CALL 4/1/2012 3368666 MSCG NYMEX NG \$2,1910 Financial FIXED FINANCIAL OPTION CALL 4/1/2012 3368666 MSCG NYMEX NG \$2,1910 Financial FIXED FINANCIAL OPTION CALL 4/1/2012 3372217 CSEL IFERC HIUB												5 7	ě
Financial FIXED SWAP 3/1/2012 3371661 BOM# IFERC HIUB \$2,4100 Financial FIXED SWAP 3/1/2012 3372267 BOM# NYMEX NG \$2,4460 Financial FIXED SWAP 3/1/2012 3372210 FEMT IFERC HIUB \$2,4100 Financial FIXED SWAP 3/1/2012 3374383 BOM# IFERC HIUB \$2,4100 Financial FIXED SWAP 3/1/2012 3374383 BOM# IFERC HIUB \$2,4100 Financial FIXED SWAP 3/1/2012 3458327 MLC NYMEX NG \$2,4460 Financial FIXED SWAP 3/1/2012 3461238 BPCNA# IFERC HIUB \$2,4100 Financial FIXED SWAP 3/1/2012 3463112 CONC NYMEX NG \$2,4460 Financial FIXED SWAP 3/1/2012 3514236 CEH# NYMEX NG \$2,4460 Financial FIXED SWAP 3/1/2012 3514236 CEH# NYMEX NG \$2,4460 Financial FIXED FINANCIAL OPTION CALL 4/1/2012 3118860 BAR# NYMEX NG \$2,4460 Financial FIXED FINANCIAL OPTION CALL 4/1/2012 3118860 BAR# NYMEX NG \$2,1910 Financial FIXED FINANCIAL OPTION PUT 4/1/2012 3121516 JPMC# NYMEX NG \$2,1910 Financial FIXED FINANCIAL OPTION PUT 4/1/2012 3121516 JPMC# NYMEX NG \$2,1910 Financial FIXED FINANCIAL OPTION PUT 4/1/2012 3368666 MSCG NYMEX NG \$2,1910 Financial FIXED FINANCIAL OPTION CALL 4/1/2012 3368666 MSCG NYMEX NG \$2,1910 Financial FIXED FINANCIAL OPTION CALL 4/1/2012 3368666 MSCG NYMEX NG \$2,1910 Financial FIXED FINANCIAL OPTION CALL 4/1/2012 3368666 MSCG NYMEX NG \$2,1910 Financial FIXED FINANCIAL OPTION CALL 4/1/2012 3368666 MSCG NYMEX NG \$2,1910 Financial FIXED FINANCIAL OPTION CALL 4/1/2012 3372217 CSEL IFERC HIUB										`		9 2	ta
Financial FIXED SWAP 3/1/2012 3371661 BOM# IFERC HIUB \$2,4100 Financial FIXED SWAP 3/1/2012 3372267 BOM# NYMEX NG \$2,4460 Financial FIXED SWAP 3/1/2012 3372210 FEMT IFERC HIUB \$2,4100 Financial FIXED SWAP 3/1/2012 3374383 BOM# IFERC HIUB \$2,4100 Financial FIXED SWAP 3/1/2012 3374383 BOM# IFERC HIUB \$2,4100 Financial FIXED SWAP 3/1/2012 3458327 MLC NYMEX NG \$2,4460 Financial FIXED SWAP 3/1/2012 3461238 BPCNA# IFERC HIUB \$2,4100 Financial FIXED SWAP 3/1/2012 3463112 CONC NYMEX NG \$2,4460 Financial FIXED SWAP 3/1/2012 3514236 CEH# NYMEX NG \$2,4460 Financial FIXED SWAP 3/1/2012 3514236 CEH# NYMEX NG \$2,4460 Financial FIXED FINANCIAL OPTION CALL 4/1/2012 3118860 BAR# NYMEX NG \$2,4460 Financial FIXED FINANCIAL OPTION CALL 4/1/2012 3118860 BAR# NYMEX NG \$2,1910 Financial FIXED FINANCIAL OPTION PUT 4/1/2012 3121516 JPMC# NYMEX NG \$2,1910 Financial FIXED FINANCIAL OPTION PUT 4/1/2012 3121516 JPMC# NYMEX NG \$2,1910 Financial FIXED FINANCIAL OPTION PUT 4/1/2012 3368666 MSCG NYMEX NG \$2,1910 Financial FIXED FINANCIAL OPTION CALL 4/1/2012 3368666 MSCG NYMEX NG \$2,1910 Financial FIXED FINANCIAL OPTION CALL 4/1/2012 3368666 MSCG NYMEX NG \$2,1910 Financial FIXED FINANCIAL OPTION CALL 4/1/2012 3368666 MSCG NYMEX NG \$2,1910 Financial FIXED FINANCIAL OPTION CALL 4/1/2012 3368666 MSCG NYMEX NG \$2,1910 Financial FIXED FINANCIAL OPTION CALL 4/1/2012 3372217 CSEL IFERC HIUB										• • • • • • • • • • • • • • • • • • • •		12	<u>=</u>
Financial FIXED SWAP 3/1/2012 3371661 BOM# IFERC HIUB \$2,4100										·		→ ∞ ∼	3,5
Financial FIXED SWAP 3/1/2012 3372267 BOM# NYMEX NG \$2,4460												-	
Financial FIXED SWAP 31/2012 3372210 FEMT IFERC HHUB \$2,4100													\dashv
Financial FIXED SWAP 3/1/2012 3374363 BOM# IFERC HHUB \$2,4100													\dashv
Financial FIXED SWAP 3/1/2012 3458327 MLC NYMEX NG Financial FIXED SWAP 3/1/2012 3461238 BPCNA# IFERC HHUB \$2.4100 Financial FIXED SWAP 3/1/2012 3463112 CONC NYMEX NG \$2.4460 Financial FIXED SWAP 3/1/2012 3514236 CEH# NYMEX NG Financial FIXED FINANCIAL OPTION CALL 4/1/2012 3118860 BAR# NYMEX NG Financial FIXED FINANCIAL OPTION PUT 4/1/2012 3118860 BAR# NYMEX NG Financial FIXED FINANCIAL OPTION PUT 4/1/2012 3118860 BAR# NYMEX NG Financial FIXED FINANCIAL OPTION CALL 4/1/2012 3121516 JPMC# NYMEX NG Financial FIXED FINANCIAL OPTION CALL 4/1/2012 336866 MSCG NYMEX NG Financial FIXED FINANCIAL OPTION CALL 4/1													\dashv
Financial FIXED SWAP 3/1/2012 3461238 BPCNA# IFERC HHUB \$2.4100 Financial FIXED SWAP 3/1/2012 3463112 CONC NYMEX NG \$2.4460 Financial FIXED SWAP 3/1/2012 3514236 CEH# NYMEX NG Financial FIXED FINANCIAL OPTION CALL 4/1/2012 3118860 BAR# NYMEX NG Financial FIXED FINANCIAL OPTION PUT 4/1/2012 3118860 BAR# NYMEX NG Financial FIXED FINANCIAL OPTION CALL 4/1/2012 3121516 JPMC# NYMEX NG Financial FIXED FINANCIAL OPTION PUT 4/1/2012 3121516 JPMC# NYMEX NG Financial FIXED FINANCIAL OPTION CALL 4/1/2012 3368666 MSCG NYMEX NG Financial FIXED FINANCIAL OPTION PUT 4/1/2012 3368666 MSCG NYMEX NG Financial FIXED FINANCIAL OPTION		FIXED SWAP			3458327								\neg
Financial FIXED SWAP 3/1/2012 3463112 CONC NYMEX NG \$2.4460 Financial FIXED SWAP 3/1/2012 3514236 CEH# NYMEX NG \$2.4460 Financial FIXED FINANCIAL OPTION CALL 4/1/2012 3118860 BAR# NYMEX NG \$2.1910 Financial FIXED FINANCIAL OPTION PUT 4/1/2012 3118860 BAR# NYMEX NG \$2.1910 Financial FIXED FINANCIAL OPTION CALL 4/1/2012 3121516 JPMC# NYMEX NG \$2.1910 Financial FIXED FINANCIAL OPTION PUT 4/1/2012 3121516 JPMC# NYMEX NG \$2.1910 Financial FIXED FINANCIAL OPTION PUT 4/1/2012 3121516 JPMC# NYMEX NG \$2.1910 Financial FIXED FINANCIAL OPTION CALL 4/1/2012 3368666 MSCG NYMEX NG \$2.1910 Financial FIXED FINANCIAL OPTION PUT 4/1/2012 3368666 MSCG NYMEX NG \$2.1910 Financial FIXED FINANCIAL OPTION PUT 4/1/2012 3368666 MSCG NYMEX NG \$2.1910 Financial FIXED FINANCIAL OPTION CALL 4/1/2012 3368666 MSCG NYMEX NG \$2.1910 Financial FIXED FINANCIAL OPTION CALL 4/1/2012 3372217 CSEL IFERC HHUB FINANCIAL OPTION CALL 4/1/2012 3372217 CSEL IFERC HHUB		-			3461238	BPCNA#	IFERC			\$2.4100			\neg
Financial FIXED FINANCIAL OPTION CALL 4/1/2012 3118860 BAR# NYMEX NG Financial FIXED FINANCIAL OPTION PUT 4/1/2012 3118860 BAR# NYMEX NG Financial FIXED FINANCIAL OPTION CALL 4/1/2012 3121516 JPMC# NYMEX NG Financial FIXED FINANCIAL OPTION PUT 4/1/2012 3121516 JPMC# NYMEX NG Financial FIXED FINANCIAL OPTION PUT 4/1/2012 3121516 JPMC# NYMEX NG Financial FIXED FINANCIAL OPTION CALL 4/1/2012 3368666 MSCG NYMEX NG Financial FIXED FINANCIAL OPTION PUT 4/1/2012 3368666 MSCG NYMEX NG Financial FIXED FINANCIAL OPTION PUT 4/1/2012 3368666 MSCG NYMEX NG Financial FIXED FINANCIAL OPTION CALL 4/1/2012 3372217 CSEL IFERC HHUB Financial FIXED FINANCIAL OPTION CALL 4/1/2012 3372217 CSEL IFERC HHUB FINANCIAL OPTION CALL 4/1/2012 3372217 CSEL IFERC HHUB FINANCIAL OPTION CALL 4/1/2012 3372217 CSEL IFERC HHUB	Financial	FIXED SWAP		3/1/2012	3463112	CONC	NYMEX	NG		\$2.4460			
Financial FIXED FINANCIAL OPTION CALL 4/1/2012 3118860 BAR# NYMEX NG Financial FIXED FINANCIAL OPTION PUT 4/1/2012 3118860 BAR# NYMEX NG \$2.1910 Financial FIXED FINANCIAL OPTION CALL 4/1/2012 3121516 JPMC# NYMEX NG \$2.1910 Financial FIXED FINANCIAL OPTION PUT 4/1/2012 3121516 JPMC# NYMEX NG \$2.1910 Financial FIXED FINANCIAL OPTION CALL 4/1/2012 3368666 MSCG NYMEX NG Financial FIXED FINANCIAL OPTION PUT 4/1/2012 3368666 MSCG NYMEX NG Financial FIXED FINANCIAL OPTION CALL 4/1/2012 3372217 CSEL IFERC HHUB Financial FIXED FINANCIAL OPTION CALL 4/1/2012 3372217 CSEL IFERC HHUB	Financial	FIXED SWAP		3/1/2012	3514236	CEH#	NYMEX	NG		\$2.4460			
Financial FIXED FINANCIAL OPTION PUT 4/1/2012 3118860 BAR# NYMEX NG \$2.1910 Financial FIXED FINANCIAL OPTION CALL 4/1/2012 3121516 JPMC# NYMEX NG \$2.1910 Financial FIXED FINANCIAL OPTION PUT 4/1/2012 3121516 JPMC# NYMEX NG \$2.1910 Financial FIXED FINANCIAL OPTION CALL 4/1/2012 3368666 MSCG NYMEX NG \$2.1910 Financial FIXED FINANCIAL OPTION PUT 4/1/2012 3368666 MSCG NYMEX NG \$2.1910 Financial FIXED FINANCIAL OPTION CALL 4/1/2012 3372217 CSEL IFERC HHUB \$2.1900											15,005,400	2 3 3 3 4 7 8	0%
Financial FIXED FINANCIAL OPTION PUT 4/1/2012 3118860 BAR# NYMEX NG \$2.1910 Financial FIXED FINANCIAL OPTION CALL 4/1/2012 3121516 JPMC# NYMEX NG \$2.1910 Financial FIXED FINANCIAL OPTION PUT 4/1/2012 3121516 JPMC# NYMEX NG \$2.1910 Financial FIXED FINANCIAL OPTION CALL 4/1/2012 3368666 MSCG NYMEX NG \$2.1910 Financial FIXED FINANCIAL OPTION PUT 4/1/2012 3368666 MSCG NYMEX NG \$2.1910 Financial FIXED FINANCIAL OPTION CALL 4/1/2012 3372217 CSEL IFERC HHUB \$2.1900													
Financial FIXED FINANCIAL OPTION CALL 4/1/2012 3121516 JPMC# NYMEX NG \$2.1910 Financial FIXED FINANCIAL OPTION PUT 4/1/2012 3121516 JPMC# NYMEX NG \$2.1910 Financial FIXED FINANCIAL OPTION CALL 4/1/2012 3368666 MSCG NYMEX NG \$2.1910 Financial FIXED FINANCIAL OPTION PUT 4/1/2012 3368666 MSCG NYMEX NG Financial FIXED FINANCIAL OPTION CALL 4/1/2012 3372217 CSEL IFERC HHUB Financial FIXED FINANCIAL OPTION CALL 4/1/2012 3372217 CSEL IFERC HHUB	Financial	FIXED FINANCIAL OPTION	CALL	4/1/2012	3118860	BAR#	NYMEX	NG		\$2.1910			
Financial FIXED FINANCIAL OPTION PUT 4/1/2012 3121516 JPMC# NYMEX NG \$2.1910 Financial FIXED FINANCIAL OPTION CALL 4/1/2012 3368666 MSCG NYMEX NG \$2.1910 Financial FIXED FINANCIAL OPTION PUT 4/1/2012 3368666 MSCG NYMEX NG \$2.1910 Financial FIXED FINANCIAL OPTION CALL 4/1/2012 3372217 CSEL IFERC HHUB \$2.1900	Financial	FIXED FINANCIAL OPTION	PUT	4/1/2012	3118860	BAR#	NYMEX			\$2.1910			
Financial FIXED FINANCIAL OPTION CALL 4/1/2012 3368666 MSCG NYMEX NG \$2.1910 Financial FIXED FINANCIAL OPTION PUT 4/1/2012 3368686 MSCG NYMEX NG \$2.1910 Financial FIXED FINANCIAL OPTION CALL 4/1/2012 3372217 CSEL IFERC HHUB \$2.1900	Financial	FIXED FINANCIAL OPTION	CALL	4/1/2012	3121516	JPMC#	NYMEX	NG		\$2,1910			
Financial FIXED FINANCIAL OPTION PUT 4/1/2012 3368666 MSCG NYMEX NG \$2.1910 Financial FIXED FINANCIAL OPTION CALL 4/1/2012 3372217 CSEL IFERC HHUB \$2.1900	Financial	FIXED FINANCIAL OPTION	PUT	4/1/2012	3121516	JPMC#	NYMEX			\$2.1910			
Financial FIXED FINANCIAL OPTION CALL 4/1/2012 3372217 CSEL IFERC HHUB \$2.1900	Financial	FIXED FINANCIAL OPTION	CALL	4/1/2012	3368666	MSCG	NYMEX	NG		\$2.1910			
The state of the s	Financial	FIXED FINANCIAL OPTION	PUT	4/1/2012	3368666	MSCG				\$2.1910			
Financial FIXED FINANCIAL OPTION PUT 4/1/2012 3372217 CSEL IFERC HHUB \$2.1900	Financial	FIXED FINANCIAL OPTION	CALL	4/1/2012	3372217	CSEL				\$2.1900			
	Financial	FIXED FINANCIAL OPTION	PUT	4/1/2012	3372217	CSEL	IFERC	HHUB		\$2.1900			

50 i U						_				9 : 10 :		
Physical/ Financial	Instrument	Put/Call	Month	Z Key	Counterparty	Market	Location	Fixed Price (\$/MMBtu)	IFERC Settlement (\$.IMMBtu)	Savings/Cost on Hedge	Actual/Projected Burns	% Hedged
Financial	FIXED FINANCIAL OPTION	CALL	4/1/2012	3491509	DEU#	NYMEX	NG		\$2.1910			
Financial	FIXED FINANCIAL OPTION	PUT	4/1/2012	3491509	DEU#	NYMEX	NG		\$2.1910			
Financial	FIXED SWAP		4/1/2012	2126522	JPMC#	IFERC	HHUB		\$2.1900			
Financial	FIXED SWAP		4/1/2012	2130375	DEU#	IFERC	HHUB		\$2.1900			
Financial	FIXED SWAP		4/1/2012	2140255	DEU#	IFERC	HHUB		\$2.1900			
Financial	FIXED SWAP		4/1/2012	2165064	CSEL_	IFERC	HHUB		\$2.1900			
Financial	FIXED SWAP		4/1/2012	2181901	DEU#	IFERC	HHUB		\$2.1900			
Financial	FIXED SWAP		4/1/2012	2194783	MACQ#	IFERC	HHUB		\$2.1900			
Financial	FIXED SWAP		4/1/2012	2209412	DEU#	IFERC	HHUB		\$2.1900			
Financial	FIXED SWAP		4/1/2012	2220214	MSCG	IFERC	HHUB		\$2.1900			
Financial	FIXED SWAP		4/1/2012	2244120	MSCG	IFERC	HHUB		\$2.1900			
Financial	FIXED SWAP		4/1/2012	2262115	MSCG	IFERC	HHUB		\$2.1900			
Financial	FIXED SWAP		4/1/2012	2287609	CSEL	IFERC	HHUB		\$2.1900			
Financial	FIXED SWAP		4/1/2012	2298907	DEU#	IFERC	HHUB		\$2.1900			
Financial	FIXED SWAP		4/1/2012	2304853	CSEL	IFERC	HHUB		\$2.1900			
Financial	FIXED SWAP		4/1/2012	2334854	CSEL	IFERC	HHUB		\$2.1900			
Financial	FIXED SWAP		4/1/2012	2372709	JPMC#	IFERC	HHUB		\$2.1900			
Financial	FIXED SWAP		4/1/2012	2403482	JPMC#	IFERC	HHUB		\$2.1900			
Financial	FIXED SWAP		4/1/2012	2407820	DEU#	IFERC	HHUB		\$2.1900			
Financial	FIXED SWAP		4/1/2012	2437248	BOM#	NYMEX	NG		\$2.1910			
Financial	FIXED SWAP		4/1/2012	2441265	BAR#	NYMEX	NG		\$2.1910			
Financial	FIXED SWAP		4/1/2012	2450431	BAR#	NYMEX	NG		\$2.1910			
Financial	FIXED SWAP		4/1/2012	2457818	UBS	NYMEX	NG		\$2.1910			
Financial	FIXED SWAP		4/1/2012	2468931	UBS	NYMEX	NG		\$2.1910			
Financial	FIXED SWAP		4/1/2012	2479685	MSCG	NYMEX	NG		\$2.1910			
Financial_	FIXED SWAP		4/1/2012	2579380	JPMC#	IFERC	HHUB		\$2,1900			
Financial	FIXED SWAP		4/1/2012	2619060	MSCG	NYMEX	NG		\$2,1910			
Financial	FIXED SWAP		4/1/2012	2640210	BOM#	NYMEX	NG		\$2.1910			
Financial	FIXED SWAP		4/1/2012	2655366	MLC	NYMEX	NG		\$2.1910			
Financial	FIXED SWAP		4/1/2012	2950199	MSCG	NYMEX	NG		\$2.1910			
Financial	FIXED SWAP		4/1/2012	2978480	JPMC#	NYMEX	NG		\$2.1910			
Financial	FIXED SWAP		4/1/2012	2992074	BAR#	NYMEX	NG		\$2.1910			
Financial	FIXED SWAP		4/1/2012	3011629	MSCG	NYMEX	NG		\$2.1910			
Financial	FIXED SWAP		4/1/2012	3040394	MSCG	NYMEX	NG		\$2.1910			F
Financial	FIXED SWAP		4/1/2012	3058993	MSCG	NYMEX	NG		\$2.1910			_
Financial	FIXED SWAP		4/1/2012	3075915	MSCG	NYMEX	NG		\$2,1910			<u>_</u>
Financial	FIXED SWAP		4/1/2012	3079508	JPMC#	NYMEX	NG		\$2.1910			_
Financial	FIXED SWAP		4/1/2012	3084025	JPMC#	NYMEX	NG NG		\$2.1910			 -
Financial	FIXED SWAP		4/1/2012	3092417	JPMC#	NYMEX	NG NG		\$2.1910 \$2.1910			\vdash
Financial	FIXED SWAP		4/1/2012	3097813	BAR#	NYMEX	NG NC					-
Financial	FIXED SWAP		4/1/2012	3100801	CSEL	NYMEX	NG NG		\$2.1910 \$2,1910			<u>-</u>
Financial	FIXED SWAP		4/1/2012	3107665	DEU#	NYMEX	NG NG		\$2.1910 \$2.1910			<u>- </u>
Financial	FIXED SWAP		4/1/2012 4/1/2012	3122701 3218236	CSEL BAR#	NYMEX	NG NG		\$2.1910			F
Financial	FIXED SWAP		4/1/2012	3218236	SG#	NYMEX	NG		\$2.1910			- , ;
Financial	FIXED SWAP					NYMEX			\$2.1910		-	Jan – July 2012 Page 6 of 18
Financial	FIXED SWAP		4/1/2012	3270897	BAR#		NG NG		\$2.1910			an P
Financial	FIXED SWAP		4/1/2012 4/1/2012	3277272 3296300	CSEL SG#	NYMEX NYMEX	NG NG		\$2.1910			n – Ju Page
Financial	FIXED SWAP		4/1/2012	3296300	CITI#	NYMEX	NG		\$2.1910		-	ig in the second
Financial	FIXED SWAP		4/1/2012	3301243	CSEL	NYMEX	NG		\$2,1910 \$2,1910			July ge 6
Financial	FIXED SWAP			3309062		NYMEX	NG NG		\$2,1910			2012 of 18
Financial	FIXED SWAP		4/1/2012 4/1/2012	3329740	MACQ# SG#	NYMEX	NG		\$2.1910 \$2.1910			- <u>-</u>
Financial	FIXED SWAP		4/1/2012	3329740	MACQ#	NYMEX	NG		\$2.1910			رة ه با الله الله الله
Financial	FIXED SWAP		4/1/2012	3341157	DEU#	NYMEX	NG		\$2,1910			-
Financial	FIXED SWAP		4/1/2012	3346897	MSCG	NYMEX	NG		\$2.1910			
Financial									\$2.1910 \$2.1910			
Financial	FIXED SWAP		4/1/2012	3349566	SG#	NYMEX	NG		\$2.1910			

no oi neguero, 2									KEDAGIED			
Physical/		D :/0 !!		~	6			 Fixed Price	IFERC Settlement	Savings/Cost on	Actual/Projected	
Financial	instrument	Put/Call	Month	Z Key	Counterparty	Market	Location	(SIMMBtti)	(S/MMStu)	Hedge	Burns	% Hedged
Financial	FIXED SWAP		4/1/2012	3350843	DEU#	NYMEX	NG		\$2.1910			
Financial	FIXED SWAP		4/1/2012	3353518	FEMT	NYMEX	NG		\$2.1910			
Financial	FIXED SWAP		4/1/2012	3371621	SG#	NYMEX	NG		\$2,1910			
Financial	FIXED SWAP		4/1/2012	3371662	CEH#	NYMEX	NG		\$2.1910			
Financial	FIXED SWAP		4/1/2012	3394486	CEH#	NYMEX	NG		\$2.1910			
Financial	FIXED SWAP		4/1/2012	3399660	CEH#	NYMEX	NG		\$2.1910			
Financial	FIXED SWAP		4/1/2012	3455141	SG#	NYMEX	NG		\$2.1910			
Financial	FIXED SWAP		4/1/2012	3461714	CEH#	NYMEX	NG		\$2,1910			
Financial	FIXED SWAP		4/1/2012	3463101	SG#	IFERC	TRNSZ4		\$2.1700			
Financial	FIXED SWAP		4/1/2012	3472724	CEH#	IFERC	TRNSZ4		\$2,1700			
Financial	FIXED SWAP		4/1/2012	3478146	BPCNA#	IFERC	TRNSZ4		\$2.1700			
Financial	FIXED SWAP		4/1/2012	3479615	BOM#	IFERC	TRNSZ4		\$2.1700			
Financial	FIXED SWAP		4/1/2012	3488194	FEMT	IFERC	TRNSZ4		\$2.1700			
Financial	FIXED SWAP		4/1/2012	3502065	CSEL	NYMEX	NG		\$2.1910			
Financial	FIXED SWAP		4/1/2012	3503794	CONC	IFERC	TRNSZ4		\$2.1700			
Financial	FIXED SWAP		4/1/2012	3508791	BAR#	IFERC	TRNSZ4		\$2.1700		of the Market Co. The demonstrate No. 1 and	
							-				(4000000	67%
									1			
Financial	FIXED FINANCIAL OPTION	CALL	5/1/2012	3118861	BAR#	NYMEX	NG		\$2.0360			
Financial	FIXED FINANCIAL OPTION	PUT	5/1/2012	3118861	BAR#	NYMEX	NG		\$2.0360			
Financial	FIXED FINANCIAL OPTION	CALL	5/1/2012	3121517	JPMC#	NYMEX	NG		\$2.0360			
Financial	FIXED FINANCIAL OPTION	PUT	5/1/2012	3121517	JPMC#	NYMEX	NG		\$2.0360			
Financial	FIXED FINANCIAL OPTION	CALL	5/1/2012	3368667	MSCG	NYMEX	NG		\$2.0360			
Financial	FIXED FINANCIAL OPTION	PUT	5/1/2012	3368667	MSCG	NYMEX	NG		\$2.0360			
Financial	FIXED FINANCIAL OPTION	CALL	5/1/2012	3372218	CSEL	IFERC	HHUB		\$2.0300			
Financial	FIXED FINANCIAL OPTION	PUT	5/1/2012	3372218	CSEL	IFERC	HHUB		\$2,0300			
Financial	FIXED FINANCIAL OPTION	CALL	5/1/2012	3491510	DEU#	NYMEX	NG		\$2.0360			
Financial	FIXED FINANCIAL OPTION	PUT	5/1/2012	3491510	DEU#	NYMEX	NG		\$2.0360			
Financial	FIXED SWAP		5/1/2012	2126523	JPMC#	IFERC	HHUB		\$2.0300			
Financial	FIXED SWAP		5/1/2012	2130378	DEU#	IFERC	HHUB		\$2.0300			
Financial	FIXED SWAP		5/1/2012	2140256	DEU#	IFERC	HHUB		\$2.0300			
Financial	FIXED SWAP		5/1/2012	2165065	CSEL	IFERC	HHUB		\$2.0300			
Financial	FIXED SWAP		5/1/2012	2181902	DEU#	IFERC	HHUB		\$2.0300			
Financial	FIXED SWAP		5/1/2012	2194786	MACQ#	IFERC	HHUB		\$2.0300			
Financial	FIXED SWAP		5/1/2012	2209413	DEU#	IFERC	HHUB		\$2.0300			
Financial	FIXED SWAP		5/1/2012	2220215	MSCG	IFERC	HHUB		\$2.0300			
Financial	FIXED SWAP		5/1/2012	2244121	MSCG	IFERC	HHUB		\$2.0300			_
Financial	FIXED SWAP		5/1/2012	2262116	MSCG	IFERC	HHUB		\$2.0300			<u> </u>
Financial	FIXED SWAP		5/1/2012	2287610	CSEL	IFERC	HHUB		\$2.0300			L .
Financial	FIXED SWAP		5/1/2012	2298908	DEU#	IFERC	HHUB		\$2.0300			,
Financial	FIXED SWAP		5/1/2012	2304854	CSEL	IFERC	HHUB		\$2.0300			-
Financial	FIXED SWAP		5/1/2012	2334855	CSEL	IFERC	HHUB		\$2.0300			
Financial	FIXED SWAP		5/1/2012	2372710	JPMC#	IFERC	HHUB		\$2.0300			L 5.
Financial	FIXED SWAP		5/1/2012	2403484	JPMC#	IFERC	HHUB		\$2.0300			Jan Jan P
Financial	FIXED SWAP		5/1/2012	2407821	DEU#	IFERC	HHUB		\$2.0300			_ ຜິ 1 ີ
Financial	FIXED SWAP		5/1/2012	2437250	BOM#	NYMEX	NG		\$2.0360			ge Be
Financial	FIXED SWAP		5/1/2012	2441266	BAR#	NYMEX	NG		\$2.0360			July July ge 7
Financial	FIXED SWAP		5/1/2012	2450446	BAR#	NYMEX	NG		\$2.0360			- 'C
Financial	FIXED SWAP		5/1/2012	2457819	UBS	NYMEX	NG		\$2.0360			2012 of 18
Financial	FIXED SWAP		5/1/2012	2468932	UBS	NYMEX	NG		\$2.0360			12.17
Financial	FIXED SWAP		5/1/2012	2479686	MSCG	NYMEX	NG		\$2.0360			_ ~ ~ ~
Financial	FIXED SWAP		5/1/2012	2579381	JPMC#	IFERC	HHUB		\$2.0300			
Financial	FIXED SWAP		5/1/2012	2619061	MSCG	NYMEX	NG		\$2.0360			
Financial	FIXED SWAP		5/1/2012	2640227	BOM#	NYMEX	NG		\$2.0360			
Financial	FIXED SWAP		5/1/2012	2655367	MLC	NYMEX	NG		\$2.0360			
Financial	FIXED SWAP		5/1/2012	2950200	MSCG	NYMEX	NG		\$2.0360			

Chymianl		<u>-</u>					4		Film of Forts	iceno o viene	S	1 at a VD and a stand	
Physical/ Financial	Instrument	Put/Call	Month	Z Key	Counterparty	Market	Location	Volume	Fixed Price (\$/MMStu)	IFERC Settlement (\$/MMBtu)	Savings/Cost on Hedge	Actual/Projected Burns	% Hedged
Financial	FIXED SWAP		5/1/2012	2978481	JPMC#	NYMEX	NG			\$2.0360			
Financial	FIXED SWAP		5/1/2012	2992075	BAR#	NYMEX	NG			\$2.0360			
Financial	FIXED SWAP		5/1/2012	3011630	MSCG	NYMEX	NG			\$2.0360			
Financial	FIXED SWAP		5/1/2012	3040395	MSCG	NYMEX	NG			\$2.0360			
Financial	FIXED SWAP		5/1/2012	3058994	MSCG	NYMEX	NG			\$2.0360			
Financial	FIXED SWAP		5/1/2012	3075916	MSCG	NYMEX	NG			\$2.0360			
Financial	FIXED SWAP		5/1/2012	3079509	JPMC#	NYMEX	NG			\$2.0360			
Financial	FIXED SWAP		5/1/2012	3084026	JPMC#	NYMEX	NG			\$2.0360			
Financial	FIXED SWAP		5/1/2012	3092418	JPMC#	NYMEX	NG			\$2.0360			
Financial	FIXED SWAP		5/1/2012	3097814	BAR#	NYMEX	NG			\$2.0360			
Financial	FIXED SWAP		5/1/2012	3100802	CSEL	NYMEX	NG			\$2.0360			
Financial	FIXED SWAP		5/1/2012	3107666	DEU#	NYMEX	NG			\$2.0360			
Financial	FIXED SWAP		5/1/2012	3122702	CSEL	NYMEX	NG			\$2.0360			***************************************
Financial	FIXED SWAP		5/1/2012	3159295	BAR#	NYMEX	NG			\$2.0360			
Financial	FIXED SWAP		5/1/2012	3161684	MLC	NYMEX	NG			\$2.0360			
Financial	FIXED SWAP		5/1/2012	3170803	JPMC#	NYMEX	NG			\$2.0360			
Financial	FIXED SWAP		5/1/2012	3182043	BAR#	NYMEX	NG			\$2.0360			
Financial	FIXED SWAP		5/1/2012	3200027	CITI#	NYMEX	NG			\$2.0360			
Financial	FIXED SWAP		5/1/2012	3201399	BAR#	NYMEX	NG			\$2.0360			
Financial	FIXED SWAP		5/1/2012	3201570	JPMC#	NYMEX	NG			\$2.0360			
Financial	FIXED SWAP		5/1/2012	3213918	BAR#	NYMEX	NG			\$2.0360			
Financial	FIXED SWAP		5/1/2012	3218237	BAR#	NYMEX	NG			\$2.0360			
Financial	FIXED SWAP		5/1/2012	3224663	SG#	NYMEX	NG			\$2.0360			
Financial	FIXED SWAP		5/1/2012	3270898	BAR#	NYMEX	NG			\$2.0360			
Financial	FIXED SWAP		5/1/2012	3277273	CSEL	NYMEX	NG			\$2.0360			
Financial	FIXED SWAP		5/1/2012	3296301	SG#	NYMEX	NG			\$2.0360			
Financial	FIXED SWAP		5/1/2012	3299482	CITI#	NYMEX	NG			\$2.0360			
Financial	FIXED SWAP		5/1/2012	3301244	CSEL	NYMEX	NG			\$2.0360			
Financial	FIXED SWAP		5/1/2012	3309063	MACQ#	NYMEX	NG			\$2.0360			
Financial	FIXED SWAP		5/1/2012	3329741	SG#	NYMEX	NG			\$2.0360			
Financial	FIXED SWAP		5/1/2012	3334002	MACQ#	NYMEX	NG			\$2.0360			
Financial	FIXED SWAP	1	5/1/2012	3341158	DEU#	NYMEX	NG			\$2.0360			
Financial	FIXED SWAP		5/1/2012	3346898	MSCG	NYMEX	NG			\$2.0360			
Financial	FIXED SWAP		5/1/2012	3349567	SG#	NYMEX	NG			\$2.0360			
Financial	FIXED SWAP		5/1/2012	3350844	DEU#	NYMEX	NG			\$2.0360			_
Financial	FIXED SWAP	1	5/1/2012	3353519	FEMT	NYMEX	NG			\$2.0360			Ī
Financial	FIXED SWAP	T	5/1/2012	3354886	MACQ#	IFERC	HHUB			\$2.0300			_
Financial	FIXED SWAP		5/1/2012	3366683	DEU#	IFERC	HHUB			\$2.0300			
Financial	FIXED SWAP		5/1/2012	3369617	MACQ#	IFERC	HHUB			\$2.0300			
Financial	FIXED SWAP	T	5/1/2012	3371622	SG#	NYMEX	NG			\$2.0360			-
Financial	FIXED SWAP	1	5/1/2012	3371663	CEH#	NYMEX	NG			\$2.0360			
Financial	FIXED SWAP	T	5/1/2012	3372226	MSCG	IFERC	HHUB			\$2.0300			;
Financial	FIXED SWAP	1	5/1/2012	3372256	CEH#	IFERC	HHUB			\$2.0300			Jan F
Financial	FIXED SWAP		5/1/2012	3373792	DEU#	IFERC	HHUB			\$2.0300			an – Pa
Financial	FIXED SWAP		5/1/2012	3374364	MACQ#	IFERC	HHUB			\$2.0300			
Financial	FIXED SWAP		5/1/2012	3379026	MSCG	IFERC	HHUB			\$2.0300			P € .
Financial	FIXED SWAP		5/1/2012	3383884	DEU#	IFERC	HHUB			\$2.0300			
Financial	FIXED SWAP		5/1/2012	3388488	BOM#	IFERC	HHUB			\$2.0300			20 of
Financial	FIXED SWAP		5/1/2012	3394487	CEH#	NYMEX	NG			\$2.0360			18 117
Financial	FIXED SWAP	T	5/1/2012	3399661	CEH#	NYMEX	NG			\$2.0360			- 00 12
Financial	FIXED SWAP	T	5/1/2012	3455142	SG#	NYMEX	NG			\$2.0360			-
Financial	FIXED SWAP		5/1/2012	3461715	CEH#	NYMEX	NG			\$2.0360			<u> </u>
Financial	FIXED SWAP	T	5/1/2012	3463102	SG#	IFERC	TRNSZ4			\$2.0400			
Financial	FIXED SWAP	T	5/1/2012	3472725	CEH#	IFERC	TRNSZ4			\$2.0400			
Financial	FIXED SWAP		5/1/2012	3478147	BPCNA#	IFERC	TRNSZ4			\$2.0400			
Financial	FIXED SWAP		5/1/2012	3479616	BOM#	IFERC	TRNSZ4			\$2,0400			······································

5 ,													
Physical/ Financial	Instrument	Put/Call	Month	Z Key	Counterparty	Market	Location	Volume	Fixed Price (\$/MMBtu)	RERC Settlement (\$/MMBtu)	Savings/Cost on Hedge	Actual/Projected Burns	% Hedged
Financial	FIXED SWAP		5/1/2012	3488195	FEMT	IFERC	TRNSZ4			\$2.0400			
Financial	FIXED SWAP		5/1/2012	3502066	CSEL	NYMEX	NG			\$2.0360			
Financial	FIXED SWAP		5/1/2012	3503797	CONC	IFERC	TRNSZ4			\$2.0400			
Financial	FIXED SWAP		5/1/2012	3508792	BAR#	IFERC	TRNSZ4			\$2.0400			
Financial	FIXED SWAP		5/1/2012	3509355	BPCNA#	IFERC	TRNSZ4			\$2.0400			
Financial	FIXED SWAP		5/1/2012	3581816	JPMC#	NYMEX	NG_			\$2.0360			
Financial	FIXED SWAP		5/1/2012	3584177	CEH#	NYMEX	NG			\$2.0360			
												17,496,200	779
Financial	FIXED FINANCIAL OPTION	CALL	6/1/2012	3118862	BAR#	NYMEX	NG			\$2,4290			
Financial	FIXED FINANCIAL OPTION	PUT	6/1/2012	3118862	BAR#	NYMEX	NG			\$2.4290			
Financial	FIXED FINANCIAL OPTION	CALL	6/1/2012	3121518	JPMC#	NYMEX	NG			\$2.4290			
Financial	FIXED FINANCIAL OPTION	PUT	6/1/2012	3121518	JPMC#	NYMEX	NG			\$2.4290			
Financial	FIXED FINANCIAL OPTION	CALL	6/1/2012	3368668	MSCG	NYMEX	NG			\$2.4290			
Financial	FIXED FINANCIAL OPTION	PUT	6/1/2012	3368668	MSCG	NYMEX	NG			\$2.4290			
Financial	FIXED FINANCIAL OPTION	CALL	6/1/2012	3372219	CSEL	IFERC	HHUB			\$2.4200			
Financial	FIXED FINANCIAL OPTION	PUT	6/1/2012	3372219	CSEL	IFERC	HHUB			\$2.4200			
Financial	FIXED FINANCIAL OPTION	CALL	6/1/2012	3491511	DEU#	NYMEX	NG			\$2.4290			
Financial	FIXED FINANCIAL OPTION	PUT	6/1/2012	3491511	DEU#	NYMEX	NG			\$2.4290			
Financial	FIXED FINANCIAL OPTION	CALL	6/1/2012	3514186	MSCG	NYMEX	NG			\$2.4290			
Financial	FIXED FINANCIAL OPTION	PUT	6/1/2012	3514186	MSCG	NYMEX	NG			\$2.4290			
Financial	FIXED FINANCIAL OPTION	CALL	6/1/2012	3516636	CITI#	NYMEX	NG			\$2.4290			
Financial	FIXED FINANCIAL OPTION	PUT	6/1/2012	3516636	CITI#	NYMEX	NG			\$2.4290			
Financial	FIXED SWAP		6/1/2012	2126524	JPMC#	IFERC	HHUB			\$2.4200			
Financial	FIXED SWAP		6/1/2012	2130387	DEU#	IFERC	HHUB			\$2.4200			
Financial	FIXED \$WAP		6/1/2012	2140257	DEU#	IFERC	HHUB			\$2.4200			
Financial	FIXED SWAP		6/1/2012	2165070	CSEL	IFERC	HHUB			\$2.4200			
Financial	FIXED SWAP		6/1/2012	2181903	DEU#	IFERC	HHUB			\$2.4200			
Financial	FIXED SWAP		6/1/2012	2194787	MACQ#	IFERC	HHUB			\$2.4200			
Financial	FIXED SWAP		6/1/2012	2209414	DEU#	IFERC	HHUB			\$2.4200			
Financial	FIXED SWAP		6/1/2012	2220220	MSCG	IFERC	HHUB			\$2.4200			
Financial	FIXED SWAP		6/1/2012	2244143	MSCG	IFERC	HHUB			\$2.4200			
Financial	FIXED SWAP		6/1/2012	2262117	MSCG	IFERC	HHUB			\$2.4200			
Financial	FIXED SWAP		6/1/2012	2287611	CSEL	IFERC	нн∪в			\$2.4200			
Financial	FIXED SWAP		6/1/2012	2298909	DEU#	IFERC	HHUB			\$2.4200			
Financial	FIXED SWAP		6/1/2012	2304855	CSEL	IFERC	HHUB			\$2.4200			
Financial	FIXED SWAP		6/1/2012	2334858	CSEL	IFERC	HHUB			\$2.4200			L
Financial	FIXED SWAP		6/1/2012	2372711	JPMC#	IFERC	HHUB			\$2.4200			L
Financial	FIXED SWAP		6/1/2012	2403486	JPMC#	IFERC	HHUB			\$2.4200			L
Financial	FIXED SWAP		6/1/2012	2407824	DEU#	IFERC	HHŲB			\$2.4200			L
Financial	FIXED SWAP		6/1/2012	2437251	BOM#	NYMEX	NG			\$2.4290			L
Financial	FIXED SWAP		6/1/2012	2441271	BAR#	NYMEX	NG			\$2.4290			+
Financial	FIXED SWAP		6/1/2012	2450447	BAR#	NYMEX	NG			\$2.4290			⊢
Financial	FIXED SWAP		6/1/2012	2457820	UBS	NYMEX	NG			\$2.4290			L
Financial	FIXED SWAP		6/1/2012	2468933	UBS	NYMEX	NG			\$2.4290			⊢ ≒
Financial	FIXED SWAP		6/1/2012	2479687	MSCG	NYMEX	NG			\$2.4290			Jan – Ju Page
Financial	FIXED SWAP		6/1/2012	2579382	JPMC#	IFERC	HHUB			\$2.4200			Pa 1
Financial	FIXED SWAP		6/1/2012	2619062	MSCG	NYMEX	NG			\$2.4290			ge
Financial	FIXED SWAP		6/1/2012	2640228	BOM#	NYMEX	NG			\$2.4290			
Financial	FIXED SWAP		6/1/2012	2655368	MLC	NYMEX	NG			\$2.4290			90
Financial	FIXED SWAP		6/1/2012	2950203	MSCG	NYMEX	NG			\$2.4290			2012 of 18
Financial	FIXED SWAP		6/1/2012	2978482	JPMC#	NYMEX	NG			\$2.4290			L ₩ E
Financial	FIXED SWAP		6/1/2012	2992076	BAR#	NYMEX	NG			\$2.4290			<u> </u>
Financial	FIXED SWAP		6/1/2012	3011631	MSCG	NYMEX	NG			\$2.4290			
Financial	FIXED SWAP		6/1/2012	3040396	MSCG	NYMEX	NG			\$2.4290			
Financial	FIXED SWAP	. 1	6/1/2012	3058995	MSCG	NYMEX	NG			\$2,4290		_	1

Physical/ Financial	Instrument	Put/Call	Month	Z Key	Counterparty	Market	Location	Volume	Fixed Price (\$/MMBtu)	IFERC Settlement (\$/MMBtu)	Savings/Cost on Hedge	Actual/Projected Burns	% Hedged
Financial	FIXED SWAP		6/1/2012	3075917	MSCG	NYMEX	NG			\$2.4290			
Financial	FIXED SWAP		6/1/2012	3079510	JPMC#	NYMEX	NG			\$2.4290			
Financial	FIXED SWAP		6/1/2012	3084027	JPMC#	NYMEX	NG			\$2.4290			
Financial	FIXED SWAP		6/1/2012	3092419	JPMC#	NYMEX	NG			\$2,4290			
Financial Financial	FIXED SWAP FIXED SWAP		6/1/2012	3097815	BAR#	NYMEX	NG			\$2.4290			
Financial	FIXED SWAP		6/1/2012	3100803 3107667	CSEL DEU#	NYMEX	NG NG			\$2.4290 \$2.4290			
Financial	FIXED SWAP		6/1/2012	3122703	CSEL CSEL	NYMEX	NG			\$2,4290			***************************************
Financial	FIXED SWAP		6/1/2012	3159296	BAR#	NYMEX	NG			\$2,4290			
Financia!	FIXED SWAP		6/1/2012	3161685	MLC	NYMEX	NG			\$2,4290			
Financial	FIXED SWAP	-	6/1/2012	3170804	JPMC#	NYMEX	NG			\$2,4290			
Financial	FIXED SWAP		6/1/2012	3182044	BAR#	NYMEX	NG			\$2.4290			
Financial	FIXED SWAP		6/1/2012	3200028	CITI#	NYMEX	NG			\$2,4290			•
Financial	FIXED SWAP		6/1/2012	3201400	BAR#	NYMEX	NG			\$2.4290			
Financial	FIXED SWAP		6/1/2012	3201571	JPMC#	NYMEX	NG			\$2.4290			
Financial	FIXED SWAP		6/1/2012	3213919	BAR#	NYMEX	NG			\$2,4290			
Financial	FIXED SWAP		6/1/2012	3218238	BAR#	NYMEX	NG			\$2.4290			
Financial	FIXED SWAP		6/1/2012	3224664	SG#	NYMEX	NG			\$2.4290			
Financial	FIXED SWAP		6/1/2012	3270899	BAR#	NYMEX	NG			\$2.4290			
Financial	FIXED SWAP		6/1/2012	3277274	CSEL	NYMEX	NG			\$2.4290			
Financial	FIXED SWAP		6/1/2012	3296302	SG#	NYMEX	NG			\$2,4290			
Financial	FIXED SWAP	-	6/1/2012	3299483	CITH#	NYMEX	NG			\$2.4290			
Financial Financial	FIXED SWAP FIXED SWAP	-	6/1/2012	3301245 3309064	CSEL MACQ#	NYMEX	NG NG			\$2,4290			
Financial	FIXED SWAP	-	6/1/2012	3329742	SG#	NYMEX	NG			\$2.4290 \$2.4290			
Financial	FIXED SWAP	-	6/1/2012	3334003	MACQ#	NYMEX	NG			\$2.4290 \$2.4290			
Financial	FIXED SWAP	-	6/1/2012	3341159	DEU#	NYMEX	NG			\$2.4290			
Financial	FIXED SWAP	+	6/1/2012	3346899	MSCG	NYMEX	NG			\$2.4290			
Financial	FIXED SWAP		6/1/2012	3349568	SG#	NYMEX	NG			\$2.4290			
Financial	FIXED SWAP		6/1/2012	3350845	DEU#	NYMEX	NG			\$2,4290			
Financial	FIXED SWAP		6/1/2012	3353520	FEMT	NYMEX	NG			\$2.4290			***************************************
Financial	FIXED SWAP		6/1/2012	3354887	MACQ#	IFERC	HHUB			\$2.4200			
Financial	FIXED SWAP		6/1/2012	3366684	DEU#	IFERC	HHUB			\$2.4200			
Financial	FIXED SWAP		6/1/2012	3369618	MACQ#	IFERC	HHUB			\$2.4200			_
Financial	FIXED SWAP		6/1/2012	3371623	SG#	NYMEX	NG			\$2.4290			_
Financial	FIXED SWAP	_	6/1/2012	3371664	CEH#	NYMEX	NG			\$2.4290			
Financial	FIXED SWAP		6/1/2012	3372227	MSCG	IFERC	HHUB			\$2,4200			-
Financial	FIXED SWAP	_	6/1/2012	3372259	CEH#	IFERC	HHUB			\$2.4200			-
Financial	FIXED SWAP	-	6/1/2012	3373793	DEU#	IFERC	HHUB			\$2,4200			-
Financial	FIXED SWAP		6/1/2012 6/1/2012	3374365 3379027	MACQ#	IFERC	HHUB			\$2,4200			-
Financial	FIXED SWAP FIXED SWAP	-	6/1/2012	33/902/	MSCG DEU#	IFERC IFERC	HHUB			\$2.4200 \$2.4200			
Financial Financial	FIXED SWAP	-	6/1/2012	3388489	BOM#	IFERC	HHUB			\$2.4200			<u> </u>
Financial	FIXED SWAP	-	6/1/2012	3394488	CEH#	NYMEX	NG			\$2.4290			
Financial	FIXED SWAP	1	6/1/2012	3399662	CEH#	NYMEX	NG			\$2,4290			ءَ
Financial	FIXED SWAP	-	6/1/2012	3455143	SG#	NYMEX	NG			\$2,4290		~	Pa Pa
Financial	FIXED SWAP		6/1/2012	3461716	CEH#	NYMEX	NG			\$2.4290			ag(
Financial	FIXED SWAP		6/1/2012	3463103	SG#	IFERC	TRNSZ4			\$2.4200			Jan – July 2012 Page 10 of 18
Financial	FIXED SWAP		6/1/2012	3472726	CEH#	IFERC	TRNSZ4			\$2.4200			1 1 등 등
Financial	FIXED SWAP		6/1/2012	3478148	BPCNA#	IFERC	TRNSZ4			\$2.4200			- 0 4 6
Financial	FIXED SWAP		6/1/2012	3479617	BOM#	1FERC	TRNSZ4			\$2.4200			July 2012 e 10 of 18
Financial	FIXED SWAP		6/1/2012	3488196	FEMT	IFERC	TRNSZ4			\$2.4200			- 12 18
Financial	FIXED SWAP		6/1/2012	3502067	CSEL	NYMEX	NG			\$2.4290			-
Financial	FIXED SWAP		6/1/2012	3503798	CONC	IFERC	TRNSZ4			\$2.4200			
Financial	FIXED SWAP		6/1/2012	3508793	BAR#	IFERC	TRNSZ4			\$2.4200			
Financial	FIXED SWAP		6/1/2012	3509356	BPCNA#	IFERC	TRNSZ4			\$2.4200			

Physical/ Financial	instrument	Put/Call	Month	Z Key	Counterparty	Market	Location	Volume	Fixed Price (S/MMSta)	IFERC Settlement (S/MMBtu)	Savings/Cost on Hedge	ActualiProjected Euros	% Hedged
Financial	FIXED SWAP		6/1/2012	3526021	BOM#	IFERC	TRNSZ4		(a) 4(0):00(0);	\$2.4200	energin.	E (\$1.785)	
Financial	FIXED SWAP		6/1/2012	3529150	JPMC#	IFERC	TRNSZ4			\$2.4200			
Financial	FIXED SWAP		6/1/2012	3536386	JPMC#	IFERC	TRNSZ4			\$2.4200			
Financial	FIXED SWAP		6/1/2012	3549969	BOM#	IFERC	MAINLN			\$2.3600			
												W755,280	78%
Financial	FIXED FINANCIAL OPTION	CALL	7/1/2012	3118863	BAR#	NYMEX	NG			\$2.7740			
Financial	FIXED FINANCIAL OPTION	PUT	7/1/2012	3118863	BAR#	NYMEX	NG			\$2.7740			
Financial	FIXED FINANCIAL OPTION	CALL	7/1/2012	3121519	JPMC#	NYMEX	NG			\$2.7740			
Financial	FIXED FINANCIAL OPTION	PUT	7/1/2012	3121519	JPMC#	NYMEX	NG			\$2.7740			
Financial	FIXED FINANCIAL OPTION	CALL	7/1/2012	3368669	MSCG	NYMEX	NG			\$2.7740			
Financial	FIXED FINANCIAL OPTION	PUT	7/1/2012	3368669	MSCG	NYMEX	NG			\$2.7740			
Financial	FIXED FINANCIAL OPTION	CALL	7/1/2012	3372220	CSEL	IFERC	HHUB			\$2.7700		·	<u> </u>
Financial	FIXED FINANCIAL OPTION	PUT	7/1/2012	3372220	CSEL	IFERC	HHUB			\$2.7700			ļ
Financial	FIXED FINANCIAL OPTION	CALL	7/1/2012	3491512	DEU#	NYMEX	NG			\$2.7740			
Financial Financial	FIXED FINANCIAL OPTION FIXED FINANCIAL OPTION	PUT	7/1/2012 7/1/2012	3491512 3514187	DEU# MSCG	NYMEX	NG NG			\$2.7740 \$2.7740			
Financial	FIXED FINANCIAL OPTION	PUT	7/1/2012	3514187	MSCG	NYMEX	NG NG			\$2.7740 \$2.7740			
Financial	FIXED FINANCIAL OPTION	CALL	7/1/2012	3516637	CITH#	NYMEX	NG			\$2.7740			
Financial	FIXED FINANCIAL OPTION	PUT	7/1/2012	3516637	CITI#	NYMEX	NG			\$2.7740			
Financial	FIXED SWAP		7/1/2012	2126525	JPMC#	IFERC	HHUB			\$2.7700			
Financial	FIXED SWAP		7/1/2012	2130390	DEU#	IFERC	HHUB			\$2.7700			
Financial	FIXED SWAP		7/1/2012	2140258	DEU#	IFERC	HHUB			\$2,7700			
Financial	FIXED SWAP		7/1/2012	2165071	CSEL	IFERC	HHUB			\$2.7700			
Financial	FIXED SWAP		7/1/2012	2181904	DEU#	IFERC	HHUB			\$2.7700			
Financial	FIXED SWAP		7/1/2012	2194788	MACQ#	IFERC	HHUB			\$2,7700			
Financial	FIXED SWAP		7/1/2012	2209415	DEU#	IFERC	HHUB			\$2.7700			
Financial	FIXED SWAP		7/1/2012	2220221	MSCG	IFERC	HHUB			\$2.7700			
Financial	FIXED SWAP		7/1/2012	2244144	MSCG	IFERC	HHUB			\$2.7700			
Financial	FIXED SWAP		7/1/2012	2262118	MSCG	IFERC	HHUB			\$2.7700			
Financial	FIXED SWAP		7/1/2012	2287612	CSEL	IFERC	HHUB			\$2.7700			ļ
Financial	FIXED SWAP		7/1/2012	2298910	DEU#	IFERC	HHUB			\$2.7700			
Financial	FIXED SWAP		7/1/2012	2304856	CSEL	IFERC	HHUB			\$2.7700			
Financial	FIXED SWAP		7/1/2012	2334859	CSEL	IFERC	HHUB			\$2.7700			+
Financial	FIXED SWAP		7/1/2012	2372712	JPMC#	IFERC	HHUB			\$2.7700			+
Financial Financial	FIXED SWAP FIXED SWAP		7/1/2012 7/1/2012	2403488 2407825	JPMC# DEU#	IFERC IFERC	HHUB			\$2.7700 \$2.7700			+
Financial	FIXED SWAP		7/1/2012	2437252	BOM#	NYMEX	NG			\$2,7740			+
Financial	FIXED SWAP		7/1/2012	2441272	BAR#	NYMEX	NG			\$2.7740			†
Financial	FIXED SWAP		7/1/2012	2450448	BAR#	NYMEX	NG			\$2,7740			†
Financial	FIXED SWAP		7/1/2012	2457821	UBS	NYMEX	NG			\$2.7740			T
Financial	FIXED SWAP		7/1/2012	2468934	UBS	NYMEX	NG			\$2.7740			Ė;
Financial	FIXED SWAP		7/1/2012	2479688	MSCG	NYMEX	NG			\$2,7740			<u> </u>
Financial	FIXED SWAP		7/1/2012	2579383	JPMC#	IFERC	HHUB			\$2.7700			Γ.
Financial	FIXED SWAP		7/1/2012	2619063	MSCG	NYMEX	NG			\$2.7740			‡ _
Financial	FIXED SWAP		7/1/2012	2640229	BOM#	NYMEX	NG			\$2.7740			Pa an &
Financial	FIXED SWAP		7/1/2012	2655369	MLC	NYMEX	NG			\$2.7740			<u> </u>
Financial	FIXED SWAP		7/1/2012	2950204	MSCG	NYMEX	NG			\$2.7740			ة ن ق
Financial	FIXED SWAP		7/1/2012	2978483	JPMC#	NYMEX	NG			\$2,7740			e 11 of 18
Financial	FIXED SWAP		7/1/2012	2992077	BAR#	NYMEX	NG			\$2.7740			1 0 %
Financial	FIXED SWAP		7/1/2012	3011634	MSCG	NYMEX	NG			\$2,7740			2012 of 18
Financial	FIXED SWAP		7/1/2012	3040397	MSCG	NYMEX	NG			\$2.7740			12
Financial	FIXED SWAP		7/1/2012	3058996	MSCG	NYMEX	NG			\$2.7740			+ 33 .3
Financial	FIXED SWAP		7/1/2012	3075919	MSCG	NYMEX	NG			\$2.7740			ļ
Financial	FIXED SWAP		7/1/2012	3079511	JPMC#	NYMEX	NG NG			\$2.7740			
Financial	FIXED SWAP		7/1/2012	3084028	JPMC#	NYMEX	NG			\$2.7740]	L

, o. ,g.o. o,													
Physical/ Financial	Instrument	Put/Call	Month	Z Key	Counterparty	Market	Location	Volume	Fixed Price (\$/MMBtu)	IFERC Settlement (\$/MMBtu)	Savings/Cost on Hedge	Actual/Projected Surns	% Hedged
Financial	FIXED SWAP		7/1/2012	3092420	JPMC#	NYMEX	NG			\$2.7740			
Financial	FIXED SWAP		7/1/2012	3097816	BAR#	NYMEX	NG			\$2.7740			
Financial	FIXED SWAP		7/1/2012	3100804	CSEL	NYMEX	NG			\$2.7740			
Financial	FIXED SWAP		7/1/2012	3107668	DEU#	NYMEX	NG			\$2,7740			
Financial	FIXED SWAP		7/1/2012	3122704	CSEL	NYMEX	NG			\$2.7740			
Financial	FIXED SWAP		7/1/2012	3159297	BAR#	NYMEX	NG			\$2.7740			
Financial	FIXED SWAP		7/1/2012	3161686	MLC	NYMEX	NG			\$2.7740			İ
Financial	FIXED SWAP		7/1/2012	3170805	JPMC#	NYMEX	NG			\$2.7740			
Financial	FIXED SWAP		7/1/2012	3182045	BAR#	NYMEX	NG			\$2.7740			
Financial	FIXED SWAP		7/1/2012	3200029	CITI#	NYMEX	NG			\$2.7740			
Financial	FIXED SWAP		7/1/2012	3201401	BAR#	NYMEX	NG			\$2.7740			
Financial	FIXED SWAP		7/1/2012	3201572	JPMC#	NYMEX	. NG			\$2.7740			
Financial	FIXED SWAP		7/1/2012	3213920	BAR#	NYMEX	NG			\$2.7740			
Financial	FIXED SWAP		7/1/2012	3218239	BAR#	NYMEX	NG			\$2.7740			
Financial	FIXED SWAP		7/1/2012	3224665	SG#	NYMEX	NG			\$2.7740			
Financial	FIXED SWAP		7/1/2012	3270900	BAR#	NYMEX	NG			\$2.7740			
Financial	FIXED SWAP		7/1/2012	3277275	CSEL	NYMEX	NG			\$2.7740			
Financial	FIXED SWAP		7/1/2012	3296303	SG#	NYMEX	NG			\$2.7740			
Financial	FIXED SWAP		7/1/2012	3299484	CITI#	NYMEX	NG			\$2.7740			
Financial	FIXED SWAP		7/1/2012	3301246	CSEL	NYMEX	NG			\$2.7740			
Financial	FIXED SWAP		7/1/2012	3309066	MACQ#	NYMEX	NG			\$2.7740			
Financial	FIXED SWAP		7/1/2012	3329743	SG#	NYMEX	NG			\$2.7740			
Financial	FIXED SWAP		7/1/2012	3334004	MACQ#	NYMEX	NG			\$2.7740			
Financial	FIXED SWAP		7/1/2012	3341160	DEU#	NYMEX	NG			\$2.7740			
Financial	FIXED SWAP		7/1/2012	3346900	MSCG	NYMEX	NG			\$2.7740			
Financial	FIXED SWAP		7/1/2012	3349569	SG#	NYMEX	NG			\$2.7740			
Financial	FIXED SWAP		7/1/2012	3350846	DEU#	NYMEX	NG			\$2.7740			
Financial	FIXED SWAP		7/1/2012	3353521	FEMT	NYMEX	NG			\$2.7740			
Financial	FIXED SWAP		7/1/2012	3354888	MACQ#	IFERC	HHUB			\$2.7700			
Financial	FIXED SWAP	1	7/1/2012	3366685	DEU#	IFERC	HHUB			\$2.7700			
Financial	FIXED SWAP	1	7/1/2012	3369619	MACQ#	IFERC	HHUB			\$2.7700			
Financial	FIXED SWAP		7/1/2012	3371624	SG#	NYMEX	NG			\$2.7740			
Financial	FIXED SWAP	1	7/1/2012	3371665	CEH#	NYMEX	NG HHUB			\$2.7740			_
Financial	FIXED SWAP	-	7/1/2012	3372230	MSCG	IFERC				\$2,7700			_
Financial	FIXED SWAP	-	7/1/2012	3372260	CEH#	IFERC	HHUB			\$2.7700			-
Financial	FIXED SWAP FIXED SWAP	+	7/1/2012 7/1/2012	3373794 3374366	DEU# MACQ#	IFERC IFERC	HHUB			\$2.7700 \$2.7700			_
Financial	FIXED SWAP	-	7/1/2012	3379028	MSCG	IFERC	HHUB			\$2.7700			_
Financial Financial	FIXED SWAP	+	7/1/2012	3383886	DEU#	IFERC	HHUB			\$2.7700			_
Financial	FIXED SWAP	+	7/1/2012	3388490	BOM#	IFERC	HHUB			\$2.7700			_
Financial	FIXED SWAP	 	7/1/2012	3394489	CEH#	NYMEX	NG			\$2.7740			-
Financial	FIXED SWAP		7/1/2012	3399663	CEH#	NYMEX	NG			\$2.7740			_ !
Financial	FIXED SWAP	+	7/1/2012	3455144	SG#	NYMEX	NG			\$2.7740			_
Financial	FIXED SWAP	1	7/1/2012	3461717	CEH#	NYMEX	NG			\$2.7740		,	- :
Financial	FIXED SWAP		7/1/2012	3463104	SG#	IFERC	TRNSZ4			\$2.7800			Ja F
Financial	FIXED SWAP		7/1/2012	3472727	CEH#	IFERC	TRNSZ4			\$2,7800			- Ja
Financial	FIXED SWAP	+	7/1/2012	3478149	BPCNA#	IFERC	TRNSZ4			\$2.7800			n — Ju Dage
Financial	FIXED SWAP	+	7/1/2012	3479618	BOM#	IFERC	TRNSZ4			\$2.7800			- 12 L
Financial	FIXED SWAP	1	7/1/2012	3488197	FEMT	IFERC	TRNSZ4			\$2.7800			July e 12
Financial	FIXED SWAP	1	7/1/2012	3502068	CSEL	NYMEX	NG			\$2.7740			20 of
Financial	FIXED SWAP	†	7/1/2012	3503799	CONC	IFERC	TRNSZ4			\$2.7740			
Financial	FIXED SWAP	1	7/1/2012	3508794	BAR#	IFERC	TRNSZ4			\$2.7800			12 18
Financial	FIXED SWAP	1	7/1/2012	3509357	BPCNA#	IFERC	TRNSZ4			\$2.7800			_
Financial	FIXED SWAP	+	7/1/2012	3521407	BOM#	NYMEX	NG			\$2.7740			
Financial	FIXED SWAP	†	7/1/2012	3523049	CONC	IFERC	TRNSZ4			\$2.7800			
Financial	FIXED SWAP	+	7/1/2012	3523340	BPCNA#	IFERC	TRNSZ4			\$2.7800			
Filaticial	I INCO STATE	1	11112012	1 00200-0	D. O. W.	" 2170	11311024			Ψ£.1000			

PEF Gas Hedging Status

As of August 8, 2012

REDACTED

Physical/ Financial	Instrument	Put/Call	Month	Z Key	Counterparty	Market	Location	Volume	Fixed Price (\$/MMBtu)	IFERC Settlement (\$/MMBtu)	Savings/Cost on Hedge	Actual/Projected Burns	% Hedged
Financial	FIXED SWAP		7/1/2012	3526022	BOM#	IFERC	TRNSZ4			\$2.7800			
Financial	FIXED SWAP		7/1/2012	3529151	JPMC#	IFERC	TRNSZ4			\$2.7800			,
Financial	FIXED SWAP		7/1/2012	3536387	JPMC#	IFERC	TRNSZ4			\$2.7800			
Financial	FIXED SWAP		7/1/2012	3549970	BOM#	IFERC	MAINLN			\$2.7000			
												21,759,700	69%



Hedging Details for "No. #6 Oil" (Jan – July 2012)

Physical/ Financial	Instrument	Month	Z Key	Counterparty	Market	Location	Volume	Fixed Price (\$/\$bi)	Market Scan Biz Average (S/Bbl)	Savings/Cost on Hedge	Actual/Projected Burns	% Hedged
Financial	FIXED SWAP	1/1/2012	2634194	MSCG	NYHRBR	NO61			\$104.0930			
Financial	FIXED SWAP	1/1/2012	3347706	MSCG	NYHRBR	NO61			\$104.0930			
											71200	45%
Financial	FIXED SWAP	2/1/2012	2634195	MSCG	NYHRBR	NO61			\$112.0400			
Financial	FIXED SWAP	2/1/2012	3347708	MSCG	NYHRBR	NO61			\$112.0400			
Financial	FIXED SWAP	2/1/2012	3491129	SG#	NYHRBR	NO61			\$112.0400			
											200	0%
Financial	FIXED SWAP	3/1/2012	2634198	MSCG	NYHRBR	NO61			\$118.6580			
Financial	FIXED SWAP	3/1/2012	3347712	MSCG	NYHRBR	NO61			\$118,6580			
Financial	FIXED SWAP	3/1/2012	3350972	MLC	NYHRBR	NO61			\$118.6580			
											3,000	9%
Financial	FIXED SWAP	4/1/2012	2634200	MSCG	NYHRBR	NO61			\$118.7550			
Financial	FIXED SWAP	4/1/2012	3347714	MSCG	NYHRBR	NO61			\$118.7550			
Financial	FIXED SWAP	4/1/2012	3350974	MLC	NYHRBR	NO61			\$118.7550			
											7,300	0%
					<u> </u>							<u> </u>
Financial	FIXED SWAP	5/1/2012	2634202	MSCG	NYHRBR	NO61			\$106,2320			
											9880	102%
Financial	FIXED SWAP	6/1/2012	2634204	MSCG	NYHRBR	NO61			\$91.9010			
Financial	FIXED SWAP	6/1/2012	3524221	BOM#	NYHRBR	NO61			\$91.9010			
											280	2500%
Financial	FIXED SWAP	7/1/2012	2634206	MSCG	NYHRBR	NO61			\$99.1360			
Financial	FIXED SWAP	7/1/2012	3632696	DEU#	NYHRBR	NO61			\$99.1360			
											6,917	72%



Hedging Details for "No. #2 Oil" (Jan – July 2012)

Physical/ Financial	Instrument	Month	Z Key	Counterparty	Market	Location	Volume (Bbls)	Fixed Price (\$/Bbl)	Market Scan Siz Average (S/Bbl)	Savings/Cost on Hedge	Actual/Projected Burns	% Hedged
Financial	FIXED SWAP	1/1/2012	3206502	DEU#	NYMEX	HOIND			\$127.9406			
											(a) 2 (a) 2 (200)	41%
											***	~~~
Financial	FIXED SWAP	2/1/2012	3206504	DEU#	NYMEX	HOIND			\$1 <u>34.1694</u>			
								,			35,000	32%
		<u> </u>										
Financial	FIXED SWAP	3/1/2012	3206505	DEU#	NYMEX	HOIND			\$135.5479			
		ļ	ļ		ļ						-50,000	38%
		ļ	ļ									
Financial	FIXED SWAP	4/1/2012	3216311	SG#	NYMEX	HOIND			\$132.5736			
		ļ									No. of Person	35%
	FIVES OUT S	54 5040	2010001	80#	NYMEX	HOINE			0400 5050			
Financial	FIXED SWAP	5/1/2012	3216321	SG#	NYMEX	HOIND			\$122.5852		Parket (1977) - mark in the state of the state of	a fallocare and a second
		ļ			ļ						79,000	48%
	ENGER DIVINE	0/4/00/40	2242222	00#	NIVATY	1100010			0400 7050			
Financial	FIXED SWAP	6/1/2012	3216323	SG#	NYMEX	HOIND			\$109.7950		T WEST TO SERVE	SOUND ASSAULT AND A SOURCE AND A
		ļ				1					95,00	32%
Financial	FIXED SWAP	7/1/2012	3196545	MLC	NYMEX	HOIND			\$118,1788			
Financial	FIXED SWAP	7/1/2012	3220837	DEU#	NYMEX	HOIND			\$118.178 <u>8</u>		**************************************	
											19,435	36%



Hedging Details for "Gas Storage" (Jan – July 2012)

PEF Gas Storage Hedging

As of August 8, 2012 REDACTED

Physical/ Financial	Instrument	Month	Z Key	Counterparty	Market	Location	Volume	Fixed Price (\$/MMBtu)	IFERC Settlement (S/MMStu)	Savings/Cost on Hedge	Actual Injection	ಿ Hedged
Financial	FIXED SWAP	6/1/2012	3471867	BPCNA#	IFERC	FGTZ3			\$2.6300			
Financial	FIXED SWAP	6/1/2012	3479554	BPCNA#	IFERC	FGTZ3			\$2.6300			
	//										(230,000)	60%



Hedging Details for "Coal Transportation – River Barge" (Jan – July 2012)

61 : 1											
Physical/ Financial	Instrument	Month	Z Key	Market	Location	Volume (Gallons)	Fixed Price (S/Gallons)	Market Settlement (S/Gallons)	Estimated Savings/(Cost) on Hedge	Estimated Exposure	Total % Estimated Hedged Exposure
Financial	FIXED SWAP	1/1/2012	3161168	NYMEX	HOIND			\$3.0462			
Financial	FIXED SWAP	1/1/2012	3371703	NYMEX	HOIND			\$3.0462			· · · · · · · · · · · · · · · · · · ·
Financial	FIXED SWAP	1/1/2012	3392219	NYMEX	HOIND			\$3.0462			
										49,178	56%
Financial	FIXED SWAP	2/1/2012	3161169	NYMEX	HOIND			\$3,1945			
Financial	FIXED SWAP	2/1/2012	3371704	NYMEX	HOIND			\$3.1945			
Financial	FIXED SWAP	2/1/2012	3392221	NYMEX	HOIND			\$3.1945			
										498,023	56%
Financial	FIXED SWAP	3/1/2012	3161170	NYMEX	HOIND			\$3.2273			
Financial	FIXED SWAP	3/1/2012	3371705	NYMEX	HOIND			\$3.2273			
Financial	FIXED SWAP	3/1/2012	3392223	NYMEX	HOIND			\$3.2273			
										485,015	52%
Financial	FIXED SWAP	4/1/2012	3173529	NYMEX	HOIND			\$3.1565			
Financial	FIXED SWAP	4/1/2012	3376617	NYMEX	HOIND			\$3,1565			
Financial_	FIXED SWAP	4/1/2012	3392225	NYMEX	HOIND			\$3.1565			
Financial	FIXED SWAP	4/1/2012	3455231	NYMEX	HOIND			\$3,1565			
Financial	FIXED SWAP	4/1/2012	3514269	NYMEX	HOIND			\$3,1565			
										497,612	51%

Financial	FIXED SWAP	5/1/2012	3173531	NYMEX	HOIND			\$2.9187			
Financial	FIXED SWAP	5/1/2012	3376619	NYMEX	HOIND			\$2.9187			
Financial	FIXED SWAP	5/1/2012	3392227	NYMEX	HOIND			\$2.9187			
Financial	FIXED SWAP	5/1/2012	3455232	NYMEX	HOIND			\$2.9187			
Financial	FIXED SWAP	5/1/2012	3514271	NYMEX	HOIND			\$2.9187			
										499,779	50%

Financial	FIXED SWAP	6/1/2012	3173533	NYMEX	HOIND			\$2.6142			
Financial	FIXED SWAP	6/1/2012	3376621	NYMEX	HOIND			\$2.6142			
Financial	FIXED SWAP	6/1/2012	3392229	NYMEX	HOIND			\$2.6142			
Financial	FIXED SWAP	6/1/2012	3455234	NYMEX	HOIND			\$2.6142			
Financial	FIXED SWAP	6/1/2012	3514273	NYMEX	HOIND			\$2.6142			
										474,966	53%
										,	
Financial	FIXED SWAP	7/1/2012	3196533	NYMEX	HOIND			\$2.8138			
Financial	FIXED SWAP	7/1/2012	3376623	NYMEX	HOIND			\$2.8138			
Financial	FIXED SWAP	7/1/2012	3392231	NYMEX	HOIND			\$2.8138			***************************************
Financial	FIXED SWAP	7/1/2012	3494718	NYMEX	HOIND			\$2.8138			
											55%

Attachment B
PEF "Hedging Details"

"and John Sold

Sl 10 \lambda I and Sl 18



Hedging Details for "Coal Transportation - Rail" (Jan – July 2012)

Financial FIXED SWAP 1/1/2012 3191171 NYMEX HOIND \$3.0492	Physical/							Fixed Price	Market Settlement	Estimated Savings/(Cost) on	Estimated	Total % Estimated
Financial FIXED SWAP 1/1/2012 3371719 NYMEX HOIND \$3.0462 Financial FIXED SWAP 2/1/2012 3161173 NYMEX HOIND \$3.1945 Financial FIXED SWAP 2/1/2012 3371710 NYMEX HOIND \$3.1945 Financial FIXED SWAP 3/1/2012 3161174 NYMEX HOIND \$3.1945 Financial FIXED SWAP 3/1/2012 3161174 NYMEX HOIND \$3.2273 Financial FIXED SWAP 3/1/2012 3371711 NYMEX HOIND \$3.2273 Financial FIXED SWAP 4/1/2012 3173523 NYMEX HOIND \$3.1565 Financial FIXED SWAP 4/1/2012 3455228 NYMEX HOIND \$3.1565 Financial FIXED SWAP 5/1/2012 3173525 NYMEX HOIND \$3.1565 Financial FIXED SWAP 5/1/2012 3173525 NYMEX HOIND \$2.2167 Financial FIXED SWAP 5/1/2012 3173525 NYMEX HOIND \$2.2167 Financial FIXED SWAP 5/1/2012 3173525 NYMEX HOIND \$2.2167 Financial FIXED SWAP 6/1/2012 3158539 NYMEX HOIND \$2.2162 Financial FIXED SWAP 6/1/2012 3158539 NYMEX HOIND \$2.21642 Financial FIXED SWAP 6/1/2012 3158539 NYMEX HOIND \$2.21642 Financial FIXED SWAP 7/1/2012 3158539 NYMEX HOIND \$2.21642		Instrument	Month	Z Koy	Market	Location	Volume (Gallons)					
Financial FIXED SWAP 1/1/2012 33917109 NYMEX HOIND \$3.0462 Financial FIXED SWAP 2/1/2012 3181173 NYMEX HOIND \$3.1945 Financial FIXED SWAP 2/1/2012 3391710 NYMEX HOIND \$3.1945 Financial FIXED SWAP 3/1/2012 3161174 NYMEX HOIND \$3.2273 Financial FIXED SWAP 3/1/2012 3391711 NYMEX HOIND \$3.2273 Financial FIXED SWAP 3/1/2012 3391711 NYMEX HOIND \$3.2273 Financial FIXED SWAP 4/1/2012 3173523 NYMEX HOIND \$3.1565 Financial FIXED SWAP 4/1/2012 3455226 NYMEX HOIND \$3.1595 Financial FIXED SWAP 5/1/2012 3455226 NYMEX HOIND \$2.9167 Financial FIXED SWAP 6/1/2012 3196339 NYMEX HOIND \$2.26142 Financial FIXED SWAP 7/1/2012 3196339 NYMEX HOIND \$2.26142	Financial	FIXED SWAP	1/1/2012	3161171	NYMEX	HOIND			\$3.0462		,	
Financial FIXED SWAP 2/1/2012 3161173 NYMEX HOIND \$3.1945 Financial FIXED SWAP 2/1/2012 3371710 NYMEX HOIND \$3.1945 Financial FIXED SWAP 3/1/2012 3161174 NYMEX HOIND \$3.2273 Financial FIXED SWAP 3/1/2012 3371711 NYMEX HOIND \$3.2273 Financial FIXED SWAP 3/1/2012 3371711 NYMEX HOIND \$3.2273 Financial FIXED SWAP 4/1/2012 3173523 NYMEX HOIND \$3.1565 Financial FIXED SWAP 4/1/2012 3455223 NYMEX HOIND \$3.1565 Financial FIXED SWAP 4/1/2012 3455223 NYMEX HOIND \$3.1565 Financial FIXED SWAP 5/1/2012 3173525 NYMEX HOIND \$3.1565 Financial FIXED SWAP 5/1/2012 3173525 NYMEX HOIND \$3.1565 Financial FIXED SWAP 5/1/2012 3173525 NYMEX HOIND \$2.9167 Financial FIXED SWAP 5/1/2012 3455224 NYMEX HOIND \$2.9167 Financial FIXED SWAP 6/1/2012 3455224 NYMEX HOIND \$2.9167 Financial FIXED SWAP 6/1/2012 3173527 NYMEX HOIND \$2.9167 Financial FIXED SWAP 6/1/2012 3173527 NYMEX HOIND \$2.9167 Financial FIXED SWAP 6/1/2012 3173527 NYMEX HOIND \$2.9167 Financial FIXED SWAP 6/1/2012 3455228 NYMEX HOIND \$2.9167 Financial FIXED SWAP 7/1/2012 3455228 NYMEX HOIND \$2.9167 Financial FIXED SWAP 7/1/2012 3455228 NYMEX HOIND \$2.9167 Financial FIXED SWAP 7/1/2012 3455289 NYMEX HOIND \$2.9167	Financial	FIXED SWAP	1/1/2012	3371709	NYMEX				\$3.0462			
Financial FIXED SWAP 2/1/2012 3371710 NYMEX HOIND \$3.1945 Financial FIXED SWAP 3/1/2012 3161174 NYMEX HOIND \$3.2273 Financial FIXED SWAP 3/1/2012 3371711 NYMEX HOIND \$3.2273 Financial FIXED SWAP 4/1/2012 3173523 NYMEX HOIND \$3.1665 Financial FIXED SWAP 4/1/2012 3455223 NYMEX HOIND \$3.1665 Financial FIXED SWAP 4/1/2012 3173523 NYMEX HOIND \$3.1665 Financial FIXED SWAP 4/1/2012 3173523 NYMEX HOIND \$3.1665 Financial FIXED SWAP 4/1/2012 3173525 NYMEX HOIND \$3.1665 Financial FIXED SWAP 5/1/2012 3173525 NYMEX HOIND \$2.9187 Financial FIXED SWAP 5/1/2012 3455224 NYMEX HOIND \$2.9187 Financial FIXED SWAP 5/1/2012 3455224 NYMEX HOIND \$2.9187 Financial FIXED SWAP 6/1/2012 3173527 NYMEX HOIND \$2.9187 Financial FIXED SWAP 6/1/2012 375327 NYMEX HOIND \$2.9187 Financial FIXED SWAP 6/1/2012 375327 NYMEX HOIND \$2.9187 Financial FIXED SWAP 6/1/2012 3173527 NYMEX HOIND \$2.9187 Financial FIXED SWAP 6/1/2012 3198539 NYMEX HOIND \$2.8142 Financial FIXED SWAP 7/1/2012 3198539 NYMEX HOIND \$2.8142 Financial FIXED SWAP 7/1/2012 3198539 NYMEX HOIND \$2.8183											(2246)	55%
Financial FIXED SWAP 2/1/2012 3371710 NYMEX HOIND \$3.1945 Financial FIXED SWAP 3/1/2012 3161174 NYMEX HOIND \$3.2273 Financial FIXED SWAP 3/1/2012 3371711 NYMEX HOIND \$3.2273 Financial FIXED SWAP 4/1/2012 3173523 NYMEX HOIND \$3.1665 Financial FIXED SWAP 4/1/2012 3455223 NYMEX HOIND \$3.1665 Financial FIXED SWAP 4/1/2012 3173523 NYMEX HOIND \$3.1665 Financial FIXED SWAP 4/1/2012 3173523 NYMEX HOIND \$3.1665 Financial FIXED SWAP 4/1/2012 3173525 NYMEX HOIND \$3.1665 Financial FIXED SWAP 5/1/2012 3173525 NYMEX HOIND \$2.9187 Financial FIXED SWAP 5/1/2012 3455224 NYMEX HOIND \$2.9187 Financial FIXED SWAP 5/1/2012 3455224 NYMEX HOIND \$2.9187 Financial FIXED SWAP 6/1/2012 3173527 NYMEX HOIND \$2.9187 Financial FIXED SWAP 6/1/2012 375327 NYMEX HOIND \$2.9187 Financial FIXED SWAP 6/1/2012 375327 NYMEX HOIND \$2.9187 Financial FIXED SWAP 6/1/2012 3173527 NYMEX HOIND \$2.9187 Financial FIXED SWAP 6/1/2012 3198539 NYMEX HOIND \$2.8142 Financial FIXED SWAP 7/1/2012 3198539 NYMEX HOIND \$2.8142 Financial FIXED SWAP 7/1/2012 3198539 NYMEX HOIND \$2.8183												
Financial FIXED SWAP 3/1/2012 3161174 NYMEX HOIND \$3,2273 Financial FIXED SWAP 3/1/2012 3371711 NYMEX HOIND \$3,2273 Financial FIXED SWAP 4/1/2012 3173523 NYMEX HOIND \$3,1565 Financial FIXED SWAP 4/1/2012 3455223 NYMEX HOIND \$3,1565 Financial FIXED SWAP 4/1/2012 3514263 NYMEX HOIND \$3,1565 Financial FIXED SWAP 5/1/2012 3173525 NYMEX HOIND \$3,1565 Financial FIXED SWAP 5/1/2012 3173525 NYMEX HOIND \$2,9167 Financial FIXED SWAP 5/1/2012 3455224 NYMEX HOIND \$2,9167 Financial FIXED SWAP 5/1/2012 3455224 NYMEX HOIND \$2,9167 Financial FIXED SWAP 5/1/2012 3514265 NYMEX HOIND \$2,9167 Financial FIXED SWAP 6/1/2012 3173527 NYMEX HOIND \$2,9167 Financial FIXED SWAP 6/1/2012 3514265 NYMEX HOIND \$2,9167 Financial FIXED SWAP 6/1/2012 3514265 NYMEX HOIND \$2,9167 Financial FIXED SWAP 6/1/2012 3514267 NYMEX HOIND \$2,0142 Financial FIXED SWAP 7/1/2012 3196539 NYMEX HOIND \$2,0142 Financial FIXED SWAP 7/1/2012 3196539 NYMEX HOIND \$2,0143 FIXED SWAP 7/1/2012 3196539 NYMEX HOIND \$2,0143 FIXED SWAP 7/1/2012 3196539 NYMEX HOIND \$2,0143	Financial	FIXED SWAP	2/1/2012	3161173	NYMEX	HOIND			\$3,1945			
Financial FIXED SWAP 3/1/2012 3161174 NYMEX HOIND \$3.2273 Financial FIXED SWAP 3/1/2012 3371711 NYMEX HOIND \$3.2273 Financial FIXED SWAP 4/1/2012 3173523 NYMEX HOIND \$3.1565 Financial FIXED SWAP 4/1/2012 3455223 NYMEX HOIND \$3.1655 Financial FIXED SWAP 4/1/2012 3455223 NYMEX HOIND \$3.1655 Financial FIXED SWAP 4/1/2012 3514263 NYMEX HOIND \$3.1655 Financial FIXED SWAP 5/1/2012 3173525 NYMEX HOIND \$3.1655 Financial FIXED SWAP 5/1/2012 3455224 NYMEX HOIND \$2.9187 Financial FIXED SWAP 5/1/2012 3455224 NYMEX HOIND \$2.9187 Financial FIXED SWAP 5/1/2012 3455224 NYMEX HOIND \$2.9187 Financial FIXED SWAP 6/1/2012 3173527 NYMEX HOIND \$2.9187 Financial FIXED SWAP 6/1/2012 3173527 NYMEX HOIND \$2.9187 Financial FIXED SWAP 6/1/2012 3455226 NYMEX HOIND \$2.9187 Financial FIXED SWAP 6/1/2012 3455226 NYMEX HOIND \$2.9187 Financial FIXED SWAP 6/1/2012 3173527 NYMEX HOIND \$2.9187 Financial FIXED SWAP 6/1/2012 3196539 NYMEX HOIND \$2.8142 Financial FIXED SWAP 7/1/2012 3965171 USGLF NOZULS \$2.8813	Financial	FIXED SWAP	2/1/2012	3371710	NYMEX	HOIND			\$3.1945			
Financial FIXED SWAP 3/1/2012 3371711 NYMEX HOIND \$3.2273 Financial FIXED SWAP 4/1/2012 3173523 NYMEX HOIND \$3.1565 Financial FIXED SWAP 4/1/2012 3455223 NYMEX HOIND \$3.1565 Financial FIXED SWAP 4/1/2012 3514263 NYMEX HOIND \$3.1565 Financial FIXED SWAP 4/1/2012 3173525 NYMEX HOIND \$3.1565 Financial FIXED SWAP 5/1/2012 3173525 NYMEX HOIND \$2.9187 Financial FIXED SWAP 5/1/2012 3354265 NYMEX HOIND \$2.9187 Financial FIXED SWAP 6/1/2012 3173527 NYMEX HOIND \$2.9187 Financial FIXED SWAP 6/1/2012 3173527 NYMEX HOIND \$2.9187 Financial FIXED SWAP 6/1/2012 3173527 NYMEX HOIND \$2.6142 Financial FIXED SWAP 6/1/2012 3154267 NYMEX HOIND \$2.6142 Financial FIXED SWAP 6/1/2012 3154267 NYMEX HOIND \$2.6142 Financial FIXED SWAP 6/1/2012 3198539 NYMEX HOIND \$2.8188 Financial FIXED SWAP 7/1/2012 3198539 NYMEX HOIND \$2.8138 Financial FIXED SWAP 7/1/2012 3198539 NYMEX HOIND \$2.8138 Financial FIXED SWAP 7/1/2012 39621713 USGLF NOZULS \$2.8183												₩ 62%
Financial FIXED SWAP 3/1/2012 3371711 NYMEX HOIND \$3.2273 Financial FIXED SWAP 4/1/2012 3173523 NYMEX HOIND \$3.1565 Financial FIXED SWAP 4/1/2012 3455223 NYMEX HOIND \$3.1565 Financial FIXED SWAP 4/1/2012 3514263 NYMEX HOIND \$3.1565 Financial FIXED SWAP 4/1/2012 3173525 NYMEX HOIND \$3.1565 Financial FIXED SWAP 5/1/2012 3173525 NYMEX HOIND \$2.9187 Financial FIXED SWAP 5/1/2012 3354265 NYMEX HOIND \$2.9187 Financial FIXED SWAP 6/1/2012 3173527 NYMEX HOIND \$2.9187 Financial FIXED SWAP 6/1/2012 3173527 NYMEX HOIND \$2.9187 Financial FIXED SWAP 6/1/2012 3173527 NYMEX HOIND \$2.6142 Financial FIXED SWAP 6/1/2012 3154267 NYMEX HOIND \$2.6142 Financial FIXED SWAP 6/1/2012 3154267 NYMEX HOIND \$2.6142 Financial FIXED SWAP 6/1/2012 3198539 NYMEX HOIND \$2.8188 Financial FIXED SWAP 7/1/2012 3198539 NYMEX HOIND \$2.8138 Financial FIXED SWAP 7/1/2012 3198539 NYMEX HOIND \$2.8138 Financial FIXED SWAP 7/1/2012 39621713 USGLF NOZULS \$2.8183												
Financial FIXED SWAP 4/1/2012 3173523 NYMEX HOIND \$3.1565 Financial FIXED SWAP 4/1/2012 3514263 NYMEX HOIND \$3.1565 Financial FIXED SWAP 4/1/2012 3514263 NYMEX HOIND \$3.1565 Financial FIXED SWAP 5/1/2012 3173525 NYMEX HOIND \$2.9187 Financial FIXED SWAP 5/1/2012 3455224 NYMEX HOIND \$2.9187 Financial FIXED SWAP 5/1/2012 3455224 NYMEX HOIND \$2.9187 Financial FIXED SWAP 5/1/2012 3455226 NYMEX HOIND \$2.9187 Financial FIXED SWAP 6/1/2012 3173527 NYMEX HOIND \$2.9187 Financial FIXED SWAP 6/1/2012 3173527 NYMEX HOIND \$2.9187 Financial FIXED SWAP 6/1/2012 3173527 NYMEX HOIND \$2.9187 Financial FIXED SWAP 6/1/2012 3198539 NYMEX HOIND \$2.9187 Financial FIXED SWAP 7/1/2012 3198539 NYMEX HOIND \$2.9187 Financial FIXED SWAP 7/1/2012 3198539 NYMEX HOIND \$2.9183 Financial FIXED SWAP 7/1/2012 3198539 NYMEX HOIND \$2.9183 Financial FIXED SWAP 7/1/2012 3198539 NYMEX HOIND \$2.9183												
Financial FIXED SWAP 4/1/2012 3455223 NYMEX HOIND \$3.1565 Financial FIXED SWAP 4/1/2012 3514263 NYMEX HOIND \$3.1565 Financial FIXED SWAP 4/1/2012 3514263 NYMEX HOIND \$3.1565 Financial FIXED SWAP 5/1/2012 3173525 NYMEX HOIND \$2.9187 Financial FIXED SWAP 5/1/2012 3455224 NYMEX HOIND \$2.9187 Financial FIXED SWAP 5/1/2012 3514265 NYMEX HOIND \$2.9187 Financial FIXED SWAP 5/1/2012 3514265 NYMEX HOIND \$2.9187 Financial FIXED SWAP 6/1/2012 3173527 NYMEX HOIND \$2.9187 Financial FIXED SWAP 6/1/2012 3173527 NYMEX HOIND \$2.9187 Financial FIXED SWAP 6/1/2012 3173527 NYMEX HOIND \$2.6142 Financial FIXED SWAP 6/1/2012 3514267 NYMEX HOIND \$2.6142 Financial FIXED SWAP 6/1/2012 3514267 NYMEX HOIND \$2.6142 Financial FIXED SWAP 7/1/2012 3196539 NYMEX HOIND \$2.8138	Financial	FIXED SWAP	3/1/2012	3371711	NYMEX	HOIND			\$3.2273			
Financial FIXED SWAP 4/1/2012 3455223 NYMEX HOIND \$3.1585 Financial FIXED SWAP 4/1/2012 3514263 NYMEX HOIND \$3.1585 Financial FIXED SWAP 5/1/2012 3173525 NYMEX HOIND \$2.9187 Financial FIXED SWAP 5/1/2012 3455224 NYMEX HOIND \$2.9187 Financial FIXED SWAP 5/1/2012 3514265 NYMEX HOIND \$2.9187 Financial FIXED SWAP 6/1/2012 3514265 NYMEX HOIND \$2.9187 Financial FIXED SWAP 6/1/2012 3173527 NYMEX HOIND \$2.9187 Financial FIXED SWAP 6/1/2012 3173527 NYMEX HOIND \$2.9187 Financial FIXED SWAP 6/1/2012 3173527 NYMEX HOIND \$2.9187 Financial FIXED SWAP 6/1/2012 3455226 NYMEX HOIND \$2.9187 Financial FIXED SWAP 6/1/2012 3455226 NYMEX HOIND \$2.9184 Financial FIXED SWAP 6/1/2012 3514297 NYMEX HOIND \$2.9142 Financial FIXED SWAP 7/1/2012 3514297 NYMEX HOIND \$2.9138 Financial FIXED SWAP 7/1/2012 3199539 NYMEX HOIND \$2.9138 Financial FIXED SWAP 7/1/2012 3621713 USGLF NO2ULS \$2.8813											4,655	73%
Financial FIXED SWAP 4/1/2012 3455223 NYMEX HOIND \$3.1585 Financial FIXED SWAP 4/1/2012 3514263 NYMEX HOIND \$3.1585 Financial FIXED SWAP 5/1/2012 3173525 NYMEX HOIND \$2.9187 Financial FIXED SWAP 5/1/2012 3455224 NYMEX HOIND \$2.9187 Financial FIXED SWAP 5/1/2012 3514265 NYMEX HOIND \$2.9187 Financial FIXED SWAP 6/1/2012 3514265 NYMEX HOIND \$2.9187 Financial FIXED SWAP 6/1/2012 3173527 NYMEX HOIND \$2.9187 Financial FIXED SWAP 6/1/2012 3173527 NYMEX HOIND \$2.9187 Financial FIXED SWAP 6/1/2012 3173527 NYMEX HOIND \$2.9187 Financial FIXED SWAP 6/1/2012 3455226 NYMEX HOIND \$2.9187 Financial FIXED SWAP 6/1/2012 3455226 NYMEX HOIND \$2.9184 Financial FIXED SWAP 6/1/2012 3514297 NYMEX HOIND \$2.9142 Financial FIXED SWAP 7/1/2012 3514297 NYMEX HOIND \$2.9138 Financial FIXED SWAP 7/1/2012 3199539 NYMEX HOIND \$2.9138 Financial FIXED SWAP 7/1/2012 3621713 USGLF NO2ULS \$2.8813							-					
Financial FIXED SWAP 4/1/2012 3514263 NYMEX HOIND \$3.1565 Financial FIXED SWAP 5/1/2012 3173525 NYMEX HOIND \$2.9187 Financial FIXED SWAP 5/1/2012 3455224 NYMEX HOIND \$2.9187 Financial FIXED SWAP 5/1/2012 3514265 NYMEX HOIND \$2.9187 Financial FIXED SWAP 6/1/2012 3173527 NYMEX HOIND \$2.9187 Financial FIXED SWAP 6/1/2012 3173527 NYMEX HOIND \$2.6142 Financial FIXED SWAP 6/1/2012 3455226 NYMEX HOIND \$2.6142 Financial FIXED SWAP 6/1/2012 3514267 NYMEX HOIND \$2.6142 Financial FIXED SWAP 6/1/2012 3514267 NYMEX HOIND \$2.6142 Financial FIXED SWAP 7/1/2012 3198539 NYMEX HOIND \$2.8138 Financial FIXED SWAP 7/1/2012 3198539 NYMEX HOIND \$2.8138												
Financial FIXED SWAP 5/1/2012 3173525 NYMEX HOIND \$2.9187 Financial FIXED SWAP 5/1/2012 3455224 NYMEX HOIND \$2.9187 Financial FIXED SWAP 5/1/2012 3514265 NYMEX HOIND \$2.9187 Financial FIXED SWAP 6/1/2012 3173527 NYMEX HOIND \$2.9187 Financial FIXED SWAP 6/1/2012 3455226 NYMEX HOIND \$2.6142 Financial FIXED SWAP 6/1/2012 3455226 NYMEX HOIND \$2.6142 Financial FIXED SWAP 6/1/2012 3514267 NYMEX HOIND \$2.6142 Financial FIXED SWAP 7/1/2012 3196539 NYMEX HOIND \$2.6142 Financial FIXED SWAP 7/1/2012 3196539 NYMEX HOIND \$2.8138 Financial FIXED SWAP 7/1/2012 3621713 USGLF NO2ULS \$2.8138												
Financial FIXED SWAP 5/1/2012 3173525 NYMEX HOIND \$2.9187 Financial FIXED SWAP 5/1/2012 3455224 NYMEX HOIND \$2.9187 Financial FIXED SWAP 5/1/2012 3514265 NYMEX HOIND \$2.9187 Financial FIXED SWAP 6/1/2012 3173527 NYMEX HOIND \$2.6142 Financial FIXED SWAP 6/1/2012 3455226 NYMEX HOIND \$2.6142 Financial FIXED SWAP 6/1/2012 3514267 NYMEX HOIND \$2.6142 Financial FIXED SWAP 6/1/2012 3514267 NYMEX HOIND \$2.6142 Financial FIXED SWAP 7/1/2012 3514267 NYMEX HOIND \$2.6142 Financial FIXED SWAP 7/1/2012 3196539 NYMEX HOIND \$2.6142 Financial FIXED SWAP 7/1/2012 3621713 USGLF NO2ULS \$2.8138	Financial	FIXED SWAP	4/1/2012	3514263	NYMEX	HOIND			\$3.1565			
Financial FIXED SWAP 5/1/2012 3455224 NYMEX HOIND \$2.9187 Financial FIXED SWAP 5/1/2012 3514265 NYMEX HOIND \$2.9187 Financial FIXED SWAP 6/1/2012 3173527 NYMEX HOIND \$2.6142 Financial FIXED SWAP 6/1/2012 3455226 NYMEX HOIND \$2.6142 Financial FIXED SWAP 6/1/2012 3514267 NYMEX HOIND \$2.6142 Financial FIXED SWAP 6/1/2012 3514267 NYMEX HOIND \$2.6142 Financial FIXED SWAP 7/1/2012 3514267 NYMEX HOIND \$2.6142 Financial FIXED SWAP 7/1/2012 3196539 NYMEX HOIND \$2.8138 Financial FIXED SWAP 7/1/2012 3621713 USGLF NO2ULS \$2.8138											17.05	48%
Financial FIXED SWAP 5/1/2012 3455224 NYMEX HOIND \$2.9187 Financial FIXED SWAP 5/1/2012 3514265 NYMEX HOIND \$2.9187 Financial FIXED SWAP 6/1/2012 3173527 NYMEX HOIND \$2.6142 Financial FIXED SWAP 6/1/2012 3455226 NYMEX HOIND \$2.6142 Financial FIXED SWAP 6/1/2012 3514267 NYMEX HOIND \$2.6142 Financial FIXED SWAP 6/1/2012 3514267 NYMEX HOIND \$2.6142 Financial FIXED SWAP 7/1/2012 3514267 NYMEX HOIND \$2.6142 Financial FIXED SWAP 7/1/2012 3196539 NYMEX HOIND \$2.8138 Financial FIXED SWAP 7/1/2012 3621713 USGLF NO2ULS \$2.8138		FIVER OLLIAN	5/4/0040						20.0407			
Financial FIXED SWAP 5/1/2012 3514265 NYMEX HOIND \$2.9187 Financial FIXED SWAP 6/1/2012 3173527 NYMEX HOIND \$2.6142 Financial FIXED SWAP 6/1/2012 3455226 NYMEX HOIND \$2.6142 Financial FIXED SWAP 6/1/2012 3514267 NYMEX HOIND \$2.6142 Financial FIXED SWAP 6/1/2012 3514267 NYMEX HOIND \$2.6142 Financial FIXED SWAP 7/1/2012 3196539 NYMEX HOIND \$2.8138 Financial FIXED SWAP 7/1/2012 3621713 USGLF NO2ULS \$2.8813												
Financial FIXED SWAP 6/1/2012 3173527 NYMEX HOIND \$2.6142 Financial FIXED SWAP 6/1/2012 3455226 NYMEX HOIND \$2.6142 Financial FIXED SWAP 6/1/2012 3514267 NYMEX HOIND \$2.6142 Financial FIXED SWAP 7/1/2012 3196539 NYMEX HOIND \$2.8138 Financial FIXED SWAP 7/1/2012 3621713 USGLF NO2ULS \$2.8813												
Financial FIXED SWAP 6/1/2012 3173527 NYMEX HOIND \$2.6142 Financial FIXED SWAP 6/1/2012 345526 NYMEX HOIND \$2.6142 Financial FIXED SWAP 6/1/2012 3514267 NYMEX HOIND \$2.6142 Financial FIXED SWAP 7/1/2012 3196539 NYMEX HOIND \$2.8138 Financial FIXED SWAP 7/1/2012 3621713 USGLF NO2ULS \$2.8813	Financial	FIXED SWAP	5/1/2012	3514265	NYMEX	HOIND			\$2.9107			Company of the second s
Financial FIXED SWAP 6/1/2012 3455226 NYMEX HOIND \$2.6142 Financial FIXED SWAP 6/1/2012 3514267 NYMEX HOIND \$2.6142 Financial FIXED SWAP 7/1/2012 3196539 NYMEX HOIND \$2.8138 Financial FIXED SWAP 7/1/2012 3621713 USGLF NO2ULS \$2.8813	 	***************************************				 	-					40%
Financial FIXED SWAP 6/1/2012 3455226 NYMEX HOIND \$2.6142 Financial FIXED SWAP 6/1/2012 3514267 NYMEX HOIND \$2.6142 Financial FIXED SWAP 7/1/2012 3196539 NYMEX HOIND \$2.8138 Financial FIXED SWAP 7/1/2012 3621713 USGLF NO2ULS \$2.8813	Financial	FIXED SWAP	8/1/2012	2172527	NVMEY	HOIND	-		\$2,6142			
Financial FIXED SWAP 6/1/2012 3514267 NYMEX HOIND \$2.6142 Financial FIXED SWAP 7/1/2012 3196539 NYMEX HOIND \$2.8138 Financial FIXED SWAP 7/1/2012 3621713 USGLF NO2ULS \$2.8813							<u> </u>				••••	
Financial FIXED SWAP 7/1/2012 3196539 NYMEX HOIND \$2.8138												
Financial FIXED SWAP 7/1/2012 3196539 NYMEX HOIND \$2.8138 Financial FIXED SWAP 7/1/2012 3621713 USGLF NO2ULS \$2.8813	1 171041157041	· 14 THE WAY 14 11	1			1						224
Financial FIXED SWAP 7/1/2012 3621713 USGLF NO2ULS \$2.8813											A STATE OF THE STA	
Financial FIXED SWAP 7/1/2012 3621713 USGLF NO2ULS \$2.8813	Financial	FIXED SWAP	7/1/2012	3196539	NYMEX	HOIND			\$2.8138			
	Financial	FIXED \$WAP	7/1/2012						\$2.8813		,,,,,,,,,,,,,,,,,,,,,,,,,,,,,,,,,,,,,,	
	1										4 25500	49%

PROGRESS ENERGY FLORIDA Confidentiality Justification Matrix

DOCUMENT/RESPONSES	PAGE/LINE	JUSTIFICATION ⁵
January - July 2012	Attachment A – Page 1 of 1	§366.093(3)(d), F.S.
Hedging Data	"Hedging Summary":	The document in question
"Attachment A"	volumes, hedging costs, and	contains confidential
	hedging gains /losses.	information, the disclosure of
		which would impair PEF's
		efforts to contract for goods or
,		services on favorable terms.
		§366.093(3)(e), F.S.
		The document in question
		contains confidential
:		information relating to
		competitive business interests,
		the disclosure of which would
		impair the competitive
		business of the provider/owner of the information.
		of the information.
January – July 2012	Attachment B – "Hedging	§366.093(3)(d), F.S.
Hedging Data	Details", Page 1:	The document in question
"Attachment B"	savings/costs on hedges &	contains confidential
	hedged volumes per month	information, the disclosure of
	[Jan-12 thru July-12] for	which would impair PEF's
	financial, physical & total	efforts to contract for goods or
	hedges by month (for	services on favorable terms.
	natural gas, #6 oil, #2 oil & gas storage).	§366.093(3)(e), F.S.
	gas storage).	The document in question
		contains confidential
	Attachment B – "Hedging	information relating to
	Details", Pages 2-18:	competitive business interests,
	volumes, fixed prices, and	the disclosure of which would
	savings/costs on hedges for	impair the competitive
	months January 2012 thru	business of the provider/owner
	July 2012 by commodity.	of the information.
	1	