011605-EI

EXHIBIT B

CONFIDENTIAL DISCOVERY RESPONSES - REDACTED


DOCUMENT NUMBER-DATE 07467 JUL 188

Florida Power & Light Company
Docket No. 011605
Staff's Second Set of Interrogatories
Question No. 14

CONFIDENTIAL

CONFIDENTIAL

Q. Please provide an example of a hedging gain and an example of a hedging loss that FPL has experienced as a result of the using futures contracts for natural gas. If FPL has not used financial futures contracts for natural gas, please provide hypothetical examples of a hedging gain and a hedging loss based on realistic assumptions.




Florida Power & Light Company Docket No. 011605 Staff's Second Set of Interrogatories Question No. 16

CONFIDENTIAL

CONFIDENTIAL

Q. Please provide an actual example of FPL's use of options for hedging. If FPL has not used options, please provide a hypothetical example of hedging fuel price volatility using options based on realistic assumptions.




Florida Power & Light Company
Docket No. 011605
Staff's Second Set of Interrogatories
Question No. 18

CONFIDENTIAL

CONFIDENTIAL

Q. Please describe the types of transaction costs that FPL incurs in connection with the use of futures contracts, options, swaps, or other derivatives. If FPL does not engage in these types of transactions, please describe the types of transaction costs that FPL would incur if it did engage in such transactions. In your response, please describe charges and fees associated with these transactions and provide examples of actual charges and fees. If FPL does not use options or futures contracts, please provide realistic hypothetical examples of such charges and fees.



Florida Power & Light Company Docket No. 011605 Staff's Second Requests for Production of Documents Question No. 3

- Q. Please provide all documents that comprise or include components of FPL's current risk management plan regarding fuel procurement (including purchase, delivery, and storage); this plan may include, but is not limited to, contingency actions for unfavorable operational, market, weather, or financial events, and may include procedures for enacting physical, operational, and financial hedges, including various controls and best practices to manage specified risks to fuel price, availability, delivery, and/or storage.
- A. The documents responsive to this request are: FPL's Trading and Risk management Procedures Manual (Revision: April 23, 2002), Planned Position Strategies, and Monthly Forecasts. These documents are provided as pages 00100002 HD through 00100235 HD.

Energy Marketing & Trading

a division of Florida Power & Light Co.

Trading and Risk Management

Procedures Manual


Revision: April 23, 2002



ONFIDENTIAL ____







14









00100033 HD

00100034 HD

00100043 HD

00100057 HD

00100058 HD



00100064 HD



00100070 HD







00100081 HD

00100092 HD



00100116 HD



00100120 HD

00100133 HD



00100177 HD

00100186 HD

0100189 HD

00100191 HD

00100200 HD

100205 HD



00100226 HD

00100234 HD

Florida Power & Light Company
Docket No. 011605
Staff's Second Requests for Production of Documents
Question No. 8

- Q. Please provide all articles, reports, and documents prepared by consultants, including risk management consultants, since January 1, 2000, that address any of the following subjects: hedging practices, fuel procurement, risk management, and energy derivatives. This request asks only for articles, reports, and documents in FPL's possession, custody, or control.
- A. The documents responsive to this request are: FPL Fuel Cost Variance Assessment, Analysis of Fuel Price Forecasting and Hedging, March 12, 2002, Dean & Company, and Executive Summary of The Company Plan. These documents are provided as pages 00100253HD through 00100294HD. There are additional documents responsive to this request that are privileged and are identified on the privilege log that is attached to FPL's June 26, 2002 response.

FPL Fuel Cost Variance Assessment


- Analysis of Fuel Price Forecasting and Hedging -


March 12, 2002


DEAN & COMPANY


STRATEGY CONSULTANTS

WASHINGTON, D.C.













00100260 HD












00100268 HD





CONFIDENTIAL






















period,

The Company's plan sets a preliminary fuel charge prior to beginning of the FCR

period, similar to current fuel charge procedure

Example Page 1 of 2

By Assumption Only: Fixed % = 20% Spot % = 80% Risk Premium = 5%

The Company Plan vs. Status Quo - Fuel Charge Setting, Index Values, and Actual Prices Paid -

Forecasting and Fuel Charge Setting

- Spot Price Forecast \$2.40/MMBTU
- Forward Price Index \$2.20/MMBTU
- Forecast Generation 20,000 kWh
- Volume Forecast 100 MMBTU

Status Quo Plan

- Fuel Charge equals forecasted spot price per MMBTU
- Forecasted Fuel Charge = 100% × \$2.4 = \$2.4/MMBTU
- Forecasted Fuel Charge/kWh =
- \$2.4 × 100 MMBTU 20000 kWh = 1.2¢/kWh

The Company Plan

- Forward Price Index becomes \$2.31/MMBTU including 5% risk premium
- Acquire 20% of forecast volume (20 units) at actual available forward price of \$2.21/MMBTU
- Forecasted Fuel Charge = 80% × \$2.40 + 20% × \$2.31 = \$2.382/MMBTU

Random Events

Index and Actual Prices

- Spot Price Index Value \$2.70
- Actual Spot Price Paid \$2.71 (paid 1¢ above index)
- Actual Available Forward Price \$2.21 (paid 1¢ above index)
- · Actual Generation 21,000 kWh
- Actual Volume Burned is 110 MMBTU (10% variance)

True Up
Based on
Spot Price Index and
Actual Volume

00100288 HD

00100289 HD

The Company Plan benefits customers and the Company, by having the Company take on the volume risk associated with hedging


The Company Proposed Plan Fuel Charge, Costs, and True Up -Example-


	Status Quo	The Company's Plan
Fuel Charge Collected	1.2¢ × 21,000 kWh = \$252	1.19¢ × 21,000 kWh = \$250.1
Required Recovery	110 × \$2.71 = \$298.1	88 × \$2.7 + 22 × \$2.31 = \$288.4
True-up in 2003	(Collected – Actual) (\$46.1)	(Collected – Index) (\$38.3)
Actual Fuel Cost	Actual Prices Paid × Volume Burned = 110 × \$2.71 = \$298.1	$90 \times \$2.71 +$ $20 \times \$2.21$ = \$288.1
Customer Volume Risk (vs. 20% Actual Volume)	NA	\$0
The Company Volume Risk	\$0	2 units \times (\$.4) = (\$0.8)
Customer Benefit vs. Status Quo	NA	Required Recovery (Status Quo – the Company's Plan) \$298.1 – \$288.4 = \$9.7
The Company Benefit vs. Status Quo	NA	Required Recovery – Actual Fuel Cost = \$288.4 – \$288.1 = \$0.3


Example Page 2 of 2


By Assumption Only: Fixed % = 20% Spot % = 80% Risk Premium = 5%














Florida Power & Light Company Docket No. 011605 Staff's Second Requests for Production of Documents Question No. 9

- Q. Please provide all articles, reports, and documents prepared by accounting firms, including the utility's auditor, that address any of the following subjects: hedging practices, fuel procurement, risk management, and energy derivatives. This request asks only for articles, reports, and documents in FPL's possession, custody, or control.
- A. The documents responsive to this request were prepared by Deloitte & Touche. The documents are: EMT VAR/MTM Review Report (April 2, 2002) and High Level Risk and Control Infrastructure Review (June 2000). These documents are provided as pages 00101195 HD through 00101274 HD. Information related to unregulated activities has been redacted or removed from these documents because it is not responsive to this discovery request. A report entitled Valuation Adjustment & Reserves Overview of Key Principles (December 19, 2001) is also responsive to this request, however, Deloitte & Touche does not give permission to release this document.






Deloitte & Touche

EMT/ VaR /MtM Review Report

Prepared by Deloitte & Touche


April 2, 2002



Florida Power and Light

High Level Risk and Control Infrastructure Review June 2000









Privileged and Confidential

















Pnoo K

Privileged and Confidential






Privileged and Confidential









00101221 HD





00101222 HD *

Privileged and Confidential





00101223 HD

Privileged and Confidential










Privileged and Confidential

00101225 HD





00101226 HD Privileged and Confidential



Privileged and Confidential




00101228 ND






00101229 HD `










Copyright Deloitte & Touche. Intended only for the internal use of FPL Group Reproduction is prohibited and subject to a Confidentiality Agreement






Copyright Deloitte & Touche. Intended only for the internal use of FPL Group Reproduction is prohibited and subject to a Confidentiality Agreement

Deloitte & Touche





Copyright Deloitte & Touche. Intended only for the internal use of FPL Group Reproduction is prohibited and subject to a Confidentiality Agreement

CONFIDENTIAL






Copyright Deloitte & Touche. Intended only for the internal use of FPL Group Reproduction is prohibited and subject to a Confidentiality Agreement


CONFIDENTIAL





Copyright Deloitte & Touche. Intended only for the internal use of FPL Group Reproduction is prohibited and subject to a Confidentiality Agreement





Copyright Deloitte & Touche. Intended only for the internal use of FPL Group Reproduction is prohibited and subject to a Confidentiality Agreement







Reproduction is prohibited and subject to a Confidentiality Agreement



EMT Current State - Risk and Control Infrastructure Review




Copyright Deloitte & Touche. Intended only for the internal use of FPL Group Reproduction is prohibited and subject to a Confidentiality Agreement




Copyright Deloitte & Touche. Intended only for the internal use of FPL Group Reproduction is prohibited and subject to a Confidentiality Agreement

Deloitte & Touche












Deloitte A

00101243 HD


Copyrig Reprodi

prodiments promotive and subject to a Confidentiality Agreement



Reproduction is prohibited and subject to a Confidentiality Agreement


14



UNFIDENTIA


Copyright Deloitte & Touche. Intended only for the internal use of FPL Group Reproduction is prohibited and subject to a Confidentiality Agreement






17
































Copyright Deloitte & Touche. Intended only for the internal use of FPL Group Reproduction is prohibited and subject to a Confidentiality Agreement



& Touche









& Touche





Copyright Deloitte & Touche. Intended only for the internal use of FPL Group Reproduction is prohibited and subject to a Confidentiality Agreement





Copyright Deloitte & Touche. Intended only for the internal use of FPL Group Reproduction is prohibited and subject to a Confidentiality Agreement

eview


STORY :

II. MIDDLE OFFICE - GENERAL (cont.)

00101261 HD


Cop Repil

31



Welonge & Touche





Deloitte >> & Touche






Deloitte == & Touche


00101265 HD &Touche

Copyright Deloitte & Touche. Intended only for the Internat use of 1. Reproduction is prohibited and subject to a Confidentiality Agreement
























50101271 HD CONFIDENTIAL Delotte & Touche


Copyright Deloitte & Touche. Intended only for the internal use of FPL Group Reproduction is prohibited and subject to a Confidentiality Agreement

00101272 HD



Reproduction is prohibited and subject to a Confidentiality Agreement





Deloitte & Touche

CONFIDENTIAL

Florida Power & Light Company
Docket No. 011605
Staff's Second Requests for Production of Documents
Question No. 10

- Q. For the period January 1, 2000, through the present, please provide all documents, including internal memoranda, which address fuel-related risk management by FPL, including any potential or actual changes to FPL's fuel-related risk management plans that were reviewed by officers, directors, or managers of FPL's risk management group or energy marketing and trading division (or its equivalent).
- A. Please see response to Staff's Second Request for Production of Documents, Question No. 12.

Florida Power & Light Company
Docket No. 011605
Staff's Second Requests for Production of Documents
Question No. 12

- Q. Please provide all documents and reports prepared since January 1, 2000, for the purpose of monitoring or measuring various types of risks associated with fuel costs that impact utilities' fuel cost recovery factors.
- A. The documents responsive to this request are: EMC Meeting Minutes (information related to unregulated activities has been redacted because it is not responsive to this discovery request) and Daily Management Reports. These documents are provided as pages 00100299 HD through 00101193 HD.

EMC Meeting Minutes April 22, 2002

3 Attendees for EMT Meeting

4 Voting Members: Moray Dewhurst, Ron Green, Paul Evanson, Joe Stepenovitch, Mike Davis and

5 Ed Tancer

Non-Voting Members: David Port, Kate Agnew and George Wayne

7 Other Attendees: Michele Canino and John Viverito

The meeting commenced at 1:00 P.M.



// /2 /3

10

14 15 16







00100299 HD



00100300 HD

11

14

Attendees for Combined Meeting

12 13 Voting Members: Moray Dewhurst, Ron Green, Paul Evanson, Mark Maisto, Joe Stepenovitch,

Mike Davis and Ed Tancer

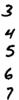
David Port, Kate Agnew and George Wayne Non-Voting Members:

Other Attendees: Michele Canino, Mike Leighton and John Viverito























Power Wakein, gan-

EMC Meeting Minutes March 14, 2002 2 3 **Attendees for EMT Meeting** Voting Members: Moray Dewhurst, Ron Green, Joe Stepenovitch, Mike Davis and Ed Tancer 5 Non-Voting Members: Maria Fogarty, George Wayne and Michele Canino 6 Other Attendees: Dennis Brandt, Jim Gill and John Viverito 7 The meeting commenced at 1:30 P.M. 8 9 10 // 12 13 14 15



00100302 HD

ENERGY
MARKETING & TRADING




- The minutes from the previous meeting were approved as written.
- 3 Attendees for Combined Meeting
- ⁴ Voting Members: Moray Dewhurst, Ron Green, Mark Maisto, Mike Davis, Ed Tancer and Joe Stepenovitch
- Non-Voting Members: Maria Fogarty, George Wayne and Michele Canino
- 6 Other Attendees: Mike Leighton and John Viverito





CONFIDENTIAL



FPL Energy


Power Marketing, Inc.

ENERGY ARKETING & TRADING

CUNFIDENTIAL

Power Marketing, Inc.

a division of Flands Power & Light Company



- Z The meeting was adjourned at 3:30 P.M.
- The next meeting is scheduled for April 22 at 1:00 P.M.





ENERGY MARKETING & TRADING

a division al Fissida Pomer & Light Compon

4 5

6

00100307 HD

February 12, 2002

3 Attendees

Voting Members: Moray Dewhurst, Paul Evanson, Ron Green, Mark Maisto, Mike Davis, Ed Tancer,


Joe Stepenovitch

Non-Voting Members: George Wayne, Michele Canino

Other Attendees: Mike Leighton, Terry Morrison, Tom Witte, Bob McGrath

The meeting commenced at 2:30 p.m.

The minutes from the previous meeting were approved as written.











Power Marketing, Inc.

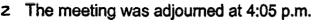


00100308 HD









The next meeting is scheduled for March 14th at 1:00 p.m.

FPL Energy



3

00100311 HD

EMC Meeting Minutes January 25, 2002

<u>Attendees</u>

Moray Dewhurst, Paul Evanson, Ron Green, Mark Maisto, Mike Davis, Joe

Stepenovitch

6 Non-Voting Members:

Voting Members:


Maria Fogarty, George Wayne, Michele Canino

7 Other Attendees:

Armando Olivera, Mike Leighton, Terry Morrison, Tom Witte


The meeting commenced at 2:00 p.m.

7 The minutes from the previous meeting were approved as written.












5

00100312 HD

Power Marketing, Inc.



CONFIDENTIAL








ENERGY
MARKETING & TRADING

British of Florid Fount & Light (proper)



- 15 The meeting was adjourned at 3:40 p.m.
- 16 The next meeting is scheduled for February 12th at 2:30 p.m.



ENERGY
MARKETING & TRADING

Power for the grant.


00 00314 HD



ENERGY MARKETING & TRADING

Power Marketing, Inc.

CUNHIDENTIAL





00100316 HD

Power Marketing, Inc.



CONFIDENTIAL

Power Marketing, Inc.

The meeting was adjourned at 2:40 p.m. FPL Energy

ENERGY WARKETING & TRADING

CONFIDENTIAL

e dicion of Florida Power & Light Company

3

3

EMC Meeting Minutes November 16, 2001

Attendees 45

Voting Members:

Moray Dewhurst, Lew Hay, Paul Evanson, Mike Davis, Mark Maisto, Joe

Stepenovitch, Ed Tancer

6 Non-Voting Members:


Michele Canino, Maria Fogarty, George Wayne

Others in Attendance:

Mike Leighton, Tom Witte

8 The meeting commenced at 10:00 a.m.


9 The minutes from the 10/24/2001 meeting were approved with one typographical error correction.





00100318 HD







Power Marketing, Inc.

ENERGY MARKETING & TRADING

e division of Florido Florar & Light (suspeny

9

00100320 HD

EMC Meeting Minutes October 24, 2001

3 **Attendees** 4 5 6

Voting Members: Moray Dewhurst, Lew Hay, Paul Evanson, Mike Davis, Mark Maisto, Joe

Stepenovitch, Ed Tancer


Non-Voting Members:

Michele Canino, Maria Fogarty, George Wayne

Others in Attendance: Armando Olivera, Mike Leighton, Terry Morrison, Tom Witte


8 The meeting commenced at 2:00 p.m.

The minutes from the 9/19/2001 meeting were approved as presented.


















- 14 The meeting concluded at 3:20 p.m.
- 15 Thomas Witte








2

00100323 HD

EMC Meeting Minutes September 19, 2001

3 4 5 **Attendees** Paul Evanson, Mike Davis, Mark Maisto, Moray Dewhurst, and Joe Stepenovitch **Voting Members:** Non Voting Members: George Wayne, Michele Canino Others in Attendance: Armando Olivera, Tom Witte, Terry Morrison 7 The meeting commenced at 2:00 pm. 8 The minutes of the 7/26/2001 meeting were approved as presented. 9 10 11 12 13 14 15 16 17 CONFIDENTIAL 18 19 20 21

FPL Energy






ENERGY MARKETING & TRADING

Power Marketing, Inc.

CONFIDENTIAL







2 3

45

6 The meeting adjourned at 3:45 pm.

7 Thomas Witte

00100326 HD






ENERGY MARKETING & TRADING


EMC Meeting Minutes July 26, 2001

3456 Attendees: **Voting Members:** Paul Evanson, Mike Davis, Ed Tancer, Mark Maisto (Moray Dewhurst and Joe Stepenovitch voted in at meeting) Non Voting Members: George Wayne, Jim Nowill, Michele Canino Others in Attendance: Armando Olivera, Tom Witte, Terry Morrison, Bob McGrath, Kevvan Bohlooli 8 The meeting commenced at 2:00 p.m. 9 The minutes of the 5/24/2001 meeting were approved as presented. 10 11 12 13 14 00100327 HD 15 16 17 18 19 20












ENERGY
MARKETING & TRADING



- The meeting concluded at 3:35 p.m.
- 3 Thomas Witte





2

00100331 HD

EMC Meeting Minutes

May 24, 2001

Attendees:

Voting Members: Paul Evanson, Tony Altmann, Lew Hay, Mike Davis, Ed Tancer

Maria Fogarty, Tony Nee, George Wayne, Jim Nowill


Non Voting Members: Others in Attendance:

Tom Witte, Terry Morrison, Michele Canino, Mike Leighton, Joe Barker

Bob McGrath, Mark Maisto

8 The meeting commenced at 1:00 p.m.


9 The minutes of the 4/23/2001 meeting were approved as presented.





CONFIDENTIAL

Power Marketing, Inc.



15 Thomas Witte



Power Marketing, Inc.



5


EMC Meeting Minutes April 23, 2001

3 Attendees:

Voting Members: Paul Evanson, Tony Altmann, Lew Hay, Mike Davis, Dilek Samil, Ed Tancer Non Voting Members: Maria Fogarty, Tony Nee, George Wayne


Others in Attendance: Tom Witte, Terry Morrison, Michele Canino, Mike Leighton, Joe Barker

7 The meeting commenced at 2:00 p.m.



31 The meeting concluded at 4:00 p.m.

32 Thomas Witte



2
3
4
5
6
7
8
9
10

- 11 The meeting concluded at 10:30 a.m.
- 12 The next meeting is scheduled for April 23 at 2:00 p.m.

13 Cc: Attendees
14 Dilek Samil
15 Ed Tancer

EMC Meeting Minutes February 14, 2001

3 Attendence

ı

2

EMC Members:

5 Non-Voting Members:


6 Other in Attendance:


Paul Evanson, Lew Hay, Dilek Samil, Tony Altmann, Mike Davis Maria Fogarty, George Wayne, Tony Nee, Carmen Perez, Jim Nowill

Michele Canino, Terry Morrison, Tom Witte

Patricia Concessi and Armando Pimentel of DeLoitte & Touche

- 7 The meeting commenced at 2:00 p.m.
- 8 The minutes of the December 15, 2000 meeting were approved.





- 2 The next meeting has been schedule for March 27, 2001.
- 3 The meeting adjourned at 3:50 p.m.
- 4 Thomas Witte

EMC Meeting Minutes December 15, 2000

Attendence

EMC Members: Paul Evanson, Lew Hay, Ed Tancer, Tony Altmann,

Mike Davis

Non-Voting Members: Maria Fogarty, George Wayne, Tony Nee, Jim

Nowill


Other in Attendance: Joe Stepenovitch, Tom Witte, Terry Morrison

The meeting commenced at 2:30 p.m.

The minutes of the November 16, 2000 meeting were approved.



1 234



EMC Meeting Minutes 2 November 16, 2000

3 Attendence

1

7

EMC Members: Paul Evanson, Lew Hay, Dilek Samil, Tony Altmann,


Mike Davis


Non-Voting Members: Carmen Perez, Maria Fogarty, George Wayne, Tony Nee

Other in Attendance: Joe Stepenovitch, Tom Witte, Terry Morrison

8 The meeting commenced at 9:00 a.m.

9 The minutes of the September 21, 2000 meeting were reviewed and approved.





- 17 The next meeting has been schedule for Decmeber 15th.
- 18 The meeting adjourned at 11:30 a.m.
- 19 Thomas Witte

EMC Meeting Minutes September 21, 2000

34567 Attendence

1

2

8

EMC Members: Paul Evanson, Lew Hay, Dilek Samil, Tony Altmann, Ed Tancer, Mike Davis

Non-Voting Members:

Carmen Perez, Maria Fogarty, George Wayne, Tony Nee,


James Nowill


Other in Attendance:

Scott Borgmeyer, Tom Witte, Beth Farr, Terry Morrison

9 The meeting commenced at 11:30 a.m.

The minutes of the July 18th meeting were reviewed, edited, and approved. 10







- 18 The committee agreed to meet again toward the end of October.
- 19 The meeting adjourned at 2:00 p.m.
- 20 Thomas Witte


MINUTES EXPOSURE MANAGEMENT COMMITTEE JULY 18, 2000

45678910

A meeting of the Exposure Management Committee (EMC) was held at 2:45pm in the Executive Conference Room of FPL – Juno. The EMC members present were Paul Evanson, Mike Davis, Lew Hay, Tony Altmann, Ed Tancer and Dilek Samil. Carmen Perez was not in attendance. Also participating in the meeting were Terry Morrison, George Wayne, Maria Fogarty and Jim Nowill of Paradigm. In addition, Tom Witte, Nancy Brock and Tony Nee were also present. Mr. Nee acted as Secretary.







The meeting was adjourned at 4:15 pm.



Daily Management Report

6/14/2002

For Close of Business 06/13/2002



Daily Management Report

6/13/2002

For Close of Business 06/12/2002



Daily Management Report

6/12/2002

For Close of Business 06/11/2002



Daily Management Report

6/11/2002

For Close of Business 06/10/2002



Daily Management Report

6/10/2002

For Close of Business 06/07/2002



Daily Management Report

6/7/2002

For Close of Business 06/06/2002

^{***}Disclaimer - The information provided on the Daily Report (page 5) has not been independently validated by Risk Management. Should you have any questions regarding this information, please contact Gerry Yupp at 561-625-7015.



Daily Management Report

6/6/2002

For Close of Business 06/05/2002



Daily Management Report

6/5/2002

For Close of Business 06/04/2002



Daily Management Report

6/4/2002

For Close of Business 06/03/2002



Daily Management Report

6/1/2002

For Close of Business 05/31/2002



Daily Management Report

5/31/2002

For Close of Business 05/30/2002

^{***}Disclaimer - The information provided on the Daily Report (page 5) has not been independently validated by Risk Management. Should you have any questions regarding this information, please contact Gerry Yupp at 561-625-7015.



Daily Management Report

5/30/2002

For Close of Business 05/29/2002



Daily Management Report

5/29/2002

For Close of Business 05/28/2002



Daily Management Report

5/28/2002

For Close of Business 05/24/2002



Daily Management Report

5/24/2002

For Close of Business 05/23/2002



Daily Management Report

5/23/2002

For Close of Business 05/22/2002



Daily Management Report

5/22/2002

For Close of Business 05/21/2002



Daily Management Report

5/21/2002

For Close of Business 05/20/2002



Daily Management Report

5/20/2002

For Close of Business 05/17/2002



Daily Management Report

5/17/2002

For Close of Business 05/16/2002



Daily Management Report

5/16/2002

For Close of Business 05/15/2002



Daily Management Report

5/15/2002

For Close of Business 05/14/2002



Daily Management Report

5/14/2002

For Close of Business 05/13/2002



Daily Management Report

5/13/2002

For Close of Business 05/10/2002



Daily Management Report

5/10/2002

For Close of Business 05/09/2002



Daily Management Report

5/9/2002

For Close of Business 05/08/2002



Daily Management Report

5/8/2002

For Close of Business 05/07/2002



Daily Management Report

5/7/2002

For Close of Business 05/06/2002

^{***}Disclaimer - The information provided on the Daily Report (page 5) has not been independently validated by Risk Management. Should you have any questions regarding this information, please contact Gerry Yupp at 561-625-7015.



Daily Management Report

5/6/2002

For Close of Business 05/03/2002

CONFIDENTIAL



Energy Marketing & Trading

Daily Management Report

5/3/2002

For Close of Business 05/02/2002

^{***}Disclaimer - The information provided on the Daily Report (page 5) has not been independently validated by Risk Management. Should you have any questions regarding this information, please contact Gerry Yupp at 561-625-7015.



Daily Management Report

5/6/2002

For Close of Business 05/03/2002

00100501 HD



Daily Management Report

5/2/2002

For Close of Business 05/01/2002



Daily Management Report

5/1/2002

For Close of Business 04/30/2002

^{***}Disclaimer - The information provided on the Daily Report (page 5) has not been independently validated by Risk Management. Should you have any questions regarding this information, please contact Gerry Yupp at 561-625-7015.



Daily Management Report

4/30/2002

For Close of Business 04/29/2002



Daily Management Report

4/29/2002

For Close of Business 04/26/2002



Daily Management Report

4/26/2002

For Close of Business 04/25/2002



Daily Management Report

4/25/2002

For Close of Business 04/24/2002



Daily Management Report

4/24/2002

For Close of Business 04/23/2002



Daily Management Report

4/23/2002

For Close of Business 04/22/2002



Daily Management Report

4/22/2002

For Close of Business 04/19/2002



Daily Management Report

4/19/2002

For Close of Business 04/18/2002

NYMEX Position Limits will now be included in EMT's Daily Exposure Report. The spot and total limits contained within the report are set by the NYMEX and will be monitored on a daily basis. Please contact Jamie Kent (x7598) if you have any questions regarding this new report.



Daily Management Report

4/18/2002

For Close of Business 04/17/2002

NYMEX Position Limits will now be included in EMT's Daily Exposure Report. The spot and total limits contained within the report are set by the NYMEX and will be monitored on a daily basis. Please contact Jamie Kent (x7598) if you have any questions regarding this new report.



Daily Management Report

4/17/2002

For Close of Business 04/16/2002

NYMEX Position Limits will now be included in EMT's Daily Exposure Report. The spot and total limits contained within the report are set by the NYMEX and will be monitored on a daily basis. Please contact Jamie Kent (x7598) if you have any questions regarding this new report.



Daily Management Report

4/16/2002

For Close of Business 04/15/2002

NYMEX Position Limits will now be included in EMT's Daily Exposure Report. The spot and total limits contained within the report are set by the NYMEX and will be monitored on a daily basis. Please contact Jamie Kent (x7598) if you have any questions regarding this new report.



Daily Management Report

4/15/2002

For Close of Business 04/12/2002

^{***}Disclaimer - The information provided on the Daily Report (page 5) has not been independently validated by Risk Management. Should you have any questions regarding this information, please contact Gerry Yupp at 561-625-7015.



Daily Management Report

4/12/2002

For Close of Business 04/11/2002



Daily Management Report

4/11/2002

For Close of Business 04/10/2002

^{***}Disclaimer - The information provided on the Daily Report (page 5) has not been independently validated by Risk Management. Should you have any questions regarding this information, please contact Gerry Yupp at 561-625-7015.



Daily Management Report

4/10/2002

For Close of Business 04/09/2002



Daily Management Report

4/9/2002

For Close of Business 4/8/2002



Daily Management Report

4/5/2002

For Close of Business 4/4/2002



Daily Management Report

4/5/2002

For Close of Business 4/4/2002



Daily Management Report

4/4/2002

For Close of Business 04/03/2002



Daily Management Report

4/3/2002

For Close of Business 04/02/2002

^{***}Disclaimer - The information provided on the Daily Report (page 6) has not been independently validated by Risk Management. Should you have any questions regarding this information, please contact Gerry Yupp at 561-625-7015.



Daily Management Report

4/2/2002

For Close of Business 04/01/2002

^{***}Disclaimer - The information provided on the Daily Report (page 6) has not been independently validated by Risk Management. Should you have any questions regarding this information, please contact Gerry Yupp at 561-625-7015.

· ·	1		
•			



Daily Management Report

4/1/2002

For Close of Business 03/29/2002

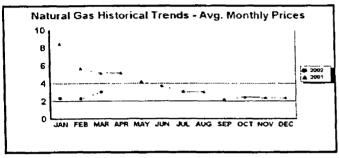


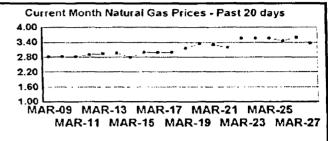
Daily Management Report

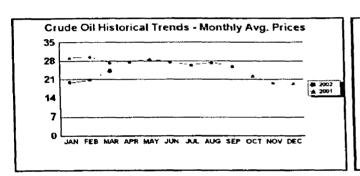
3/29/2002

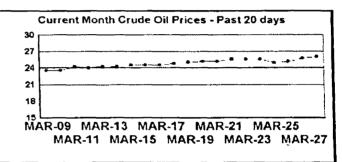
For Close of Business 03/28/2002

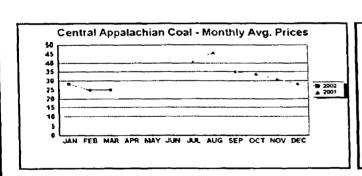
FPLE/EMT Daily Management Report Fuel Prices - Historical and Futures Report Date. 3/29/2002 Activity Date. 3/28/2002 Natural Gas Historical Trends - Avg. Monthly Prices Current Month Natural Gas Prices - Past 20 days

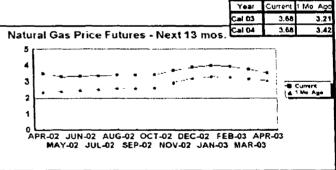








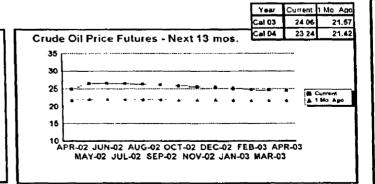




Powder River Basin Coal - Monthly Avg. Prices

TO COME

UNDER DEVELOPMENT

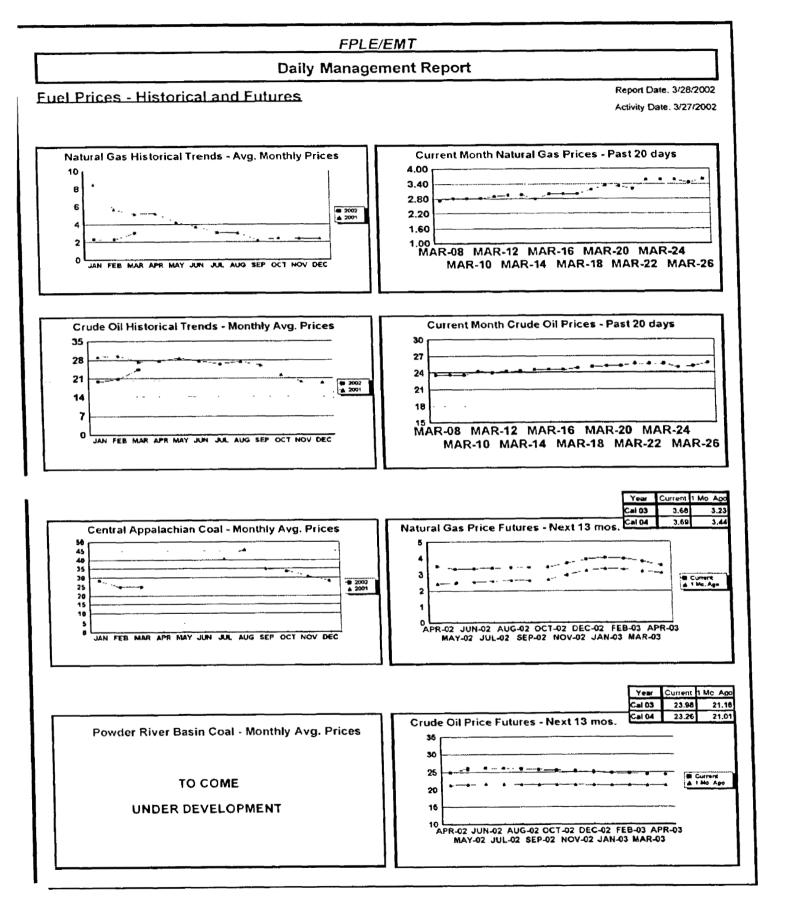




Daily Management Report

3/28/2002

For Close of Business 03/27/2002



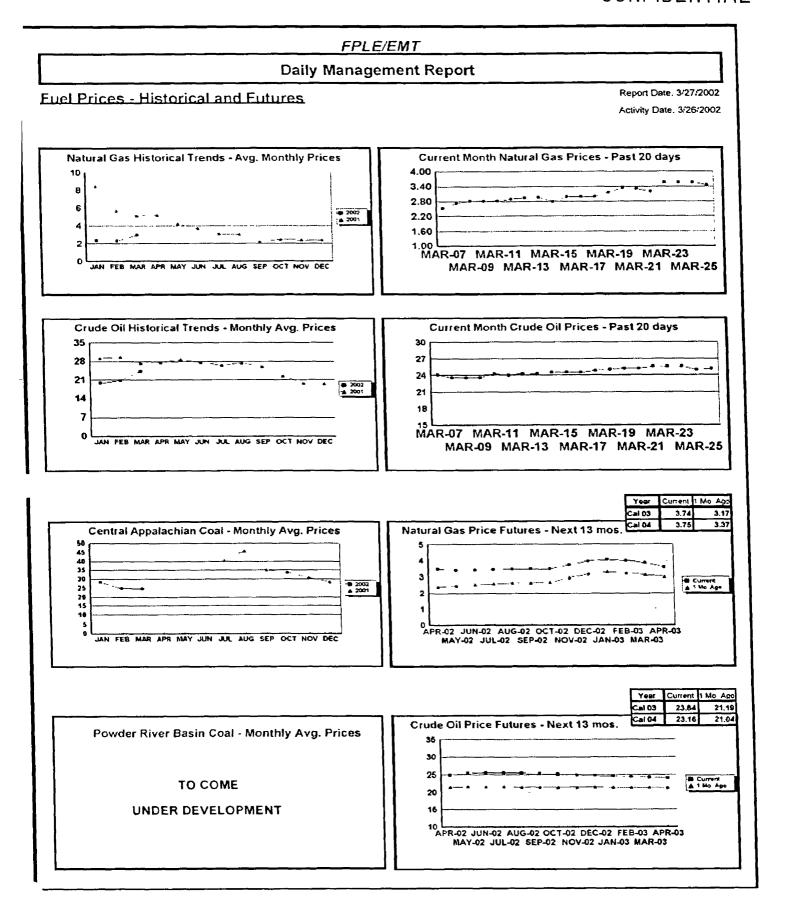


Daily Management Report

3/27/2002

For Close of Business 03/26/2002

^{***}Disclaimer - The information provided on the Daily Report (page 6) has not been independently validated by Risk Management. Should you have any questions regarding this information, please contact Gerry Yupp at 561-625-7015.

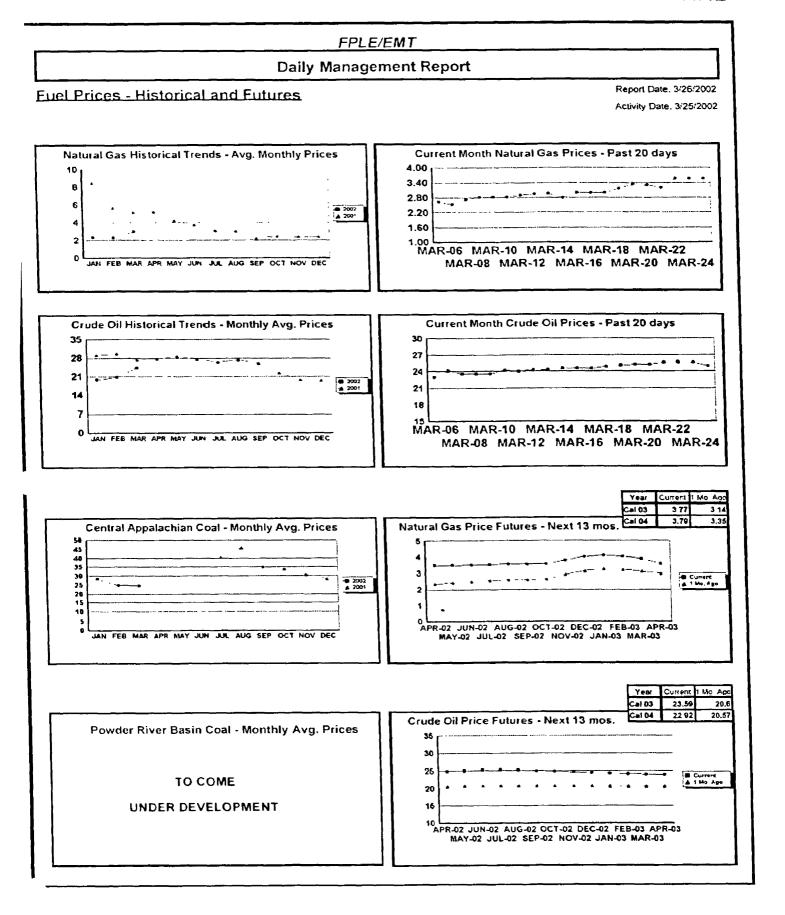




Daily Management Report

3/26/2002

For Close of Business 03/25/2002

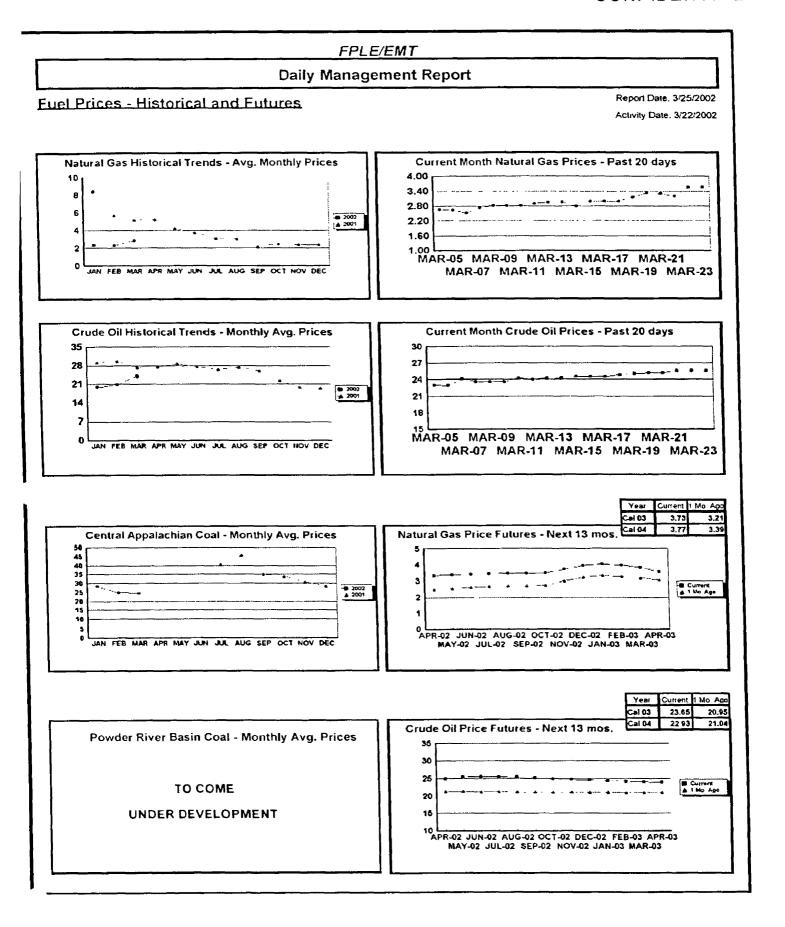




Daily Management Report

3/25/2002

For Close of Business 03/22/2002





Daily Management Report

3/22/2002

For Close of Business 03/21/2002

^{***}Disclaimer - The information provided on the Daily Report (page 6) has not been independently validated by Risk Management. Should you have any questions regarding this information, please contact Gerry Yupp at 561-625-7015.

FPLE/EMT **Daily Management Report** Report Date 3/22/2002 Fuel Prices - Historical and Futures Activity Date, 3/21/2002 Current Month Natural Gas Prices - Past 20 days Natural Gas Historical Trends - Avg. Monthly Prices 4.00 10 3.40 8 2.80 6 **8** 2002 ▲ 2001 2.20 1.60 1.00 L MAR-02 MAR-06 MAR-10 MAR-14 MAR-18 MAR-04 MAR-08 MAR-12 MAR-16 MAR-20 JAN FEB MAR APR MAY JUN JUL AUG SEP OCT NOV DEC Current Month Crude Oil Prices - Past 20 days Crude Oil Historical Trends - Monthly Avg. Prices 35 28 27 14 18 MAR-02 MAR-06 MAR-10 MAR-14 MAR-18 JAN FEB MAR APR MAY JUN JUL AUG SEP OCT NOV DEC MAR-04 MAR-08 MAR-12 MAR-16 MAR-20 Year Current 1 Mo, Ago Cal 03 3.17 Central Appalachian Coal - Monthly Avg. Prices Natural Gas Price Futures - Next 13 mos. ● 2002 ▲ 2001 10 0 APR-02 JUN-02 AUG-02 OCT-02 DEC-02 FEB-03 APR-03 MAY-02 JUL-02 SEP-02 NOV-02 JAN-03 MAR-03 JAN FEB MAR APR MAY JUN JUL AUG SEP OCT NOV DEC Current h Mo Apo 23 88 Cal 03 20.97 23 16 Crude Oil Price Futures - Next 13 mos. Powder River Basin Coal - Monthly Avg. Prices 30 25 TO COME 20 **UNDER DEVELOPMENT** 15 APR-02 JUN-02 AUG-02 OCT-02 DEC-02 FEB-03 APR-03 MAY-02 JUL-02 SEP-02 NOV-02 JAN-03 MAR-03

00100658 HD



Daily Management Report

3/21/2002

For Close of Business 03/20/2002

***Disclaimer - The information provided on the Daily Report (page 6) has not been independently validated by Risk Management. Should you have any questions regarding this information, please contact Gerry Yupp at 561-625-7015.

FPLE/EMT Daily Management Report Report Date: 3/21/2002 Fuel Prices - Historical and Futures Activity Date. 3/20/2002 Current Month Natural Gas Prices - Past 20 days Natural Gas Historical Trends - Avg. Monthly Prices 4.00 10 3.40 2.80 2.20 1.60 MAR-01 MAR-05 MAR-09 MAR-13 MAR-17 MAR-03 MAR-07 MAR-11 MAR-15 MAR-19 JAN FEB MAR APR MAY JUN JUL AUG SEP OCT NOV DEC Current Month Crude Oil Prices - Past 20 days Crude Oil Historical Trends - Monthly Avg. Prices 30 35 21 14 18 7 MAR-01 MAR-05 MAR-09 MAR-13 MAR-17 0 JAN FEB MAR APR MAY JUN JUL AUG SEP OCT NOV DEC MAR-03 MAR-07 MAR-11 MAR-15 MAR-19 Cal 03 Cal 04 Natural Gas Price Futures - Next 13 mos. Central Appalachian Coal - Monthly Avg. Prices 40 35 ● 2002 ▲ 2001 0 APR-02 JUN-02 AUG-02 OCT-02 DEC-02 FEB-03 APR-03 MAY-02 JUL-02 SEP-03 NOV-02 JAN-03 MAR-03 JAN FEB MAR APR MAY JUN JUL AUG SEP OCT NOV DEC 23 33 20.68 Cal 03 Cal D4 22.61 Crude Oil Price Futures - Next 13 mos. Powder River Basin Coal - Monthly Avg. Prices 30 25 TO COME 20 UNDER DEVELOPMENT 15 10 APR-02 JUN-02 AUG-02 OCT-02 DEC-02 FEB-03 APR-03 MAY-02 JUL-02 SEP-02 NOV-02 JAN-03 MAR-03



Daily Management Report

3/20/2002

For Close of Business 03/19/2002

^{***}Disclaimer - The information provided on the Daily Report (page 6) has not been independently validated by Risk Management. Should you have any questions regarding this information, please contact Gerry Yupp at 561-625-7015.

FPLE/EMT **Daily Management Report** Report Date, 3/20/2002 Fuel Prices - Historical and Futures Activity Date: 3/19/2002 Current Month Natural Gas Prices - Past 20 days Natural Gas Historical Trends - Avg. Monthly Prices 4.00 3.40 ● 2002 ▲ 2001 2.20 1.60 FEB-28 MAR-04 MAR-08 MAR-12 MAR-16 MAR-02 MAR-06 MAR-10 MAR-14 MAR-18 JAN FEB MAR APR MAY JUN JUL AUG SEP OCT NOV DEC Current Month Crude Oil Prices - Past 20 days Crude Oil Historical Trends - Monthly Avg. Prices 30 27 24 21 14 18 FEB-28 MAR-04 MAR-08 MAR-12 MAR-16 JAN FEB MAR APR MAY JUN JUL AUG SEP OCT NOV DEC MAR-02 MAR-06 MAR-10 MAR-14 MAR-18 Cal 03 3.67 3.12 Natural Gas Price Futures - Next 13 mos. Central Appalachian Coal - Monthly Avg. Prices → 2002 → 2001 APR-02 JUN-02 AUG-02 OCT-02 DEC-02 FEB-03 APR-03 MAY-02 JUL-02 SEP-02 NOV-02 JAN-03 MAR-03 JAN FEB MAR APR MAY JUN JUL AUG SEP OCT NOV DEC Cal D3 22 81 Crude Oil Price Futures - Next 13 mos. Powder River Basin Coal - Monthly Avg. Prices 35 30 25 TO COME UNDER DEVELOPMENT 10 L APR-02 JUN-02 AUG-02 OCT-02 DEC-02 FEB-03 APR-03 MAY-02 JUL-02 SEP-02 NOV-02 JAN-03 MAR-03



Daily Management Report

3/19/2002

For Close of Business 03/18/2002

^{***}Disclaimer - The information provided on the Daily Report (page 6) has not been independently validated by Risk Management. Should you have any questions regarding this information, please contact Gerry Yupp at 561-625-7015.

FPLE/EMT **Daily Management Report** Report Date: 3/19/2002 Fuel Prices - Historical and Futures Activity Date 3/18/2002 Current Month Natural Gas Prices - Past 20 days Natural Gas Historical Trends - Avg. Monthly Prices 4.00 3.40 2.80 2.20 1.60 FEB-27 MAR-03 MAR-07 MAR-11 MAR-15 JAN FEB MAR APR MAY JUN JUL AUG SEP OCT NOV DEC MAR-01 MAR-05 MAR-09 MAR-13 MAR-17 Crude Oil Historical Trends - Monthly Avg. Prices **Current Month Crude Oil Prices - Past 20 days** 35 30 27 28 24 21 21 14 FEB-27 MAR-03 MAR-07 MAR-11 MAR-15 JAN FEB MAR APR MAY JUN JUL AUG SEP OCT NOV DEC MAR-01 MAR-05 MAR-09 MAR-13 MAR-17 Year Current 1 Mo Ago Natural Gas Price Futures - Next 13 mos. Central Appalachian Coal - Monthly Avg. Prices ⊕ Current ▲ 1 Mo Age ● 2002 ▲ 2001 10 APR-02 JUN-02 AUG-02 OCT-02 DEC-02 FEB-03 APR-03 MAY-02 JUL-02 SEP-02 NOV-02 JAN-03 MAR-03 JAN FEB MAR APR MAY JUN JUL AUG SEP OCT NOV DEC Current 1 Mo Apo Cal 03 23 61 21.35 Cal 04 Crude Oil Price Futures - Next 13 mos. Powder River Basin Coal - Monthly Avg. Prices TO COME UNDER DEVELOPMENT 16 APR-02 JUN-02 AUG-02 OCT-02 DEC-02 FEB-03 APR-03

MAY-02 JUL-02 SEP-02 NOV-02 JAN-03 MAR-03



Daily Management Report

3/18/2002

For Close of Business 03/15/2002

^{***}Disclaimer - The information provided on the Daily Report (page 6) has not been independently validated by Risk Management. Should you have any questions regarding this information, please contact Gerry Yupp at 561-625-7015.

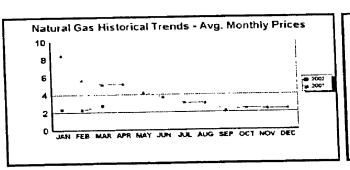
FPLE/EMT

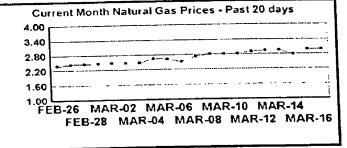
Daily Management Report

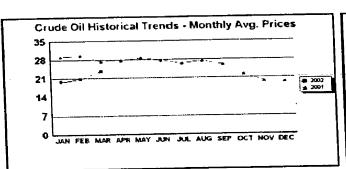
Fuel Prices - Historical and Futures

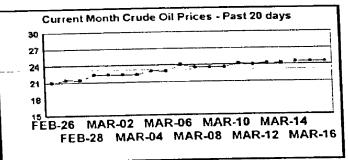
Report Date: 3/18/2002


Activity Date, 3/15/2002

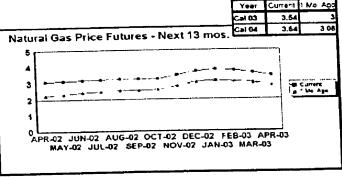








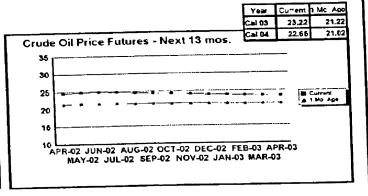




Powder River Basin Coal - Monthly Avg. Prices

TO COME

UNDER DEVELOPMENT





Daily Management Report

3/15/2002

For Close of Business 03/14/2002

***Disclaimer - The information provided on the Daily Report (page 6) has not been independently validated by Risk Management. Should you have any questions regarding this information, please contact Gerry Yupp at 561-625-7015.

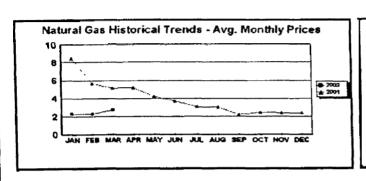
FPLE/EMT

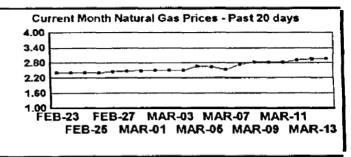
Daily Management Report

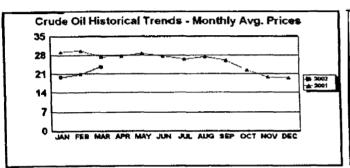
Fuel Prices - Historical and Futures

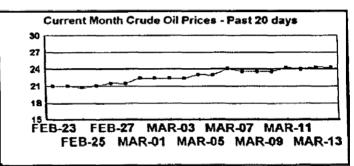
Report Date: 3/15/2002

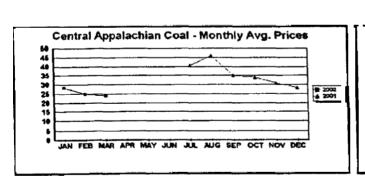
Activity Date: 3/14/2002

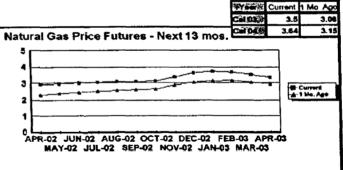






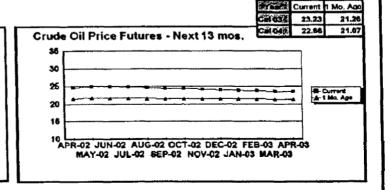






Powder River Basin Coal - Monthly Avg. Prices

TO COME
UNDER DEVELOPMENT





Daily Management Report

3/14/2002

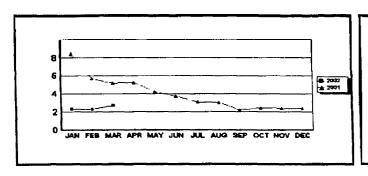
For Close of Business 03/13/2002

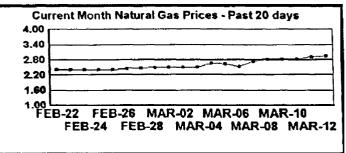
FPLE/EMT

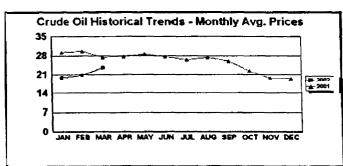
Daily Management Report

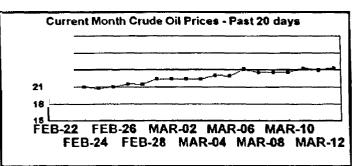
Fuel Prices - Historical and Futures

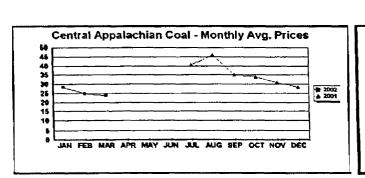
Report Date: 3/14/2002 Activity Date: 3/13/2002

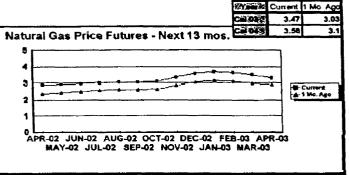













Powder River Basin Coal - Monthly Avg. Prices

TO COME
UNDER DEVELOPMENT





Daily Management Report

3/13/2002

For Close of Business 03/12/2002

CONFIDENTIAL

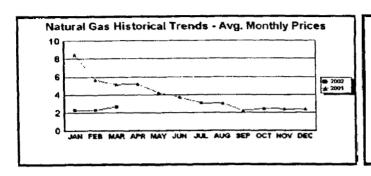
FPLE/EMT

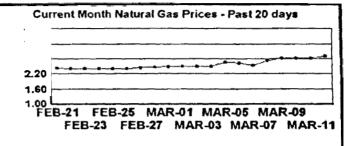
Daily Management Report

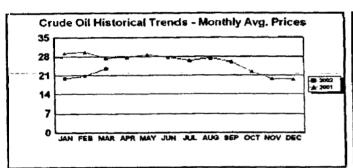
Fuel Prices - Historical and Futures

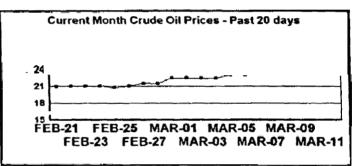
Report Date: 3/13/2002


Activity Date: 3/12/2002

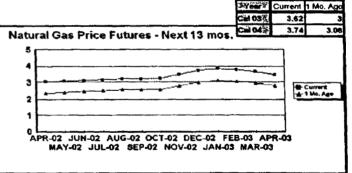








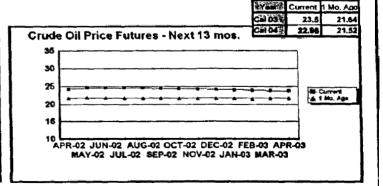




Powder River Basin Coal - Monthly Avg. Prices

TO COME

UNDER DEVELOPMENT





Daily Management Report

3/12/2002

For Close of Business 03/11/2002

^{***}Disclaimer - The information provided on the Daily Report (page 6) has not been independently validated by Risk Management. Should you have any questions regarding this information, please contact Gerry Yupp at 561-625-7015.

FPLE/EMT Daily Management Report Report Date: 3/12/2002 Fuel Prices - Historical and Futures Activity Date: 3/11/2002 Current Month Natural Gas Prices - Past 20 days Natural Gas Historical Trends - Avg. Monthly Prices 4.00 10 3.40 8 2.80 **8** 2002 **±** 2001 2.20 1.60 1.00 L FEB-20 FEB-24 FEB-28 MAR-04 MAR-08 FEB-22 FEB-26 MAR-02 MAR-06 MAR-10 JAN FEB MAR APR MAY JUN JUL AUG SEP OCT NOV DEC Current Month Crude Oil Prices - Past 20 days Crude Oil Historical Trends - Monthly Avg. Prices 35 30 27 28 24 21 21 FEB-20 FEB-24 FEB-28 MAR-04 MAR-08 0 JAN FEB MAR APR MAY JUN JUL AUG SEP OCT NOV DEC FEB-22 FEB-26 MAR-02 MAR-06 MAR-10 Current 1 Mo Apo Natural Gas Price Futures - Next 13 mos Central Appalachian Coal - Monthly Avg. Prices 50 45 40 35 36 25 20 15 B Currerd ▲ 1 Me. Age ₩ 2002 ₩ 2001 19 APR-02 JUN-02 AUG-02 OCT-02 DEC-02 FEB-03 APR-03 MAY-02 JUL-02 SEP-02 NOV-02 JAN-03 MAR-03 JAN FEB MAR APR MAY JUN JUL AUG SEP OCT NOV DEC Current 1 Mo Ago Cal 03% 23.59 20.95 Cal Oli 23.12 20.9 Crude Oil Price Futures - Next 13 mos. Powder River Basin Coal - Monthly Avg. Prices 30 Current TO COME UNDER DEVELOPMENT 10 APR-02 JUN-02 AUG-02 OCT-02 DEC-02 FEB-03 APR-03 MAY-02 JUL-02 SEP-02 NOV-02 JAN-03 MAR-03

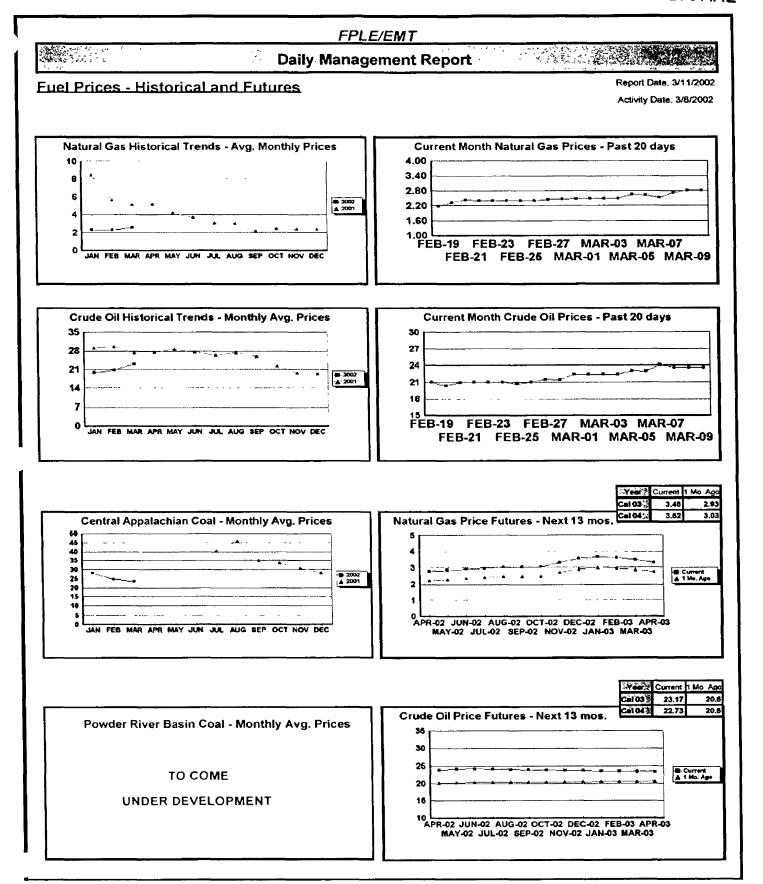


Daily Management Report

3/11/2002

For Close of Business 03/08/2002

^{***}Disclaimer - The information provided on the Daily Report (page 6) has not been independently validated by Risk Management. Should you have any questions regarding this information, please contact Gerry Yupp at 561-625-7015.





Daily Management Report

3/8/2002

For Close of Business 03/07/2002

^{***}Disclaimer - The information provided on the Daily Report (page 6) has not been independently validated by Risk Management. Should you have any questions regarding this information, please contact Gerry Yupp at 561-625-7015.

FPLE/EMT Daily Management Report Fuel Prices - Historical and Futures Activity Date: 3/7/2002 Current Month Natural Gas Prices - Past 20 days Natural Gas Historical Trends - Avg. Monthly Prices ♣ 2007 ★ 2001 1.60 1.00 FEB-16 FEB-20 FEB-24 FEB-28 MAR-04 FEB-18 FEB-22 FEB-26 MAR-02 MAR-06 JAN FEB MAR APR MAY JUN JUL AUG SEP OCT NOV DEC Crude Oil Historical Trends - Monthly Avg. Prices **Current Month Crude Oil Prices - Past 20 days** 35 30 27 28 24 21 - 2002 -±- 2001 21 18 FEB-16 FEB-20 FEB-24 FEB-28 MAR-04 0 JAN FEB MAR APR MAY JUN JUL AUG SEP OCT NOV DEC FEB-18 FEB-22 FEB-26 MAR-02 MAR-06 Current 1 Mo Ago 2.9 3.01 Natural Gas Price Futures - Next 13 mos. 40 35 30 25 ₩ 2002 A 2001 20 15 0 L APR-02 JUN-02 AUG-02 OCT-02 DEC-02 FEB-03 APR-03 MAY-02 JUL-02 SEP-02 NOV-02 JAN-03 MAR-03 JAN FEB MAR APR MAY JUN JUL AUG SEP OCT NOV DEC Current 1 Mo. Acc 20.57 200 22.91 22.5 20.54 Crude Oil Price Futures - Next 13 mos. Powder River Basin Coal - Monthly Avg. Prices SE Current TO COME UNDER DEVELOPMENT APR-02 JUN-02 AUG-02 OCT-02 DEC-02 FEB-03 APR-03 MAY-02 JUL-02 SEP-02 NOV-02 JAN-03 MAR-03

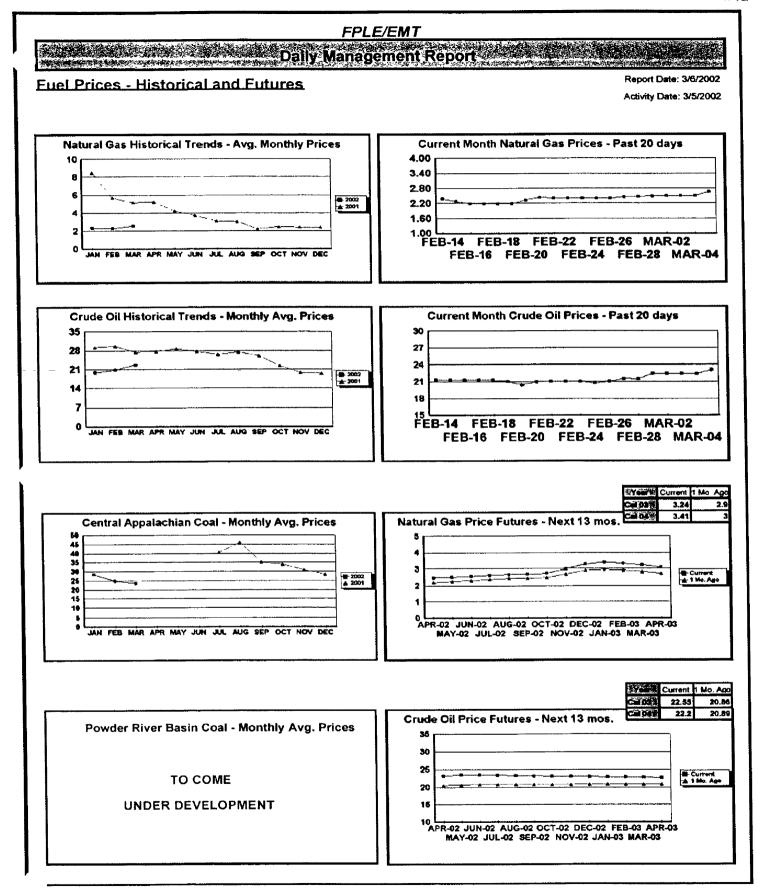


Daily Management Report

3/6/2002

For Close of Business 03/05/2002

***Disclaimer - The information provided on the Daily Report (page 6) has not been independently validated by Risk Management. Should you have any questions regarding this information, please contact Gerry Yupp at 561-625-7015.





Daily Management Report

3/5/2002

For Close of Business 03/04/2002

^{***}Disclaimer - The information provided on the Daily Report (page 6) has not been independently validated by Risk Management. Should you have any questions regarding this information, please contact Gerry Yupp at 561-625-7015.

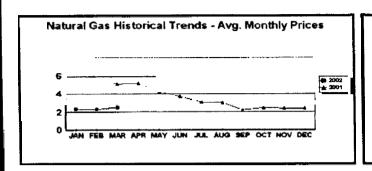
FPLE/EMT

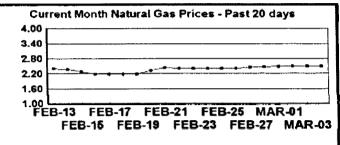
Daily Management Report

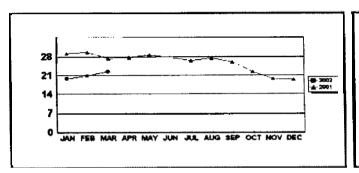
Fuel Prices - Historical and Futures

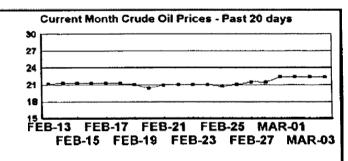
Report Date: 3/5/2002

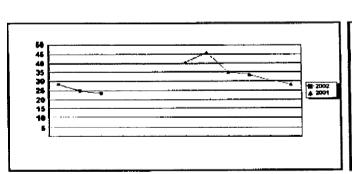
Activity Date, 3/4/2002

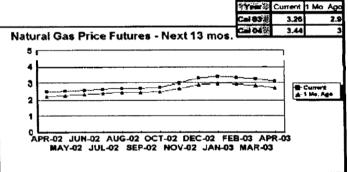








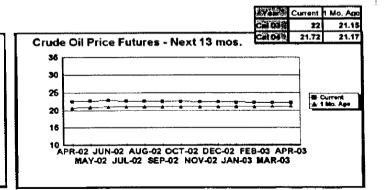




Powder River Basin Coal - Monthly Avg. Prices

TO COME

UNDER DEVELOPMENT





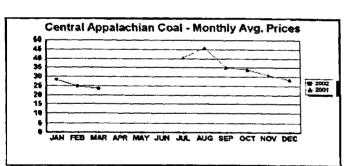
Daily Management Report

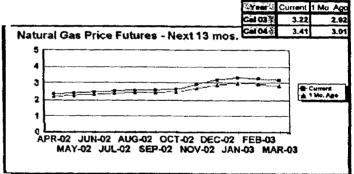
3/4/2002

For Close of Business 03/01/2002

***Disclaimer - The information provided on the Daily Report (page 6) has not been independently validated by Risk Management. Should you have any questions regarding this information, please contact Gerry Yupp at 561-625-7015.

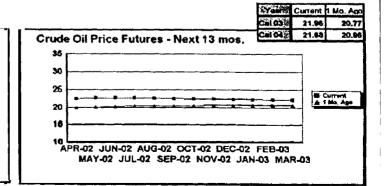
FPLE/EMT Daily Management Report Fuel Prices - Historical and Futures Report Date: 3/4/2002 Activity Date: 3/1/2002 Natural Gas Historical Trends - Avg. Monthly Prices Current Month Natural Gas Prices - Past 20 days 4.00 3.40 2.80 **● 2002 ★ 2001** 2.20 1.60 FI B-12 FEB-16 FEB-20 FEB-24 FEB-28 JAN FEB MAR APR MAY JUN JUL AUG SEP OCT NOV DEC FEB-14 FEB-18 FEB-22 FEB-26 MAR-02 Crude Oil Historical Trends - Monthly Avg. Prices Current Month Crude Oil Prices - Past 20 days 35 28 21 ₩ 2002 ★ 2001 14 18 7 FEB-12 FEB-16 FEB-20 FEB-24 FEB-28 JAN FEB MAR APR MAY JUN JUL AUG SEP OCT NOV DEC FEB-14 FEB-18 FEB-22 FEB-26 MAR-02





Powder River Basin Coal - Monthly Avg. Prices

TO COME UNDER DEVELOPMENT



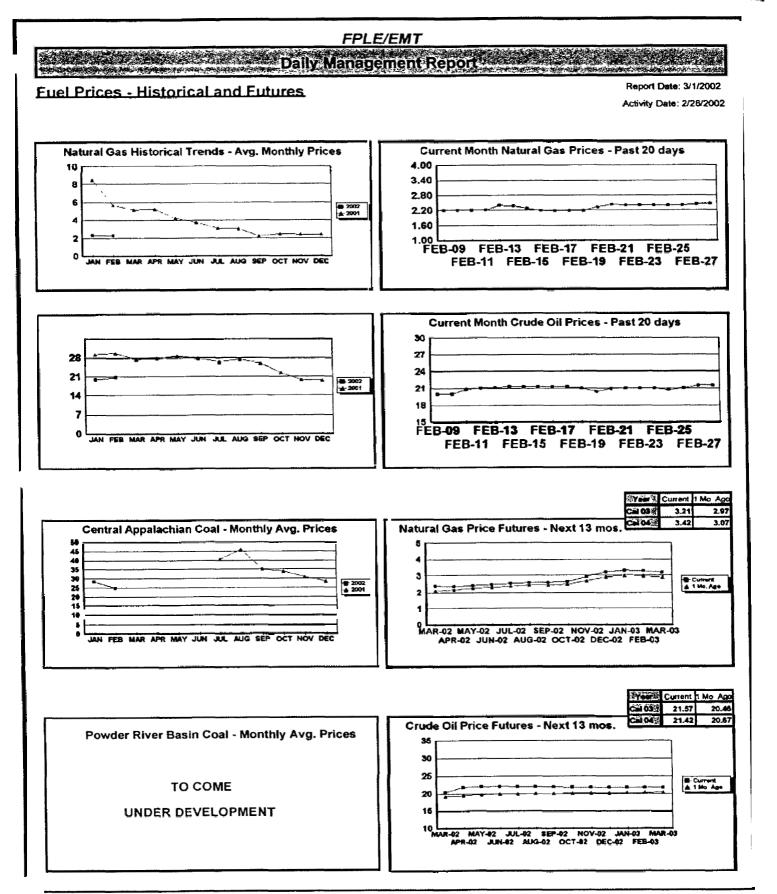


Daily Management Report

3/1/2002

For Close of Business 02/28/2002

***Disclaimer - The information provided on the Daily Report (page 6) has not been independently validated by Risk Management. Should you have any questions regarding this information, please contact Gerry Yupp at 561-625-7015.







Daily Management Report

2/28/2002

For Close of Business 02/27/2002

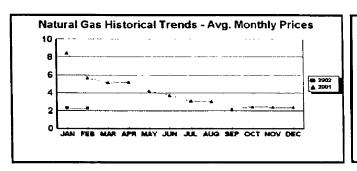
^{***}Disclaimer - The information provided on the Daily Report (page 6) has not been independently validated by Risk Management. Should you have any questions regarding this information, please contact Gerry Yupp at 561-625-7015.

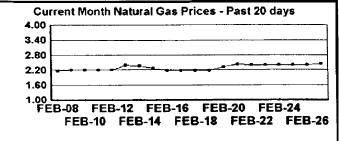
FPLE/EMT

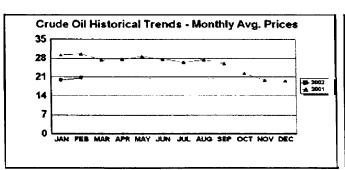


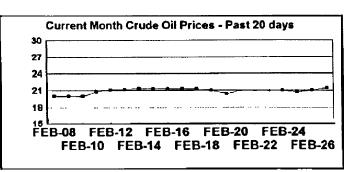
Fuel Prices - Historical and Futures


Report Date: 2/28/2002 Activity Date: 2/27/2002

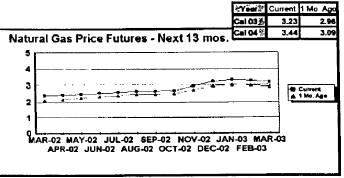






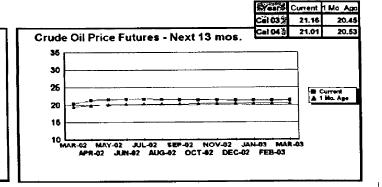






Powder River Basin Coal - Monthly Avg. Prices

TO COME
UNDER DEVELOPMENT





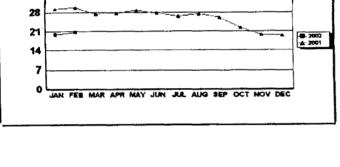
Daily Management Report

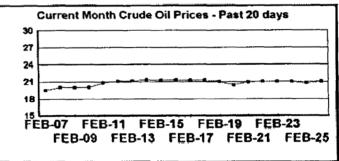
2/27/2002

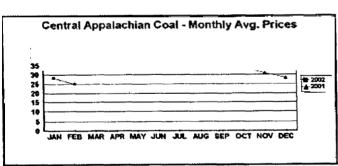
For Close of Business 02/26/2002

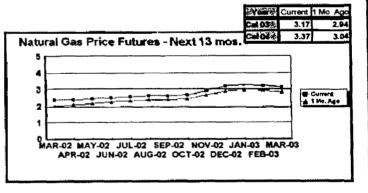
^{***}Disclaimer - The information provided on the Daily Report (page 6) has not been independently validated by Risk Management. Should you have any questions regarding this information, please contact Gerry Yupp at 561-625-7015.

FPLE/EMT Daily Management Report (1986) Report Date: 2/27/2002 Fuel Prices - Historical and Futures Activity Date, 2/26/2002 Current Month Natural Gas Prices - Past 20 days Natural Gas Historical Trends - Avg. Monthly Prices 3.40 8 2.80 2.20 1.60 1.00 FEB-07 FEB-11 FEB-15 FEB-19 FEB-23 JAN FER MAR APR MAY JUN JUL AUG SEP OCT NOV DEC FEB-09 FEB-13 FEB-17 FEB-21 FEB-25 Crude Oil Historical Trends - Monthly Avg. Prices 30 35

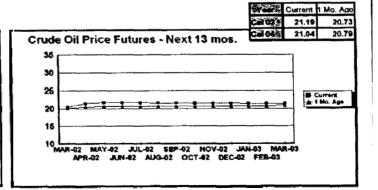








Powder River Basin Coal - Monthly Avg. Prices TO COME UNDER DEVELOPMENT





Daily Management Report

2/26/2002

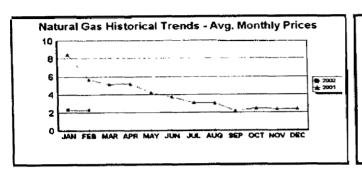
For Close of Business 02/25/2002

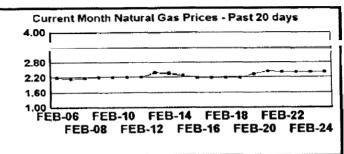
^{***}Disclaimer - The information provided on the Daily Report (page 6) has not been independently validated by Risk Management. Should you have any questions regarding this information, please contact Gerry Yupp at 561-625-7015.

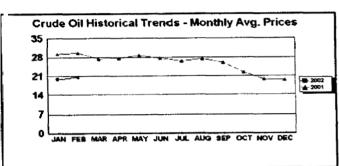
FPLE/EMT Daily Management Report

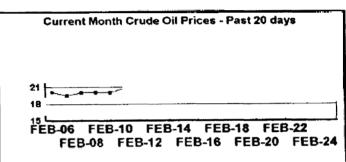
Fuel Prices - Historical and Futures

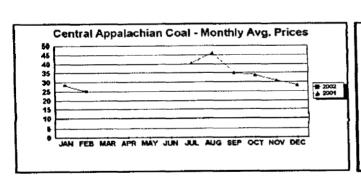
Report Date: 2/26/2002 Activity Date: 2/25/2002

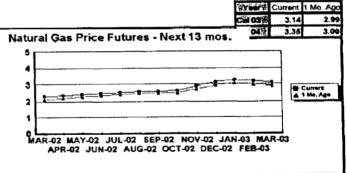








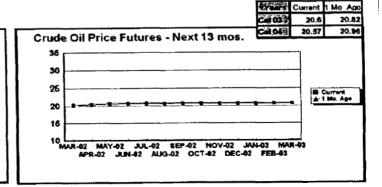




Powder River Basin Coal - Monthly Avg. Prices

TO COME

UNDER DEVELOPMENT



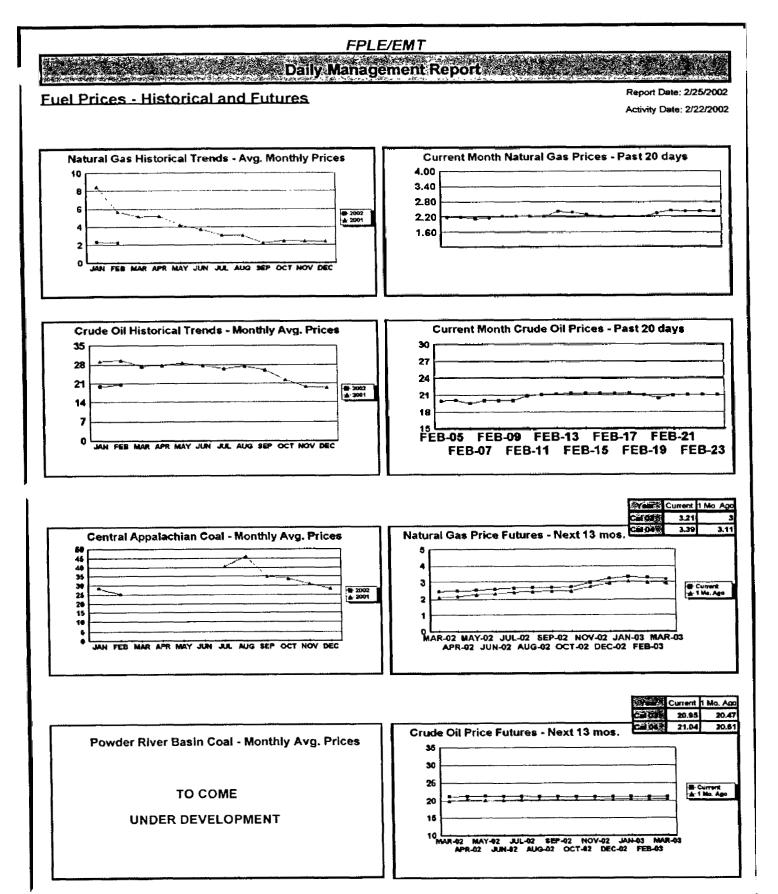


Daily Management Report

2/25/2002

For Close of Business 02/22/2002

***Disclaimer - The information provided on the Daily Report (page 6) has not been independently validated by Risk Management. Should you have any questions regarding this information, please contact Gerry Yupp at 561-625-7015.



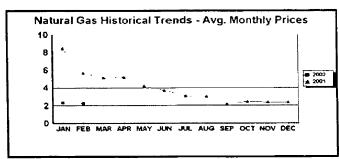


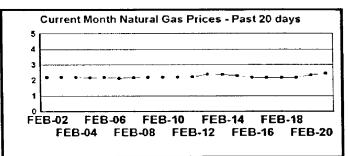
Daily Management Report

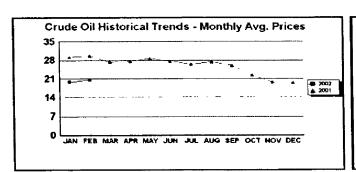
2/22/2002

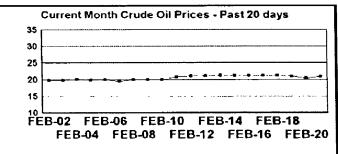
For Close of Business 02/21/2002

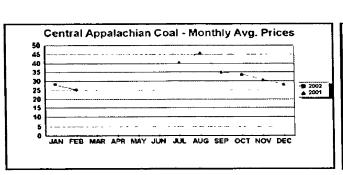
FPLE/EMT Daily Management Report Fuel Prices - Historical and Futures Report Date: 2/22/2002 Activity Date: 2/21/2002

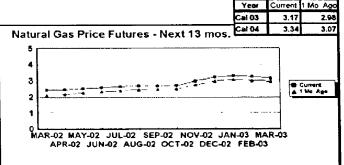








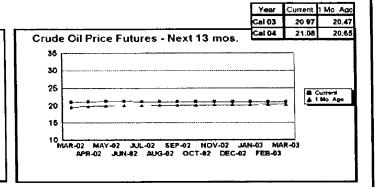




Powder River Basin Coal - Monthly Avg. Prices

TO COME

UNDER DEVELOPMENT

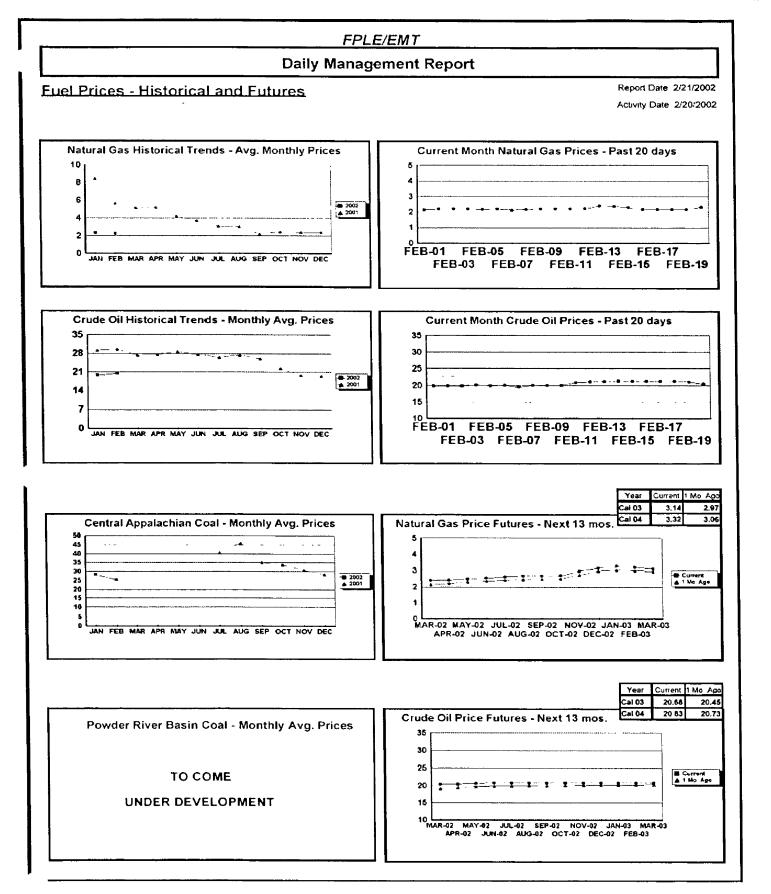




Daily Management Report

2/21/2002

For Close of Business 02/20/2002





Daily Management Report

2/20/2002

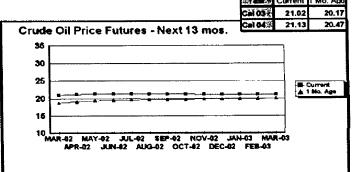
For Close of Business 02/19/2002

FPLE/EMT Daily Management Report Report Date: 2/20/2002 Fuel Prices - Historical and Futures Activity Date. 2/19/2002 Current Month Natural Gas Prices - Past 20 days Natural Gas Historical Trends - Avg. Monthly Prices 10 ₽ 2002 ± 2001 JAN-31 FEB-04 FEB-08 FEB-12 FEB-16 JAM FER MAR APR MAY JUN JUL AUG SEP OCT NOV DEC FEB-02 FEB-06 FEB-10 FEB-14 FEB-18 Current Month Crude Oil Prices - Past 20 days Crude Oil Historical Trends - Monthly Avg. Prices 35 28 21 ₩ 2002 ★ 2001 14 JAN-31 FEB-04 FEB-08 FEB-12 FEB-16 JAN FEB MAR APR MAY JUN JUL AUG SEP OCT NOV DEC FEB-02 FEB-06 FEB-10 FEB-14 FEB-18 ∂Yeer € Current 1 Mo Ag Cal 933 3.12 Cal 04.5 Natural Gas Price Futures - Next 13 mos. Central Appalachian Coal - Monthly Avg. Prices 45 48 3 30 26 20 15 ∰ Current ≜-1 Mo. Age ₩ 2002 ₩ 2001 MAR-02 MAY-02 JUL-02 SEP-02 NOV-02 JAN-03 MAR-03 JAN FEB MAR APR MAY JUN JUL AUG SEP OCT NOV DEC APR-02 JUN-02 AUG-02 OCT-02 DEC-02 FEB-03 Cal 03 2 21.02 20.17

Powder River Basin Coal - Monthly Avg. Prices

TO COME

UNDER DEVELOPMENT





Daily Management Report

2/18/2002

For Close of Business 02/15/2002

FPLE/EMT Daily Management Report Report Date: 2/18/2002 Fuel Prices - Historical and Futures Activity Date: 2/15/2002 Current Month Natural Gas Prices - Past 20 days Natural Gas Historical Trends - Avg. Monthly Prices 10 ₩ 2002 ₩ 2001 FEB-02 FEB-06 FEB-10 FEB-14 JAN-29 JAN FEB MAR APR MAY JUN JUL AUG SEP OCT NOV DEC JAN-31 FEB-04 FEB-08 FEB-12 FEB-16 Current Month Crude Oil Prices - Past 20 days Crude Oil Historical Trends - Monthly Avg. Prices 35 30 28 25 21 14 JAN-29 FEB-02 FEB-06 FEB-10 FEB-14 JAN FEB MAR APR MAY JUN JUL AUG SEP OCT NOV DEC JAN-31 FEB-04 FEB-08 FEB-12 FEB-16 Current 1 Ma Ago 2.96 3.04 Central Appalachian Coal - Monthly Avg. Prices Natural Gas Price Futures - Next 13 mos. 35 30 25 20 ₩ 2002 ★ 2001 10 MAR-02 MAY-02 JUL-02 SEP-02 NOV-02 JAN-03 MAR-03 APR-02 JUN-02 AUG-02 OCT-02 DEC-02 FEB-03 JAN FEB MAR APR MAY JUN JUL AUG SEP OCT NOV DEC Current 1 Mo. Apo 21.35 20.11 20.41 Crude Oil Price Futures - Next 13 mos. Powder River Basin Coal - Monthly Avg. Prices TO COME 20 **UNDER DEVELOPMENT** 10 MAR-02 MAY-02 JUL-02 SEP-02 NOV-02 JAN-03 MAR-03 APR-02 JUN-02 AUG-02 OCT-02 DEC-02 FEB-03



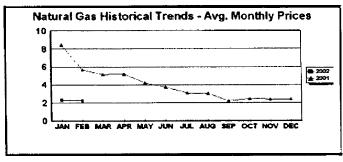
Daily Management Report

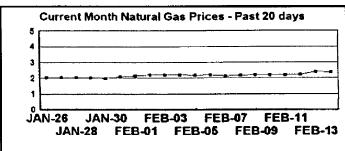
2/15/2002

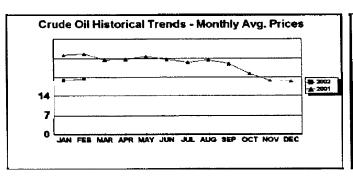
For Close of Business 02/14/2002

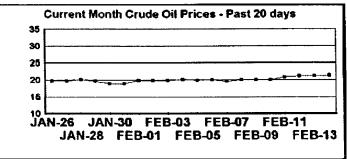
^{***}Disclaimer - The information provided on the Daily Report (page 6) has not been independently validated by Risk Management. Should you have any questions regarding this information, please contact Gerry Yupp at 561-625-7015.

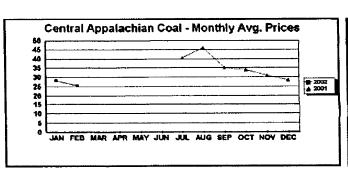
FPLE/EMT Daily Management:Report Report Date: 2/15/2002 Activity Date: 2/14/2002 Natural Gas Historical Trends - Avg. Monthly Prices Current Month Natural Gas Prices - Past 20 days

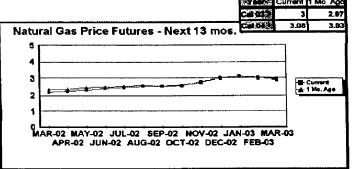








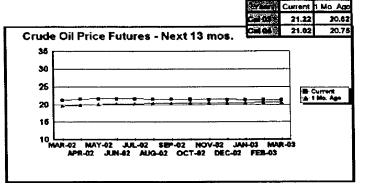




Powder River Basin Coal - Monthly Avg. Prices

TO COME

UNDER DEVELOPMENT

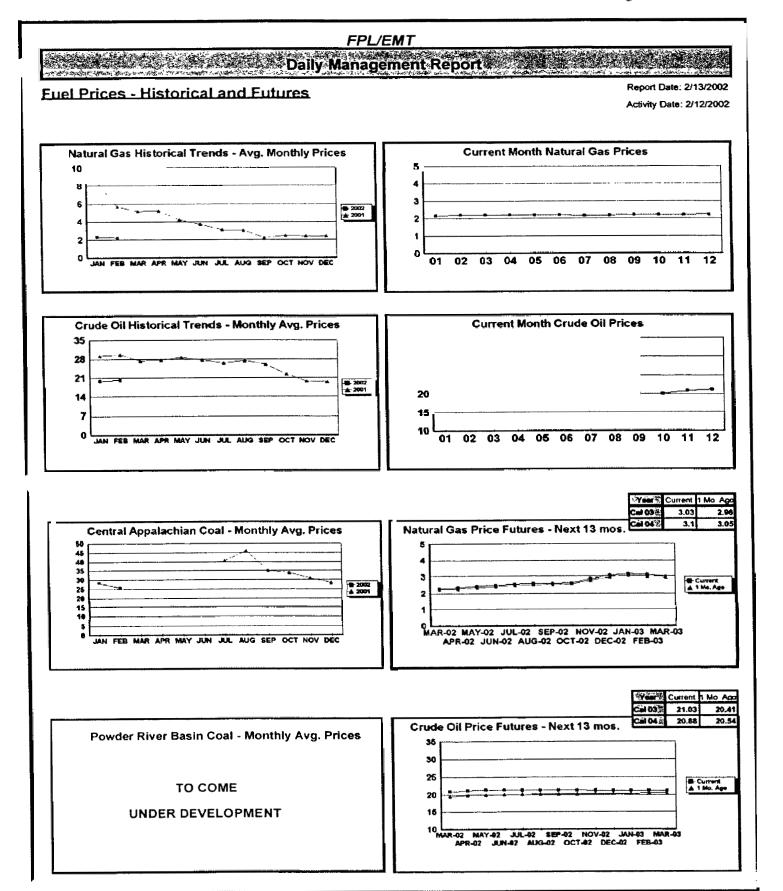




Daily Management Report

2/13/2002

For Close of Business 02/12/2002

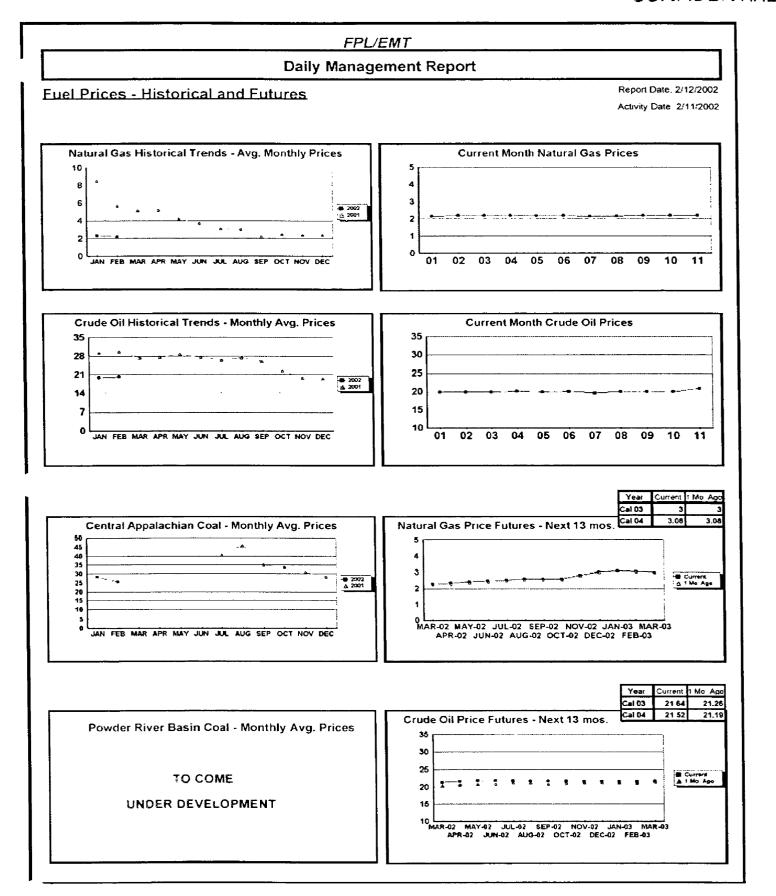




Daily Management Report

2/12/2002

For Close of Business 02/11/2002





Daily Management Report

2/11/2002

For Close of Business 02/08/2002

FPL/EMT Daily Management Report Report Date. 2/11/2002 Fuel Prices - Historical and Futures Activity Date. 2/8/2002 Natural Gas Historical Trends - Avg. Monthly Prices **Current Month Natural Gas Prices** 8 **● 2002** ★ 2001 06 07 80 09 10 03 04 05 02 JAN FEB MAR APR MAY JUN JUL AUG SEP OCT NOV DEC Crude Oil Historical Trends - Monthly Avg. Prices **Current Month Crude Oil Prices** 35 35 30 28 25 21 ₩- 2002 ★- 2001 20 14 15 10 01 02 03 04 05 06 07 80 09 10 JAN FEB MAR APR MAY JUN JUL AUG SEP OCT NOV DEC Treef Current 1 Mo Ago CH 03 * 2.96 3.05 3.05 Central Appalachian Coal - Monthly Avg. Prices Natural Gas Price Futures - Next 13 mos. 40 35 30 25 20 15 ∰ Current ± 1 Ma. Age ₩ 2002 ▲ 2001 0 L MAR-02 MAY-02 JUL-02 SEP-02 NOV-02 JAN-03 MAR-03 APR-02 JUN-02 AUG-02 OCT-02 DEC-02 FEB-03 JAN FEB MAR APR MAY JUN JUL AUG SEP OCT NOV DEC Year Current 1 Mo Ago Cal 03 20.95 21.33 21.28 Crude Oil Price Futures - Next 13 mos. Powder River Basin Coal - Monthly Avg. Prices 30 26 El Current TO COME 20 **UNDER DEVELOPMENT** 15 10 MAR-92 MAY-92 JUL-92 SEP-92 NOV-02 JAN-93 MAR-93 APR-92 JUN-92 AUG-92 OCT-92 DEC-92 FEB-93

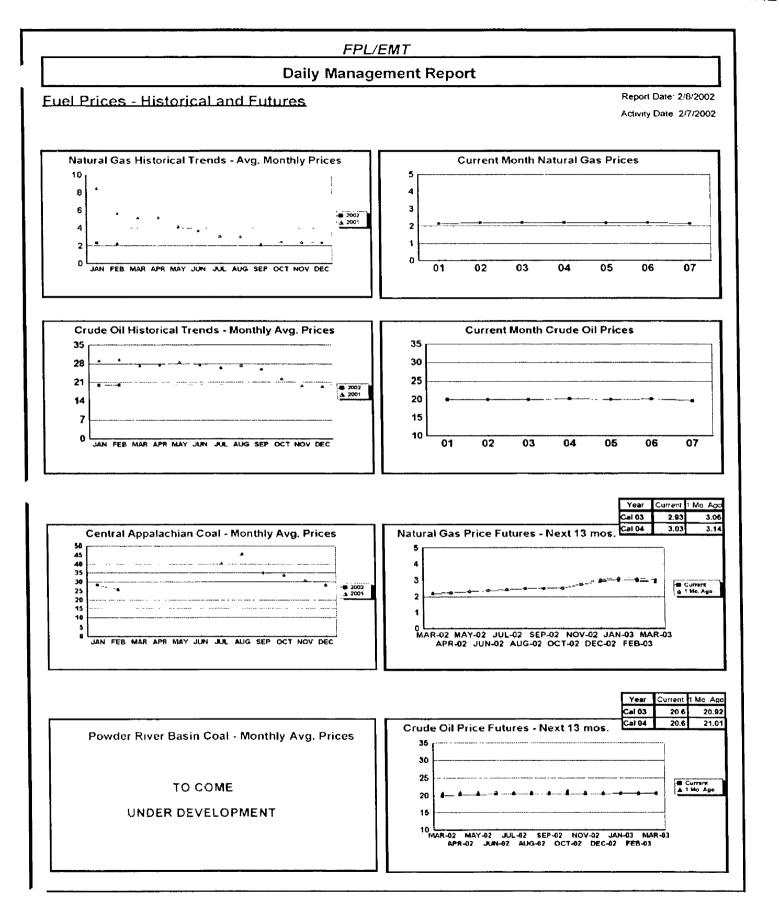


Daily Management Report

2/8/2002

For Close of Business 02/07/2002

^{***}Disclaimer - The information provided on the Daily Report (page 6) has not been independently validated by Risk Management. Should you have any questions regarding this information, please contact Gerry Yupp at 561-625-7015.

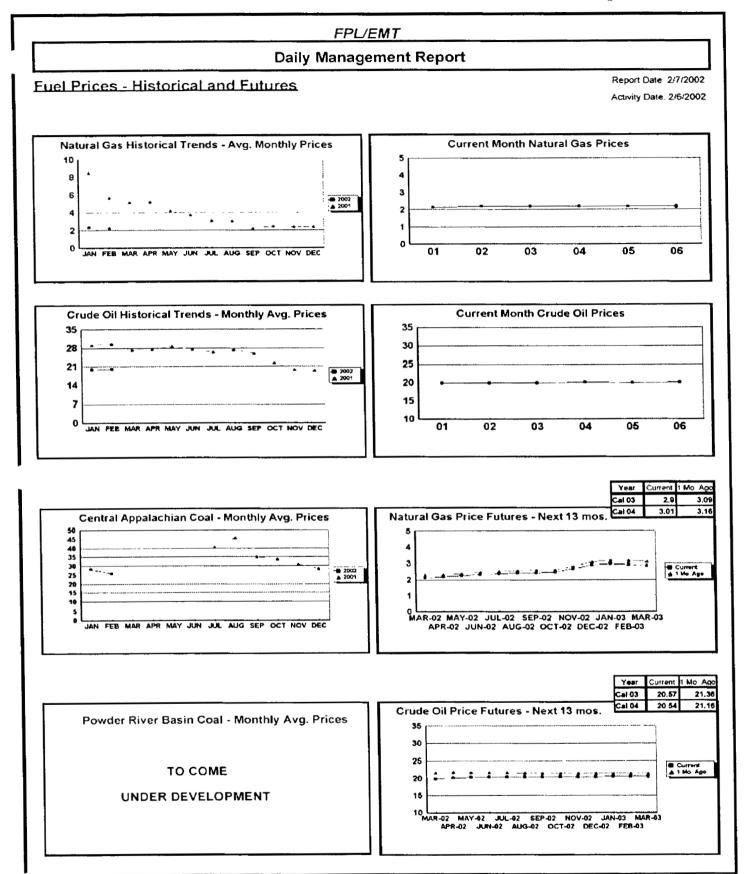




Daily Management Report

2/7/2002

For Close of Business 02/06/2002



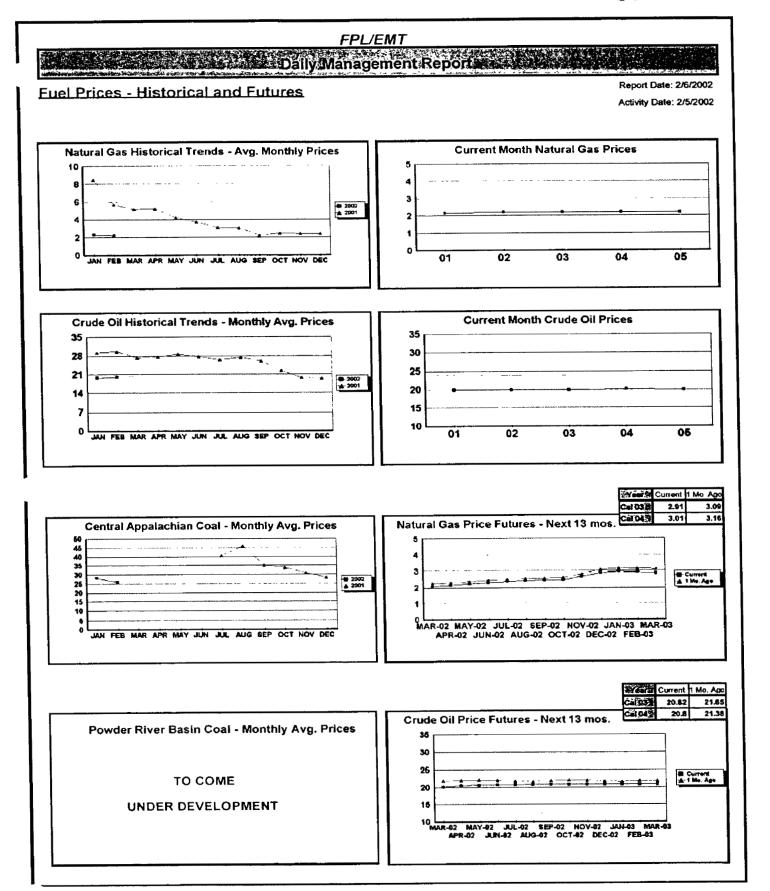


Daily Management Report

2/6/2002

For Close of Business 02/05/2002

^{***}Disclaimer - The information provided on the Daily Report (page 6) has not been independently validated by Risk Management. Should you have any questions regarding this information, please contact Gerry Yupp at 561-625-7015.

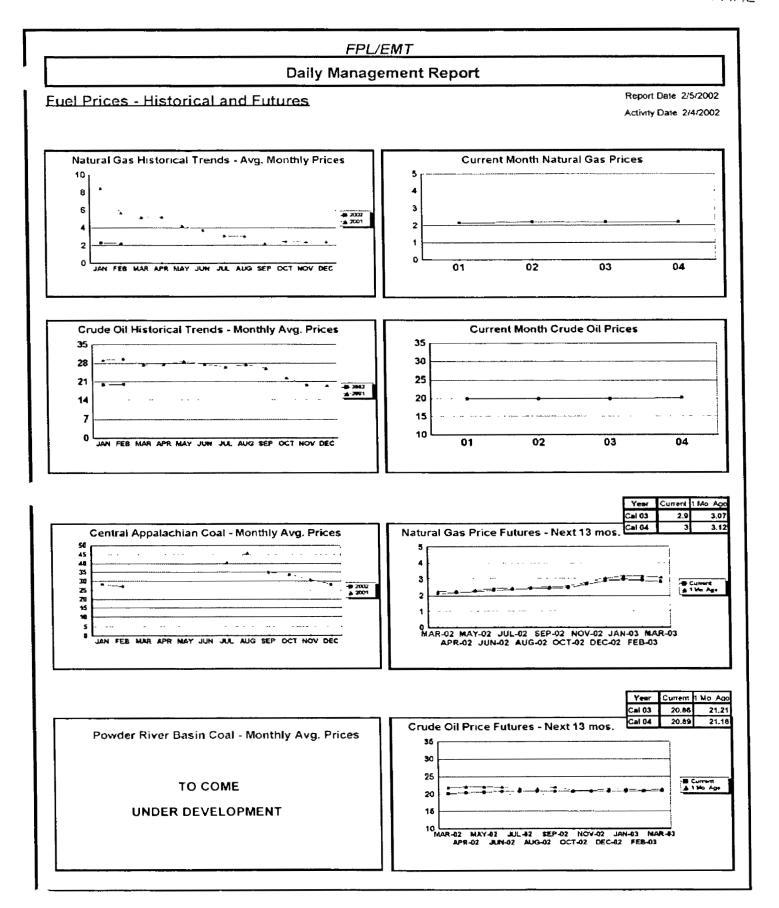




Daily Management Report

2/5/2002

For Close of Business 02/04/2002





Daily Management Report

2/4/2002

For Close of Business 02/01/2002

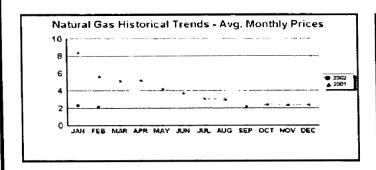
CONFIDENTIAL

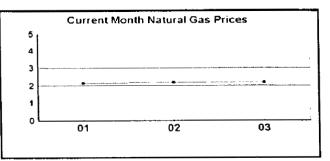
FPLE/EMT

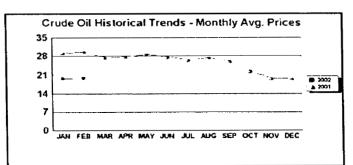
Daily Management Report

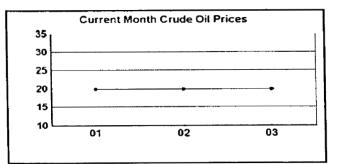
Fuel Prices - Historical and Futures

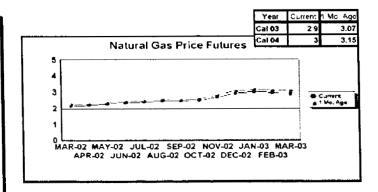
Report Date: 2/4/2002 Activity Date: 2/1/2002

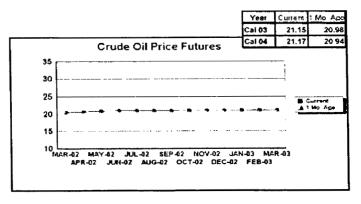














Daily Management Report

2/1/2002

For Close of Business 1/31/2002

^{***}Disclaimer - The information provided on the Daily Report (page 6) has not been independently validated by Risk Management. Should you have any questions regarding this information, please contact Gerry Yupp at 561-625-7015.

FPLE/EMT Daily Management Report Report Date: 2/1/2002 Fuel Prices - Historical and Futures Activity Date: 1/31/2002 Natural Gas Historical Trends - Avg. Monthly Prices **Current Month Natural Gas Prices** 10 8 ∰ 2002 ≜ 2001 JAN FEB MAR APR MAY JUN JUL AUG SEP OCT NOV DEC 01 03 05 07 09 11 13 15 17 19 21 23 25 27 29 31 02 04 06 08 10 12 14 16 18 20 22 24 26 28 30 **Current Month Crude Oil Prices** Crude Oil Historical Trends - Monthly Avg. Prices 35 30 28 25 21 ₩ 2002 •A· 2001 20 14 JAN FEB MAR APR MAY JUN JUL AUG SEP OCT NOV DEC 01 03 05 07 09 11 13 15 17 19 21 23 25 27 29 31 02 04 06 08 10 12 14 16 18 20 22 24 26 28 30 Cid 03% 2.92 3.13 CH DI 3.01 3.18 **Natural Gas Price Futures** Current 1-1-1-1 MAR-02 MAY-02 JUL-02 SEP-02 NOV-02 JAN-03 APR-02 JUN-02 AUG-02 OCT-02 DEC-02 FEB-03 Year Current 1 Mc Ago Cm 03 20.77 21.54 Cal O4% 20.96 21.44 **Crude Oil Price Futures** 35 30 26 SE Current ≜ 1 Ma. Age 20 15 MAR-02 MAY-02 JUL-02 SEP-02 NOV-02 JAN-03 APR-02 JUN-02 AUG-02 OCT-02 DEC-02 FEB-03



Daily Management Report

1/31/2002

For Close of Business 1/30/2002

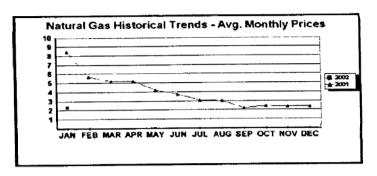
FPLE/EMT

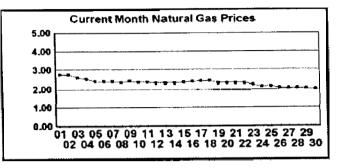
Daily Management Report

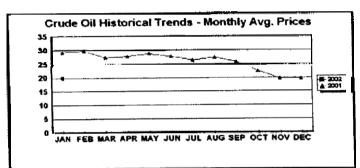
Fuel Prices - Historical and Futures

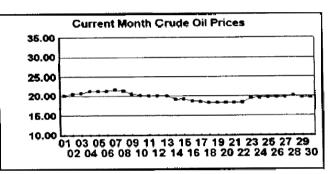
Report Date: 1/31/2002

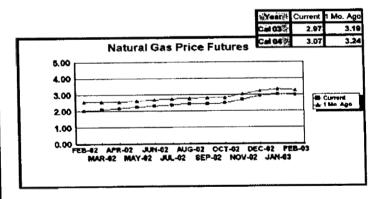
Activity Date: 1/30/2002

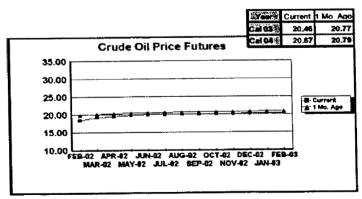














Daily Management Report

1/30/2002

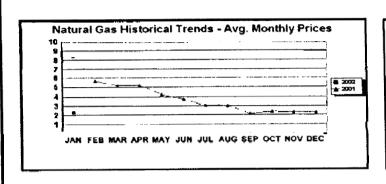
For Close of Business 1/29/2002

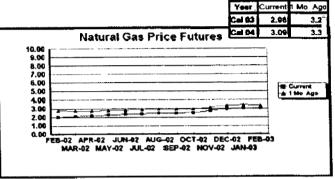


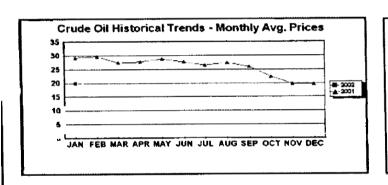


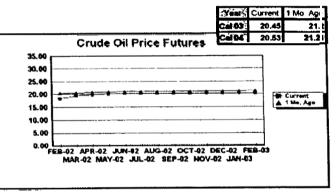
Fuel Prices - Historical and Futures

Report Date: 1/30/2002











Daily Management Report

1/29/2002

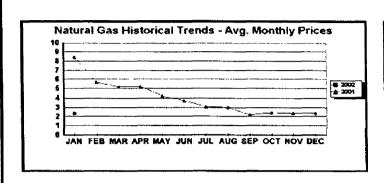
For Close of Business 1/28/2002

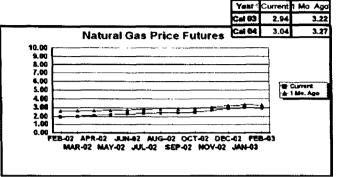
FPLE/EMT

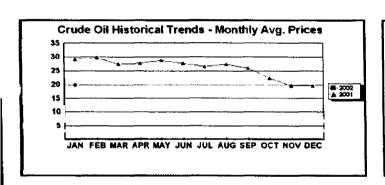


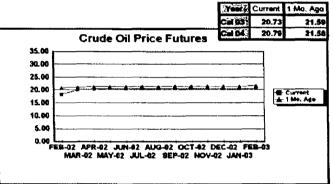
Fuel Prices - Historical and Futures

Report Date: 1/29/2002











Daily Management Report

1/28/2002

For Close of Business 1/25/2002

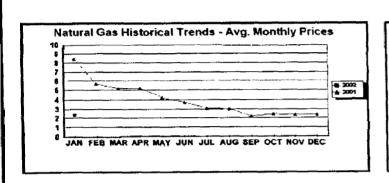
^{***}Disclaimer - The information provided on the Daily Report (page 6) has not been independently validated by Risk Management. Should you have any questions regarding this information, please contact Gerry Yupp at 561-625-7015.

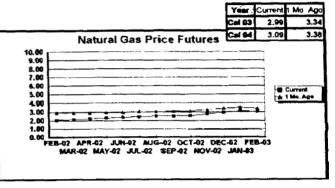


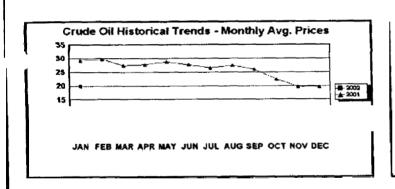


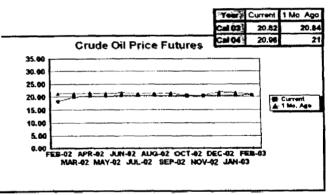
Fuel Prices - Historical and Futures

Report Date, 1/28/2002









00100868 HD



Daily Management Report

1/24/2002

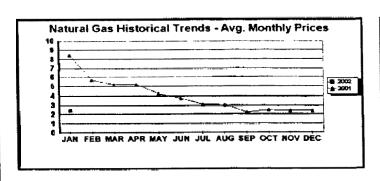
For Close of Business 1/23/2002

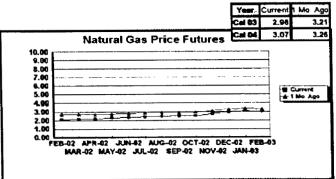
^{***}Disclaimer - The information provided on the Daily Report (page 6) has not been independently validated by Risk Management. Should you have any questions regarding this information, please contact Gerry Yupp at 561-625-7015.

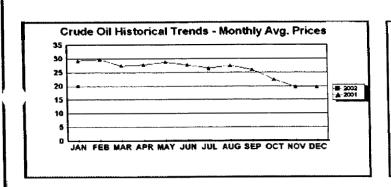


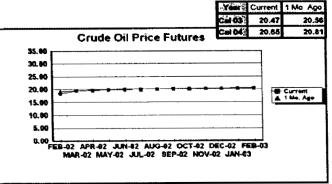
Fuel Prices - Historical and Futures

Report Date: 1/24/2002











Daily Management Report

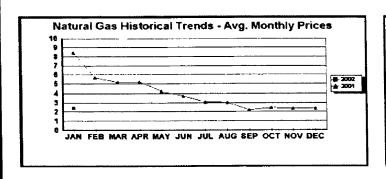
1/23/2002

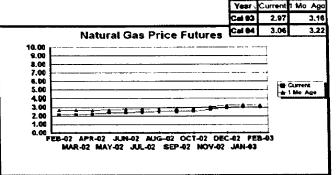
For Close of Business 1/22/2002

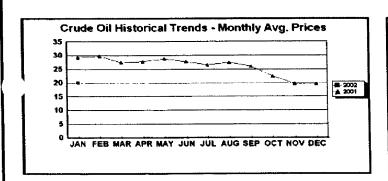


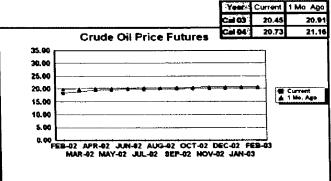
Fuel Prices - Historical and Futures

Report Date. 1/23/2002











Daily Management Report

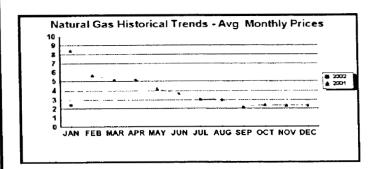
1/22/2002

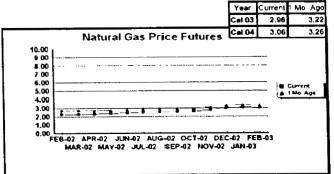
For Close of Business 1/18/2002

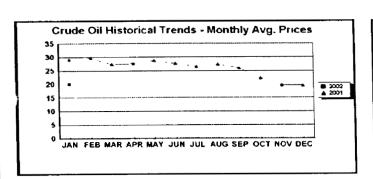
Daily Management Report

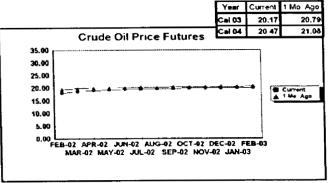
Fuel Prices - Historical and Futures

Report Date, 1/22/2002











Daily Management Report

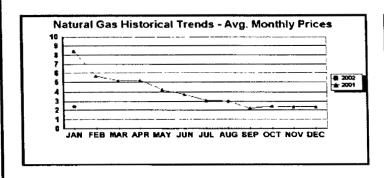
1/18/2002

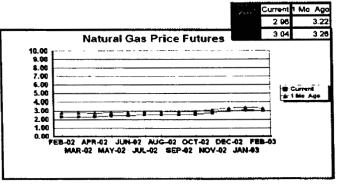
For Close of Business 1/17/2002

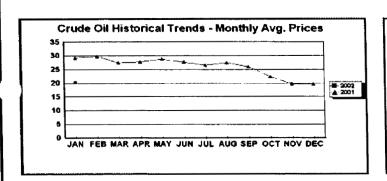
FPLE/EMT Daily Management Report

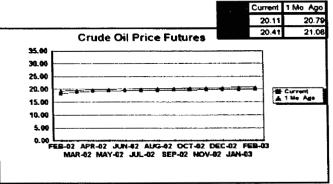
Fuel Prices - Historical and Futures

Report Date: 1/18/2002











Daily Management Report

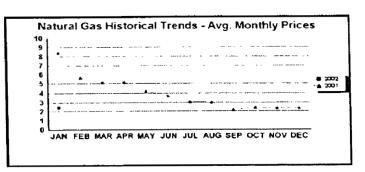
1/17/2002

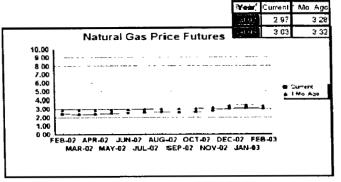
For Close of Business 1/16/2002

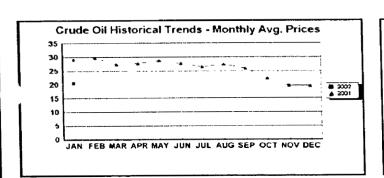
Daily Management Report

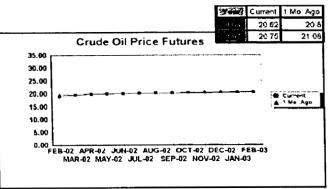
Fuel Prices - Historical and Futures

Report Date 1/17/2002











Daily Management Report

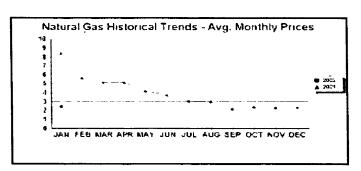
1/14/2002

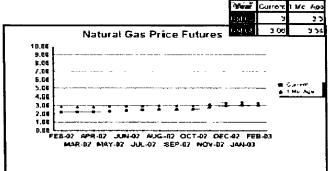
For Close of Business 1/11/2002

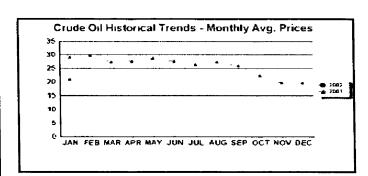
Daily Management Report

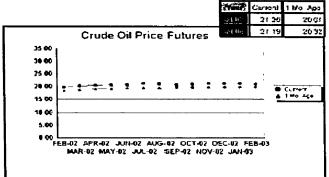
Fuel Prices - Historical and Futures

Report Date 1/14/2002











Daily Management Report

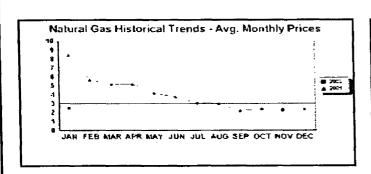
1/11/2002

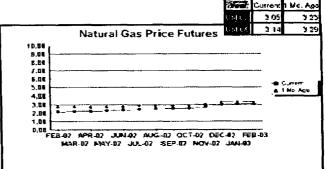
For Close of Business 1/10/2002

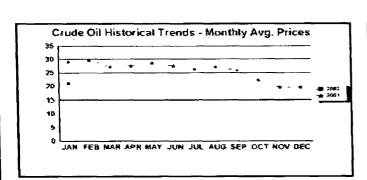
FPLE/EMT Daily Management Report

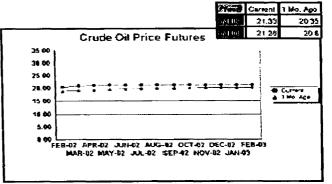
Fuel Prices - Historical and Futures

Report Date 1/11/2002







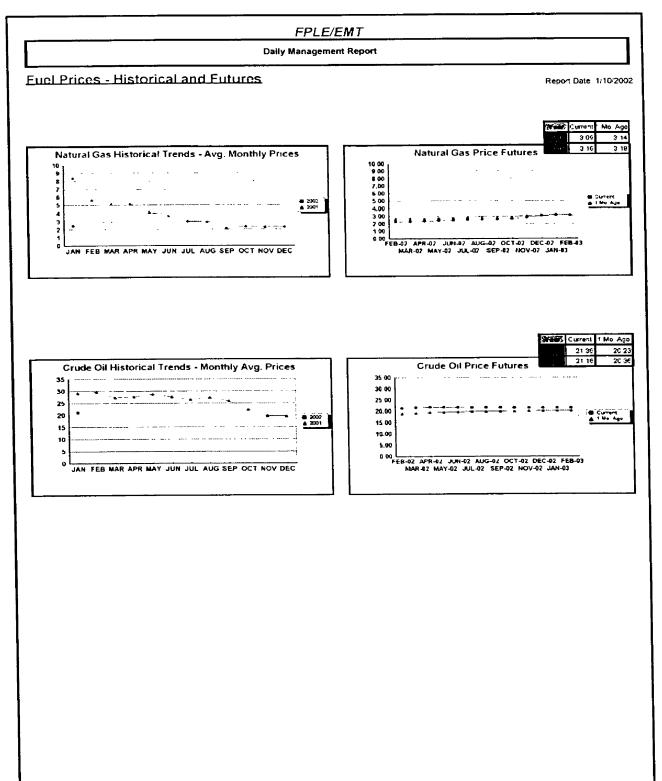




Daily Management Report

1/10/2002

For Close of Business 1/9/2002

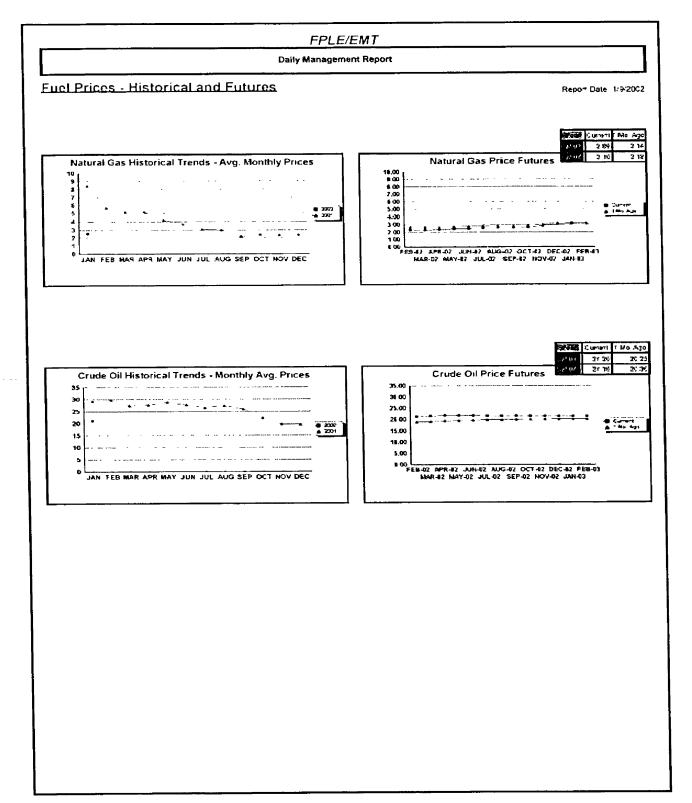




Daily Management Report

1/9/2002

For Close of Business 1/8/2002

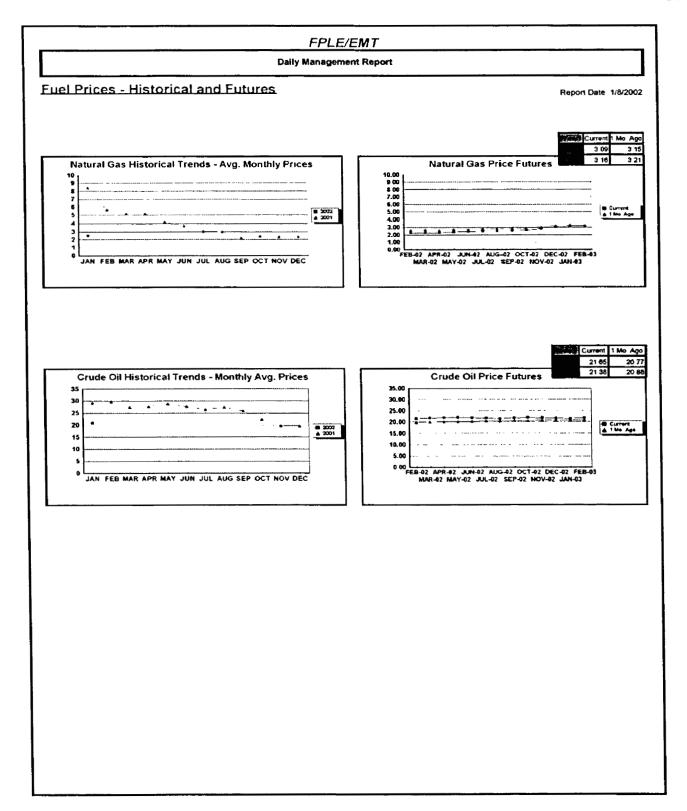




Daily Management Report

1/8/2002

For Close of Business 1/7/2002





Daily Management Report

1/7/2002

For Close of Business 1/4/2002

^{***}Disclaimer - The information provided on the Daily Report (page 6) has not been independently validated by Risk Management. Should you have any questions regarding this information, please contact Gerry Yupp at 561-625-7015.

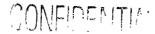
FPLE/EMT **Daily Management Report** Fuel Prices - Historical and Futures Report Date, 1/7/2002 御部 Current 1 Mo Ago 3 07 3 21 3 12 Natural Gas Price Futures Natural Gas Historical Trends - Avg Monthly Prices 10.00 9 00 8 00 7.00 6.00 5.00 4.00 3.00 7.00 ■ Gurrent ≜ 1 No Age 02 APR-02 JUN-02 AUG-02 OCT-07 DEC-02 FEB-03 MAR-02 MAY-02 JUL-02 SEP-02 NOV-02 JAN-03 JAN FEB MAR APR MAY JUN JUL AUG SEP OCT NOV DEC 1 Mo Ago 20 96 21.21 **Crude Oil Price Futures** Crude Oil Historical Trends - Monthly Avg. Prices 30.00 25.00 25 20.00 **⊞** Current ▲ 1 Me, Age ● 2002 ▲ 2001 20 15.00 10.00 10 5.00 0.00 FEB-02 APR-42 JUN-02 AUG-02 OCT-02 DEC-02 FEB-03 MAR-02 MAY-02 JUL-02 SEP-02 NOV-02 JAN-03 JAN FEB MAR APR MAY JUN JUL AUG SEP OCT HOV DEC




Daily Management Report

1/4/2002

For Close of Business 1/3/2002








Daily Management Report

1/2/2002

For Close of Business 12/31/2001






Daily Management Report

12/31/2001

For Close of Business 12/28/2001

***Disclaimer - The information provided on the Daily Report (page 6) has not been independently validated by Risk Management. Should you have any questions regarding this information, please contact Gerry Yupp at 561-625-7015.



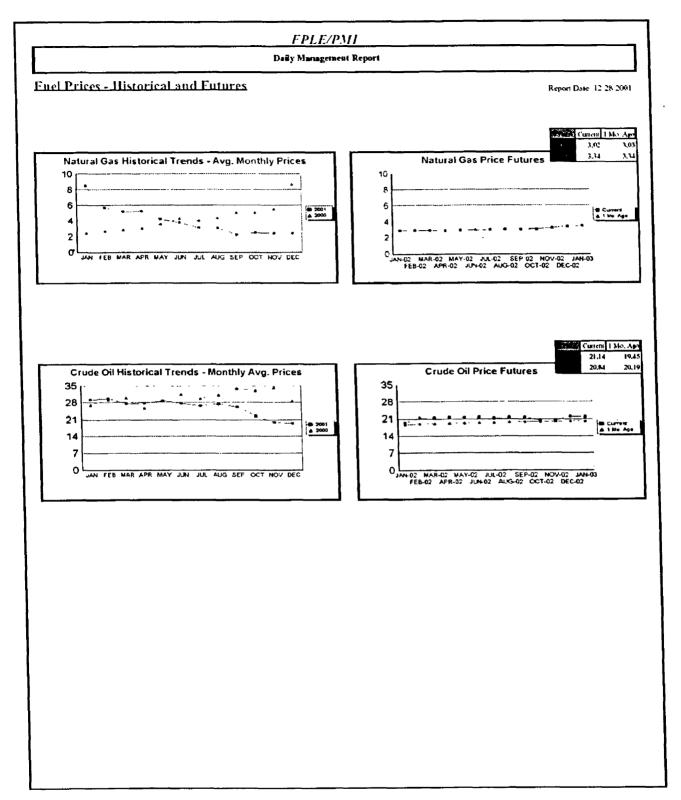


Daily Management Report

12/28/2001

For Close of Business 12/27/2001

^{***}Disclaimer - The information provided on the Daily Report (page 6) has not been independently validated by Risk Management. Should you have any questions regarding this information, please contact Gerry Yupp at 561-625-7015.






Daily Management Report

12/27/2001

For Close of Business 12/26/2001

***Disclaimer - The information provided on the Daily Report (page 6) has not been independently validated by Risk Management. Should you have any questions regarding this information, please contact Gerry Yupp at 561-625-7015.





Daily Management Report

12/26/2001

For Close of Business 12/21/2001

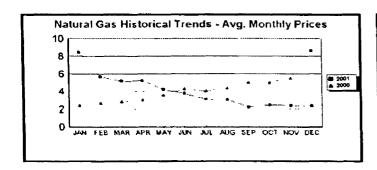
^{***}Disclaimer - The information provided on the Daily Report (page 6) has not been independently validated by Risk Management. Should you have any questions regarding this information, please contact Gerry Yupp at 561-625-7015.

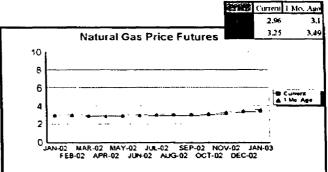
FPLE/PMI

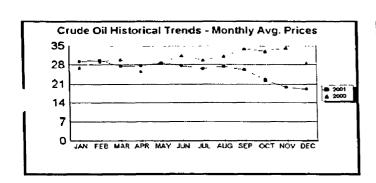
Daily Management Report

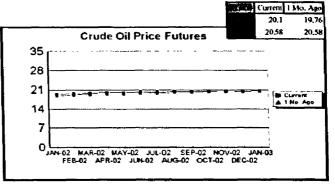
Fuel Prices - Historical and Futures

Report Date: 12/26/2001











Daily Management Report

12/21/2001

For Close of Business 12/20/2001

^{***}Disclaimer - The information provided on the Daily Report (page 6) has not been independently validated by Risk Management. Should you have any questions regarding this information, please contact Gerry Yupp at 561-625-7015.

FPLE / EMT

Daily Management Report

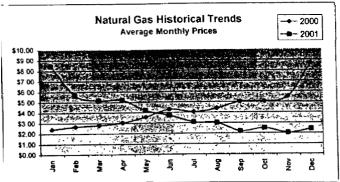
Fuel Prices - Historical and Futures

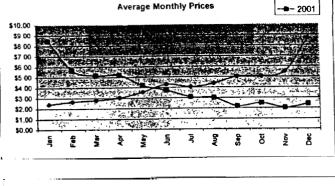
Report Date:

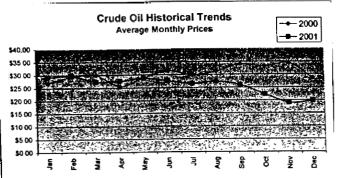
12/21/2001

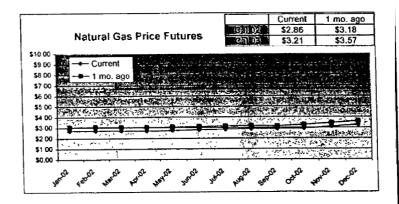
Activity Date:

12/20/2001









	· Selfer Stranger	Current	1 mo. ago
Crude Oil Price Futures	Garay.	\$19.91	\$19.92
	ઉત્તા મેટ	\$20.56	\$20.67
40 00			
35.00 ——— Current	riginaria in 😾		
30 00 1 mo ago	والمراد والمائية أنهاكم الهمايين	ريان والمياسي	
The state of the s		San San San	i ah ah in L
\$25 00	一种政治	11 11 E 25	美国的内部
\$20.00		5. 克莱伊纳西西	
\$15.00	The latest the second of the second	A STATE OF THE PARTY OF THE PAR	11 TAX WY
\$10.00	Barrer	The Mary Contract of	Colleges and the
The same of the sa	经现代公司的	A SERVICE OF	种的自己的。
\$5 00	湖北 1、北京原新	"阿尔特斯	H. L.



Daily Management Report

12/20/2001

For Close of Business 12/19/2001

^{***}Disclaimer - The information provided on the Daily Report (page 6) has not been independently validated by Risk Management. Should you have any questions regarding this information, please contact Gerry Yupp at 561-625-7015.

FPLE / EMT

Daily Management Report

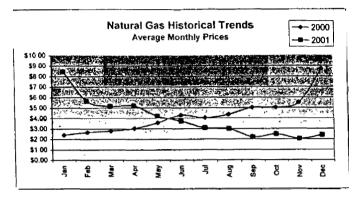
Fuel Prices - Historical and Futures

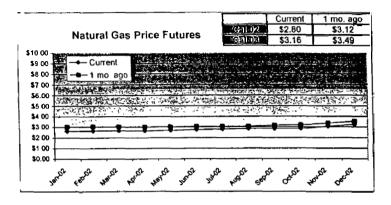
Report Date:

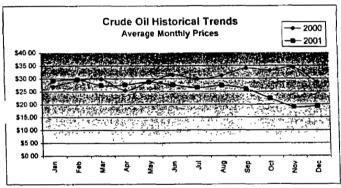
12/20/2001

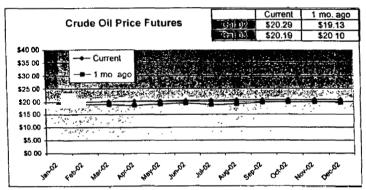
Activity Date:

12/19/2001











Daily Management Report

12/19/2001

For Close of Business 12/18/2001

^{***}Disclaimer - The information provided on the Daily Report (page 6) has not been independently validated by Risk Management. Should you have any questions regarding this information, please contact Gerry Yupp at 561-625-7015.

Daily Management Report

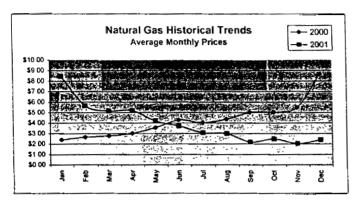
Fuel Prices - Historical and Futures

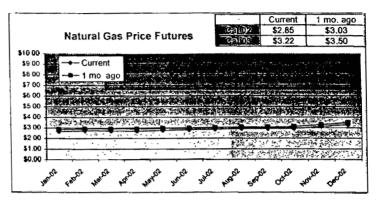
Report Date:

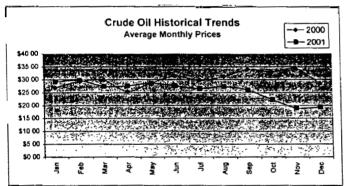
12/19/2001

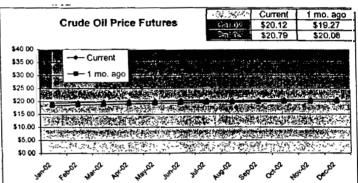
Activity Date:

12/18/2001











Daily Management Report

12/18/2001

For Close of Business 12/17/2001

^{***}Disclaimer - The information provided on the Daily Report (page 6) has not been independently validated by Risk Management. Should you have any questions regarding this information, please contact Gerry Yupp at 561-625-7015.

Confluerman

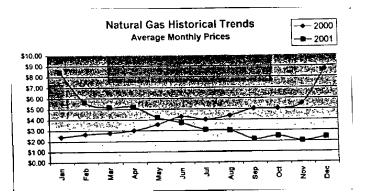
Fuel Prices - Historical and Futures

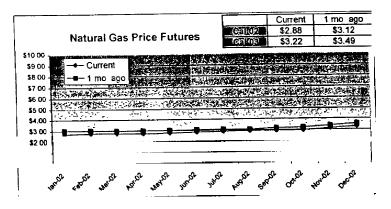
Report Date:

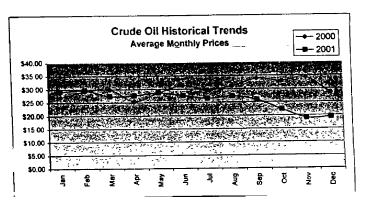
12/18/2001

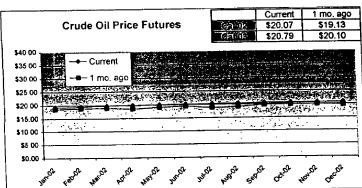
Activity Date:

12/17/2001











Daily Management Report

12/17/2001

For Close of Business 12/14/2001

^{***}Disclaimer - The information provided on the Daily Report (page 6) has not been independently validated by Risk Management. Should you have any questions regarding this information, please contact Gerry Yupp at 561-625-7015.

Daily Management Report

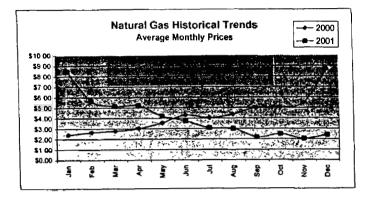
Fuel Prices - Historical and Futures

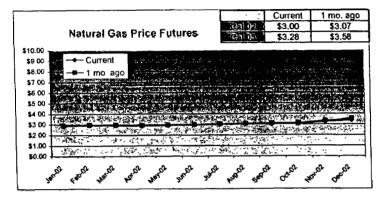
Report Date:

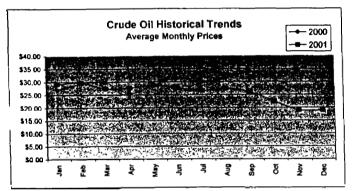
12/17/2001

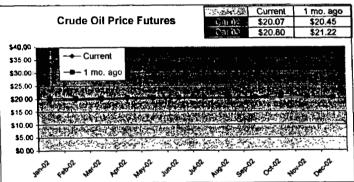
Activity Date:

12/14/2001









00100996 HD



Daily Management Report

12/14/2001

For Close of Business 12/13/2001

Daily Management Report

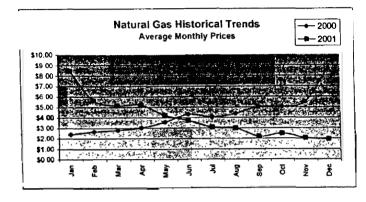
Fuel Prices - Historical and Futures

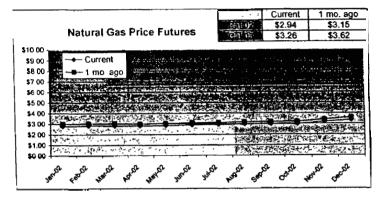
Report Date:

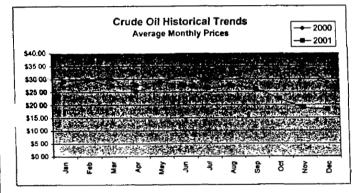
12/14/2001

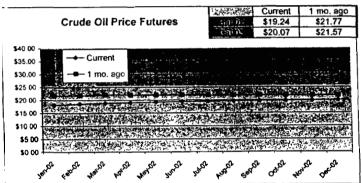
Activity Date:

12/13/2001











Daily Management Report

12/13/2001

For Close of Business 12/12/2001

Daily Management Report

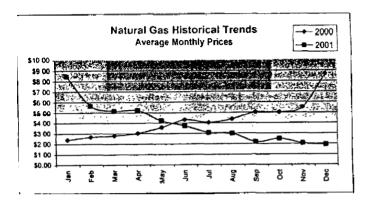
Fuel Prices - Historical and Futures

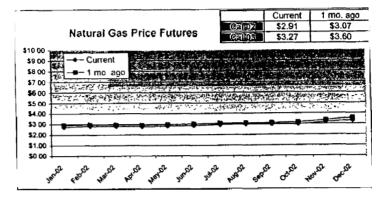
Report Date:

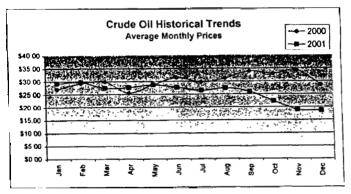
12/13/2001

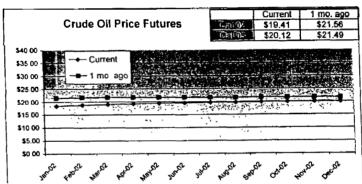
Activity Date:

Date: 12/12/2001











Daily Management Report

12/12/2001

For Close of Business 12/11/2001

Daily Management Report

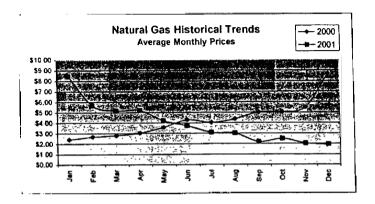
Fuel Prices - Historical and Futures

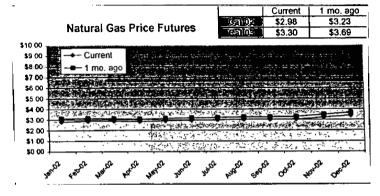
Report Date:

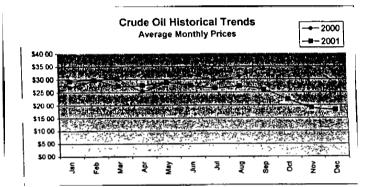
12/12/2001

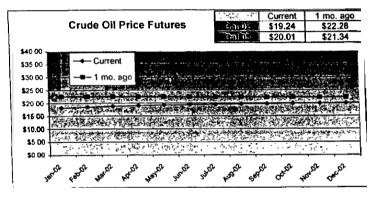
Activity Date:

12/11/2001











Daily Management Report

12/11/2001

For Close of Business 12/10/2001

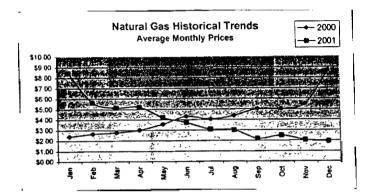
Daily Management Report

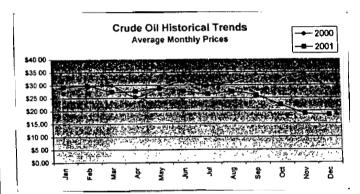
Fuel Prices - Historical and Futures

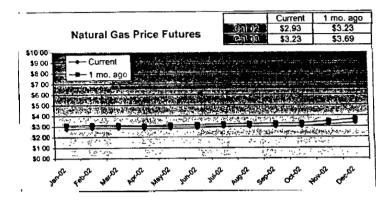
Report Date:

12/11/2001 12/10/2001

Activity Date:







			1. 16 2 2 2 2 3 5	Current	1 mo, ago
Crude Oil Price Futures			691.03	\$19.57	\$22.28
			JE 18:20	\$20.35	\$21.34
\$40.00					
\$35 00		and a second or second		المسومة والمواجعة	
ξ.					
\$30 00	dago l				The state of the s
\$25 00	The same of the same of		The state of the s	***************************************	100 m
\$20 00			Market Color		KING ELEMEN
3.00	Secretary of the	MARKET WENT THAT			******
\$15 00	Kit to a desirant of London	Conference of August 1	0374 374 374	AND ASSESSED	£285575
\$10.00	Miles and Market Comment	Andrew Control of the	graphy and a design of	the state of the state of	NORTH COLUMN
\$5 00		Mark Same		with the state of the	£2.
. ,	1.5% - 16	15 C C 2	3 P. S. S.	12 Jak	• • • • •
\$0.00			1		· · · · · · ·
જ	જ જ જ	ro so	Makor makor cody	or or s	edigy decigy
Jane	Capar Maray Para	MEN MILL	hapor bracos esc	oe, ⊀	ė, 4 ε
•					



Daily Management Report

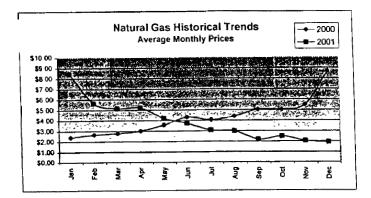
12/10/2001

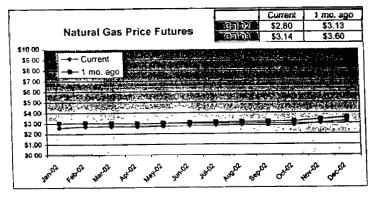
For Close of Business 12/7/2001

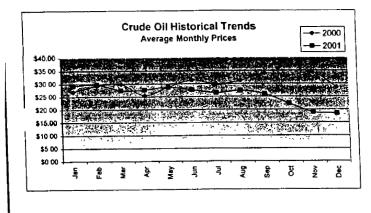
Daily Management Report

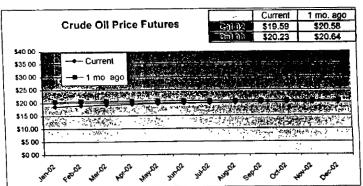
Fuel Prices - Historical and Futures

Report Date: Activity Date: 12/10/2001 12/7/2001











Daily Management Report

12/7/2001

For Close of Business 12/6/2001

Daily Management Report

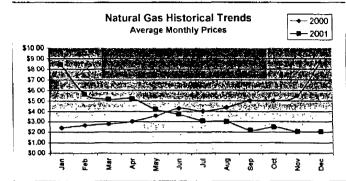
Fuel Prices - Historical and Futures

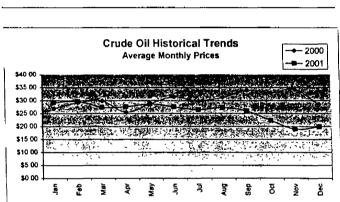
Report Date:

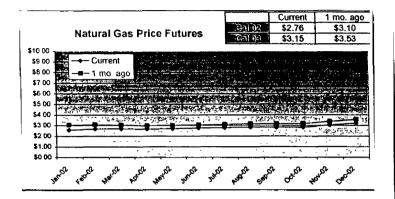
12/7/2001

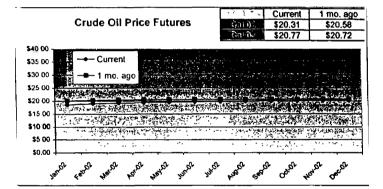
Activity Date:

12/6/2001











Daily Management Report

12/6/2001

For Close of Business 12/5/2001

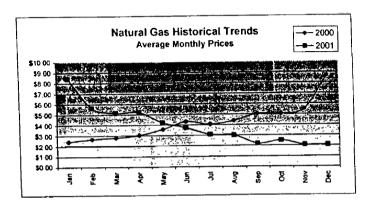
Daily Management Report

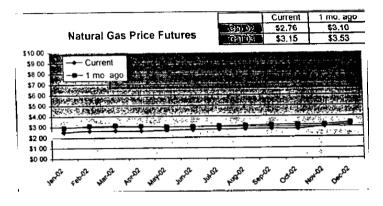
Fuel Prices - Historical and Futures

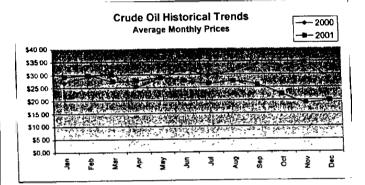
Report Date:

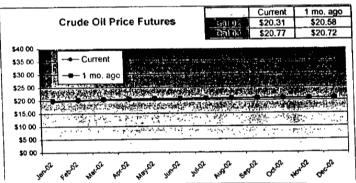
12/6/2001 12/5/2001

Activity Date:











Daily Management Report

12/5/2001

For Close of Business 12/4/2001

Daily Management Report

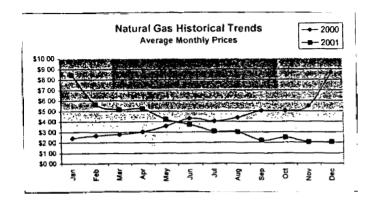
Fuel Prices - Historical and Futures

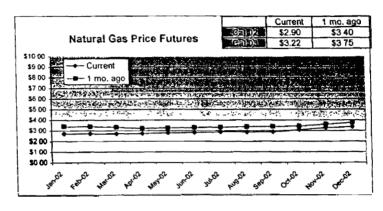
Report Date:

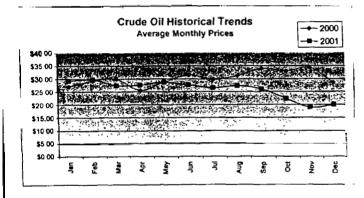
12/5/2001

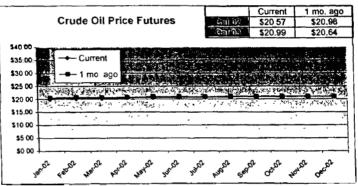
Activity Date:

12/4/2001











Daily Management Report

12/4/2001

For Close of Business 12/03/2001

Daily Management Report

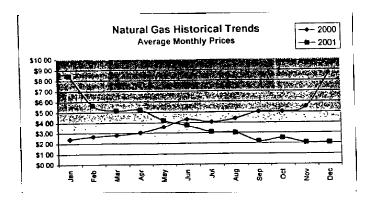
Fuel Prices - Historical and Futures

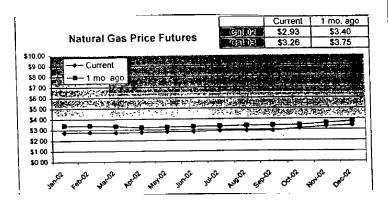
Report Date:

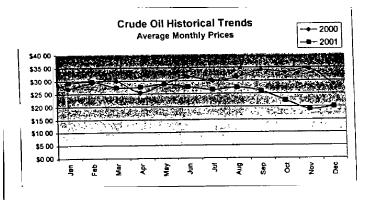
12/4/2001

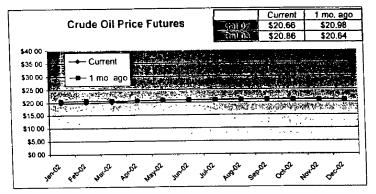
Activity Date:

12/3/2001











Daily Management Report

11/30/2001

For Close of Business 11/29/2001

Daily Management Report

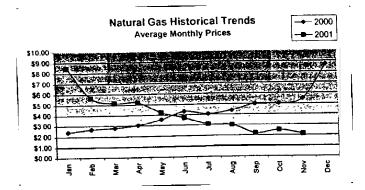
Fuel Prices - Historical and Futures

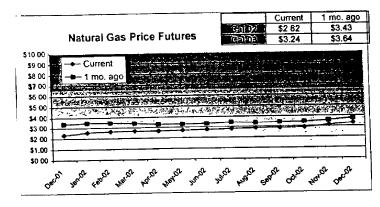
Report Date:

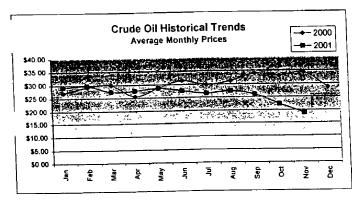
11/30/2001

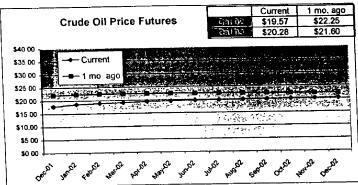
Activity Date:

11/29/2001











Daily Management Report

11/29/2001

For Close of Business 11/28/2001

Daily Management Report

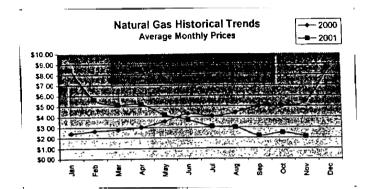
Fuel Prices - Historical and Futures

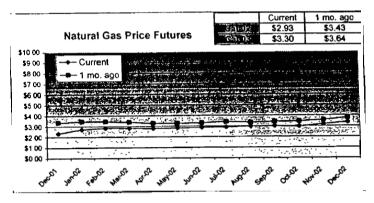
Report Date:

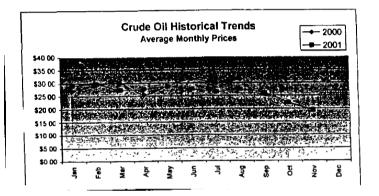
11/29/2001

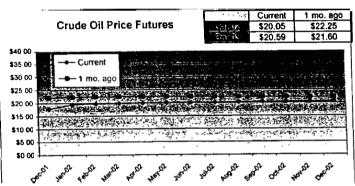
Activity Date:

11/28/2001











Daily Management Report

11/28/2001

For Close of Business 11/27/2001

Daily Management Report

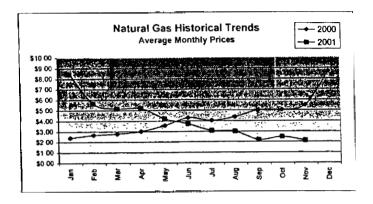
Fuel Prices - Historical and Futures

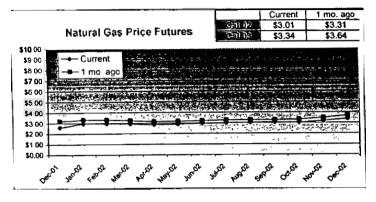
Report Date:

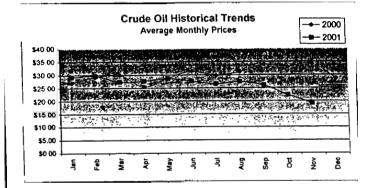
11/28/2001

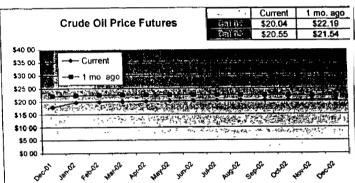
Activity Date:

11/27/2001











Daily Management Report

11/26/2001

For Close of Business 11/21/2001

Daily Management Report

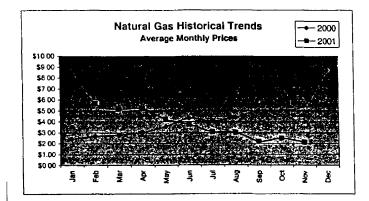
Fuel Prices - Historical and Futures

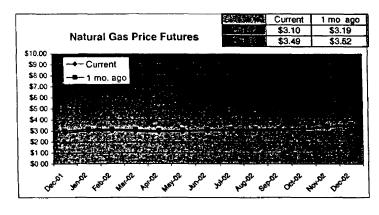
Report Date:


11/26/2001

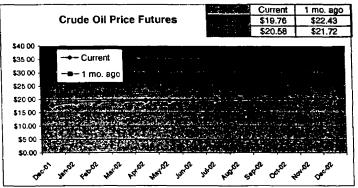
Activity Date:

11/21/2001











Daily Management Report

11/21/2001

For Close of Business 11/20/2001

Daily Management Reported to the second seco

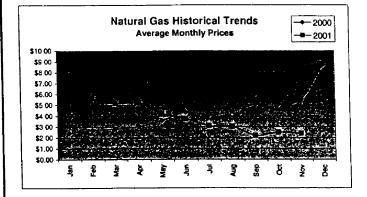
Fuel Prices - Historical and Futures

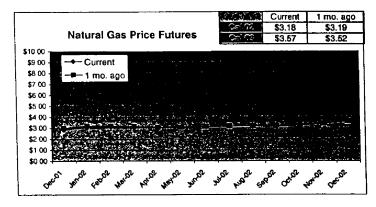
Report Date:

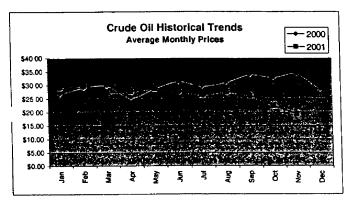
11/21/2001

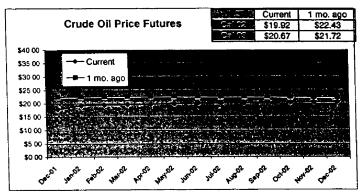
Activity Date:

11/20/2001











Daily Management Report

11/20/2001

For Close of Business 11/19/2001

Daily Management Report

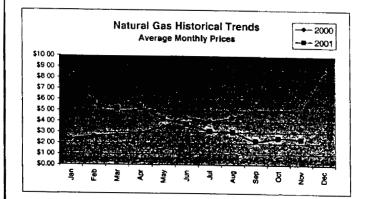
Fuel Prices - Historical and Futures

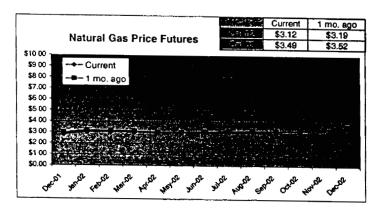
Report Date:

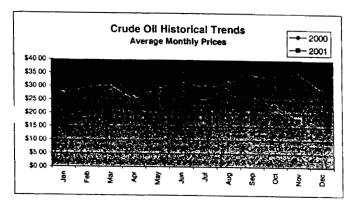
11/20/2001

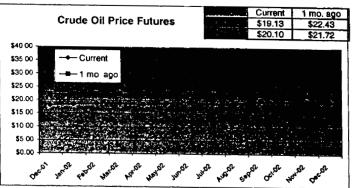
Activity Date:

11/19/2001











Daily Management Report

11/19/2001

For Close of Business 11/16/2001

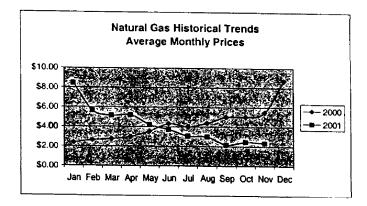
Fuel Prices - Historical and Futures

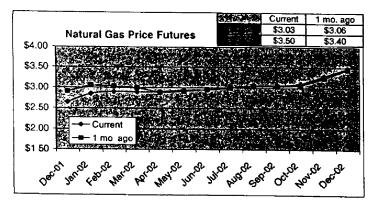
Report Date:

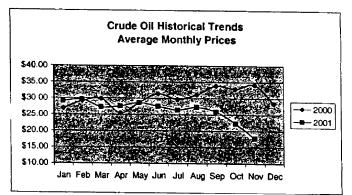
11/19/2001

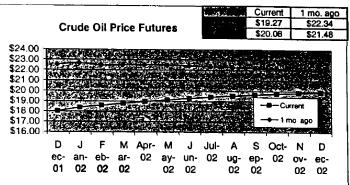
Activity Date:

11/16/2001











Daily Management Report

11/16/01

For Close of Business 11/15/2001

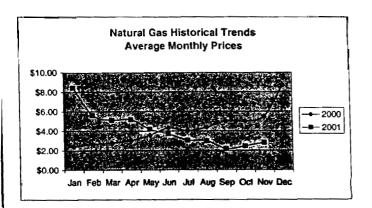
Fuel Prices - Historical and Futures

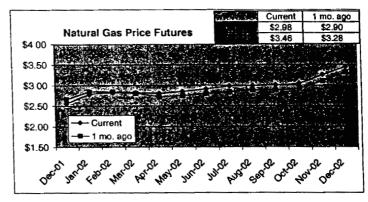
Report Date:

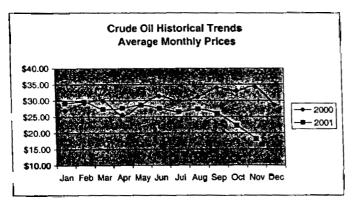
11/16/01

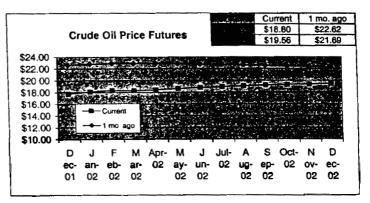
Activity Date:

11/15/01









Sinder CONFIDENTIAL



Energy Marketing & Trading

Daily Management Report

11/15/01

For Close of Business 11/14/2001

Dally Management Report

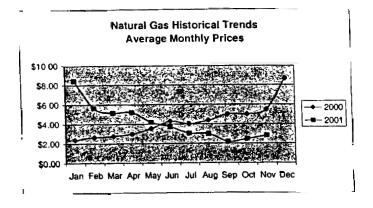
Fuel Prices - Historical and Futures

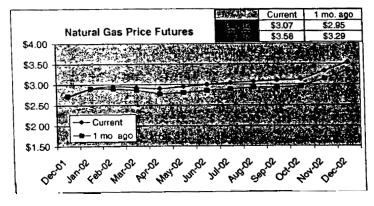
Report Date:

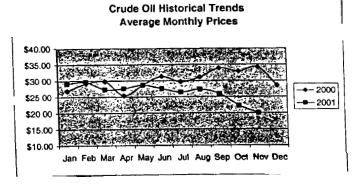
11/15/01

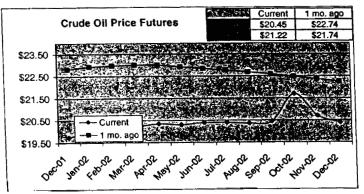
Activity Date:

11/14/01











Daily Management Report

11/12/01

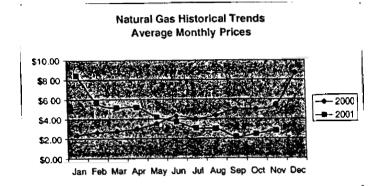
For Close of Business 11/9/2001

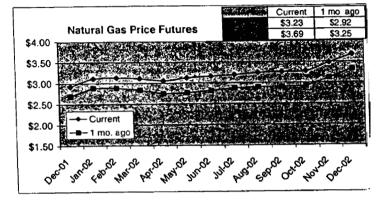
Dally Management Report


Fuel Prices - Historical and Futures

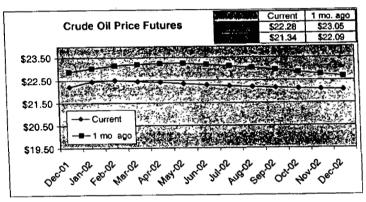
Activity Date:

11/9/01











Daily Management Report

11/9/2001

For Close of Business 11/8/2001

Dally Management Report

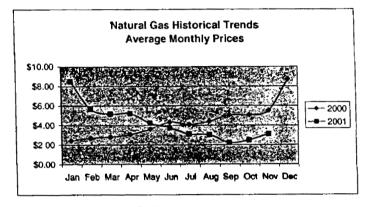
Fuel Prices - Historical and Futures

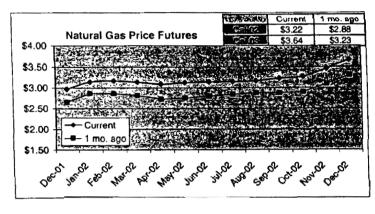
Report Date:


11/9/2001

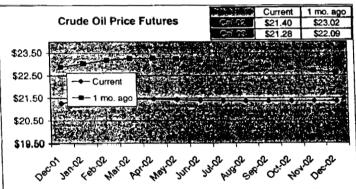
Activity Date:

11/8/2001











Daily Management Report

11/8/2001

For Close of Business 11/7/2001

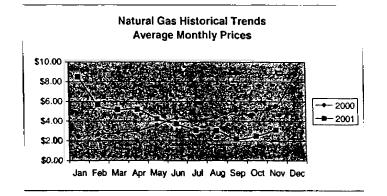
Daily Management Report

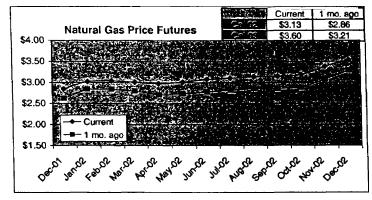
Fuel Prices - Historical and Futures

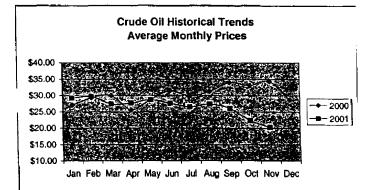
Report Date:

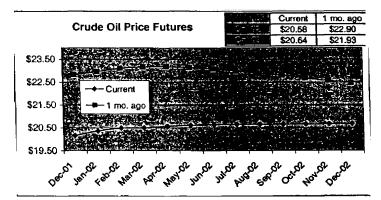
11/8/2001 11/7/2001

Activity Date:











Daily Management Report

11/7/2001

For Close of Business 11/6/2001

Daily Management Report

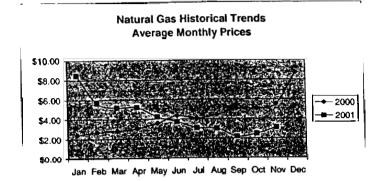
Fuel Prices - Historical and Futures

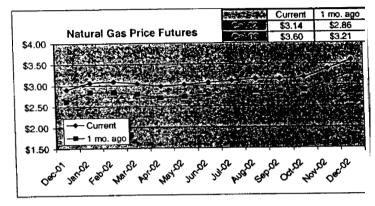
Report Date:

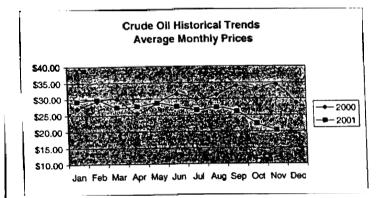
11/7/2001

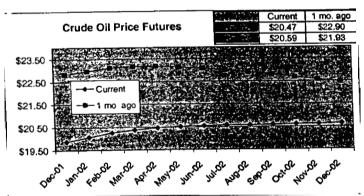
Activity Date:

11/6/2001











Daily Management Report

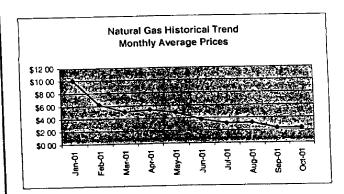
11/2/2001

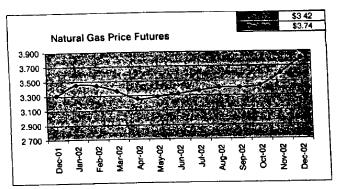
For Close of Business 11/1/2001

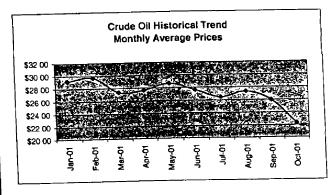
Dally Management Report

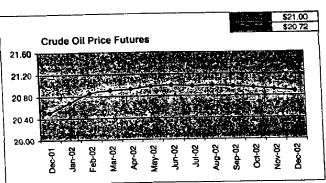
Fuel Prices - Historical and Futures

Report Date: Activity Date: 11/02/01 11/01/01











Daily Management Report

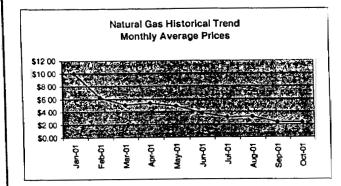
11/1/01

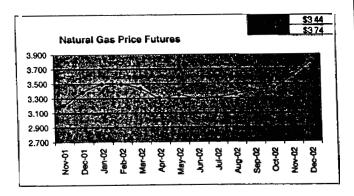
For Close of Business 10/31/2001

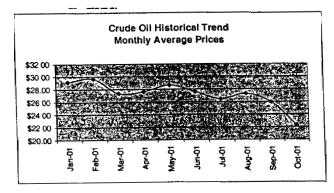
Dally Management Report

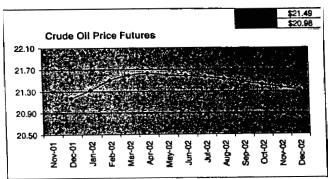
Fuel Prices - Historical and Futures

Report Date: Activity Date: 11/01/01











Daily Management Report

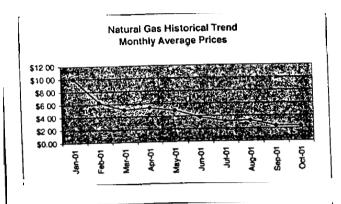
10/31/2001

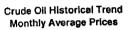
For Close of Business 10/30/2001


Daily Management Report

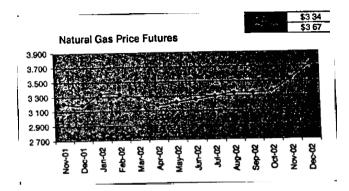
Fuel Prices - Historical and Futures

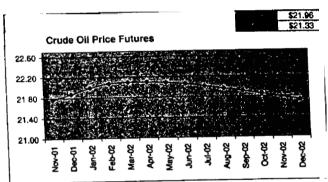
Report Date: Activity Date: 10/31/01













Daily Management Report

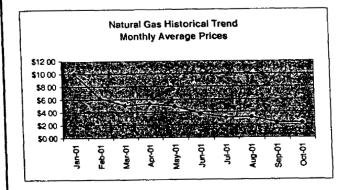
10/30/2001

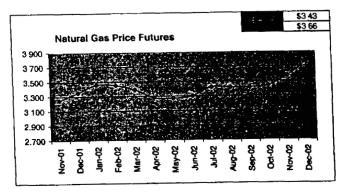
For Close of Business 10/29/2001

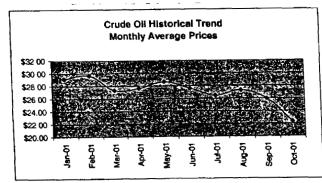
Dally Management Report

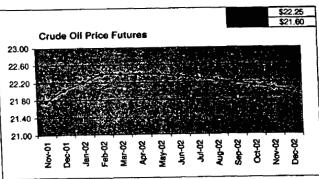
Fuel Prices - Historical and Futures

Report Date: Activity Date: 10/30/01











Daily Management Report

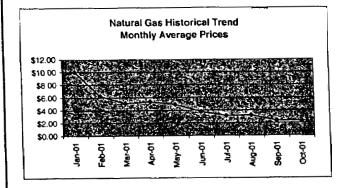
10/29/2001

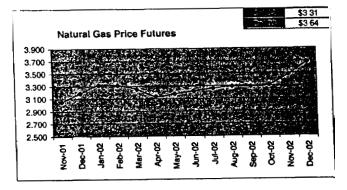
For Close of Business 10/26/2001

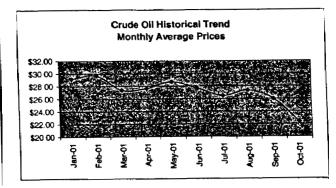
Dally Management Report

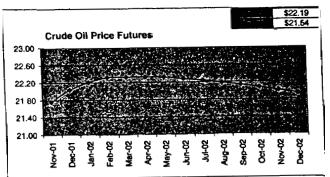
Fuel Prices - Historical and Futures

Report Date: Activity Date: 10/29/01 10/26/01











Daily Management Report

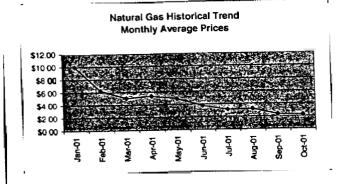
10/25/2001

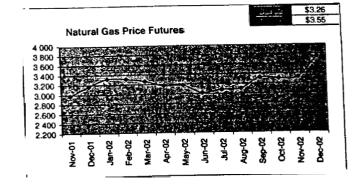
For Close of Business 10/24/2001

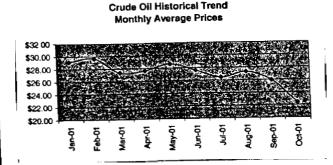
Dally Management Report, and the second seco

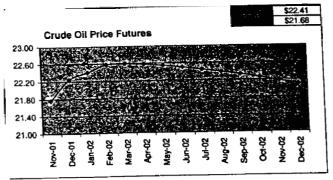
Fuel Prices - Historical and Futures

Report Date: Activity Date: 10/25/01 10/24/01











Daily Management Report

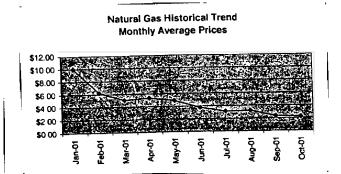
10/24/2001

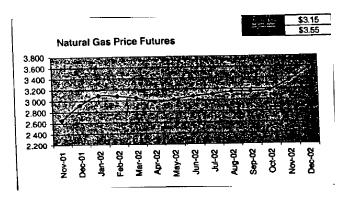
For Close of Business 10/23/2001

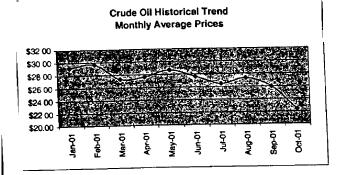
Daily Management Report

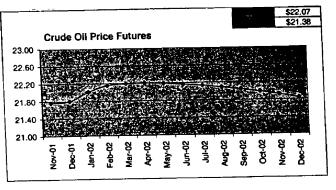
Fuel Prices - Historical and Futures

Report Date: Activity Date: 10/24/01











Daily Management Report

10/23/2001

For Close of Business 10/22/2001

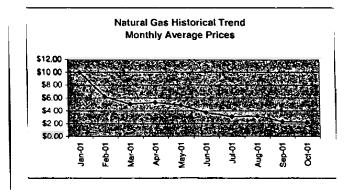
Dally Management Report

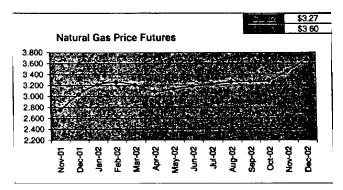
Fuel Prices - Historical and Futures

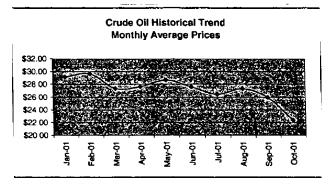
Report Date:

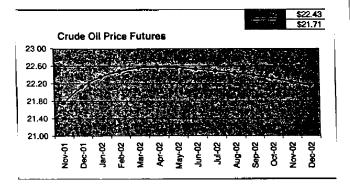
10/23/01 10/22/01

Activity Date:











Daily Management Report

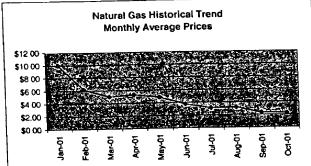
10/22/2001

For Close of Business 10/19/2001

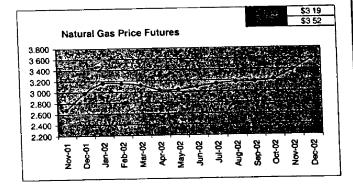
Dally Management Report

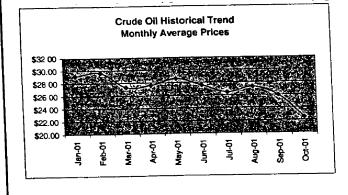
Fuel Prices - Historical and Futures

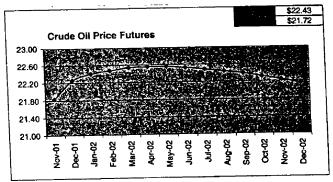
Report Date: Activity Date: 10/22/01 10/19/01











00101153 HD





Daily Management Report

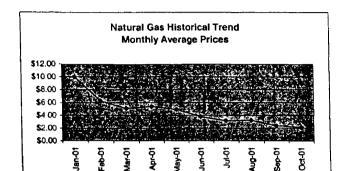
10/19/2001

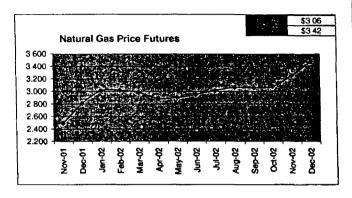
For Close of Business 10/18/2001

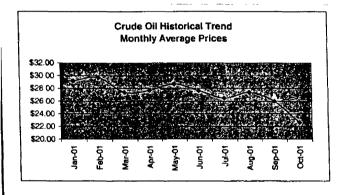
Dally Management Report

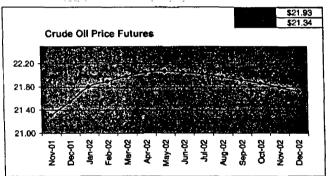
Fuel Prices - Historical and Futures

Report Date: Activity Date: 10/19/01 10/18/01











Energy Marketing & Trading

Daily Management Report

10/18/2001

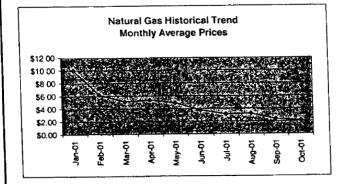
For Close of Business 10/17/2001

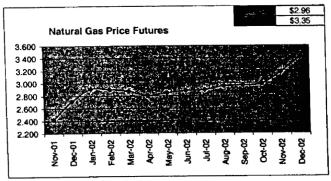
FPL / EMT

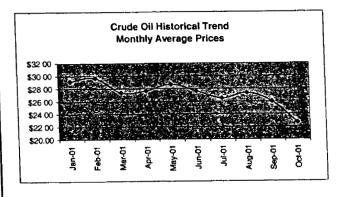
Dally Management Report

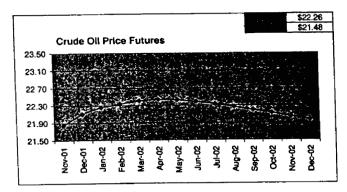
Fuel Prices - Historical and Futures

Report Date: Activity Date: 10/18/01 10/17/01











Energy Marketing & Trading

Daily Management Report

10/17/2001

For Close of Business 10/16/2001

CONFIDENTIAL

FPL / EMT

Dally Management Report

Fuel Prices - Historical and Futures

Report Date: Activity Date: 10/17/01 10/16/01

