

RECEIVED-FPSC

11 SEP - 1 AM 10: 47

COMMISSION CLERK

August 31, 2011

Via U.S. Mail
Ms. Ann Cole
Commission Clerk
Florida Public Service Commission
2540 Shumard Oak Boulevard
Tallahassee, Florida 32399-0850

Re: Docket No. 110001-El

Dear Ms. Cole:

Enclosed for filing on behalf of Progress Energy Florida, Inc. are an original plus seven (7) copies of FPSC 423 forms for the month of July, 2011, along with Progress Energy Florida, Inc.'s Request for Specified Confidential Treatment. Forms 423-1A, 423-2A, 423-2B, and 423-2C contained in this filing have been edited to delete certain confidential information. An unedited copy of the 423 forms has been submitted for filing under separate cover.

Thank you for your assistance in this matter and if you have any questions, please feel free to contact me at (727)820-5184.

11:-

Sincerely,

John Burnett

**Associate General Counsel** 

COM \_\_\_\_\_\_
APA \_\_\_\_
ECR \_\_\_\_
GCL \_\_\_\_
RAD \_\_\_
SRC \_\_\_
ADM

**OPC** 

CLK

JB/emc Enclosures

cc: Parties of record

299 1<sup>st</sup> Avenue North, St. Petersburg, FL 33701 ∃ P.O. Box 14042, St. Petersburg, FL 33733 Phone: 727.820.5184 ∃ Fax: 727.820.5249 ∃ Email: john.burnett@pgnmail.com

FPSC-COMMISSION CLERK

### Progress Energy Florida, Inc.

### **CERTIFICATE OF SERVICE**

Docket No. 110001-El

I HEREBY CERTIFY that a true copy of Progress Energy Florida, Inc.'s FPSC 423 Forms for the month of July, 2011 have been furnished to the following individuals via U.S. Mail on this 31st day of August. 2011.

Attorney

Jennifer Crawford Office of General Counsel Florida Public Service Commission 2540 Shumard Oak Blvd. Tallahassee, FL 32399-0850

AFFIRM
Dan Moore
316 Maxwell Road, Suite 400
Alpharetta, GA 30009

Ausley & McMullen Law Firm James D. Beasley, Esq./J. Jeffry Wahlen, Esq. P.O. Box 391 Tallahassee, FL 32302

Beggs & Lane Law Firm Jeffrey A. Stone, Esq./Russell A. Badders, Esq. Steven R. Griffin P.O. Box 12950 Pensacola, FL 32591

Brickfield Law Firm James W. Brew, Esq/F. Alvin Taylor, Esq. 1025 Thomas Jefferson St., NW 8<sup>th</sup> Floor, West Tower Washington, DC 20007

Federal Executive Agencies Allan Jungels, Capt. ULFSC c/o AFLSA/JACL-ULFSC 139 Barnes Drive, suite 1 Tyndall AFB, FL 32403-5319

Tampa Electric Company Paula K. Brown P.O. Box 111 Tampa, FL 33601 Florida Industrial Power Users Group Keefe Law Firm Vicki Gordon Kaufman/Jon Moyle 118 N. Gadsden Street Tallahassee, FL 32301

Florida Power & Light Co. John T. Butler, Esq. 700 Universe Boulevard Juno Beach, FL 33408

Florida Public Utilities Company Mr. Tom Geoffroy P.O. Box 3395 West Palm Beach, FL 33402-3395

Florida Retail Federation Young van Assenderp, P.A. Robert Scheffel Wright/John T. LaVia, III 225 S. Adams Street, Suite 200 Tallahassee, FL 32301

Gulf Power Company Ms. Susan D. Ritenour One Energy Place Pensacola, FL 32520-0780

Gunster Law Firm Beth Keating, Esquire 215 S. Monroe Street #601 Tallahassee FL 32301

Office of Public Counsel J.R. Kelly/P. Christensen/C. Rehwinkel c/o The Florida Legislature 111 W. Madison St., Room 812 Tallahassee, FL 32399-1400 White Springs Agricultural Chemicals, Inc. Randy B. Miller P. O. Box 300 White Springs, FL 32096

Office of Attorney General Pam Bondi The Capitol – PL01 Tallahassee, FL 32399-1050 Patrick K. Wiggins P. O. Drawer 1657 Tallahassee, FL 32302

### **ATTACHMENT C**

### Progress Energy Florida, Inc. Docket No. 110001-El

# **REDACTED**

Request for Specified Confidential Treatment

**423 Forms for July, 2011** 

### **CONFIDENTIAL COPY**

(Confidential information denoted with shading)



### MONTHLY REPORT OF COST AND QUALITY OF OIL FOR ELECTRIC PLANTS ORIGIN, VOLUME, DELIVERED PRICE AND AS RECEIVED QUALITY



Report For:

7/2011 Reporting Company: Florida Power Corporation

NAME, TITLE, TELEPHONE NUMBER OF CONTACT PERSON CONCERNING DATA

SUBMITTED ON THIS FORM: Brenda Smith, Business Financial Analyst, (919) 546-5028

Signature of Official Submitting Report:

LaWanda Wagetts - Sr Business Financial Analyst

Line				Purchase	Point of	Date of	Type Fuel	Sulfur Level	BTU Content		Delivered
No.	Plant name	Supplier Name	Shipping Point	Type	Delivery	Delivery	Oil	(%)	(Btu/gal)	Volume (Bbls)	Price (\$/Bbl)
(a)	(b)	(c)	(d)	(e)	<b>(f)</b>	(g)	(h)	(i)	(j)	(k)	(1)
1	Crystal River	Transfer Facility	<ul> <li>Martin Gas Terminal</li> </ul>	N/A	FACILITY	7/2011	FO2	0.03	137,665	4,597.0	\$116.7372

### MONTHLY REPORT OF COST AND QUALITY OF OIL FOR ELECTRIC PLANTS ORIGIN, VOLUME, DELIVERED PRICE AND AS RECEIVED QUALITY



Report For:

7/2011 Reporting Company: Florida Power Corporation NAME, TITLE, TELEPHONE NUMBER OF CONTACT PERSON CONCERNING DATA

SUBMITTED ON THIS FORM: Brenda Smith, Business Financial Analyst, (919) 546-6481

Signature of Official Submitting Report:

LaWanda Jogets Lead Business Financial Analyst

Line No.	Plant name	Supplier Name	Point of Delivery	Date of Delivery	Type Oil	Volume (Bbls)	Invoice Price (\$/8bl)	Invoice Amount (\$)		Net Amount (\$)	Net Price	Quality Adjust- ments (\$/Bbl)	Effective Purchase Price (\$/Bbf)	Additional Transpor- tation Charges (\$/Bbl)	Other Charges Incurred (\$/Bbl)	Delivered Pnce (\$/Bbl)
(a)	(b)	(c)	(d)	(e)	(1)	(g)	(h)	(i)	(j)	(k)	(f)	(m)	(n)	(0)	(p)	(q)
1	Crystal River	Transfer Facility	FACILITY	7/2011	FO2	4 597	0									\$116 7372

## MONTHLY REPORT OF COST AND QUALITY OF COAL FOR ELECTRIC PLANTS ORIGIN, TONNAGE, DELIVERED PRICE AND AS RECEIVED QUALITY



Report For:

7/2011

Reporting Company: Florida Power Corporation

Plant Name:

Crystal River

NAME, TITLE, TELEPHONE NUMBER OF CONTACT PERSON CONCERNING DATA


SUBMITTED ON THIS FORM: Brenda Smith, Business Financial Analyst, (919) 546-6461

Signature of Official Submitting Report:

LaWanda Viggetis Lead Business Financial Analyst

										A:	Received (	Coal Quali	ıÀ
Line No.	Supplier Name	Mine Location	Purchase Type	Transport-	Number Primary Shipping		Effective Purchase Price (\$/Ton)	Total Transportation(\$/Ton)	F.O.B. Plant Price (\$/Ton)	Percent Sulfur (%)	BTU Content BTU/LB)	Percent Ash (%)	Percent Moisture (%)
(a)	(b)	(c)	(d)	(e)	(1)	(g)	(h)	(i)	<b>(</b> )	(k)	(i)	(m)	(n)
1	Alpha Coal Sales Co. LLC	8,KY,133	LTC	UR	3	33,479.2			\$109.121	2.23	12,534	9.96	6.45
2	Blackhawk Mining LLC	8.KY,171	S	UR	1	11,366.7			\$107.441	1.20	12,305	8.91	8.03
3	B&W Resoursces Inc	8,KY,51	MTC	UR	2	22,420.5			<b>\$</b> 105.468	0.87	12,231	10.39	7.39
4	James River Coal Sales Inc	8,KY,193	S	UR	2	11,282.3			\$114.116	1.09	12,476	10.69	6.66
5	James River Coal Sales Inc	8,KY,193	S	UR	3	34,524.4			\$112.855	1.08	12,777	9.35	6.19
6	Massey Utility Sales Company	8. <b>W</b> V,5	LTC	UR	3	35,022.9			\$99.510	0.85	12,088	12.35	6.75
7	Peabody Coaltrade LLC	8,KY,193	S	UR	1	11,226.8			\$120.012	1.07	12,257	10.90	6.09
8	Transfer Facility	N/A	N/A	OB	11	183,133.			\$74,152	2,21	11,644	11.00	9.70
9	Transfer Facility	N/A	N/A	OB	7	117,274			\$89,372	1.94	11,473	9.67	11.18

## MONTHLY REPORT OF COST AND QUALITY OF COAL FOR ELECTRIC PLANTS ORIGIN, TONNAGE, DELIVERED PRICE AND AS RECEIVED QUALITY



Report For:

7/2011

Reporting Company: Florida Power Corporation

Plant Name:

IMT (Intl Marine Terminal)

NAME, TITLE, TELEPHONE NUMBER OF CONTACT PERSON CONCERNING DATA

SUBMITTED ON THIS FORM: Brenda Smith, Business Financial Analyst, (919) 546-6461


Signature of Official Submitting Report:

LaWanda Jiggetts - Lead Business Financial Analyst

										Α	s Received	Coal Qual	ty
Líne No.	Supplier Name	Mine Location	Purchase Type	Transport- ation Mode	Number Primary Shipping Units	Tons	Effective Purchase Price (\$/Ton)	Total Transportation	F.O.B. Plant Price	Percent Sulfur (%)	BTU Content (BTU/LB)	Percent (%)	Percent Moisture (%)
(a)	(b)	(c)	(d)	(e)	<b>(f)</b>	(g)	(h)	(i)	w	(~)	W	1119	עיי
1	Allied Resources Inc	9,KY,233	MTC	RB	10	8,294.8			\$63.441	2.64	11,933	8.86	9.73
2	Alpha Coal Sales Co. LLC	2,PA.59	LTC	RB	42	33,975.9			\$80.682	3.12	12,957	8.54	6.34
3	American Coal Company	10,1L,165	MTC	RB	19	14,210.5			\$59.402	2.35	11.917	8,57	10.21
4	Knight Hawk Coal LLC	10,IL,145	MTC	RB	7	8,462.8			\$57.968	2.83	11,252	8.86	12.21
5	Patriot Coal Sales	9,KY,225	S	RB	19	26,795.0			\$70.596	2,62	12,672	9.19	6.77
6	Peabody Coalsales LLC	10,IL,157	LTC	RB	33	51,249.6			\$58.418	2.79	10,954	8.69	13.88
7	Peabody Coalsales LLC	10,IL,165	LTC	RB	16	18,588.1			\$55.899	2.89	12,151	8.74	8.91
8	Peabody Coalsales LLC	10,IL,165	MTC	RB	7	5,311.1			\$64.151	2.84	12,048	8.66	9.53
9	Riverview Mining LLC	9,KY,225	LTC	RB	43	71,670.0			\$55.045	2.97	11,516	8.11	12.28

Reporting Company:

### MONTHLY REPORT OF COST AND QUALITY OF COAL FOR ELECTRIC PLANTS ORIGIN, TONNAGE, DELIVERED PRICE AND AS RECEIVED QUALITY



Report For:

Plant Name:

7/2011

Florida Power Corporation

US United Bulk Terminal

NAME, TITLE, TELEPHONE NUMBER OF CONTACT PERSON CONCERNING DATA


SUBMITTED ON THIS FORM: Brenda Smith, Business Financial Analyst. (919) 546-6461
Signature of Official Submitting Report:

Signature of Official Submitting Report:

LaWanda Liggetts - Lead Business Financial Analyst

										A	s Received	Coal Quali	ity
Line No.	Supplier Name	Mine Location	Purchase Type	Transport- ation Mode	Number Primary Shipping Units	Tons	Effective Purchase Price (\$/Ton)	Total Transportation Cost (\$/Ton)	F.O.B. Plant Price (\$/Ton)	Percent Sulfur (%)	BTU Content (BTU/LB)		Percent Moisture (%)
(a)	(b)	(c)	(d)	(e)	<b>(f)</b>	(g)	(h)	(1)	_ (i)	(k)	(1)	(m)	(n)
1	Alpha Coal Sales Co. LLC	2,PA,59	LTC	RB	5	8,400.0			\$78.030	3.12	13,012	8.82	5.93
2	American Coal Company	10,IL,165	MTC	RB	42	27,037.7			\$57.656	2.39	11,928	8.52	10.24
3	Knight Hawk Coal LLC	10,IL,145	MTC	RB	19	26,428.3			\$55.027	2.91	11,249	8.52	12,41
4	Patriot Coal Sales	9,KY,225	S	RB	17	5,722.2			\$68.926	2.58	12,653	9.48	6.68
5	Peabody Coalsales LLC	10,IL,157	LTC	RB	5	5,376.6			<b>\$</b> 52.533	2.78	10,887	8.71	14.22
В	Riverview Mining LLC	9.KY.225	LTC	RB	40	47,138.2			\$52.768	2.99	11,533	8.09	12.12

# MONTHLY REPORT OF COST AND QUALITY OF COAL FOR ELECTRIC PLANTS ORIGIN, TONNAGE, DELIVERED PRICE AND AS RECEIVED QUALITY



Report For: 07/2011

Reporting Company: Florida Power Corporation

Plant Name:

Associated Terminals

NAME, TITLE, TELEPHONE NUMBER OF CONTACT PERSON CONCERNING DATA


SUBMITTED ON THIS FORM: Brenda Smith, Business Financial Analyst, (919) 546-6461

Signature of Official Submitting Report: CM440actto

LaWanda Jiggetts - Lead Business Financial Analyst

						Short Haul		Retro-active		Quality	Effective
					F.O.B Mine	& Loading		Price		Adjust-	Purchase
Line		Mine	Purchase		Price	Charges	Original Invoice	Inc(Dec)	Base Price	ments	Price
No.	Supplier Name	Location	Type	Tons	(\$/Ton)	(\$/Ton)	Price (\$/Ton)	(\$/Ton)	(\$/Ton)	(\$/Ton)	(\$/Ton)
(a)	(D)	(c)	(d)	(e)	<b>(f)</b>	(g)	(h)	(i)	(j)	(k)	(l)
1	Allied Resources Inc	9,KY,233	MTC	3,469.0		\$0.000		\$0.000			
2	Riverview Mining LLC	9,KY,101	LTC	16,026. <del>f</del>		\$0,000					

# MONTHLY REPORT OF COST AND QUALITY OF COAL FOR ELECTRIC PLANTS ORIGIN, TONNAGE, DELIVERED PRICE AND AS RECEIVED QUALITY



Report For:

Plant Name:

7/2011

Crystal River

NAME, TITLE, TELEPHONE NUMBER OF CONTACT PERSON CONCERNING DATA

Reporting Company: Florida Power Corporation


SUBMITTED ON THIS FORM: Brenda Smith, Business Financial Analyst, (919) 546-6461

Signature of Official Submitting Report;

LaWanta Jiggetts - Lead Business Financial Analyst

Line No.	Supplier Name	Mine Location	Purchase Type	Tons	F.O.B Mine Price (\$/Ton)	Short Haul & Loading Charges (\$/Ton)	Original Invoice Price (S/Ton)	Retro- active Price Inc(Dec) (\$/Ton)	Base Price (\$/Ton)	Quality Adjust- ments (\$/Ton)	Effective Purchase Price (\$/Ton)
(a)	(b)	(c)	(d)	(e)	(f)	•	(h)		(j)	(k)	(I)
1	Alpha Coal Sales Co. LLC	8.KY,133	LTC	11,382.4							
2	Alpha Coal Sales Co. LLC	8,KY,195	LTC	11,313.8							
3	Blackhawk Mining LLC	8,KY,71	S	11,481.7							
4	B&W Resources Inc	8,KY,51	MTC	11,255.1							
5	ICG LLC	8.KY.193	S	11,691.0							
6	James River Coat Sales Inc	8,KY,193	S	46,066.6							
7	JP Morgan Ventures Energy	8.WV, <b>5</b>	S	10,212.1							
8	Massey Utility Sales Company	8,WV,5	LTC	11,730.7							
9	Peabody Coaltrade LLC	8,KY,193	S	11,343.7							

# MONTHLY REPORT OF COST AND QUALITY OF COAL FOR ELECTRIC PLANTS ORIGIN, TONNAGE, DELIVERED PRICE AND AS RECEIVED QUALITY



Report For: 7/2011

Reporting Company: Florida Power Corporation

Plant Name: IMT (Intl Marine Terminal)

NAME. TITLE, TELEPHONE NUMBER OF CONTACT PERSON CONCERNING DATA

SUBMITTED ON THIS FORM: Brenda Smith, Business Financial Analyst, (919) 546-6461

Signature of Official Submitting Report:

LaWanda Jiggetts - Lead Business Financial Analyst

Line No.	Supplier Name	Mine Location	Purchase Type	Tons	F.O.B Mine Price (\$/Ton)	Short Haul & Loading Charges (\$/Ton)		Retro- active Price Inc(Dec) (\$/Ton)	Base Price (\$/Ton)	Quality Adjust- ments (\$/Ton)	Effective Purchase Price (\$/Ton)
(a)	(b)	(c)	(d)	(e)	(f)	(g)	(h)	(i)	(i)	(k)	(1)
1	Allied Resources Inc	9,KY,233	MTC	5,097.{		\$0.000		\$0.000			
2	Alpha Coal Sales Co. LLC	2,PA,59	LTC	37,118.6		\$0.000		\$0.000			
3	American Coal Company	10,IL,165	MTC	11,829.1		\$0.000		\$0.000			
4	Eagle River Coal LLC	10,IL,165	MTC	1,828.7		\$0,000		\$0.000			
5	Клight Hawk Coal LLC	10,IL,145	MTC	6,759.1		\$0.000		\$0.000			
6	Patriot Coal Sales	9.KY,225	S	15,309.		\$0.000		\$0.000			
7	Peabody Coalsales LLC	10,IL,157	LTC	36.945.9		\$0,000		\$0.000			
8	Peabody Coalsales LLC	10.IL.165	LTC	12,594.7		\$0.000		\$0.000			
9	Peabody Coalsales LLC	10,IL,165	MTC	5,744,{		\$0.000		\$0.000			
10	Riverview Mining LLC	9,KY,101	LTC	25,796.5		\$0.000		\$0.000			
11	Riverview Mining LLC	9,KY,225	LTC	38,649.7		\$0.000		\$0.000			

### MONTHLY REPORT OF COST AND QUALITY OF COAL FOR ELECTRIC PLANTS ORIGIN, TONNAGE, DELIVERED PRICE AND AS RECEIVED QUALITY



Report For:

Plant Name:

8/2011

Reporting Company: Florida Power Corporation US United Bulk Terminal

NAME, TITLE, TELEPHONE NUMBER OF CONTACT PERSON CONCERNING DATA

SUBMITTED ON THIS FORM: Brenda Smith, Business Financial Analyst, (919) 546-6461 magaits

Signature of Official Submitting Report:

LaWanda Jiggetts - Lead Business Financial Analyst

Line No.	Supplier Name	Mine Location	Purchase Type		F.O.B Mine Price (\$/Ton)	Short Haul	Original Invoice (\$/Ton)	Retro- active Price Inc(Dec) (\$/Ton)	Base Price (\$/Ton)	Quality Adjust- ments (\$/Ton)	Effective Purchase Price (S/Ton)
()	(b)	(c)	(d)	(e)	<b>(f)</b>	<b>(</b> g)	(h)	(1)	(j)	(k)	(t)
1	American Coal Company	10,lL,165	MTC	49,283.o		\$0.000		\$0.00			
2	Eagle River Coal LLC	10.JL,165	MTC	9,053.2		\$0.000		\$0.00			
3	Knight Hawk Coal LLC	10,IL,145	MTC	7,062.1		\$0.000		\$0.00			
4	Patriot Coal Sales	9,KY,225	S	10,627.6		\$0.000		\$0.00			
5	Riverview Mining LLC	9,KY,101	LTC	12,175.1		\$0.000		\$0.00			
6	Riverview Mining LLC	9,KY,225	LTC	48,520.7		\$0.000		\$0.00			

### MONTHLY REPORT OF COST AND QUALITY OF COAL FOR ELECTRIC PLANTS ORIGIN, TONNAGE, DELIVERED PRICE AND AS RECEIVED QUALITY



Report For.

7/2011

NAME, TITLE, TELEPHONE NUMBER OF CONTACT PERSON CONCERNING DATA

Reporting Company: Florida Power Corporation

SUBMITTED ON THIS FORM: Brenda Smith, Business Financial Analyst, (919) 546-6461

Plant Name:

Crysta! River

Signature of Official Submitting Report:

LaWanda Jogets Lead Business Financial Analyst

								Rail Cl	narges		Waterbor	ne Charges			
Line No.	Supplier Name	Mine Location	Shipping Point	Transport- ation Mode	Tons	Effective Purchase Price (\$/Ton)	Additional Short Haul & Loading Charges (\$/Ton)	Rall Rate (\$/Ton)	Other Charge: Incurred (\$/Ton)	River Barge Rate (\$/Ton)	Trans- loading Rate (\$/Ton)	Ocean Barge Rate (\$/Ton)	Other Charges Incurred (\$/Ton)	Total Transpor- tation Charges (\$/Ton)	F.O.B. Plant Price (\$/Ton)
(a)	(b)	(c)	(a)	(e)	(1)	(g)	(h)	(i)	0)	(k)	(1)	(m)	(n)	(0)	(P)
1	Alpha Coal Sales Co. LLC	8,KY,133	Roxana	UR	33,479.		\$0.000								\$109.121
2	Bleckhewk Mining LLC	8,KY,71	Spuriock	UR	11,366.		\$0.000								\$107.441
3	B&W Resources Inc	8,KY,51	Resource	UR	22.420.		\$0.000								\$105.468
4	James River Coal Sales Inc	8,KY,193	Buckeye	UR	11.282.		\$0.000								\$114.116
5	James River Coal Sales Inc	8.KY,193	Leatherwood	UR	34,524.4		\$0.000								\$112.655
6	Massey Utility Sales Company	8,WV.5	Hutchinson	UR	35,022.9		\$0.000								\$99.510
7	Peabody Coaltrade LLC	8,KY,193	Туро	UR	11.226.8		\$0.000								\$120.012
8	Transfer Facility	N/A	IMT (Intl Marine Terminal)	ОВ	183,133.		\$0,000								\$74.152
9	Transfer Facility	N/A	US United Bulk Terminal	ОВ	117,274		\$0,000		,						\$89.372

### MONTHLY REPORT OF COST AND QUALITY OF COAL FOR ELECTRIC PLANTS ORIGIN, TONNAGE, DELIVERED PRICE AND AS RECEIVED QUALITY



Report For:

7/2011

Reporting Company: Florida Power Corporation

Plant Name:

IMT (Intl Marine Terminal)


NAME, TITLE, TELEPHONE NUMBER OF CONTACT PERSON CONCERNING DATA

SUBMITTED ON THIS FORM: Brenda Smith, Business Financial Analyst, (919) 546-6461
Signature of Official Submitting Report:

LaWanda Siggetts - Lead Business Financial Analyst

								Rad CI	narges		Waterbox	пе Спалуез			
Line No.	Supplier Name	Mine Location	Shipping Point	Transport- ation Mode	Tons	Effective Purchase Price (\$/Ton)	Additional Short Haul & Loading Charges (\$/Ton)	Rall Rate (\$/Ton)	Other Charges Incurred (\$/Ton)	River Barge Rate (\$/Ton)	Trans- loading Rate (\$/Ton)	Ocean Barge Rate (\$/Ton)	Other Charges Incurred (\$/Ton)	Total Transportation Charges (\$/Ton)	F.O.B. Plant Price (\$/Ton)
(a)	(b)	(c)	(d)	(e)	(1)	(g)	(h)	(i)	0	(k)	(1)	(m)	(n)	(0)	(D)
1	Alfied Resources Inc	9,KY,233	Onton No. 9	RB	8,294.8		\$0,000								\$63.441
2	Alpha Coal Sales Co. LLC	2,PA,59	Cumberland Mine MP81.3 Mon Rvr	RB	33,975.9		\$0.000								\$80.682
3	American Coal Company	10,1L,165	Empire Dock	RB	14,210.5		\$0.000								\$59.402
4	Knight Hawk Coal LLC	10,£L,145	Lone Eagle Dock	RB	8,462.8		\$0.000								\$57.968
5	Patriot Coal Sales	9.KY,225	Dodge Hill	RB	26,795.0		\$0,000								\$70.596
6	Peabody Coalsales LLC	10,fL,157	Cora Dock	RB	51,249.6		\$0.000								\$56.416
7	Peabody Coalsales LLC	10.NL.165	Power Dock	RB	23,899.2		\$0.000								\$57.733
8	Riverview Mining LLC	9.KY.225	River View	RB	71,670.0		\$0.000								\$55.045

## MONTHLY REPORT OF COST AND QUALITY OF COAL FOR ELECTRIC PLANTS ORIGIN, TONNAGE, DELIVERED PRICE AND AS RECEIVED QUALITY



Report For:

7/2011

Reporting Company: Florida Power Corporation

Plant Name:

US United Bulk Terminal

NAME, TITLE, TELEPHONE NUMBER OF CONTACT PERSON CONCERNING DATA

SUBMITTED ON THIS FORM: Brenda Smith, Business Financial Analyst, (919) 546-6461

Signature of Official Submitting Report:

LaWanda Jagetts - Lead Business Financial Analyst

								Ras Cr	raußez		AASTRIDOU	ua Cuarges			
Line No.		Mine Location	Shipping	Transport- ation Mode		Effective Purchase Price (\$/Ton)	Additional Short Haul & Loading Charges (\$/Ton)	Rail Rate (\$/Ton)	Other Charges Incurred (\$/Ton)	River Barge Rate (\$/Ton)	Trans- loading Rate (\$/Ton)	Ocean Barge Rate (\$/Ton)	Other Charges Incurred (\$/Ton)	Total Transpor- tation Charges (\$/Ton)	F.O.B. Plant Price (\$/Ton)
(a)	(b)	(c)	(d)	(e)	(1)	(g)	(h)	(i)	0	(k)	(1)	(m)	(n)	(0)	(P)
			Cumberland Mine MP81.3				53.00								
1	Alpha Coal Sales Co. LLC	2,PA,59	Mon Rvr	RB	8,400.0										\$78.030
2	American Coal Company	10.fL,165	Empire Dock	R8	27,037.7		100000								\$57.656
3	Knight Hawk Coal LLC	10,IL,145	Lone Eagle Dock	R8	26,428.1		10.75								\$55.027
4	Patriot Coal Sales	9,KY,225	Dodge Hill	RB	5,722.2		200								\$68.926
5	Peabody Coalsales LLC	10,IL,157	Cora Dock	RB	5,376.€										\$52.533
5	Riverview Mining LLC	9.KY.225	River View	RB	47,138.7										\$52.766